

Introduction

Strategies

Reading

Writing

Listening

Speaking

IELTS Tips by (**Dr**

Vivek)

General

Listening

Reading

Writing

Speaking

IELTS Downloads

Material

Books

Cassettes

IELTS Forum

IELTS FREE DOWNLOADS

1) **IELTS Speaking Topics** (2 Pages)

2) IELTS Writing Topics(5 Pages)

3) IELTS Writing Lists (46 Pages)

4) Students Writing Samples (42 Pages)

5) Plague words or Phrases(2 Pages)

6) IELTS Essays(2 Pages)

7) IELTS Listening by Francisco Carrizo (8 Pages) New

8) <u>Sample marking sheet</u> for IELTS writing task 2 by Francisco Carrizo (1 page)New

(12)

10) More IELTS speaking topics (web page)

9) Academic Reading IELTS(11 Pages)

11) Speaking Exam

12) Speaking Test Samples # 1

13) Speaking Test Free # 2

14) <u>Common connective words</u> (important to use connectives)

15) IELTS Writing Task 1 July 2001 (1 page)

16) Avoid Language Bias (article web page)

IELTS Home Page

AIPPG.com TM , Disclaimer / terms of use

All rights reserved world wide © 2001-2005



Checker

Instantly check your texts for:

- Grammar
- Punctuation
- Style
- Vocabulary Usage
- and more!



www.grammarly.com



Introduction

Strategies

Reading

Writing

Listening

Speaking

IELTS Tips by (Dr Vivek)

General

Listening

Reading

Writing

Speaking

IELTS Downloads (updated)

Material

Books

Cassettes

IELTS Forum

(popular)

The International English Language Testing System (IELTS) is a usual entrance requirement by British, Australian, New Zealand and Canadian universities and for secondary, vocational and training programs. Now increasingly American universities have started accepting valid scores in this exam.

IELTS is designed to assess the language ability of candidates who need to study or work where English is used as the language of communication. Tests are administered at accredited Test Centers throughout the world - there are currently more than 300 Centers, in over 120 countries.

ACADEMIC AND GENERAL TRAINING CANDIDATES

Candidates must select either the Academic or General Training Reading and Writing Modules depending on the stated requirement of their sponsor or receiving institution. The Academic Reading and Writing Modules assess whether a candidate is ready to study or train in the medium of English at an Undergraduate or Postgraduate level. The emphasis of General Training is on basic survival skills in a broad social and educational context. It is suitable for candidates who are going to English speaking countries to complete their Secondary Education, to undertake work experience or training programs not at degree level, or for immigration purposes.

Warning: fsockopen() [function.fsockopen]: php_network_getaddresses: getaddrinfo failed: Name or service not known in

/home/aippgco/public html/ielts/index.html on line **207**

Warning: fsockopen() [function.fsockopen]: unable to connect to rum:80 (php_network_getaddresses: getaddrinfo failed: Name or service not known) in /home/aippgco/public html/ielts/index.html on line **207**

Warning: fwrite(): supplied argument is not a valid stream resource in

/home/aippgco/public html/ielts/index.html on line **208**

Warning: fclose(): supplied argument is not

a valid stream resource in

/home/aippgco/public html/ielts/index.html

on line **211**



TEST FORMAT

All candidates are tested in **listening**, **reading**, **writing** and **speaking**. All candidates take the same Listening and Speaking Modules. There is a choice of Reading and Writing Modules. The first three modules- Listening, Reading and Writing must be completed in one day. The Speaking may be taken, at the discretion of the test center, on the same day or up to two days later. Candidates in some test centers are required to take additional pretest sections of up to 20 minutes. Performance on these pretests does not affect a candidate's results in any way but pre-testing is an essential part of IELTS question paper production.

IELTS Band Scales

This exam tests your ability to use English. Score in each of the subtests and an overall (average) score is recorded as levels of ability, called Bands. Highest: 9 bands for each of the four language macro skills - Listening, Reading, Writing and Speaking. The above information is listed on the Test Report Form. The nine bands of language ability are described in general terms as follows:

Band 9 Expert User

Has fully operational command of the language: appropriate, accurate and fluent with complete understanding.

Band 8 Very Good User

Has fully operational command of the languate with only occasional unsystematic inaccuracies and inappropriacies. Misunderstandings may occur in unfamiliar situations. Handles complex detailed argumentation well.

Band 7 Good User

Has operational command of the language, though with occasional inaccuracies, inappropriacies and misunderstandings in some situations. Generally handles complex language well and understands detailed reasoning.

Band 6 Competent User

Has generally effective command of the language despite some inaccuracies, inappropriacies and misunderstandings. Can use and understand fairly complex language, particularly in familiar situations.

Band 5 Modest User

Has partial command of the language, coping with overall meaning in most situations, though is likely to make many mistakes. Should be able to handle basic communication in own field.

Band 4 Limited User

Basic competence is limited to familiar situations. Has frequent problems in understanding and expression. Is not able to use complex language.

Band 3 Extremently Limited User

Conveys and understands only general meaning in very familiar situations. Frequent breakdowns in communication occur.

Band 2 Intermittent User

No real communication is possible except for the most basic information using isolated words or short formulae in familiar situations and to meet immediate needs. Has great difficulty understanding spoken and written English.

Band 1 Non User

Essentially has no ability to use the language beyond possibly a few isolated words.

Organizations Recognizing IELTS

This test is specified as fulfilling English language requirements for entry to academic courses by the majority of institutions of Further and Higher Education in Australia, Canada, Ireland, New Zealand, South Africa and the United Kingdom and currently by over 380 universities and colleges in the USA. It is also used by a number of professional bodies world-wide, including the Ministry of Defense, and the General Medical Council in the UK, the Australian Medical Council and Department of Immigration and Multicultural Affairs, the Medical Council of Ireland, the New Zealand Immigration Service and the Commission on Graduates of Foreign Nursing Schools in the USA.

Warning: fsockopen() [function.fsockopen]: php_network_getaddresses: getaddrinfo failed: Name or service not known in /home/aippgco/public_html/ielts/index.html on line 207

Warning: fsockopen() [function.fsockopen]: unable to connect to rum:80 (php_network_getaddresses: getaddrinfo failed: Name or service not known) in /home/aippgco/public html/ielts/index.html on line 207

Warning: fwrite(): supplied argument is not a valid stream resource in /home/aippgco/public html/ielts/index.html on line 208

Warning: fclose(): supplied argument is not a valid stream resource in /home/aippgco/public_html/ielts/index.html on line 211

> **IELTS Home Page English** AIPPG.com TM , Disclaimer / terms of use

All Rights reserved world wide © 2001-2005

AdChoices ▷



TOEIC Bangkok 600+

TOEIC course that guarantees you get 600+ points! www.thaitoeic.com

Cyber Learners

Language and **Tutoring School** English, Japanese, Chinese Language www.cyberlearnerssch...

Free TOEFL Practice Tests

Reading, listening, speaking, and writing. Learn your score now. www.testden.com

IELTS Preparation Course

Practice tests for the final exam. Study online for the IELTS General. www.canadavisa.com/i...



Introduction

Strategies

Reading

Writing

Listening

Speaking

IELTS Tips by (Dr Vivek)

General

Listening

Reading

Writing

Speaking

IELTS Downloads (updated)

Material

Books

Cassettes

IELTS Forum (popular)

The International English Language Testing System (IELTS) is a usual entrance requirement by British, Australian, New Zealand and Canadian universities and for secondary, vocational and training programs. Now increasingly American universities have started accepting valid scores in this exam.

IELTS is designed to assess the language ability of candidates who need to study or work where English is used as the language of communication. Tests are administered at accredited Test Centers throughout the world - there are currently more than 300 Centers, in over 120 countries.

ACADEMIC AND GENERAL TRAINING CANDIDATES

Candidates must select either the Academic or General Training Reading and Writing Modules depending on the stated requirement of their sponsor or receiving institution. The Academic Reading and Writing Modules assess whether a candidate is ready to study or train in the medium of English at an Undergraduate or Postgraduate level. The emphasis of General Training is on basic survival skills in a broad social and educational context. It is suitable for candidates who are going to English speaking countries to complete their Secondary Education, to undertake work experience or training programs not at degree level, or for immigration purposes.

Warning: fsockopen() [function.fsockopen]: php_network_getaddresses: getaddrinfo failed: Name or service not known in

/home/aippgco/public html/ielts/index.html on line 207

Warning: fsockopen() [<u>function.fsockopen</u>]: unable to connect to rum:80 (php_network_getaddresses: getaddrinfo

failed: Name or service not known) in

/home/aippgco/public_html/ielts/index.html Free TOEFL Practice Tests on line **207**

Warning: fwrite(): supplied argument is not a valid stream resource in

/home/aippgco/public html/ielts/index.html on line **208**

Warning: fclose(): supplied argument is not

a valid stream resource in

/home/aippgco/public html/ielts/index.html

on line **211**

TOEIC Bangkok 600+

TOEIC course that guarantees you get 600+ points!

www.thaitoeic.com

IELTS Preparation Course

Practice tests for the final exam. Study online for the IELTS General.

www.canadavisa.com/ielts-course.htm

Reading, listening, speaking, and writing. Learn your score now. www.testden.com

IELTS Reading

Online study course and practice tests. Great value only \$49 USD.

www.scottsenglish.com

< >

AdChoices D

TEST FORMAT

All candidates are tested in **listening**, **reading**, **writing** and **speaking**. All candidates take the same Listening and Speaking Modules. There is a choice of Reading and Writing Modules. The first three modules- Listening, Reading and Writing must be completed in one day. The Speaking may be taken, at the discretion of the test center, on the same day or up to two days later. Candidates in some test centers are required to take additional pretest sections of up to 20 minutes. Performance on these pretests does not affect a candidate's results in any way but pre-testing is an essential part of IELTS question paper production.

IELTS Band Scales

This exam tests your ability to use English. Score in each of the subtests and an overall (average) score is recorded as levels of ability, called Bands. Highest: 9 bands for each of the four language macro skills - Listening, Reading, Writing and Speaking. The above information is listed on the Test Report Form. The nine bands of language ability are described in general terms as follows:

Band 9 Expert User

Has fully operational command of the language: appropriate, accurate and fluent with complete understanding.

Band 8 Very Good User

Has fully operational command of the languate with only occasional unsystematic inaccuracies and inappropriacies. Misunderstandings may occur in unfamiliar situations. Handles complex detailed argumentation well.

Band 7 Good User

Has operational command of the language, though with occasional inaccuracies, inappropriacies and misunderstandings in some situations. Generally handles complex language well and understands detailed reasoning.

Band 6 Competent User

Has generally effective command of the language despite some inaccuracies, inappropriacies and misunderstandings. Can use and understand fairly complex language, particularly in familiar situations.

Band 5 Modest User

Has partial command of the language, coping with overall meaning in most situations, though is likely to make many mistakes. Should be able to handle basic communication in own field.

Band 4 Limited User

Basic competence is limited to familiar situations. Has frequent problems in understanding and expression. Is not able to use complex language.

Band 3 Extremently Limited User

Conveys and understands only general meaning in very familiar situations. Frequent breakdowns in communication occur.

Band 2 Intermittent User

No real communication is possible except for the most basic information using isolated words or short formulae in familiar situations and to meet immediate needs. Has great difficulty understanding spoken and written English.

Band 1 Non User

Essentially has no ability to use the language beyond possibly a few isolated words.

Organizations Recognizing IELTS

This test is specified as fulfilling English language requirements for entry to academic courses by the majority of institutions of Further and Higher Education in Australia, Canada, Ireland, New Zealand, South Africa and the United Kingdom and currently by over 380 universities and colleges in the USA. It is also used by a number of professional bodies world-wide, including the Ministry of Defense, and the General Medical Council in the UK, the Australian Medical Council and Department of Immigration and Multicultural Affairs, the Medical Council of Ireland, the New Zealand Immigration Service and the Commission on Graduates of Foreign Nursing Schools in the USA.

Warning: fsockopen() [function.fsockopen]: php_network_getaddresses: getaddrinfo failed: Name or service not known in /home/aippgco/public_html/ielts/index.html on line 207

Warning: fsockopen() [function.fsockopen]: unable to connect to rum:80 (php_network_getaddresses: getaddrinfo failed: Name or service not known) in /home/aippgco/public html/ielts/index.html on line 207

Warning: fwrite(): supplied argument is not a valid stream resource in /home/aippgco/public html/ielts/index.html on line 208

Warning: fclose(): supplied argument is not a valid stream resource in /home/aippgco/public_html/ielts/index.html on line 211

> **IELTS Home Page English** AIPPG.com TM , Disclaimer / terms of use

All Rights reserved world wide © 2001-2005

AdChoices D



ITIL Training

onsite - online online self-paced foundation thru expert - free evals www.itsmsolutions.com/

English Listening

Speak Excellent English. 8 Secrets to Listening Success. www.FlowEnglish.com

My Band 9 **IELTS Score**

Read how I did it. You too can be an **IELTS Winner!** my-ielts.com

Free English **Courses**

World-Class **English Courses** Include Free & Paid Course Material. www.Livemocha.com



Introduction

Strategies

Reading

Writing

Listening

Speaking

IELTS Tips by (**Dr Vivek**)

General

Listening

Reading

Writing

Speaking

IELTS Downloads

Material

Books

Cassettes

IELTS Forum

Strategies for IELTS

TIPS TO PREPARE FOR IELTS

Important tips

- (1) First of all we suggest you to buy Cambridge IELTS 1, 2 & 3. Buy cassettes also, but for book one only.
- (2) Read the opening section of book 1
- (3) First concentrate on reading. that it is the most difficult part. Attempt the first test of book 1 "in the manner you want" and do it in 55 minutes and check your score. If you have not completed your test and time has run out, give zero to all wrong answers. Just mark yourself. This is your baseline

<u>General tips</u>

Become familiar with the test as early as possible. The skills being tested in the IELTS take a period of time to build up. Cramming is not an effective study technique. Use your study time efficiently. Study when you are fresh and, after you have planned a timetable, make sure that you keep to it. Set goals and ensure that you have adequate breaks. In the IELTS test, each of the four Band Modules listening, Reading, Writing and speaking carries the same weight. Study each skill carefully and spend more time on the skills in which you feel you are weak.

Be aware of the exact procedure for the test. Be very clear on the order of each section, its length and the specific question types. There are many resources available to help you practice these skills.

Having a study partner or a study group is an excellent idea. Other students may raise issues that you may not have considered.

Seek help from teachers, friends and native English speakers.

This is not a time for intensive study. It is a time to review skills and your test technique. It is important to exercise, eat, rest and sleep well during the week in which you will take the test.

Leave nothing to chance. If you do not know how to get to the test center, try going there at a similar time one or two weeks before the real test.

The night before the test

You must have a good dinner and go to bed at your normal time not too early and not too late, as you do not want to disrupt your sleep pattern if possible. Have everything ready that you need to take with you to the test so you can simply pick it up in the morning, for example, the test registration form, passport, test number, pens, pencils, erasers, etc. A pen that runs dry or a pencil that breaks can take several minutes to replace. Check before the exam exactly what articles you need. Set your alarm clock the night before or arrange a wake-up call.

On the morning of the test

Eat a good breakfast. You will have several hours of concentration ahead of you and you will need food and

drink in the morning. You may even want to bring more food or a snack with you, especially if your speaking test is at a later time that day. You cannot, however, take food or drink into the exam room. If possible, wear a watch in case you cannot see the clock in the exam room. It is essential that you keep track of time.

Give yourself plenty of time to get to the test center. You will be required to complete a registration form and to show your passport before you enter the examination room so you must arrive at the time specified by your test center. If you are early, you could go for a walk. If you are late, you will not be allowed to enter. Avoid the added tension of having to rush.

During the test

Most students at the test will feel nervous. This is quite normal. In fact, it can actually be quite helpful in terms of motivation. It may make you alert and help you to focus. The aim is for you to try to perform at your optimum level.

In contrast, high levels of anxiety can affect a student's performance. However, good preparation, familiarity with test details and a positive attitude can overcome much of this anxiety.

The examination room should be suitable for testing, that is, the lighting, ventilation and temperature should be appropriate. If you are uncomfortable because of any of these factors or if there is some other problem, such as not being able to hear the recording of the Listening Module, make sure you ask the person in charge to do something about it. For example, you may ask to change seats.

IELTS Home Page
AIPPG.com TM ,Disclaimer / terms of use

All rights reserved world wide © 2001-2005



Instant Grammar Checker

Instantly check your texts for:

- Grammar
- Punctuation
- Style
- Vocabulary Usage
- and more!







Introduction

Tips for Reading

Strategies

Reading

ACADEMIC READING

Writing

Listening

The Academic Reading Module takes 60 minutes. There are 40 questions. There are three reading passages with a total of questions. There 1500 to 2000 words.

Speaking

Tests are taken from magazines, journals, books, and newspapers. At least one text contains detailed logical argument. One text may contain non-verbal materials such as diagrams, graphs or illustrations.

IELTS Tips by (Dr Vivek)

<u>General</u>

A variety of questions are used, chosen from the following types:

Listening

-Multiple choice

Reading

· -Short-answer questions · -Sentence completion

Writing

-Notes/ summary/ diagram/ flow chart/ table completion
-Choosing from a "heading bank" for identified paragraphs/
sections of the text

Speaking

· -Identification of writer's views / attitudes/ claims

· -Classification

IELTS Downloads

· -Matching lists / phrases op: 0in; margin-bottom: .0001pt">

Material

Books

Cassettes

Texts and questions appear on a Question Paper which candidates can write on but not remove from the test room. All answers must be entered on an Answer Sheet during the 60-Texts minute test. No extra time is allowed to transfer answers

IELTS Forum

In reading part one must follow the following part to solve

- In the reading part one have to read & understand, THE QUESTIONS ABOUT THE PASSAGE (1)
- (2). Read the questions FIRST & remember them. Circle key words on the QUESTIONS like dates, names, places etc. This is so that you can have an idea of the type of information you will be looking for & when you are reading the passage these key words/triggers will ring a bell.
- (3). Read instructions carefully. THIS IS VERY IMPORTANT because this is a READING test. You have to read instructions also
- (4). Read the first Para & glance through the questions and think if you can answer any question.
- (5). Read other paragraph & do the same
- (6). While reading paragraph also encircle the key words in the paragraph.
 - Remember one thing, all the questions in ONE PARTICULAR SET are in a sequence & order and SO is the information in the paragraph. So is you answer 1 of a SET then logically the info in the paragraph is for 2 and so on.
- (8). Do at least one hour of reading daily in quiet place & try to read 6 pages.
- (9). Daily in the night attempts just one passages (not three) & do it in 20 minutes.

IELTS Home Page

AIPPG.com TM , Disclaimer / terms of use





TOEIC Bangkok <u>600+</u>

TOEIC course that guarantees you get 600+ points! www.thaitoeic.com

Free TOEFL Practice Tests

Reading, listening, speaking, and writing. Learn your score now. www.testden.com

Cyber Learners

Language and **Tutoring School** English, Japanese, Chinese Language www.cyberlearnerssch...

IELTS Preparation Courses

Get Ready to Pass IELTS with Expert Tutors, London, UK

www.schoolofenglish.o...



Introduction

Strategies

Reading

Writing

Listening

Speaking

IELTS Tips by (Dr Vivek)

General

Listening

Reading

Writing

Speaking

IELTS Downloads

Material

Books

Cassettes

IELTS Forum

Tips for Writing

The writing part

The writing part has two tasks: minor & major. The minor task should be done in 20-25 minutes. Usually three things asked in the minor task;

- 1. Object (eg a cycle is shown & various parts are labeled)
- 2. Process (eg the various ways in which solar
- energy is used)

 3. Data; (graphs of all types eg line graph, bar graph, pie charts, tables etc)

For data one have to write;

- 1. Introduction (what it is about do not copy the question what. Use your imagination & write in your own words what the data is about)
- 2. Then in the next Para write three things, this is very important.
 - The three things are General trend, Comparisons, differences.
- 3. In the last Para write conclusion.

Use pencil to write & take with you a new good quality eraser & sharpener. Write at least twenty words more than required. This way examiner gets an idea that you are confident & can write

IELTS Home Page

AIPPG.com TM , Disclaimer / terms of use

All rights reserved world wide © 2001-2005

AdChoices ▷



TOEIC Bangkok <u>600+</u>

TOEIC course that guarantees you get 600+ points! www.thaitoeic.com

IELTS Preparation Course

Practice tests for the final exam. Study online for the IELTS General. www.canadavisa.com/i...

Free TOEFL Practice Tests

Reading, listening, speaking, and writing. Learn your Strategies ielts Tips for Writing

score now. www.testden.com

IELTS Speaking
Online study
course and practice tests. Great value only \$49 USD. www.scottsenglish.com



Introduction

Strategies

Tips for Listening Exam

Reading

Writing

Listening

Speaking

IELTS Tips by (Dr Vivek)

General

Listening

Reading

Writing

Speaking

IELTS Downloads

Material

Books

Cassettes

IELTS Forum

Tips for listening part

The IELTS listening part is RELATIVELY easy but this does not mean that you take it lightly and do not prepare for

Some tips:

- 1. The questions are in SETS and you hear tape recording for one set at a time.
- 2. Glance through the SET of questions for which you will be hearing the tape.
- 3. Read the questions & find out what SPECIFIC information is required (name, place, date, number etc)
 4. Circle key words (Clue/trigger words)
- 5. When the tape plays listen intently when you think your specific information will come.

- 1. Kevin is arriving London at
 2. Dave will be waiting for Kevin at
 3. Kevin will be wearing a

- 4. Dave will be accompanied by
- 5. Kevin is coming for

It is obvious from above that the key word for 1 is at & you will be writing TIME.

In 2 you will write a PLACE. In 3 CLOTHES, in 4 PERSON ACCOMPANYING DAVE & in 5 PURPOSE of visit. So you have already guessed what to listen for!

Listen to English program on RADIO at least half an hour a day. Two things are important; RADIO not TV, because TV is visual & scenes & visuals easily distract us. The next important thing is LISTEN & not just hear!

IELTS Home Page

AIPPG.com TM , Disclaimer / terms of use

All rights reserved world wide © 2001-2005

AdChoices D



Online study course and practice tests. Great value only \$49 USD.

www.scottsenglish.com

Free TOEFL **Practice Tests**

Reading, listening, speaking, and writing. Learn your score now. www.testden.com

TOEIC Bangkok

600+ TOEIC course that guarantees you get 600+ points! www.thaitoeic.com

ITIL Training

onsite - online - online self-paced foundation thru expert - free evals www.itsmsolutions.com/



Introduction

Strategies

Reading

Writing

Listening

Speaking

IELTS Tips by (**Dr Vivek**)

General

Listening

Reading

Writing

Speaking

IELTS Downloads

Material

Books

<u>Cassettes</u>

IELTS Forum

Tips for Speaking

The Speaking part of the test have been changed on July 1, 2001. It is now made up of three parts:-

In Part 1 the candidate answers general questions about themselves, their homes/ families, their jobs/studies, their interests, and a range of similar familiar topic areas. This part lasts between four and five minutes.

In Part 2 the candidate is given a verbal prompt on a card and is asked to talk on a particular topic. The candidate has one minute to prepare before speaking at length, for between one and two minutes. The examiner then asks one or two rounding-off questions.

In Part 3 the examiner and candidate engage in a discussion of more abstract issues and concepts which are thematically linked to the topic prompt in Part 2. The discussion lasts between four and five minutes.

The speaking part is usually a conversation about you, your plans for the future, your past studies, the reason for which you are taking the IELTS, your country, your town. Therefore be prepared for these subjects. You should prepare something to say about them. In addition, the examiner will show you a card with an argument you are supposed to discuss about. The thing you have to remember is: use easy words and expressions if you are not very confident and everything will go well. To be able to communicate what you think is far more important than doing it with a perfect English accent. Therefore, don't wary if your pronunciation is not exactly a British one. That's not the main point. Your understanding of what the examiner says and the ability to communicate without grammar mistakes is more important. The conversation lasts usually 15-20 minutes and will be recorded. Don't panic about that!!

IELTS Home Page

AIPPG.com TM , Disclaimer / terms of use

All rights reserved world wide © 2001-2005

AdChoices ▷ <

IELTS Preparation Course

Practice tests for the final exam. Study online for the IELTS General.

www.canadavisa.com/i...

Preparation
Courses
Get Ready to P

Get Ready to Pass IELTS with Expert Tutors, London, ielts speaking test preparation free

UK

www.schoolofenglish.o...

TOEIC Bangkok 600+ TOEIC course that

guarantees you get 600+ points! www.thaitoeic.com

Speak EnglishSpeak Excellent English 5 Secrets to English Success. www.FlowEnglish.com



TIPS General

Introduction

Strategies
Reading

Writing

Listening

Speaking

IELTS Tips by (**Dr Vivek**)

General

Listening

Reading

Writing

Speaking

IELTS Downloads

Material

Books

Cassettes

IELTS Forum

With thanks to Dr Vivek, you can directly ask Dr Vivek your questions / confusions by posting at AIPPG IELTS FORUMS

General Tips

Success in the IELTS exam requires a candidate to know the test format and the specific techniques for answering questions. Make sure you are fully equipped with this knowledge. (Please see Resources on the Internet and Books)

Don't believe people who tell you that IELTS needs no preparation if your English is good. Even if it is, you still need to learn the right skills for the test. I would suggest a period of **two weeks as preparation time**, though this would vary depending on your level of familiarity with English. The test fees are high and if you don't get the band score you need, you have to wait for three months before you can take the test again.

Like in all other exams, practice is the key to doing well in the IELTS. Make sure you have plenty of it before you appear for the test.

Answer all questions. There is no negative marking for incorrect answers.

Preparing for the test

Start by familiarizing yourself with the test format. Then read the online resources I have suggested. After that you could start with Step Up to IELTS to build the basic skills that you will need to do the test. Lastly, go on to doing the 4 tests in Cambridge IELTS 3 under test conditions. This should get you ready to take on the IELTS.

The British Council offers preparatory courses for IELTS. A placement test is held first to assess the candidate's level of English. This costs Rs 400/-. A four day intensive course is held before the date of the test. This costs Rs 5600/-. If you can afford the fees, the course might be a good idea as it gives you an insight into IELTS along with lots of practice. I think it would not help those whose level is very poor (possibly they would not do well in the placement test itself) or very good (they may not need the course). It would be most useful for those who lie somewhere in the middle of the spectrum.

Test day

Make sure you have visited the venue of the test a few days before the test date. Arrive at least half an hour earlier than the reporting time specified. Arriving late could send your tension levels soaring and the exam requires you to be absolutely relaxed and ready to give of your best.

There is no break between the four components of the test. This means that for around 3-3.5 hours, you can't eat, drink or visit the restroom. However, water was provided in the test hall where I took the exam and students were allowed to visit the restroom, but only while the test was in progress (not in the period between different modules). Since time is

such a crucial factor in the exam, no one would want to waste time going to the toilet in the middle of the test. Make sure you visit the restroom before the test starts.

Carry your original and valid passport as it is mandatory. Also take the letter which gave you the venue of the test and your roll number. The receipt for the IELTS fee is another document that is sometimes asked for. Take it too.

Take a number of sharpened pencils, a pencil sharpener, an eraser and pens. Do all the components of the test in pencil. For listening and reading, use of a pencil is mandatory. For writing, it is much easier to erase what you write in pencil when you want to modify a sentence. If you use a pen, deleting sentences or words creates a mess.

Time is a crucial factor in the test. Make sure you take a watch that works and shows the correct time. Keep it in front of you on the desk as you work. It is all too easy to forget how much time has elapsed.

You can write anything you like on the question sheet. It is not read by the examiner. You can underline words, jot down your ideas for the writing test or write the answers for the listening test.

At our center (Delhi - INDIA), the Listening, Reading and Writing tests were held on one day and the Speaking test on the next day. The venue and time for the Speaking test are provided on the first day. Listen carefully to the instructions and remember to take the slip kept on your table which has the time for the Speaking test mentioned on it. You have to bring it along for the test. At some centers, all components of the test are held on the same day. This information is provided in the letter sent to you which gives you your roll number and the test venue.



IELTS Home Page
AIPPG.com TM ,Disclaimer / terms of use

All rights reserved world wide © 2001-2005

(This section is Owned by Dr Vivek)

AdChoices ▷ 【 ▶

IELTS
Preparation
Courses
Get Ready to Pass
IELTS with Expert
Tutors, London,
UK
www.schoolofenglish.o...

TOEIC Bangkok 600+

TOEIC course that guarantees you get 600+ points!

Free TOEFL

Practice Tests
Reading, listening, speaking, and writing. Learn your score now. www.testden.com

IELTS Preparation Course

Practice tests for the final exam. Study online for the IELTS General. www.canadavisa.com/i...



Listening TIPS

Introduction
Strategies

Reading

Writing

Listening

Speaking

IELTS Tips by (**Dr Vivek**)

General

Listening

Reading

Writing

Speaking

IELTS Downloads

Material

Books

Cassettes

IELTS Forum

IELTS - Tips for the Listening test

Answer all questions. There is no negative marking for incorrect answers.

Read the <u>How to prepare for IELTS - Listening test manual</u> at the Hong Kong City University site to familiarize yourself with the test, the types of questions that are asked and strategies for answering them.

To get an idea of how this kind of test is conducted, you can try doing the practice tests at Randall's ESL Cyber Listening Lab. The accent is American so it does not approximate the actual test very well. Still, it is useful practice for this type of test.

Practise doing the 4 listening tests in the book -- Cambridge IELTS 3. It helps a lot. It is the closest you can get to the actual test.

At the center where I did the test, each of us was given cordless headphones to listen to the recording. This feels very different from listening to the conversation over speakers. Check with the British Council at the time of registering for IELTS if these will be used for your test. If yes, it might be a good idea to do the practice tests at home using headphones.

Keep all your attention focused for the half hour or so that the test lasts. A lapse of concentration can make you lose the sequence of answers and panic sets in fast.

The test consists of four sections. Sections 1 and 3 are dialogues and sections 2 and 4 are monologues. There are 40 questions to be answered and the test lasts for 30 minutes. Ten minutes are provided at the end of the test to transfer your answers to the answer sheet.

Pay special attention to the dialogues sections (Sections 1 and 3). I found it more difficult to focus on these and the conversation tends to be faster than a monologue (Sections 2 and 4).

At the beginning of each section of the recording, time is provided to read the questions. Use this time to read the questions pertaining to that section (the voice on the tape tells you how many questions to read) and underline key words in each question on the question booklet like "when", "where", "who" and "what" which tell you what to listen for. Time is also provided at the end of each section to check your answers. Use this time also to read the questions for the next section.

Read the questions carefully. If the question says mark the answer as A, B, C or D on the answer sheet, make sure you don't write the phrase that A, B, C or D correspond to. Just write A, B, C or D. If the question specifies that you must not use more than three words in your answer, writing 4 words will get you no marks for that question.

The answers usually appear in the conversation in the same order as the questions.

The speakers often correct themselves. They will say something initially and then change the statement. For example, "we will go in March" is said first and then "No, let's make it May". The correct answer is the final statement i,e. May and not March. Watch out for this and make sure you write the final correct answer.

If you miss an answer, don't panic. Keep listening for the next answer.

Write your answer immediately on the question sheet itself. Don't try to memorize the answers or to write on the answer sheet. The ten minutes provided at the end of the test are quite sufficient to transfer your answers to the answer sheet.



IELTS Home Page AIPPG.com TM , Disclaimer / terms of use

All rights reserved world wide © 2001-2005

AdChoices D



TOEIC Bangkok 600±

TOEIC course that guarantees you get 600+ points! www.thaitoeic.com

IELTS Preparation Courses

Get Ready to Pass **IELTS** with Expert Tutors, London, UK www.schoolofenglish.o...

<u>IELTS</u> **Preparation Course**

Practice tests for the final exam. Study online for the IELTS General.

www.canadavisa.com/i...

IELTS Listening

Online study course and practice tests. Great value only \$49 USD. www.scottsenglish.com



TIPS READING

Introduction

Strategies
Reading

Writing

Listening

Speaking

IELTS Tips by (**Dr Vivek**)

General

Listening

Reading

Writing

Speaking

IELTS Downloads

Material

Books

Cassettes

IELTS Forum

With thanks to Dr Vivek, you can directly ask Dr Vivek your questions / confusions by posting at AIPPG IELTS FORUMS

Tips for the Reading test

Answer all questions. There is no negative marking for incorrect answers.

The reading test is considered by many to be the most difficult part of IELTS. And with some justification. You have to read 3 long sections, each with multiple paragraphs, and answer 40 questions (13 to 14 per section). Unlike the listening test, no extra time is given at the end to transfer your answers to the answer sheet. Time can be a major constraint since you only have an hour to finish the test.

Start by reading the <u>How to prepare for IELTS - Reading test manual</u> at the Hong Kong City University site to familiarize yourself with the test, the types of questions that are asked and strategies for answering them.

The key to doing well in this part is practice. Read newspapers, magazines and books. Try and improve your reading skills and speed. Do the practice tests in Cambridge IELTS 3.

The most important thing to understand is that the test does NOT assess your comprehension of the paragraphs. It does NOT test how well you have understood the passage. It tests specific skills called Scanning and Skimming.

Scanning is what one does, for example, when looking for a phone number in a directory. You know the specific information you are looking for and you go down the page quickly to find it. This technique is used when answering questions such as multiple-choice and matching. You scan the passage to quickly find the information mentioned in the question. Once you find it, you get the answer from the passage and write it against the question.

Skimming refers to reading a paragraph quickly to get an idea of what it is about, without trying to understand its details. This technique is part of the initial reading (see below). It can be modified (reading a little slower) to answer "Provide headings for the paragraphs", "In which paragraph does this information appear in the text?" and "Author's views" type of questions.

The sections get progressively more difficult. Aim to spend about 15 to 17 minutes on Section 1, 20 minutes on Section 2 and 23 to 25 minutes on Section 3. If possible, keep some spare time to check your answers.

I would suggest (and this is how I did it) that you first read all the questions quickly to get an idea of what type of information is required and whether scanning or skimming (or a combination of the two) is called for. As you read the questions, use a pencil to underline important

information such as dates, places and names.

Once you are through with reading all the questions, skim over the text and underline / mark important parts. If you see any information relating to the questions, mark it straight away. You may even be able to answer some questions as you read.

Answer the questions one by one with the help of the underlined parts of the text. Having read the text once, you will find it easy to find specific information by scanning.

The answers usually appear in the text in the same order as the questions. That is, the answer to question 4 will be earlier in the text than the answer to question 5. This need not always be true. It may apply to each question type rather than to all the questions taken together. The answer to MCQ 2 will appear before that to MCQ 3 and the answer to Matching question 2 will usually appear earlier than that to Matching question 3. However, the answer to MCQ 3 may appear before the answer to Matching question 2. This will not apply to questions like "In which paragraph does this information appear?" and "Yes / No / Not given". For these question types, the information may be scattered randomly anywhere in the paragraphs.

As soon as you find an answer, write it against the question on the question paper. It is not always a good idea to try answering questions in the order in which they are asked.

Read the instructions for each question very carefully. If the question specifies that you must not use more than three words in your answer, stick to three words.

The toughest questions are the True / False / Not given and Yes / No / Not given ones. Practise doing these questions till you are confident. Make sure you do not answer True / False for a Yes / No question and vice versa. Such an answer will be considered wrong and fetch no marks.

Do not get stuck on any one question. If you can't get the answer, move on. You can always come back later.

Pass IELTS with Top Score

Study English in Central London, Expert Online study course and practice tests. Tutors, Small Classes, Apply www.SchoolofEnglish.org.uk/ielts

IELTS Reading

Great value only \$49 USD. www.scottsenglish.com

AdChoices >

IELTS Home Page

AIPPG.com TM , Disclaimer / terms of use

All rights reserved world wide © 2001-2005

AdChoices D

#1 Speed Reading **Software** Triple Your Reading Speed Quickly! 100% Guaranteed. Buy Now Only \$97 QuickEyeSpeedReadi...

Free IELTS Practice Tests

Reading, Listening, Writing Get a Better **Band Score** www.ExamEnglish.co...

TOEIC

Bangkok 600+ TOEIC course that guarantees you get 600+ points! www.thaitoeic.com



TIPS - WRITING

Introduction
Strategies

Reading

Writing

Listening

Speaking

IELTS Tips by (**Dr Vivek**)

General

Listening

Reading

Writing

Speaking

IELTS Downloads

Material

Books

Cassettes

IELTS Forum

IELTS - Tips for the Writing test

Actually sit and write out tasks 1 and 2 while practising. It is very tempting to think of what you would write and not do the actual writing. You will appreciate the importance of using a structured format and avoiding being repetitive only if you practise writing.

Start by reading the <u>How to prepare for IELTS - Writing test manual</u> at the Hong Kong City University site to familiarize yourself with the test and to get useful hints.

Task 2 carries more marks. Spend more time on it. Twenty minutes on task 1 and 40 minutes on task 2 would be a good balance.

Since task 2 is more important, it may be a good idea to do task 2 first and task 1 later. However, make sure you write for each task in the allotted area since the answer sheet has separate areas designated for each task.

For both writing tasks, it is a good idea to jot down your ideas on the question sheet so that you know the outline of what you will be writing. It may take 2 or 3 minutes but the time spent is worth it.

Writing task 1 requires you to describe a graph / table / diagram in AT LEAST 150 words. I had practised on a lot of graphs but the task we had was to describe the data in a table! So practise describing all kinds of graphs / tables. See how much of your writing is 150 words. If you write less that 150 words, you lose marks. If you write more, you are likely to make more mistakes. Try and stick to around 150 words.

For task 1, first spend some time looking at the graph / table and understanding the information given. Don't start writing immediately. Make sure you know what each axis of the graph represents and in what units. The following structure is suggested for writing:

A sentence describing what the graph / table shows.

Another sentence describing the broad / important trends shown.


Description of the data. It may not be possible to describe all the data as there may be too much data presented. Describe the relevant and most important parts. If there is more than one graph / chart, describe any comparisons or trends that can be made out.

A concluding sentence which sums up the data / trends.

Practise using a variety of phrases to avoid being repetitive.

The best practice for task 2, which asks you to present an argument, is to read newspaper editorials and magazine articles on current topics. This will help you develop your ideas. A suggested structure for writing is:

- 1. Introduce the topic and state your stand, whether you agree or disagree.
- 2. Give arguments in support of your viewpoint supported by relevant examples.
- 3. State the contrary viewpoint and give reasons why you don't agree with it.
- 4. Conclude with a short concluding paragraph.
- 5. If there is time left at the end, revise your answers and correct any spelling or grammatical mistakes.



My Band 9 IELTS Score Read how I did it. You too can be an **IELTS Winner!** my-ielts.com AdChoices >

IELTS Home Page

AIPPG.com TM , Disclaimer / terms of use

All rights reserved world wide © 2001-2005

AdChoices D



TOEIC Bangkok 600+

TOEIC course that guarantees you get 600+ points! www.thaitoeic.com

Pass English Exam for Uni

IELTS preparation courses, Central London, 1-to-1 sessions, Top **Tutors**

www.schoolofenglish.o...

IELTS Reading

Online study course and practice tests. Great value only \$49 USD.

www.scottsenglish.com

IELTS Preparation Course

Practice tests for the final exam. Study online for the IELTS General.

www.canadavisa.com/i...



TIPS Speaking

Introduction
Strategies

Reading

Writing

Listening

Speaking

IELTS Tips by (**Dr Vivek**)

General

Listening

Reading

Writing

Speaking

IELTS Downloads

Material

Books

Cassettes

IELTS Forum

With thanks to Dr Vivek, you can directly ask Dr Vivek your questions / confusions by posting at AIPPG IELTS FORUMS

IELTS - Tips for the Speaking test

The test consists of three parts. In the first part the examiner introduces himself and asks you your name, address, interests and occupation. This part, lasting 4 to 5 minutes, is fairly simple if you are not nervous and your conversational English is adequate.

In the second part you will be given a sheet of paper with a topic written on it. You have to speak for 2 minutes on this topic. You can't ask for another topic. You are given 1 minute to write down your ideas. A sheet of paper and a pen are provided.

- 1. Make sure you read all the questions relating to the topic, written on the paper. It usually has two or three parts which you will have to talk about. Don't miss out any question or you will lose marks.
- 2. Take the one minute provided to write down all the ideas you get about the topic. You lose no marks if you use up the one minute. Two minutes can be a long time to talk solo and the notes you make will help you keep talking for the full two minutes.

Once you finish your two minutes, the examiner will stop you and then ask you some questions on what you have talked about. The second part lasts a total of 3-4 minutes.

The third part involves a discussion between you and the examiner on a topic related to what you spoke about in part 2.

You will be marked on fluency, vocabulary, grammar, pronunciation and ideas.

The most important thing which will help you in the speaking test is to use English in your everyday conversations. Avoid using your native language for a few weeks before the test and converse only in English. This will make you confident and you will talk fluently in the test. Watch English movies or English programmes on television to improve your pronunciation and to expand your vocabulary.

IELTS Speaking

Online study course and practice tests. Great value only \$49 USD. www.scottsenglish.com **IELTS Preparation Courses**

Get Ready to Pass IELTS with Expert Tutors, London, UK
www.schoolofenglish.org.uk/i AdChoices

IELTS Home Page

AIPPG.com TM , Disclaimer / terms of use

All rights reserved world wide © 2001-2005

AdChoices D 【 🔰

Online Teaching Masters

Living Abroad? Earn Your MAT from USC Online. No Relocation Required! mat.usc.edu/TESOL

TOEIC Bangkok 600+

TOEIC course that guarantees you get 600+ points! www.thaitoeic.com

Free TOEFL Practice Tests

Reading, listening, speaking, and writing. Learn your score now.
www.testden.com

Instant
Grammar
Checker
Correct All
Grammar Errors
And Enhance Your
Writing. Try Now!
www.Grammarly.com/



Introduction

Strategies

Reading

Writing

Listening

Speaking

IELTS Tips by (**Dr Vivek**)

General

Listening

Reading

Writing

Speaking

IELTS Downloads

Material

Books

Cassettes

IELTS Forum

Books for IELTS Test

1) IELTS practice tests PLUS: Click here to purchase

A MUST to have. The most reliable mock-up in the market. Readings in the real exam are closely similar to the book examples.

Rating 4.5 (Out of a total 5)

2) IELTS reading tests (McCarter & Ash) Click here to purchase

A MUST to study for those who will sit the academic module. The questions appear to be plain but they are absolutely challenging.

Rating 4.5 (Out of a total 5)

3) Cambridge IELTS 3 Click here to purchase

Similar to the exam. Readings are slightly simpler than the real test.

Cambridge IELTS 3 provides students with an excellent opportunity to familiarize themselves with IELTS and to practice examination techniques using authentic test material. This collection contains four complete tests for Academic candidates, including practice in the updated Speaking test (June 2001 syllabus), plus extra Reading and Writing modules for General Training candidates. The book includes an introduction to these different modules together with an explanation of the scoring system used by UCLES. The inclusion of a comprehensive section of answers and tapescripts means that the material is ideal for students working partly or entirely on their own. The CDs contain material for the listening paper in the same timed format as the exam.

Rating 3.5(Out of a total 5)

4) Insight into IELTS EXTRA Click here to purchase

Like above. More useful

Insight into IELTS offers comprehensive preparation for the International English Language Testing System, known as IELTS. The course progressively develops skills and language for each test paper by examining the four IELTS papers one by one, including both Academic and General Training modules for the Reading and Writing modules. Insight into IELTS also introduces students to the types of communication tasks which they are likely to meet in an English-speaking environment. Insight into IELTS Extra is a workbook providing extensive practice material for each paper of the IELTS examination, with one unit corresponding to each unit of the Student's Book. It prepares students thoroughly for the updated Speaking Paper, and contains 'Vocabulary Builder' activities to develop and consolidate vocabulary, improving confidence and communicative skills for each exam paper. The answer key and transcripts of the recorded material make it ideal for self-study.

Rating 3.5 (Out of a total 5)

5) Cambridge IELTS 2 Click here to purchase

Similar to the test except readings that are a bit more difficult.

This collection of practice material for the International English Language Testing system (IELTS) has been specially prepared for publication by the University of Cambridge Local Examinations Syndicate. It provides students with an excellent opportunity to familiarize themselves with IELTS and to practice examination techniques using authentic test material. Cambridge IELTS 2 contains four complete tests for Academic candidates, plus extra Reading and Writing modules for General Training candidates. The book includes an introduction to these different modules together with an explanation of the scoring system used by U.C.L.E.S. The inclusion of a comprehensive section of answers and tapescripts means that the material is ideal for students working partly or entirely on their own. The cassettes contain material for the listening paper in the same timed format as the exam.

Rating 3.3 (Out of a total 5)

6) Focus on ILETS + teacher's book <u>Click here to purchase</u>

Very FASCINATING book for PATIENT starters.

This IELTS preparation course provides exam skills development and graded practice. It includes: exam briefings and task approach boxes; extra grammar, vocabulary and writing practice; a key language bank; and a writing practice bank

Rating 3.5 (Out of a total 5)

7) **IELTS** preparation and practice-academic module <u>Click here to purchase</u>

Worth to study if there were any extra time. Three complete reading tests.

IELTS Preparation and Practice is designed to meet the needs of students preparing to take the IELTS (International English Language Testing System). Each component in the series reflects the format of the IELTS and offers a complete guide to developing the skills required for each module. The series provides comprehensive preparation for and practice of the complete range of skills tested in the IELTS. The contributing authors have extensive experience in teaching

English and are accredited IELTS examiners.

Rating 3.5 (Out of a total 5)

8) Academic writing practice for IELTS <u>Click here to purchase</u>

Very thorough, maybe boring for those who writes well.

Rating 3.5 (Out of a total 5)

9) Cambridge IELTS 1 Click here to purchase

1996 and mostly simpler than today's tests except for some reading sections.. GOOD

"Cambridge Practice Tests for IELTS 1" contains four complete practice tests for the Academic module of the International English Language Testing System examination, plus extra Reading and Writing papers for the General Training module. Written by experienced IELTS examiners, one based in Britain and one based in Australia, the practice tests conform precisely to the April 1995 revised specifications for the exam. The Student's Book contains an introduction to the different modules of the exam together with an explanation of the different IELTS question types and how to approach them. The inclusion of annotated keys and tapescripts for each test makes the book useful for the purposes of self-study students. The cassettes contain listening material chosen to reflect the reality of the exam in terms of timing, format and the types of speaker and accent used.

Rating 3 (Out of a total 5)

10) 504 absolutely essential words Click here to purchase

A MUST to know

May also be used as a classroom book to teach students and adults

Rating 3 (Out of a total 5)

11) IELTS Speaking - Preparation and Practice Click here to purchase

IELTS Speaking - Preparation and Practice' prepares students for the new speaking test, which has been in use since July 2001. The materials are suitable for students intending to sit either the General Training or the Academic Module, and systematically present a range of functions that students may need to express during the IELTS speaking test. Support is given to the development of appropriate vocabulary and grammatical forms. A wide variety of topics is explored with tasks that aid and encourage the students' formulation of their own ideas. Numerous activities focus on spoken fluency and attention is also paid to pronunciation and to the use of suitable examination strategies. The book consists of 9 units, the last of which provides a number of practice tests, and there is an acompanying cassette tape with recordings involving a range of English language accents.

Rating 4(Out of a total 5)

IELTS Home Page AIPPG.com TM , Disclaimer / terms of use

All rights reserved world wide © 2001-2005





TOEIC Bangkok 600+

TOEIC course that guarantees you get 600+ points! www.thaitoeic.com

Free TOEFL Practice Tests

Reading, listening, speaking, and writing. Learn your score now.

www.testden.com

à aà
à¹,à "à
&à¹,à "à
&à¹à ¥à °
UC Berkley: Math
เà,•็à,¡GMAT
770,à,
Verbal97AWA6
Tel026190730

Become a Teacher

Earn a Master's in Teaching from USC Online. No Relocation Required.



Cassettes for IELTS

Introduction Strategies

Reading

Writing

Listening

Speaking

IELTS Tips by (Dr Vivek)

General

Listening

Reading

Writing

Speaking

Calculate Band Score

IELTS Downloads

Material

Books

Cassettes

IELTS Forum

1) **Insight into IELTS Cassette**: The Cambridge IELTS Course [AUDIOBOOK] Click here to purchase

2) **IELTS Testbuilder**: Pack (with Key) <u>Click here to purchase</u>

The "Testbuilder" is aimed at those candidates preparing for a score band of six and above in the IELTS exam. The book contains four IELTS tests and further practice and guidance sections, and the free accompanying audio CDs contain all four listening tests.

3) **IELTS Speaking** - Preparation and Practice Click here to purchase

IELTS Speaking - Preparation and Practice' prepares students for the new speaking test, which has been in use since July 2001. The materials are suitable for students intending to sit either the General Training or the Academic Module, and systematically present a range of functions that students may need to express during the IELTS speaking test. Support is given to the development of appropriate vocabulary and grammatical forms. A wide variety of topics is explored with tasks that aid and encourage the students' formulation of their own ideas. Numerous activities focus on spoken fluency and attention is also paid to pronunciation and to the use of suitable examination strategies. The book consists of 9 units, the last of which provides a number of practice tests, and there is an acompanying cassette tape with recordings involving a range of English language accents.

> **IELTS Home Page** AIPPG.com TM , Disclaimer / terms of use

All rights reserved world wide © 2001-2005

AdChoices D



Free TOEFL Practice Tests

Reading, listening, speaking, and writing. Learn your score now. www.testden.com

TOEIC Bangkok 600+

TOEIC course that guarantees you get 600+ points! www.thaitoeic.com

<u>IELTS</u> **Preparation**

Course

Practice tests for the final exam. Study online for the IELTS General. www.canadavisa.com/i...

IELTS Listening
Online study
course and practice tests. Great value only \$49 USD.

www.scottsenglish.com

The file http://www.aippg.com/ielts/downloads/IELTS%20Speaking%20Topics.pdf is a secure document that has been embedded in this document. Double click the pushpin to view.



The file http://www.aippg.com/ielts/downloads/ielts%20writing%20topics.pdf is a secure document that has been embedded in this document. Double click the pushpin to view.



The file http://www.aippg.com/ielts/downloads/IELTS%20Writing%20lists.pdf is a secure document that has been embedded in this document. Double click the pushpin to view.



The file http://www.aippg.com/ielts/downloads/Plague%20words%20or%20phrases.pdf is a secure document that has been embedded in this document. Double click the pushpin to view.



The file http://www.aippg.com/ielts/downloads/IELTS%20essays.pdf is a secure document that has been embedded in this document. Double click the pushpin to view.



The file http://www.aippg.com/ielts/downloads/IELTS%20Listening.pdf is a secure document that has been embedded in this document. Double click the pushpin to view.



The file http://www.aippg.com/ielts/downloads/marking-sheet-writing-task-2-ielts.pdf is a secure document that has been embedded in this document. Double click the pushpin to view.



The file http://www.aippg.com/ielts/downloads/Academic%20Reading%20ielts.pdf is a secure document that has been embedded in this document. Double click the pushpin to view.





International English Language Testing System (IELTS)

Introduction

Strategies

Reading

Writing

Listening

Speaking

IELTS Tips by (**Dr Vivek**)

General

Listening

Reading

Writing

Speaking

IELTS Downloads

Material

Books

<u>Cassettes</u>

IELTS Forum

IELTS speaking topics (new)

- 1. What is the meaning of your name?
- 2. Does your name affect your personality?
- 3. Tell me something about your hometown.
- 4. What are the differences in accent between your hometown and Hanoi?
- 5. What is the character of the people like in your hometown?
- 6. What is people's favourite food in the region where you live?
- 7. Do you think that people have enough time for leisure now?
- 8. Are there any historic monuments in your region?
- 9. Describe your Job? How do you spend your typical day?
- 10. Tell me something about the Hue Festival.
- 11. How have weddings changed in recent years?
- 12. Tell me something about the <Holi> Festival. <change with the festival name of your country>
- 13. Describe a traditional wedding ceremony.
- 14. Name a person whom you admire? Why? What influence does he / she has on your life? Would you like to become like him / her in future?
- 15. Are there any traditions concerning the birth of a baby?
- 16. How do you like <The test city> Compare it to your hometown.

How did you get to this place?

- 17. What place do you like best in Hanoi?
- 18. What places in Delhi should a foreigner visit?
- 19. What places would you recommend a visitor to go to in your region/hometown?
- 20. If you had the choice, where would you choose to live in India?
- 21. Which parts of India would you recommend a foreigner to visit?
- 22. Tell me something about your family.
- 23. Which is your favourite colour?
- 24. Do you think colours influence our life? How?
- 25. Which is the best place you've been to in India?
- 26. Who does most of the household chores in your family?
- 27. Are the traditional sexual roles within the family changing?
- 28. Why is the divorce rate increasing so rapidly? Is it a problem?
- 29. What is your opinion of the planning family policy?
- 30. How do you discipline your child?
- 31. Is it acceptable for couples to live together without marrying?
- 32. If you had the choice, would you have a son or a daughter?
- 33. Are you going to bring your child up any differently to the way your parents did?
- 34. What hopes do you have for your child? (if you are married)
- 35. Do women still have too heavy a burden in their day to day life?
- 36. Is the increasing influence of the West largely a positive or negative thing?
- 37. Are you looking forward to anything in particular in Australia / UK / USA?
- 38. What do you do in your leisure time?
- 39. What will you do if you fail the IELTS?

- 40. Who should bear the responsibility for payment of tuition fees?
- 41. What can be done to improve education in rural areas?
- 42. Have recent changes affected your job in any way?
- 43. Do you agree with private education? Why?
- 44. What can be done to close the gap between urban and rural areas?
- 45. If you had the power, what changes would you carry out within education?
- 46. Describe a typical working day for you
- 47. How do you see yourself in ten years time?
- 48. If you had the opportunity to change your job, what would you do instead?
- 49. If you had one million dollars, what would you do with it?
- 50. If you could start your life again, would you do anything differently?
- 51. What ambitions do you have?
- 52. Which country/place would you most like to visit?
- 53. What changes do you think India will see in the next few years?
- 54. Will any possible future changes affect your job in any way?
- 55. How do you think you will cope abroad?
- 56. How does it feel to go abroad for the first time?
- 57. Are you looking forward to anything in particular in Australia / UK / USA?
- 58. What do you do in your leisure time?
- 59. What will you do if you fail the IELTS?
- 60. Why are you giveing IELTS? What course / job do you intend to pursue after IELTS.?

This is a probable list of questions that may be asked in speaking component of english (speech exam) Being confident as public speakers does help a lot in the exam.

IELTS Home Page

AIPPG.com TM , Disclaimer / terms of use

All rights reserved world wide © 2001-2005

AdChoices ▷



TOEIC Bangkok 600+

TOEIC course that guarantees you get 600+ points! www.thaitoeic.com

Become a **Teacher**

Earn a Master's in Teaching from USC Online. No Relocation Required. mat.usc.edu/TESOL

IELTS Preparation Courses

ielts speaking topics / questions asked in oral speech exam

Get Ready to Pass IELTS with Expert Tutors, London, UK www.schoolofenglish.o...

Free TOEFL
Practice Tests

Reading, listening, speaking, and writing. Learn your score now.
www.testden.com



IELTS Speaking task 1, 2

What important changes have taken place recently in your town?

Introduction

Strategies

Part One

Part Two

Reading

Writing

Where are you from?

Listening

Can you describe your hometown? Is your hometown famous for any think?

Speaking

What are your local industries?

IELTS Tips by (Dr

Vivek)

General

Listening

Reading

Writing

I'd like you to describe last holiday (in detail)
You should say

Speaking Speaking

With whom?

IELTS Downloads

The destination, How long did it take you to get to the destination?

Material

Books

And explain why it was good / bad

<u>Cassettes</u>

Part Three

IELTS Forum

Why xyz (your country) can attract people to travel?

TOEIC Bangkok 600+

TOEIC course that guarantees you get 600+points!

www.thaitoeic.com

IELTS Speaking

Online study course and practice tests. Great value only \$49 USD.

www.scottsenglish.com

My Band 9 IELTS Score

Read how I did it. You too can be an IELTS

Winner! my-ielts.com

Become a Teacher

Earn a Master's in Teaching from USC Online.

No Relocation Required.

mat.usc.edu/TESOL

< >

AdChoices 🕞

Part One

Where are you from?

Where is your hometown located in your country?

What is the best of your hometown?

Now I'd like to ask you a few questions about friendship.

Do you like to play with your family or friends? Do you like to have one or two close friends or more friends? Why?

Part Two

Which clothes do you like?

Tell me the prescript on clothes when you are working or studying at your university?

Part Three

We've been talking about school uniform and I'd like to discuss with you one or two question related to this. Let's consider: Compare the different between the older and younger people on clothes. How do the older people think of the youngster's dressing habit?

Sample 3

Part 1

What has the weather been like lately where you are living? Is this typical of weather for this time of year?

Is this your hometown?

Describe your favourite part of your hometown?

What is do special about this place?

Is this area going to change or do you expect it to always be the same? In what way?

Part 2

I'd like you to describe a travel experience you have.

You should say Where did you travel? What was there? Why did you come there?

And explain what you expected it to be like before you went and whether it lived up to your expectations.

Part 3

The tourism industry

- 1. Compare the tourist trip of local people and foreign visitors to your
- 2. Evaluate how important tourism is to your country.
- 3. Discuss any disadvantages you think there may be for xyz (your country) in having a large tourist industry

English Home Page

AIPPG.com TM , Disclaimer / terms of use

All rights reserved world wide © 2001-2005





IELTS Preparation Courses

Get Ready to Pass IELTS with Expert Tutors, London, UK

www.schoolofenglish.o...

Speak English

Speak Excellent English 5 Secrets to English Success. www.FlowEnglish.com

Study in the UK in 2011

Apply to study in the UK in 2011 Find Your Course Quickly & Easily StudyLink.com/Study-i...

Increase your GPA by 5%

Guaranteed or 150% of Money Back! Premium Course for Undergrads www.increasemygpa.c...



IELTS Speaking Questions

Introduction Speaking test samples page 2

Strategies Part One

Reading

Writing What is your hometowns shape? Can you describe it for me

Listening What is your hometowns history?

Do you prefer going out or staying at home? Why?

Speaking What will do if you go out?

IELTS Tips by (Dr

Vivek) Part Two A

General

Listening I'd like you to tell me about an equipment of your household (such

Reading as computer, television, refrigerator, Mobile Phone as so on).

Writing You should say Speaking What it is?

IELTS Downloads What do you do with it?

Material And explain why it is important for you.

Books Part Two B

Cassettes Part Two B

IELTS Forum Will you always keep it?

Is it worth much?

Could you please explain with some examples about the changes of technology which are used by people in our daily life between now and the past 20 years?

Whether those equipment you've ever mentioned in your examples

is used in you home?

How about other Indian families?

Do you think the technology will have what development in the

future?

Do you think it is important? How often do you access internet?

Do you have one computer?

Sample 2

Part One

Good morning. My name is ... could you tell me your name please?

Please show me your identification/ passport? That's fine thanks

Where are your from?

Do you have a large family or a small family?

Can you tell me something about them

Now I'd like to ask you a few questions about your family How much time do you manage to spend with members of your family?

What sorts of things do you like to do together? Do you get on well with your family? Why?

Part Two A

I'd like you to tell me about your learning English All right? Remember, you have only 1 or 2 minutes for this so doesn't worry if I stop you. I'll tell you when. Can you start speaking now, please?

You should say When and where you study English What English course do you like best? And explain why it is important for you.

Part two B

Why are you study English? Do you think learning English will benefit to your first language study?

We've been talking about household equipments and I'd like to discuss with you one or two question related to this. let's consider:

What do you think is the best way to study English? What is the most difficulties do you think of teaching of English in you country? How this can be solved in the future?

Sample 3

Part One

Good morning. My name is ... could you tell me your name please?

Please show me your identification/ passport? Thats fine thanks you.

Do you work or are you a student?

What subject are you a studying?

Why did you choose that subject?

Are there things you dont like about it?

Now Id like to ask you a few questions about transport systems in your hometown

What is the most popular transport system in use? Talk about its reliability, frequency and fare.

Do you have any problems using the public transport?

Part Two

Your topic

I'd like you to tell me about your favorite news channel

You should say What is it How often do you use it?

And explain why you like it.

Part Two B

What do you think for ordinary people the most effective media to get news is?

Whether all people will be interested in national or international news in your country.

Compare the people's attitude to media between now and the past 20 years?

Should we trust the journalists?

What do you think what a good journalist should be?



English Home Page

AIPPG.com TM , Disclaimer / terms of use

All rights reserved world wide © 2001-2005

AdChoices D



Cyber Learners

Language and **Tutoring School** English, Japanese, Chinese Language www.cyberlearnerssch...

ITIL e-learning

Onsite, Online, Self-Paced Foundation thru Expert - Free Evals www.itsmsolutions.co...

Pass IELTS with Top Score

Study English in Toronto, Canada Expert Tutors, Small Classes, **Apply** SchoolofEnglish.org.u...

Learn English

Free
Practice Speaking
English. Help
Others Learn Your
Language.
www.Livemocha.com



International English Language Testing System

Common connective words to be used

Introduction

Strategies

Reading

Writing

Listening

Speaking

IELTS Tips by (**Dr Vivek**)

General

Listening

Reading

Writing

Speaking

IELTS Downloads

(updated)

Material

Books

Cassettes

IELTS Forum

(popular)

Ads by Google

IELTS General Exam

IELTS Band 7

IELTS Answer Sheet

While taking this test, many non native english speakers do not properly join 2 small sentences. The proper use of connectives mentioned below will be helpful. Try to use them in your sentences. Discuss more at **English Exam Forum**

Familiarity with these words would be useful in all IELTS test modules.

Common connective words indicating:

Addition	Sequence	Consequence	Contrast	
in addition and similarly likewise as well as besides further more also moreover and then too not only but even besides this/that	first(ly) initially second(ly) etc.to begin with then next earlier/later after this/that following this/that afterwards	as a result thus so therefore consequently it follows that thereby eventually then in that case admittedly	however on the other hand despite in spite of though although but on the contrary otherwise yet instead of rather whereas nonetheless even though compared with in contrast alternatively	
Certainty	Condition	Definition	Summary	
obviously certainly plainly of course undoubtedly	if unless whether provided that for so that whether depending on	is refers to means that is consists of	in conclusion in summary lastly finally to sum up to conclude to recapitulate in short	
Example	Reason	Time		
for instance one example for example for example just as in particular such as namely to illustrate	since as so because (of) due to owing to the reason why in other words leads to cause	before since as until meanwhile at the moment when whenever as soon as just as		

IELTS Home Page English

AIPPG.com TM ,Disclaimer / terms of use

All rights reserved world wide © 2001-2005

AdChoices D



Become a **Teacher**

Earn a Master's in Teaching from USC Online. No Relocation Required. mat.usc.edu/TESOL

Instant Grammar Checker

Correct All **Grammar Errors** And Enhance Your Writing. Try Now! www.Grammarly.com/

TOEIC Bangkok 600+

TOEIC course that guarantees you get 600+ points! www.thaitoeic.com

The file http://www.aippg.com/ielts/downloads/ielts%20writing%20task%201%20July%2028.pdf is a secure document that has been embedded in this document. Double click the pushpin to view.





IELTS Avoid Language Bias

Suggestions for avoiding language that reinforces stereotypes or excludes certain groups of people.

<u>Sexism</u>
Race Ethnicity, and National Origin
Age
Sexual Orientation
Depersonalization of Persons with Disabilities or Illnesses
Patronizing or Demeaning Expressions
Language That Excludes or Unnecessarily Emphasizes Differences

English for Students, UK

Academic English in Central London Prepare to Study in the UK, Apply! SchoolOfEnglish.org.uk/Academic Become a Teacher

Earn a Master's in Teaching from USC Online. No Relocation Required.

mat.usc.edu/TESOL

AdChoices

Sexism

Sexism is the most difficult bias to avoid, in part because of the convention of using man or men and he or his to refer to people of either sex. Other, more disrespectful conventions include giving descriptions of women in terms of age and appearance while describing men in terms of accomplishment.

Avoid This Use This Instead

mankind, human beings, humans,

man humankind, humanity, people,

society, men and women

man-made synthetic, artificial

man in the average person, ordinary

street person

Using gender-neutral terms for occupations, positions, roles, etc.

Terms that specify a particular sex can unnecessarily perpetuate certain stereotypes when used generically.

Avoid This Use This Instead

anchorman anchor bellman, bellhop

bellboy

businessman businessperson, executive, manager, business owner, retailer, etc.

chairman chair, chairperson

cleaning lady, housecleaner, housekeeper, cleaning person, office cleaner

girl, maid

clergyman member of the clergy, rabbi, priest, etc.

clergymen the clergy

congressman representative, member of Congress, legislator

fireman firefighter ancestor girl/gal Friday assistant housewife insurance agent

man

layman layperson, nonspecialist, nonprofessional

mailman, mail or letter carrier

postman

policeman police officer or law enforcement officer

salesman, salesperson, sales representative, sales associate, clerk

saleswoman, saleslady, salesgirl

spokesman spokesperson, representative

stewardess, flight attendant

steward

spokesman flight attendant

weatherman weather reporter, weathercaster, meteorologist

workman worker actress actor

Replacing the pronoun he

Like *man*, the generic use of *he* can be seen to exclude women.

When a driver When drivers approach a red light, they must prepare to stop.

approaches a red light, he must prepare to stop.

When a driver When approaching a red light, a driver must prepare to stop.

approaches a red light, he or she must prepare to stop.

Referring to members of both sexes with parallel names, titles, or descriptions

Don't be inconsistent unless you are trying to make a specific point.

Avoid This Use This Instead

men and ladies men and women, ladies and gentlemen

Betty Schmidt, an Betty Schmidt, a physician, and her husband, Alan Schmidt, an

editor

attractive 49-yearold physician, and her husband, Alan Schmidt, a noted

editor

Mr. David Kim and Mr. David Kim and Ms. Betty Harrow (unless Mrs. is her known

Mrs. Betty Harrow preference)

man and wife
Dear Sir:
husband and wife
Dear Sir/Madam:

Dear Madam or Sir: To whom it may concern:

Mrs. Smith and President Jones

Governor Smith and President Jones

Race, Ethnicity, and National Origin

Some words and phrases that refer to racial and ethnic groups are clearly offensive. Other words (e.g., *Oriental, colored*) are outdated or inaccurate. *Hispanic* is generally accepted as a broad term for Spanish-speaking people of the Western Hemisphere, but more specific terms (*Latino*, *Mexican American*) are also acceptable and in some cases preferred.

Avoid This Use This Instead

Negro, black, African-American (generally preferred to Afro-American)

colored, Afro-American

Oriental, Asian or more specific designation such as Pacific Islander, Chinese

Asiatic American, Korean

Indian Indian properly refers to people who live in or come from India.

American Indian, Native American, and more specific designations (Chinook, Hopi) are usually preferred when referring to the native

peoples of the Western hemisphere.

Eskimo Inuit, Alaska Natives

native (n.) native peoples, early inhabitants, aboriginal peoples (but not

aborigines)

Age

The concept of aging is changing as people are living longer and more active lives. Be aware of word choices that reinforce stereotypes (decrepit, senile) and avoid mentioning age unless it is relevant.

Avoid This Use This Instead

elderly, aged, old, geriatric, the elderly, the aged older person, senior citizen(s), older people, seniors

Sexual Orientation

The term *homosexual* to describe a man or woman is increasingly replaced by the terms *gay* for men and *lesbian* for women. *Homosexual* as a noun is sometimes used only in reference to a male. Among homosexuals, certain terms (such as *queer* and *dyke*) that are usually considered offensive have been gaining currency in recent years. However, it is still prudent to avoid these terms in standard contexts.

Avoiding Depersonalization of Persons with Disabilities

or Illnesses

Terminology that emphasizes the person rather than the disability is generally preferred. *Handicap* is used to refer to the environmental barrier that affects the person. (Stairs handicap a person who uses a wheelchair.) While words such as *crazy*, *demented*, and *insane* are used in facetious or informal contexts, these terms are not used to describe people with clinical diagnoses of mental illness. The euphemisms *challenged*, *differently abled*, and *special* are preferred by some people, but are often ridiculed and are best avoided. (A I PPG . c om)

Avoid This Use This Instead

Mongoloid person with Down syndrome wheelchair-person who uses a wheelchair

bound

AIDS person living with AIDS, P.W.A., HIV+, (one who tests positive for HIV

sufferer, but does not show symptoms of AIDS)

person afflicted with AIDS, AIDS victim

polio victim has/had polio

the persons with disabilities or person who uses crutches or more specific

handicapped, description

the disabled,

cripple

deaf-mute, deaf person

deaf and dumb

Avoiding Patronizing or Demeaning Expressions

These are expressions which can offend, regardless of intention. References to age, sex, religion, race, and the like should only be included if they are relevant.

Avoid This Use This Instead

girls (when women

referring to adult women), the fair

sex

sweetie, dear, (usually not appropriate with strangers or in public situations)

dearie, honey

old maid, single woman, woman, divorced woman (but only if one would

bachelorette, specify "divorced man" in the same context)

spinster

the little woman, wife

old lady, ball and chain

boy (when man, sir

referring to or addressing an adult man)

http://www.aippg.com/ielts/downloads/Avoid% 20 Language% 20 Bias.htm [12/09/2011~18:43:16]

Avoiding Language That Excludes or Unnecessarily Emphasizes Differences

References to age, sex, religion, race, and the like should be included only if they are relevant.

Avoid This Use This Instead

lawyers and lawyers and their spouses

their wives

a secretary and boss, a secretary and his or her boss

and her boss

the male the nurse

nurse

Arab man Man denies assault charge

denies assault

charge

the articulate the articulate student

black student

Marie Curie Was a great scientist (unless the intent is to compare her

was a great only with other women in the sciences)

woman scientist

Christian given name, personal name, first name

name

Mr. Johnson, a member of the Congressional Black Caucus, met with

the President today to discuss civil-rights legislation.

Mr. Johnson, the black representative, met with the President today to discuss civilrights

legislation.

IELTS Home Page
AIPPG.com TM ,Disclaimer / terms of use

All rights reserved world wide © 2001-2005

aippg.com

HOME

EXAMINATIONS

AIIMS EXAMS

ALL INDIA PRE PG

PLAB SECTION

OTHER ENTRANCE EXAMS MRCP SECTION

ENTRANCE HELP

FREE MOCK PG EXAMS

MEDICAL STUDENTS' / USMLE **DOWNLOADS**

DOWNLOADS

UNIFIED PG DOWNLOAD

MESSAGE BOARDS

PG MESSAGE BOARD

MRCP/USMLE/IELTS FORUM **AIPPG Residency Site**

MISCELLANEOUS

CONTRIBUTE TO AIPPG OFFICIAL LINKS

American M.D. Curriculum

Study at Manipal Campus, Practise Medicine in the U.S. Apply Today! www.AUAMed.org

A320,B737, ERJ145,EMB170

JAA / DGCA Type Ratings in Dubai fr14.900Euro incl. Free MCC

www.rjflightacademy.com

AdChoices D



Welcome to AIPPG.com the premier PostGraduate Entrance / PLAB / USMLE / MRCP /IELTS / AMC resource online.

The first ever website for Indian Doctors (Since 2000)

FMGE Forum MOCK PG EXAM Section , MRCP Questions

AIIMS November 2009 (Pdf download) MCQs with answers

AIIMS May 2010 (Pdf Download) MCQs with answers

AIPGMEE 2010 2010 paper MCQs with Answers (PDF download)

Australian Medical Council Exam

Exam Medical Jobs Forum

PG / PLAB EMQ s PAPERS DOWNLOAD

MRCP Information , Links, Mock tests & Books NEW!

IELTS Section & Downloads IELTS Forum

Dental PG / ADC Exam / IQE forum

PLAB SECTION (MORE EMQS added, answered!)

MRCP / USMLE / IELTS forums PLAB forums

Our forums:

PG ENTRANCE (PG forms/news released here), AIIMS May 2011 Forum,

Question Forum (for difficult questions),

Ads by Google

IELTS General Exam

MCQ MRCP

IELTS Answer Sheet

Dental PG

PLAB: Post PLAB, OSCE , EMQ / SBA.

MRCOG, MRCS MRCP USMLE STEP 1 , STEP 2 CK , STEP 2 CS , STEP 3, RESIDENCY Matching(US).

IELTS (English) Forum

PGI June 2003 Printable version /

AIIMS 17 NOVEMBER 2002

PGI 2003 ANSWERS

(AIPGE)

ALL INDIA JANUARY 2003 SOLVED.

KARNATAKA 2004 Answers NEW! **CMC Vellore**

©2001-10 All rights reserved AIPPG™



AIPPG

Disclaimer and terms of use for www.aippg.com network including www.aippg.net

(visit our forums at www.aippg.net)

- 1) This site and all the material in it are provided 'as is' without any guarantees express or implied of any kind. We do not guarantee the authenticity, accuracy of questions provided on our site. Viewers are encouraged to consult standard textbooks regarding these.
- 2) The viewer must assume the entire risk of using this site. In no case shall aippg be responsible for any incidental, consequential damages or loss, including ,without limitation, lost profits or the inablity to use equipment or to access data. Whether such damage occurs due to computer crashes, virus attacks, worm infestations, negligience or any other legal theory. This website is not your physician, and is **not intended to be consumer health advice**. It is for health professionals to share information that they already know and have confirmed from other sources. Because of the various hardware and software environments into which this site may be used, no warranty of fitness for a particular purpose is offered. This is true even if AIPPG has been advised of the possiblity of such damages. Users posting at forums are NOT supposed to post illegal / copyrighted material or link to such material. If any user does so, knowingly or not he / she would be solely liable for all that action. If you feel that you have posted anything in violation to these conditions, please email aippg@aippg.com immediately
- 3)Questions on this site are obtained from memory of students who have appeared for the said exams...complete accuracy is not possible nor claimed...! (however some Q papers recently released are reproduced as such. AIPPG.com does not accept any responsibility for ant inadvertent errors inspite of our efforts.) The viewer uses this material at his/her own risk.
- 4)AIPPG.com .com does not endorse or accept any responsibility for the content of any other websites accessed through our site.
- 5) The information provided here is for the purpose of general reference only, it is not intended nor implied to be a substitute for official sites / bodies. AIPPG will not be reponsible for any damage due to any of this information. We try our best to UPDATE this information but we will not be liable for any wrong / out of date information.
- 6) The Book recommendations are of helpful and suggestive nature only. In no way shall we be responsible for any damages / loss of any kind occurring through the use of these book/ other recommendations. Any questions relating to the order, the books or copyright should be directly sent to the publisher or author. AIPPG.com has no affiliation implied or expressed with the books.
- 7)The viewer will refrain from posting useless and/or obscene messages on the message board. Questions Forum is meant only for questions and answers discussion. Viewers are not supposed to post any other messages there. The messages on the forums are of viewers only and aippg does not endorse or accept them.
- 8) Material Submitted by Users: Certain elements of The Site will contain material submitted by users. AIPPG accepts no responsibility for the content, accuracy, conformity to applicable laws of such material. We believe that all material on our site(submitted by users) is not copyrighted, mail to aippg@aippg.com for any suspected violations, we will take immediate corrective measures. People submitting material should submit only material which is not copyrighted. All material submitted to aippg [©AIPPG.com]will become non exclusive property of aippg.com and aippg.com is free to use such any material in any way aippg desires including selling such material for profit. Please do not submit any material if you do not agree to these conditions.
- 9) ALL trademarks acknowledged. USMLE© is the trademark of NBME (www.usmle.org , www.nbme.org).
- 10)About Sponsorship: Any sponsors of aippg.com are not involved in content creation / modification. Wooden furniture .net is a sponsor.
- 11) Copyright Policy: We do NOT permit linking of any part aippg.com network (including aippg.net) in a frames page. Linking to any page is acceptable as long as AIPPG.com name is properly acknowledged as the

creator. Any violations will be prosecuted to the fullest extent possible under law. No part of aippg.com may be reproduced in any form without written consent. Storing/ Printing pages single copy for personal use is however acceptable.

- 12) It is assumed that you agree to these conditions when you access this site.
- 13) Privacy policy. We may monitor your activity on aippg.com / Net network for quality purposes. We do not sell your email addresses / other information to any third party. You may however rarely recieve email / Mail from AIPPG.com as a result of your accessing the site.
- 14) Changes We reserve the right to add to or change/modify the terms of this Agreement. By using this site the user submits to have agreed to these terms and conditions.

AIPPG

PLAB section

IELTS FORUM

USMLE STEP 1 FORUM

AIPPG PLAB/ PG ENTRANCE MESSAGE BOARDS

Unified PLAB/ PG Papers Download

AIIMS ALL INDIA 2003 PG January 2003 ANWERS

www.aippg.com ©2001-3 updated June 2003

wooden furniture Wooden furniture



Calculate Your Band Score

Introduction

Strategies

Reading

Writing

Listening

Speaking

IELTS Tips by (**Dr Vivek**)

General

Listening

Reading

Writing

Speaking

Calculate Band

<u>Score</u>

IELTS Downloads

Material

Books

Cassettes

IELTS Forum

IELTS Score Calculator (General Training)						
This calculator converts number of correct answers into approximate IELTS Band Score						
Enter number of correct Listening answers (out of 40)						
Enter number of correct Reading answers (out of 40)						

IELTS	Score	Calculator (Academ	ic)		
This calculator converts number of correct answers into approximate IELTS Band Score					
Enter number of correct Listening answers (out of 40)					
Enter number of correct Reading answers (out of 40)					

IELTS Band Scales

This exam tests your ability to use English. Score in each of the subtests and an overall (average) score is recorded as levels of ability, called Bands. Highest: 9 bands for each of the four language macro skills -Listening, Reading, Writing and Speaking. The above information is listed on the Test Report Form. The nine bands of language ability are described in general terms as follows:

Band 9 Expert User

Has fully operational command of the language: appropriate, accurate and fluent with complete understanding.

Band 8 Very Good User

Has fully operational command of the languate with only occasional unsystematic inaccuracies and inappropriacies. Misunderstandings may occur in unfamiliar situations. Handles complex detailed argumentation well.

Band 7 Good User

Has operational command of the language, though with occasional inaccuracies, inappropriacies and misunderstandings in some situations. Generally handles complex language well and understands detailed reasoning.

Band 6 Competent User

Has generally effective command of the language despite some inaccuracies, inappropriacies and misunderstandings. Can use and understand fairly complex language, particularly in familiar situations.

Band 5 Modest User

Has partial command of the language, coping with overall meaning in most situations, though is likely to make many mistakes. Should be able to handle basic communication in own field.

Band 4 Limited User

Basic competence is limited to familiar situations. Has frequent problems in understanding and expression. Is not able to use complex language.

Band 3 Extremently Limited User

Conveys and understands only general meaning in very familiar situations. Frequent breakdowns in communication occur.

Band 2 Intermittent User

No real communication is possible except for the most basic information using isolated words or short formulae in familiar situations and to meet immediate needs. Has great difficulty understanding spoken and written English.

Band 1 Non User

Essentially has no ability to use the language beyond possibly a few isolated words.

IELTS Home Page

AIPPG.com TM , Disclaimer / terms of use

All rights reserved world wide © 2001-2005

AdChoices ▷



Free TOEFL Practice Tests

Reading, listening, speaking, and writing. Learn your score now.

www.testden.com

Become a Teacher

Earn a Master's in Teaching from USC Online. No Relocation Required. mat.usc.edu/TESOL

àà£à,à,‡à,¨à, £à,µ ààà¹,à,•้ à,a,à,à,aà, à,™à¹€à,Šà,·à¹^à, à,£à,—à¹fà,«à,¡à¹^ à,£à, à,¡à,เà,•à, £à¹Œà¹,,à,‹à,,,์

Communication Courses

The Ultimate
Communications
Course Five Day
London Based
Training
ImpactFactory.com

American M.D. Curriculum

Study at Manipal Campus, Practise Medicine in the U.S. Apply Today! www.AUAMed.org

A320,B737, ERJ145,EMB170

JAA / DGCA Type Ratings in Dubai fr14.900Euro incl. Free MCC
www.rjflightacademy.com
AdChoices



Welcome to AIPPG.com the premier PostGraduate Entrance / PLAB / USMLE / MRCP /IELTS / AMC resource online.

The first ever website for Indian Doctors (Since 2000)

ATPPG

FMGE Forum MOCK PG EXAM Section , **MRCP Questions**

AIIMS November 2009 (Pdf download) MCQs with answers

AIIMS May 2010 (Pdf Download) MCQs with answers

AIPGMEE 2010 2010 paper MCQs with Answers (PDF download)

Australian Medical Council Exam

Exam Medical Jobs Forum

PG / PLAB EMQ s PAPERS DOWNLOAD

MRCP Information , Links, Mock tests & Books NEW!

IELTS Section & Downloads
IELTS Forum

Dental PG / ADC Exam / IQE forum

PLAB SECTION (MORE EMQS added, answered!)

MRCP / USMLE / IELTS forums PLAB forums

Our forums:

PG ENTRANCE (PG forms/news released here)

AIIMS May 2011 Forum,

Question Forum (for difficult questions),

Ads by Google

IELTS General Exam

MCQ MRCP

DNB (CET) IELTS Answer Sheet

Dental PG

PLAB: Post PLAB, OSCE , EMQ / SBA

MRCOG, MRCS MRCP

USMLE STEP 1, STEP 2 CK, STEP 2 CS, STEP 3, RESIDENCY Matching(US).

IELTS (English) Forum

Manipal 2004 Questions (Partial) NEW

PGI June 2003 Printable version / PGI 2003 ANSWERS (web page only)

AIIMS 17 NOVEMBER 2002 ANSWERS

AIIM5 MAY 2003 solutions with explanations Ver 2.0 [printable, pdf version available now : 17 pages with explanations for the printable version click here 1

PGI 2003 ANSWERS

(AIPGE)

ALL INDIA JANUARY 2003 SOLVED.

KARNATAKA 2004 Answers NEW! CMC Vellore

©2001-10 All rights reserved AIPPG™

AIPPG

AIIMS MD MS Papers

Please read our disclaimer before continuing.

AIIMS AND OTHER PG EXAMINATION PAPERS UNIFIED DOWNLOAD SECTION www.aippg.com/pg/

AIIMS November 2005 Paper with answers, explanations(html)

AIIMS MAY 11 2003 Paper with answers, explanations(html)

May 11 Printable versions [17 pages, version 2.0 with more explanations]

MS word document

Acrobat PDF format

NOVEMBER 2002 QUESTIONS AND ANSWERS NEWS (html)

AIIMS May 2002 paper

Click here for aims 12 May 2002 Entrance Questions

AIIMS NOV 2001 paper

1) Click here for the aiims 2001 nov 18 paper web page format (questions with ans &explainations)

PRINTABLE FORMAT (MS Word doc)

<u>CLICK here to download aiims 2001 nov 18 paper</u> (questions with answers and explainations)

AIIMS June 2001 paper with Answers:

AIIMS june 2001: HTML Format (a new window will open)

DOWNLOADABLE

Click here to download: MS Word Format (.Doc file) (aiims june 2001)

AIIMS Nov 1999 Paper with Answers:

AIIMS Nov 1999: HTML Format(web page) (a new window will open)

Click here to download: MS Word Format (.Doc file) (nov 1999)

Contribute questions/papers at contribute@aippg.com

Click here to Visit our 'Question Forum'

Click Here for our Message Board

© www.aippg.com 2001-3 ALL RIGHTS RESERVED WORLDWIDE Updated August 6th 2003

AIPPG All India Pre PG Papers

Below are links to All india MD/MS entrance MCQ Questions with answers

ALL INDIA PRE PG 2003 answers Explanations (new)

All India Pre PG 2002 Examination Word document (printable!)

ALL INDIA Pre PG 2002 Examination Web Page format (new)

ALL INDIA Pre PG 2001 Exam Paper Part 1 (web page)

ALL INDIA Pre PG 2001 Exam Paper Part 2 (web page)

Best wishes for

contribute your questions/material/suggestions at

contribute@aippg.com

Or use form at www.aippg.com/help.html

© aippg.com 2002-3 All Rights Reserved worldwide.

Disclaimer

www.aippg.com/pg unified pg download section at aippg.com PLAB SECTION AVAILABLE TO PLAB CLICK HERE

AIPPG

PLAB Exam / Test Preparation and Guidance

PLAB Home Part 1

Part 2 Books Order Now

PLAB EXAM

Introduction: PLAB Examination: What is this examination, who all can appear for this test/ Exam

PLAB part 1 Details: Find all details about Part one here: format of examination, suggested syllabus of exam, marking method- Angoff's Method and more. Updated: the new changed mcg and emg format of the test(Implications of this)

PLAB part 2 Details: The OSCE examination: Objective structured clinical examination is the practical part of this exam held only in UK.All information about books, courses. (clinical)

PLAB Books List: How to prepare, what all books to read, which EMQs to solve and how to buy these EMQ books. Read more...

Links useful for candidates: Follow these links to find out more about the test, job search after clearing the examination and also some general info on Health Sciences in UK. Accommodation

Download Past PLAB EMQS: Previously asked EMQs in part one exam as recollected by students. (To contribute questions mail to contribute[at] aippg.com). Past osce stations, mock themes, pdf files for part 2 and more material. See aippg.net for latest papers. available (free!) (July 2004 emgs added) (NHS) course

<u>Visit our PLAB forum</u>: Ask and answer queries, questions about the exam.



Last Posts in AIPPG PLAB Forums

TOEIC Bangkok 600+

600+ points! www.thaitoeic.com

Instant Grammar Checker

Enhance Your Writing. Try Now! www.Grammarly.com/

AdChoices D

Viewers are requested to consult GMC, PLAB exam section for new dates & announcements. exams dates, Also visit our post plab forum for Doctors Jobs, Locums, HSMP options, what is the situation there? Read in forums.

©www.AIPPG.com 2001-5disclaimer/terms of use

Feedback / Contact us by this form or mailto aippg@aippg.com

Last Changed October 31st 2005





Success in MRCP PACES

Get the right preparation method. Succeed with the correct approach. www.e-paces.com

www.e-paces.com

IELTS Preparation Courses

Get Ready to Pass IELTS with Expert Tutors, London, UK www.schoolofenglish.org.u...

Free English Courses

World-Class English Courses Include Free & Paid Course Material.

www.Livemocha.com

VT By Assessment

Save time, complete your portfolio of evidence for ORE online!

www.vtbyassessment.com

Study in the UK in 2011

Apply to study in the UK in 2011 Find Your Course Quickly & Easily StudyLink.com/Study-in-UK

At AIPPG we would like everyone to view the forums regarding the tough job situation in Britain for overseas doctors after this exam.

State / Other PG Entrance Exams

UNIFIED AIPPG DOWNLOAD AT www.aippg.com/pg/

- 1) KARANTAKA (Karnataka 2001 MD/MS Entrance)
- 2) JIPMER 2001 (JIPMER 2001 MD/MS Entrance)
- 3) JIPMER 2000 (JIPMER 2000 MD/MS Entrance)
- 4) JIPMER 2003 Questions (Pdf- printable format) new
- 5) PGI Chandigarh December 2001 [web page format]

PGI dec 2001 WORD DOCUMENT (PRINTABLE)

PGI dec 2001 Pdf format (adobe acrobat)

6) PGI Chandigarh June 2002 Questions[Web page format]

P.G.I Chandigarh 2002 June questions [word document][PRINTABLE FORMAT]

PGI JUNE 2002 (Pdf format)

- 7) PGI JUNE 2003 Printable version (pdf file) new
- 7) SGPGI 2002 Question paper with answers
 Sanjay Gandhi Institute of post graduate medical sciences
 [Web Page Format]
- 8 a) MAHE:MANIPAL 2002 Entrance examination paper [Web page Format] (ONLY OUESTIONS)
- b) Manipal 2002 Answered Paper (different sequence) MS WORD DOC
- c) Manipal 2001 Answered Paper: MS WORD document
- d) MAHE 2000 Answered Paper: MS WORD document

(Thanks to Dr. Prashant Gupta, MD(patho), Ex-B.S.Medical College, Bankura, West Bengal and Dr. Shraddha Agarwal, Ex-Mysore Medical College, Mysore for contributing these answered versions of MAHE PAPERS)

e) MANIPAL 2003 paper with answers

word document 11 pages, pdf document 11 pages

9) NIHMANS 2002 Paper: Web Page format
Word Document Format(.doc)

Your Best bet for PRE PG ENTRANCES AIPPG

UNIFIED AIPPG DOWNLOAD AT www.aippg.com/pg/

AIPPG

Above are papers of various state / all india medical PG exams.Do send in any other state/major entrance papers that you have, we will be pleased to put them up here.Please do send in any corrections, other questions and other papers that you might have at contribute@aippg.com

All contributions will be acknowledged in full.

You may send us information/ query/ FeedBack using this form (click here) or mail aippg@aippg.com

Best wishes from the team

GO home@www.aippg.com © 2001-2003 AIPPG.com All rights reserved worldwide. AIPPG

MRCP Exam (Member of Royal Colleges of Physicians)

HOME

Part 1

Part 2 (written)

PACES Info & (recommended books)

Free question bank (BOF/SBA)

MRCP Forum

Free MOCK

Tests

Recommended

Books

MRCP Links /

Contact

Information

Ads by Google

MCQ MRCP

MRCP Questions

IELTS

AdChoices 🕞



A320,B737, **ERJ145,EMB170**

JAA / DGCA Type Ratings in Dubai fr14.900Euro incl. Free MCC

www.rjflightacademy.com

<u>Instant Grammar</u> **Checker**

Correct All Grammar Errors And Enhance Your Writing, Try Nowl

www.Grammarly.com/

TOEIC Bangkok <u>600+</u>

TOEIC course that guarantees you get 600+ points!

www.thaitoeic.com

VT By Assessment

Save time, complete your portfolio of evidence for ORE online!

www.vtbyassessment.com

Online MBA Degree

MRCP is a certification by Royal College of Physicia Earn an online MBA note that this is **not a Degree**, it may be best described degree from UK University. Study from the part 1, 2 exams one has to get a specialist registrar home online. SpR post the doctor can appear for CCST (certificate (www.educlassesonline.com

rom Ireland. Please degree. After passing ears have elapsed on a st training). Only those doctors who have earned the CCST qualification can be considered as Specialists in Medicine

and eligible for consultant post.

MRCP examination consists of two divisions.

Part one is theory and can be taken by anyone having a basic medical degree. The only precondition is eighteen months should have elapsed since that doctor was awarded MBBS degree. The full regulations for part one can be downloaded here (pdf file), In the past few years almost all applicants for SHO Internal Medicine have cleared the first part written ostensibly to improve their CVs.

Part 2 of this test has both theory in form of and clinical exam (PACES). This can be attempted generally after one has completed a period of training in UK.

Costs involved:

Warning: fsockopen() [function.fsockopen]: php_network_getaddresses: getaddrinfo failed:

Name or service not known in

/home/aippgco/public_html/mrcp/index.html Success in MRCP PACES www.e-paces.com on line **152**

Warning: fsockopen() [function.fsockopen]: unable to connect to rum:80 (php_network_getaddresses: getaddrinfo failed: Name or service not known) in /home/aippgco/public_html/mrcp/index.html on line 152

Warning: fwrite(): supplied argument is not a valid stream resource in /home/aippgco/public_html/mrcp/index.html on line **153**

Warning: fclose(): supplied argument is not a valid stream resource in /home/aippgco/public html/mrcp/index.html on line 156

Part 1 examination £285 Part 2 written examinations £275 Part 2 clinical examination (PACES) £450 An additional £180 diploma fee before you can put MRCP after your name

Get the right preparation method. Succeed with the correct approach.

MRCOG & DRCOG Courses www.acecourses.co.uk MCQ, EMQ, SAQ and OSCE courses Exam oriented - in Birmingham

Study in the UK in 2011 StudyLink.com/Study-in-UK Apply to study in the UK in 2011 Find Your Course Quickly & Easily

English for Students, UK SchoolOfEnglish.org.uk/Academic Academic English in Central London Prepare to Study in the UK, Apply!

< >

AdChoices D

Warning: fsockopen() [function.fsockopen]: php_network_getaddresses: getaddrinfo failed: Name or service not known in /home/aippgco/public html/mrcp/index.html on line 152

Warning: fsockopen() [function.fsockopen]: unable to connect to rum:80 (php network getaddresses: getaddrinfo failed: Name or service not known) in /home/aippgco/public_html/mrcp/index.html on line 152


Warning: fwrite(): supplied argument is not a valid stream resource in /home/aippgco/public html/mrcp/index.html on line 153

Warning: fclose(): supplied argument is not a valid stream resource in /home/aippgco/public html/mrcp/index.html on line 156

MRCP Home PLAB Home IELTS Page

AIPPG™ All rights reserved 2001 onwards

Candidates are requested to visit the official site of Royal College of Physicians for the latest news



AIPPG FREE ONLINE MOCK PG ENTRANCE EXAMS SECTION FOR PREPARATION FOR PRE PG ENTRANCE EXAMS

Notice: 25th November 2005: This section is currently inactive, We are working hard to solve technical glitches and hope to relaunch these tests very soon.

Keep watching this space.

Welcome to <u>AIPPG.com</u> MOCK PRE PG ENTRANCE EXAMS SECTION.More tests will be added regularly so keep checking this space.

To give these tests click on the link of the tests you prefer, wait till the test is completely downloaded (1-2 minutes). Now you may disconnect your dial up internet connection. Solve the paper religiously in the specified time and then reconnect to the internet BEFORE clicking on the MARK button.

- 1)Radiology Mock Test(PGI) added on 28-June, 2004 NEW!
- 2) ALL INDIA MOCK PG TEST FOR JANUARY AIPPG EXAM (100 Ons, 1 Hrs)
- 3) Ophthalmology Mock Test(PGI) added on 28-June, 2004 NEW!
- 4) UPSC FREE Online Mock Test 24 Questions, 30 minutes) NEW
- 5) Manipal: Mahe PG entrance Mock test (24 Questions, 30 Minutes)
- 6) PGI MOCK TEST 24 QUES 30 MIN
- 7) ANATOMY MCQ Mock Test (Added on 1st July-2004)
- 8) Orthopaedics Mock Test (PGI Pattern)-01 (Added on 1st July-2004)
- 9) Orthopaedics Mock Test (PGI Pattern)-02 (Added on 1st July-2004)
- 10) Biochemistry Mock Test (Added on 2nd July-2004)
- 11) AIIMS MOCK TEST FIVE 24 QUES 30 MIN
- 12) AIIMS MOCK TEST SIX 24 QUES 30 MIN
- 13) AIIMS MOCK TEST SEVEN 24 QUES 30 MIN
- 14) AIIMS MOCK TEST EIGHT 24 QUES 30 MIN
- 15) AIIMS MOCK TEST NINE 24 QUES 30 MIN
- 16) PGI MOCK TEST 01-10-03 24 QUES 30 MIN
- 17)PGI FREE Mock Test (24 Questions, 30 Minutes)
- 18) JIPMER PG MOCK TEST 24 QUES 30 MIN
- 19) AIIMS MOCK TEST ONE 24 QUES 30 MIN
- 20) AIIMS MOCK TEST TWO 24 QUES 30 MIN

- 21) AIIMS MOCK TEST THREE 24 QUES 30 MIN
- 22) AIIMS MOCK TEST FOUR 24 QUES 30 MIN
- 23) PATHOLOGY MOCK TEST 24 QUES 20 MIN (Added on 7th July-2004) №₩
- 24) PAEDIATRICS MOCK TEST 24 QUES 20 MIN (Added on 7th July-2004) NEW!
- 25) OBSTERTRICS AND GYNAECOLOGY MOCK TEST-01 (Added on 7th July-2004)
- 26) OBSTERTRICS AND GYNAECOLOGY MOCK TEST-02 (Added on 7th July-2004) NEW!

© AIPPG.com 2001-2005All Rights Reserved Worldwide Read our Disclaimer / Terms Of use PRE PG MESSAGE BOARD AIIMS Section PLAB EXAM Unified PG Exam Download System PLAB EMOS PLAB MESSAGE BOARD

AdChoices D



A320,B737, **ERJ145,EMB170**

JAA / DGCA Type Ratings in Dubai fr14.900Euro incl. Free MCC www.rjflightacademy.c...

Online Tests

Online Tests. Quizzes and Surveys On Various Subjects. Sign Up now! www.Facebook.com

TOEIC Bangkok 600+

TOEIC course that guarantees you get 600+ points! www.thaitoeic.com

Free TOEFL Practice Tests

Reading, listening, speaking, and writing. Learn your score now. www.testden.com



USMLE Medical Downloads: Useful for Medical Students / PG entrance Quick Reference

MRCOG & DRCOG Courses

MCQ, EMQ, SAQ and OSCE courses Exam oriented - in Birmingham www.acecourses.co.uk

American M.D. Curriculum

Study at Manipal Campus, Practise Medicine in the U.S. Apply Today!

www.AUAMed.org

AdChoices

Read our disclaimer before continuing.

- 1) Named diseases, proceedures, tests (useful for the usmle step 1, 2 and also for pg entrance) 20 pages (270kb, pdf format printable)
- 2) Guide to common laboratory tests:

HTML Format (web-page)

Word Document: Downloadable format (.Doc) (76 250 Downloads till Jan 1 2004 of both formats)

"PPG LISTS" © AIPPG.com [open in a new window]

- 3) <u>Characteristic drug toxicities</u> (printable in html format:small fonts)
- 4) Most common's list (printable in html format: small fonts)
- 5) Hallmark Findings List (printable in html format: small fonts)
- 6) Named Diseases List (printable in html format: small fonts)NEW
- 7) <u>Selected Genetic Disorders</u> (Quick revision Table) Medium Fonts Printable (new)

<u>AIPPG USMLE forums</u> (usmle.aippg.com)

Visit our plab section AIIMS Section PG Papers Download

plab.aippg.com (forum), PGZone for aipge

Keep visiting for new additions.

Keep sending material/ Report errors at contribute@aippg.com
All contributions will be fully acknowledged.

www.aippgTM.com ©2001-5

ALL RIGHTS RESERVED WORLDWIDE



PLAB / MEDICAL PG ENTRANCE PAPERS / Questions / Answers Download Section UNIFIED DOWNLOAD SYSTEM

MRCOG & DRCOG Courses
MCQ, EMQ, SAQ and OSCE courses Exam oriented - in Birmingham www.acecourses.co.uk

Success in MRCP PACES

Get the right preparation method. Succeed with the correct approach. www.e-paces.com AdChoices D

AIIMS /ALL INDIA PG PAPERS FROM AIPPG®.com

#1 for Medical PG Entrance.

Visit Our Mock Tests Section (Updated), IELTS section

Join the largest community of doctors at / IELTS / MRCP/ PG / PLAB/ USMLE / MRCP FORUMS

Visit "Question Forum to ask / answer difficult or controversial questions"

New at AIPPG®.com ALL INDIA 2005 Answers / Explanations, Australian Medical Council forums,

NAME	HIML (Web	MS word Document (.doc) MS Word 97 or above needed.	Adobe Acrobat PDF format (.pdf) [Smaller FILE = Faster Download, right click and select save as]
All India 2005 Answers	All India Explanations 2005 (free, comprehensive 100 pages)		
AIIMS nov 2004 Explanations			AIIMS Nov 2004 (pdf, printable)
AIIMS MAY 11 2003 answers with some explanations	come avalanations	AIIMS May 2003 Printable [17 Pages] Answered / Explanation added.	AIIMS May 11 Pdf File 17 pages Printable.
All India Pre PG 2003 January	ALL INDIA 2003 ANSWERS EXPLANATIONS Updated		
AIIMS NOVEMBER 2002	AIIMS NOVEMBER 2002 NEWS AND PAPERS	AIIMS November 2002 Printable Format 17 pages.	
AIIMS MAY 12 2002 questions	AIIMS MAY 12 HTML	AIIMS MAY 12 doc	AIIMS May 12 (pdf)
AIIMS NOV 18 2001 (with answers and explainations)	AIIMS NOV 18 2001 (with answers and explainations) HTML	AIIMS NOV 18 2001 (with answers and explainations) (.Doc)	AIIMS NOV 18 2001 (with answers and explainations) (.pdf)
AIIMS June 2001 with answers	AIIMS June 2001 with answers HTML	AIIMS June 2001 with answers(.Doc)	AIIMS June 2001 with answers(.pdf)
AIIMS NOV 1999 with answers	W/1fh	AIIMS NOV 1999 with answers(.Doc)	
ALL INDIA PRE PG 2002 with answers	ALL INDIA PRE PG 2002HTML (web page)	ALL INDIA PRE PG 2002	

ALL INDIA 2001 MD/MS Entrance with answers	ALL INDIA 2001 MD/MS Entrance part one HTML (web page) ALL INDIA 2001 MD/MS Entrance part two HTML (web page)		
PGI June 2003 Questions			PGI JUNE 2003 Questions (pdf) (printable)
	PGI CHANDIGARH JUNE 2002 (pg entrance)	PGI CHANDIGARH JUNE 2002 (pg entrance)(.doc)	PGI CHANDIGARH JUNE 2002 (pg entrance)
PGI CHANDIGARH DEC 2001(pre pg)	PGI CHANDIGARH DEC 2001(pre pg)	PGI CHANDIGARH DEC 2001(pre pg)(.doc)	PGI CHANDIGARH DEC 2001(pre pg)
SGPGI 2002 WITH ANSWERS	SGPGI 2002 PG Questions WITH ANSWERS	SGPGI PG 2002 WITH ANSWERS (.doc)	
NIMHANS 2002 paper	NIMHANS 2002 paper[html]	NIMHANS 2002 paper	
MANIPAL 2004 (Questions Only-Partial List) New	Manipal PG 2004 Questions		
MANIPAL 2003		MAHE 2003 ANSWERS (.doc)	MAHE PG ANSWERS (.pdf)
MANIPAL 2002 paper	MANIPAL 2002 paper[html] Only questions.	MANIPAL 2002 WITH ANSWERS DOCUMENT (Different sequence from HTML FILE) 15 Pages	
MANIPAL 2001 ANSWERED PAPER		MANIPAL 2001 ANSWERED PAPER (.doc)(new) 15 pages	
UPSC 2004 ANSWERS		<u>UPSC 2004 PART 1</u> <u>UPSC 2004 PART 2 (.doc)</u>	UPSC 2004 PART 1 UPSC 2004 PART 2 (.pdf files)
UPSC 2003 ANSWERED PAPER		UPSC 2003 Answered paper. (part 1) 15 pages Printable UPSC 2003 Answered Paper 2003 (Part 2) 15 Pages Printable	
MAHE (MANIPAL) 2000 ANSWERED PAPER		MAHE 2000 ANSWERED PAPER (app 14 Pages) (NEW)	

KARNATAKA 2004 With answers. NEW	<u>Karnataka PG</u> 2004 web page	Karnataka PRE PG 2004 (word document - 12 pages, printable)	
JIPMER 2003			JIPMER questions, 12 Pages printable version (pdf file)
JIPMER 2001	JIPMER 2001		
JIPMER 2000	<u>JIPMER 2000</u>		
USMLE Named diseases, proceedures etc list			USMLE / PG named diseases list for steps 1, 2 (20pages)270 Kb
GUIDE TO COMMON MEDICAL TESTS [lab tests] useful for pg	GUIDE TO COMMON MEDICAL TESTS [lab tests][Html]	GUIDE TO COMMON MEDICAL TESTS [lab tests][.doc]	GUIDE TO COMMON MEDICAL TESTS [lab tests][.pdf]
PPG LISTS © SERIES	DRUG TOXICITIES Small fonts printable		
PPG LISTS © SERIES	MOST COMMON'S Small fonts printable		
PPG LISTS © SERIES	HALLMARK FINDINGS Small fonts printable		
PPG LISTS © SERIES	NAMED DISEASES (small fonts , Printable)		
PPG LISTS © SERIES	Selected Genetic Disorders Table, Medium Fonts Printable.(NEW)		

PLAB EXAM DOWNLOADS (.pdf format) [PART ONE 1]
PAST PLAB QUESTIONS AND ANSWERS
Visit our PLAB section for more details and plab books / FORUM, PLAB One

For latest PLAB EMQs visit PLAB forums, For USMLE Forum

MORE UPDATES AND DOWNLOADS AT	www.aippg.com/plab-uk/emqs/ Added recently July 2004, Jan 2004, Nov 2003 Emqs.
PLAB PART ONE NOVEMBER 2002 PAPER(EMQ/ EMQS)	Available at www.aippg.net/forum (plab forum part 1)
PLAB PART ONE SEPTEMBER 2002 PAPER	PLAB PART ONE SEPTEMBER 2002 PAPER
PLAB PART ONE JULY 2002 PAPER	PLAB PART ONE JULY 2002 PAPER

aipg PLAB, Medical Mcqs download (AIIMS) USMLE Pre pg (with answers) USMLE mcqs

PLAB PART ONE MAY 2002 PAPER PLAB PART ONE MAY 2002 PAPER

PLAB ONE JULY 2003 Paper PLAB EMQS JULY 2003

PLAB PRACTISE TESTS PLAB PRACTISE TESTS

PLAB THEMES MORE PLAB THEMES

PLAB 2 DOWNLOADS (.pdf format) [PART TWO 2] Visit our PLAB section for more details and plab books

PLAB PART TWO <u>EXAMINATION SKILLS</u>

PLAB PART TWO <u>HISTORY TAKING</u>

PLAB 2 <u>COUNSELLING</u>

PLAB 2 <u>MISC MATERIAL</u>

PLAB PAST OSCE Stations (till

FEB 2003) Beta version,

unformatted

PLAB PAST OSCE STATIONS (17

pages) with feedback from candidates.(pdf only)

PLAB 2 OSCE Stations (till July 24th 2003) unformatted 52 pages

PLAB 2 OSCE Stations (till July 24th 2003) unformatted 52 pages (pdf

only)

Bookmark this page Press <ctrl> + D

©2001-5 <u>AIPPGTM.com</u> Inc All Rights Reserved Worldwide <u>Disclaimer/TERMS OF USE OF AIPPG.COM</u> Updated August 19st 2005 12:00 AM IST



Contribute to AIPPG

* Required

About You: (* marked are required)

Name
*
Address

Medical College
*
City
State

Zip/Postal Code
Home Phone

What do you want to contribute to AIPPG : Select One.

E-mail

Your questions/Answers. (Please include the question number/question text/ Paper name while sending us a message.)

Please do not use this form but use the new form at http://www.aippg.com/modules.php?
name=Feedback

You may alternatively use the Email address contribute@aippg.com to send us information.

[AIPPG home] [PG DOWNLOAD] [PLAB SECTION] ["Question Forum"]

webmaster@AIPPG.com

Copyright © 2001-3 AIPPG.Com Inc. All rights reserved. Revised: Jan 23 2003 AIPPG

Links to Official sites of various PG institutions

www.aiims.ac.in
AIIMS, New Delhi

www.aiims.edu (updated

less frequently)

PGI, Chandigarh www.pgimer.nic.in

JIPMER, Pondicherry www.jipmer.edu

CMC, Vellore www.cmch-vellore.edu

NIMHANS, Bangalore www.nimhans.kar.nic.in

MAHE(Manipal), Karnataka www.manipal.edu (medical section)

SGPGI, Lucknow www.sgpgi.ac.in

UPSC, New Delhi www.upsc.gov.in

National Board of Examinations (DNB)

http://natboard.nic.in (new link)

Maharashtra Univ. Health
Sci., Nashik www.au.nic.in

Ministry of health and http://mohfw.nic.in (not starting with www)

Family Welfare

Link of Results of All
India Pre PG are usually
provided here.

Rajasthan PG Pesults Site www.indiaresult.com (2004 results)

http://BHU.ac.in (Thanks
BHU to Dr Naveen Kansal,
MD, Dermatology, PGI.

Std for this link)

Maharastra medical education directorate www.dmer.org

Other Link

A collection of over 1000 free

Psychiatry articles and www.psyplexus.com original research with tips

for medical students

PLAB INFORMATION AIIMS PG PAPERS

Suggest links at -contribute@aippg.com

©Aippg.com All Rights reserved worldwide 2001-3

Disclaimer/Terms of useof aippg.com network

AIPPG

MRCP Test (free questions / quiz format) (Member of Royal Colleges of Physicians)

HOME

Below are MRCP mock tests developed by **AIPPG** and **Dr O Amin. Dr Amin would like to dedicate this collection of MRCP questions to Iraqi Doctors.**

Part 1

Part 2 (written) Instructions (common for all tests)

PACES Info & (recommended books)

1) The time available for the tests is shown, after the time is over you can still click on correct answer for a feedback.

Free question bank (BOF/SBA)

- 2) You get only one opportunity to mark the question correctly, failing which the question will not be marked.
- 3) All marks are displayed in percentages

MRCP Forum

4) The feedback / explanation is displayed on clicking the correct choice, if you dont know the answer try again.

Free MOCK Tests you dont know the answer try again.

Mail any corrections / additions / suggestions to testcenter [@] aippg .info

Recommended Books (part 1)

Test 1) Electrolyte, Acid, Base Balance (19 Questions / 30 Minutes)

MRCP Links / Contact Information

- 2) Respiratory system (49 Questions, Untimed)
- 3) Hepatology (30 Questions, 30 Minutes)
- 4) Nephrology Test 50 MCQs (75 Minutes)
- 5) Endocrinology 49 Ons (60 Minutes)
- 6) Diabetes & Metabolic disorders 20 Questions (25 Minutes)
- 7) Cardiology Test 36 Questions (45 Minutes)
- 8) Heart / Chest Diseases 15 MCO (24 Minutes)

MRCP Home PLAB Home IELTS info

<u>AIPPG™</u> All rights reserved 2001 onwards

Candidates are requested to visit the official site of Royal College of Physicians for the latest news

AdChoices ▷



MRCOG & DRCOG Courses

MCQ, EMQ, SAQ and OSCE courses Exam oriented - in Birmingham www.acecourses.co.uk

Success in MRCP
PACES
Get the right

preparation method. Succeed with the correct approach. www.e-paces.com

TOEIC Bangkok 600+

TOEIC course that guarantees you get 600+ points! www.thaitoeic.com

Online Tests

Online Tests, Quizzes and Surveys On Various Subjects. Sign Up now! www.Facebook.com

MRCPsych preparation

Online MCQs for the MRCPsych exams Practice previous exam questions www.mrcpsychmentor.com AIIMS November 2009 Post-Graduate Medical Entrance Examination

ANAESTHESIA

- 1. A child with bladder exstrophy and chronic renal failure. The anesthesia of choice for the child while operating exstrophy is –
- A. Atracurium
- B. Mivacurium
- C. Pancuronium
- D. Rocuronium

Ans: a.

- 2. Local anesthetic first used clinically –
- A. Procaine
- B. Lignocaine
- C. Bupivacaine
- D. Cocaine

Ans: d.

- 3. 55 yr old female a known case of thryotoxicosis in control posted for abdomino perineal resection during surgery there was sudden drop in B.P., and end tidal CO2 decreased from 40 to 10 mmHg. On auscultation there was a mill wheel murmur, what is the diagnosis?
- A. Thyroid storm
- B. Bleeding
- C. Hypoxia
- D. Air embolism

Ans: d.

- 4. Laparoscopic cholecystectomy done in a patient with cholelithiasia. Pathology report shows adenocarcinoma with invasion of muscular layer. CT show normal. Further t/t is –
- A. Wait and regular follow up
- B. Wedge hepatic resection with lymph node dissection
- C. Exercise all port sites

D. Radiotherapy Ans. b

ANATOMY

- 4. The following structures are felt on per rectal examination except -
- A. Bulb of penis
- B. Ureter
- C. Anorectal ring
- D. Urogenital diaphragm Ans: b.
- 6. All are true except –
- A. Superior thyroid artery is a branch of ext. carotid artery
- B. Posterior branch of superior thyroid artery supplies parathyroid gland
- C. Inferior thyroid artery is branch of thyrocervical trunk
- D. Thyroidea ima artery is invariably a branch of arch of aorta
 Ans: d.
- 7. The following structure does not pass through flexor –
- A. Ulnar Nerve
- B. Median Nerve
- C. Flexor digitorum profundus
- D. Flexor digitorum superficialis Ans: a.
- 8. True about left phrenic nerve –
- A. lies anterior to anterior scalenous muscle
- B. posterior to brachial plexus
- C. posterior to subclavian artery
- D. Posterior to hilum left lung

Ans: a.

- 9. In injury to head of fibula, all are involved except –
- A. Common peroneal N.
- B. Superficial peroneal N.
- C. Anterior Tibial N.

Downloaded from www.AIPPG.com
Your premier resource for PG entrance exams
Visit our USMLE Forums at www.aippg.net/forum

D. Tibial N.

Ans: d.

- 10. Deep peroneal nerve supplies –
- A. 1st web space nerve foot
- B. 5th web space of foot
- C. Antero lateral dorsum of foot
- D. Lateral part of leg

Ans: a.

- 11. True about prostatic urethra are all except –
- A. Trapezoid in cross-section
- B. Presence of verumontanum
- C. Opening of prostatic ducts
- D. Contains urethral crest

Ans: a.

- 12. Meissner's and Auerbach's plexus are derived from:
- A. Neural crest
- B. Yolk sac
- C. Primordial germ cell
- D. Epithelial lining of gut

Ans: a.

- 13. In post ductal coarctation of the aorta, blood flow to the lower limb is maintained through which of the following arteries?
- A. Vertebral artery
- B. Suprascapular artery
- C. Intercostal arteries
- D. Internal thoracic artery

Ans: a.

- 14. Vaginal sphincter is found by all except –
- A. Internal urethral sphincter
- B. External urethral sphincter
- C. Pubovaginalis
- D. Bulbospongiosus

Ans: a.

- 15. Urothelium lines all except –
- A. Ureters

- 16. All of the following maintain the stability of ankle joint except –
- A. Cruciate ligament
- B. Shape of the bones
- C. Tendons of muscle which cross the joint
- D. Collateral ligament

Ans: a.

- 17. What is medial most in femoral triangle?
- A. Vein
- B. Artery
- C. Nerve
- D. Lymphatics

Ans: d.

CHEMISTRY

- 18. In CRP, the C stands for:
- A. Canavallin A
- B. Cellular
- C. Chondoitin sulfate
- D. C polysaccharide of streptococcus Ans: d.
- 19. Glucose transporter in myocyte stimulated by insulin is:
- A. GLUT 1
- B. GLUT 2
- C. GLUT 3
- D. GLUT 4

Ans: d.

- 20. Karyotyping under light microscopy is done by:
- A. R banding
- B. Q banding
- C. G banding
- D. C banding

Ans: c.

- 21. Western Blot detects?
- A. DNA
- B. RNA

Downloaded from www.AIPPG.com

Your premier resource for PG entrance exams Visit our USMLE Forums at www.aippg.net/forum C. Protein D. mRNA

Ans: c.

22. Which statement is incorrect:

A. Chemiluminescene: excited electron in higher orbit comes to lower orbit by emitting energy in form of photon

B. Bioluminescene: is a form of chemiluminescene

C. Phosphorescene: is energy emitted following absorption of EM radiation

D. Electrochemiluminescene: is energy emitted by photon

Ans: d.

23. Zinc is a cofactor for:

A. Pyruvate dehydrogenase

B. Pyruvate decarboxylase

C. a-keto glutarate dehydrogenase

D. Alcohol dehydrogenase

ENT

24. Acoustic neuroma commonly arises from –

A. Superior division of vestibular nerve

B. Inferior division of vestibular nerve

C. Cochlear nerve

D. VIIth nerve

Ans: a.

- 25. Radiotherapy is treatment of choice for –
- A. Nasopharyngeal Ca T3 N1
- B. Supraglottic Ca T3N0
- C. Glottic CaT3N1
- D. Subglottic Ca T3N0

Ans: a.

- 26. Onodi cells and Haller cells are seen in relation to following respectively –
- A. Optic nerve and floor of the orbit
- B. Optic nerve and internal carotid artery
- C. Optic nerve and nasolacrimal duct

D. Orbital floor and nasolacrimal duct Ans: a

FORENSIC

27. Section IPC 377 deals with -

A. Unnatural sex offenses

B. Rape

C. Incest

D. Adultery

Ans: a.

28. Antemortem burn differ from postmortem burns by all except –

A. Pus in vesicle

B. Vesicle with hyperemic base

C. Vesicle containing air

D. inflammatory red line

Ans: c.

29. A teacher slapped a 6th standard student after which she suffered from 25% hearing loss in left ear. This was corrected after a surgery. Which type of injury is this?

A. Simple

B. Grievous

C. Dangerous

D. Serious

Ans: b.

30. Dried semen stain in clothes is identified by:

A. UV light

B. Spectroscopy

C. Magnifying lens

D. Infra red

Ans: a.

31. Caustic poison corrodes mucosa because of –

A. It's hygroscopic nature

B. It has glue like action

C. It has affinity for mucosa

D. It is programmed to stick

Downloaded from www.AIPPG.com

Your premier resource for PG entrance exams Visit our USMLE Forums at www.aippg.net/forum Ans: a.

- 32. Hatter's shakes are seen in which poisoning –
- A. Arsenic
- B. Mercury
- C. Copper
- D. Lead

Ans: b.

MICRO

- 34. Most sensitive investigation for diagnosis of asymptomatic chlamydial infection –
- A. Culture
- B. Nucleic acid amplification
- C. Serology
- D. Direct microscopic examination of tissue scraping

Ans: b.

- 35. About H. Influenza all true except –
- A. Requires factor X and V for growth
- B. Rarely presents as meningitis in children less than 2 months of age
- C. Capsular polypeptide protein is responsible for virulence
- D. M.C. invasive disease of H influenza is meningitis

Ans: c.

- 36. Infective form for mosquito in Plasmodium falciparum is –
- A. Merozoites
- B. Sporozoites
- C. Gametocytes
- D. Trophozoites

Ans: c.

- 36. Which of the following is not true about Neisseria gonorrhoeae?
- A. It is an exclusive human pathogen
- B. Some strains may cause disseminated disease

C. Acute urethritis is the most common manifestation in males

D. All strains are highly sensitivity to penicillin

Ans: d.

- 37. All are correct regarding Widal test, except –
- A. Baseline titres differ depending on the endemicity of the disease
- B. High titre value in a single widal test is not confirmative
- C. O antibody lasts longer and hence is not indicative of recent infection
- D. H antibody cannot differentiate between types

Ans: c.

- 38. Regarding clostridium perfringens gas gangrene false is?
- A. Clostridium perfringens is the most common cause of gas gangrene
- B. Naegler reaction positive
- C. Most important toxin is hyaluronidase
- D. Food poisoning strains of clostridium perfringens produces heatresistant spores Ans: c.
- 39. Regarding campylobacterium jejuni not true is?
- A. Most common cause of compylobacteriosis
- B. Poultry is the cause of disease
- C. Human is the only reservoir
- D. Cause of Guillain Barre syndrome Ans: c.
- 40. 25 year old man with 3 weeks fever presented with tricuspid valve vegetation. Most common cause is? MC cause of Endocorditis in I.V. drug abuses –
- A. Staph aureus
- B. Candida albicans
- C. Pseudomonas
- D. Streptococcus viridans

Ans: a.

Downloaded from www.AIPPG.com
Your premier resource for PG entrance exams

- 41. A 7 year presented with intermittent abdominal cramps, loose stool and on stool examination ova of size 100 micrometre is seen. Which is not the cause?
- A. Fasciola gigantic
- B. Echinostorum ileocaxnum
- C. Gastrodiscoides hominis
- D. Opisthorcis viverrani

Ans: d.

- 42. Farmer presents with the features of high fever painful inguinal lymphadenopathy, vomiting and diarrhea with hypotension. Which stain will help in the diagnosis?
- A. Neisser stain
- B. Wayson's stain
- C. Alberts stain
- D. McFadyean's stain

Ans: b.

- 43. 25 year old labourer 3 years back presented with penile ulcer not treated. Later he presented with neurological symptoms for which he got treated. Test to monitor response to treatment is –
- A. VDRL
- B. FTA ABS
- C. TPI
- D. RPR

Ans: a.

- 44. Stain used for staining fungal elements
- A. Acid fast stain
- B. Mucicarcmine
- C. Methanamine silver
- D. Gram stain

Ans: c.

45. A 65 year old man presenting with complaints of chest pain fever, cough with sputum. O/E of sputum pus cells with gram positive cocci present. Blood agar

showed positive result. How will you differentiate this from other gram positive cocci?

- A. Bacitracin sensitivity
- B. Optochin sensitivity
- C. Bile solubility
- D. Positive coagulase

Ans: b.

- 46. Recent noble prize for -
- A. RNA i
- B. Lipoxin
- C. T beta transcription factor
- D. Mitochondrial DNA

Ans: a.

MEDICINE

- 47. Dissociated sensory loss in a case of tumor of central spinal cord is due to lesion of:
- A. Dorsal column fibres
- B. Anterior Spinothalmic tract
- C. decussating fibres of lateral spinothalmic tract
- D. Cilio spinal centre of spinal cord Ans: c.
- 48. In immunofluroscence method to detect anti-nuclear antibody, which of the following rat tissue is used:
- A. Kidney
- B. Brain
- C. Liver
- D. Stomach

Ans: c.

- 49. In Asthma which of the following is seen –
- A. Increased FRC & increased RV
- B. Increased FRC & decreased RV
- C. Decreased RV, decreased FRC
- D. Decreased FRC, Increased RV Ans: a.

Downloaded from www.AIPPG.com
Your premier resource for PG entrance exams
Visit our USMLE Forums at www.aippg.net/forum

- 50. 21 year old female presents with history of mild bilateral ptosis, proximal muscle weakness and easy fatiguability which among the following is best in diagnosing this condition –
- A. Muscle biopsy
- B. Edrophonium test
- C. Repetitive nerve stimulation
- D. Electro myography

Ans: b.

- 51. Hyperkalemia with no ECG finding, the drug that should not be used is –
- A. Sodium bicarbonate
- B. Calcium gluconate
- C. Glucose with insulin
- D. Resins

Ans: b.

- 52. Alkaline phosphatase is decreased in –
- A. Hypophosphatemia
- B. Primary biliary cirrhosis
- C. Hyperphosphatemia
- D. Hepatitis A

Ans is none.

53. A patient with limited systemic sclerosis for the past 10 years complaints of shortness of breath for the past one year. His pulmonary function tests are as follows –

PFT	
OBSERVED	
PREDICTED	
FVC	2.63
2.82	
FEV1	88%
80%	
DLCO	5.2
16.3	

Which among the following is the probable diagnosis?

- A. Interstitial lung disease
- B. Pulmonary hypertension
- C. Pnuemothorax
- D. Diaphragmatic weakness

Ans: a.

- 54. Murmur increasing with valsalva maneouvre –
- A. Mitral stenosis
- B. HOCM
- C VSD
- D. Aortic stenosis

Ans: b.

- 55. Vasculitis not seen in adults –
- A. Kawasaki disease
- B. Henoch schonlein purpura
- C. Temporal arteritis
- D PAN

AnsL a.

- 56. 28 year old male met with an accident and sustained severe crush injury. He is most likely develop –
- A. Acute renal failure
- B. Hypophosphatemia
- C. Hypercalcemia
- D. Acute myocardial infarction

Ans: a.

- 57. 26 year old man died while playing. His autopsy of the heart revealed myocyte hypertrophy. Diagnosis is –
- A. HOCM
- B. DCM
- C. Arrhythmogenic cardiac problem
- D. Restrictive cardiomyopathy

Ans: a.

- 58. An elderly female presents with the features of fever, headache, diplopia. Biopsy of the artery revealed panarteritis. What is the most probable diagnosis?
- A. Nonspecific arteritis
- B. PAN
- C. Wegener's granulomatosis
- D. Temporal arteritis

Ans: d.

Downloaded from www.AIPPG.com

Your premier resource for PG entrance exams Visit our USMLE Forums at www.aippg.net/forum

- 59. 21 year old female presented with aortic arch aneurysm she underwent resection and the specimen was sent to histopathological examination. It showed all three layers were involved and giant cells were present. What is the probable diagnosis?
- A. Tubercular aortitis
- B. Wegeners granulomatosis
- C. Giant cell arteritis
- D. Nonspecific aortoarteritis

Ans: D.

- 60. A patient presented with thunder clap headache. Followed by unconsciousness with progressive 3rd cranial nerve palsy –
- A. Extradual hemorrhage
- B. Aneurysmal subarachnoid hemorrhage
- C. Basilar migraine
- D. Cluster headache

Ans: b.

- 61. ABO antigens are not seen in –
- A. C.S.F.
- B. Saliva
- C. Semen
- D. Sweat

Ans: a.

- 62. Necrotizing lymphadenitis is seen with –
- A. Kimura disease
- B. Kikuchi disease
- C. Castle Man disease
- D. Hodgkin's lymphoma

Ans: b.

63. A case of jaundice with 50% direct bilirubin, other LFTs normal. Diagnosis is

—

- A. Rotor syndrome
- B. Gilbert syndrome
- C. Glucuronyl transferase deficiency
- D. PBC

Ans: a.

- 64. In congestive cardiac failure all are used except –
- A. Spironlactone
- B. Nitrates
- C. Nesiritide
- D. Trimetazidine

Ans: d.

- 65. HLA B27 is seen associated with –
- A. Rhematoid arthritis
- B. Ankylosing spondylitis
- C. Sjoren syndrome
- D. Scleroderma

Ans: B.

- 66. Best marker for prediction of coronary artery disease –
- A. LDL/HDL
- B. Serum cholesterol
- C. Cholesterol/TG
- D. Blood cholesterol

Ans: a.

67. Drug not used in visceral

leishmaniasis –

- A. Pentamidine
- B. Paromomycin
- C. Miltefosine
- D. Hydroxychloroquine

Ans: d.

- 68. All are used in hyperkalemia except –
- A. 50 ml of 50% dextrose
- B. Sodium bicarbonate
- C. Salbutamol
- D. Calcium glucose

Ans: a.

- 69. Cross matching is not required for transfusion of –
- A. Cryoprecitate
- B. Single donor platelets
- C. FFP transfusion
- D. Platelet rich plasma transfusion

Ans: a.

- 70. An adolescent female has headache which is intermittent in episode in associated with tinnitus, vertigo and hearing loss. There is history of similar complains in her mother. Most likely diagnosis –
- A. Basilar migraine
- B. Cervical spondylosis
- C. Temporal arteritis
- D. Vestibular neuronitis

Ans: a.

- 71. Type of anemia caused by pulmonary TB –
- A. Iron deficiency
- B. Megaloblastic
- C. Sideroblastic
- D. Microcytic Hypochromic anemia Ans: d.

ORTHOPEDICS

- 72. Which of the following is not seen in pseudogout?
- A. small joints affected
- B. large joints affected
- C. chondrocalcinosis
- D. deposition of calcium pyrophosphate Ans: a.
- 73. A young girl presented with swelling of right thigh, with history of trauma 2 months back. Now she presents with swelling at mid-shaft of femur & low grade fever. ESR is mildly raised. X-ray shows a laminated periosteal reaction. Next line of investigation would be —
- A. MRI
- B. Biopsy
- C. Bone scan
- D. Blood count & CRP

Ans: a.

74. Treatment of choice for non-united fracture of lower 1/4th tibia with multiple

- discharging sinuses & various puckered scar with 4 cm shortening of leg –
- A. Plating
- B. External fixator
- C. Ilizarov's fixator
- D. Intramedullary nail

Ans: c.

OBSTETRICS & GYNAECOLOGY

- 75. Progesterone of choice in emergency contraception is –
- A. Norethisterone
- B. Medroxy progesterone
- C. Desogestrel
- D. Levonorgestrel

Ans: d.

76. Prelabour pains are mediated through

_

- A. T_{11} - T_{12}
- B. T_2 - L_3
- $C. S_1-S_3$
- D. L₃-L₄

Ans: a.

- 77. Genital warts in pregnancy treatment is –
- A. Podophylin
- B. Salicyclic acid & lactic acid
- C. Cryptotherapy
- D. Imiquinod

Ans: c.

- 78. HPV vaccine is -
- A. Monovalent
- B. Bivalent
- C. Ouadrivalent
- D. Both bivalent and Quadrivalent

Ans: d.

- 79. Impaired ciliary motility in –
- A. Nuvian syndrome
- B. Kartagener's syndrome

Ans: b.

Downloaded from www.AIPPG.com

80. Clue cell seen in –

A. Bacterial vaginosis

B. Candida

C. Trichomonas vaginalis

Ans: a.

81. All of the following are true about MRKH (Mayer – Rokitansky – Kuster - Hauser) syndrome except –

A. Absent uterus

B. Absent cervix

C. Absent ovary

D. Absent vagina

Ans: c.

82. Most sensitive diagnosis test for ectopic pregnancy –

A. Transvaginal USG

B. Culdocentesis

C. MRI

D. Serial monitoring of beta-HCG Ans: a.

83. A pregnancy women, previous LSCS with hematuria, diagnosis is –

A. Impending scar rupture of uterus

B. Prolonged labour

C. Urethral injury

D. Cystitis

Ans: b.

84. A 20 years female present primary amenorrhea, absent breast, hypoplastic uterus. Most probable diagnosis is –

A. Turner's syndrome

B. Mixed gonadal dysgenesis

C. Meyer Rokitansky kuster Hauser syndrome

D. Androgen insensitivity syndrome Ans: a.

85. 35 year female with post coital bleeding. Next step is –

A. Pap smear with clinical examination

B. Visual examination with lugo L iodine

C. Visual examination with acetic acid

D. Colposcopy directed biopsy

Ans: a.

86. Patient with occipito posterior position. What is the management?

A. Wait and watch for progress of labour

B. Cesarian section

C. Oxytocin influsion

D. Rupture of membranes

Ans: a.

87. A pregnant patient with prosthetic valve should be switched to heparin in –

A. 32 weeks

B. 36 weeks

C. 40 weeks

D. Onset of labour

Ans: b.

88. Call exner bodies seen in –

A. Granulosa cell tumor

B. Endodermal sinus cell tumor

C. Ovarian fibroma

D. Teratoma

Ans: a.

89. Uterine blood flow at term is –

A. 50-70 ml/min

B. 100-150 ml/min

C. 175-200 ml/min

D. 500-750 ml/min

Ans: d.

90. Drug which interferes or hampers the effectiveness of OCP are all except –

A. Aspirin

B. Tetracycline

C. Rifampicin

D. Phenytoin

Ans: a.

91. Tocolytic of choice in heart disease –

A. Nifedepine

B. Atosiban

C. MgSo4

Downloaded from www.AIPPG.com

Your premier resource for PG entrance exams

D. Salbutamol Ans. b

OPHTHALMOLOGY

- 92. Most common malignant tumor of eyelid is –
- A. Sebaceous gland carcinoma
- B. Basal cell carcinoma
- C. Squamous cell carcinoma
- D. Malignant melanoma

Ans: b.

- 93. Blow out fracture of the orbit, most commonly leads to fracture of –
- A. Posteromedial floor of orbit
- B. Medial wall of orbit
- C. Lateral wall of orbit
- D. Roof of orbit

Ans: a.

- 94. Sclera is thinnest at –
- A. Limbus
- B. Equator
- C. Anterior to attachment of superior rectus
- D. Posterior to attachment of superior rectus

Ans: d.

- 95. A 26 year old male with restriction of eye movements in all directions & moderate ptosis but with no diplopia or squint. Diagnosis is –
- A. Thyroid ophthalmopathy
- B. Chronic progressive external ophthalmoplegia
- C. Myasthenia gravis
- D. Multiple cranial nerve palsies Ans: b.
- 96. Aniridita is associated with –
- A. Retinoblastoma
- B. Hepatoblastoma
- C. Nephroblastoma

D. Medulloblastoma

Ans: c.

- 97. A 19 year old young girl with previous history of repeated pain over medial canthus and chronic use of nasal decongestants, presented with abrupt onset of fever with chills & rigor, diplopia on lateral gaze, moderate proptosis & chemosis. On examination optic disc is congested. Most likely diagnosis is –
- A. Cavernous sinus thrombosis
- B. Orbital cellulites
- C. Acute ethmoidal sinusitis
- D. Orbital apex syndrome

Ans: a.

- 98. Headache with bitemporal hemianopia with 6/6 vision is seen in –
- A. Optic neuritis
- B. Trauma
- C. Chaismal lesion
- D. Bilatera; cavernous lesion

Ans: c.

- 99. Isolated third nerve palsy with papillary sparing is seen in –
- A. Aneurysmal rupture
- B Trauma
- C. Diabetes
- D. Raised ICT

Ans: c.

PSYCHIATRY

100. Stimulation of which of the following nerve causes elevation in mood

_

- A. Olfactory N
- B. Optic N
- C. Trigeminal N
- D. Vagus N

Ans: d.

Downloaded from www.AIPPG.com

Your premier resource for PG entrance exams

101. 20 yr old female with complaints of nausea, vomiting and pain in the legs. Her physical examination and lab

investigations are normal. What would be the most probable diagnosis?

- A. Generalized anxiety disorder
- B. Conversion disorder
- C. Somatoform pain disorder
- D. Somatisation disorder

Ans: c.

- 102. Substance dependence is due to all except –
- A. Personality
- B. Peer pressure
- C. Family history of substance abuse
- D. Intelligence

Ans: d.

- 103. Which is not included in personality trait?
- A. Sensation seeking
- B. Problem solving
- C. Openness to experience
- D. Neuroticism

Ans: b.

PHARMACOLOGY

- 104. Which of the following is associated with Thiazide diuretics –
- A. Hyperkalemic paralysis
- B. Hypouricemia
- C. Hypolipidemia
- D. Impotence

Ans: d.

105. Increased Prolactin is associated with

_

- A. Increased FSH
- B. Increased libido
- C. Increased testosterone
- D. Increased estradiol

Ans: d.

- 106. Which of the following is a metabolic of prodrug Carisoprodol?
- A. Amphetamine
- B. Meprobamate
- C. Doxylamine
- D. Dimethadione

Ans: b.

107. Voriconazole is not effective against

_

- A. Aspergillosis
- B. Mucormyocosis
- C. Candida albicans
- D. Candida tropicalis

Ans: b.

- 108. Buspirone is an –
- A. Anxiolytic
- B. Muscle relaxant
- C. Sedation
- D. Anti convulsant

Ans: a.

- 109. Flumazenil, false is –
- A. It is specific antagonist of BZD
- B. It may be used in barbiturate poisoning as it acts on the same receptor i.e. GABAA
- C. Given intravenously
- D. Acts on GABA_A receptor

Ans: b.

- 110. Erythromycin is given in decreased
- bowel motility because –
- A. It increases bacterial count
- B. It decreases bacterial count
- C. It binds to adenyl cyclase
- D. It binds to motilin receptor

Ans: d.

- 111. One of the following caused
- nephrotoxicity -
- A. Azathioprine
- B. Cyclophosphamide
- C. Mycophenolate mofetil
- D. Tacrolimus

Ans: d.

Downloaded from www.AIPPG.com

Your premier resource for PG entrance exams

112. Which of the following about phenytoin is true –

A. It follows zero order kinetics

B. Not a hepatic enzyme inducer

C. It is excreted unchanged in urine

D. It is not teratogenic

Ans: a.

113. Nitrates are not used in –

A. CCF

B. Esophageal spasm

C. Renal Colic

D. Cyanide poisoning

Ans: c.

114. In India all drugs are given under supervised regimen except?

A. Dapsone

B. Clofazimine

C. Pyrazinamide

D. Rifampicin

Ans: a.

115. Which of the following is not a prodrug?

A. Quinapril

B. Fosinopril

C. Benzopril

D. Lisinopril

Ans: d.

116. Least narcotic –

A. Morphine

B. Codeine

C. Heroine

D. Papaverine

Ans: d.

117. Anti TNF is not used in –

A. RA with HIV

B. RA with Hepatitis B

C. RA with HCA

D. RA with pulmonary fibrosis

Ans: a.

118. Regarding COX-2 which of the

following is its function –

A. Cell adhesion

B. Cell proliferation

C. Cell migration

D. Cell differentiation

Ans: b.

PHYSIOLOGY

119. Highest concentration of potassium

is seen in:

A. Rectum

B. Pancreatic juice

C. Ileal secretions

D. Bile

Ans: a.

120. In peripheral tissues which of the

following contains substance P:

A. Plasma cell

B. Mast cell

C. Nerve terminal

D. Vascular endothelium

Ans: c.

121. Stability of alveoloi is maintained by:

A. Compliance of the lungs

B. Residual air in alveoli

C. Negative intrapleural pressure

D. Reduce surface tension by surfactant

Ans: d.

122. Memory cells doesnot undergo apoptosis due to presence of which

growth factor –

A. Platelet derived growth factor

B. Nerve growth factor

C. Insulin like growth factor

D. Fibroblast growth factor

Ans: b.

123. Transection at mid pons level results

in:

A. Asphyxia

Downloaded from www.AIPPG.com

Your premier resource for PG entrance exams

B. Hyperventilation

C. Rapid and shallow breathing

D. Apneusis

Ans: d.

124. Pacemaker regulating the rate of respiration:

A. Pneumotaxic centre

B. Dorsal group of nucleus

C. Apneustic centre

D. Pre-Botzinger complex

Ans: d.

125. All of the following use c-AMP as a second messenger except –

A. Corticotropin

B. Dopamine

C. Glucagon

D. Vasopressin

Ans is none > 'd'

126. Events occurring in the past one week is an example of –

A. Recent memory

B. Remote memory

C. working memory

D. Delayed memory

Ans: a.

RADIOLOGY

127. On barium swallow which of the following will cause posterior impression

_

A. Left atrium

B. Aortic knuckle

C. Pulmonary sling

D. Aberrant right subclavian artery

Ans: d.

128. Rib notching is seen in all except –

A. Waterston Cooley shunt

B. Aortic disruption

C. Blalock Taussig shunt

D. Pulmonary artesia with large VSD

Ans: a.

129. A child presents with respiratory distress. A vascular ring is suspected. Investigation of choice is –

A. PET

B. CT

C. MRI

D. Angiography

Ans: c.

130. Radiation induced necrosis can be diagnosis by –

A. PET

B. CT

C. MRI

D. Biopsy

Ans: a > d

131. Which of the following elements is obsolete in radiotherapy?

A. Radium 226

B. Cobalt 60

C. Iridium 192

D. Cesium 137

Ans: a.

PATHOLOGY

132. NARP is a –

A. Lipid storage disorder

B. Glycogen storage disorder

C. Mitochondrial disorder

D. Lysosomal storage disorder

Ans: c.

133. MIC-2-marker of –

A. Ewing sarcoma

B. Osteosarcoma

C. Dermatofibrous protruberans

D. Alveolar cell sarcoma

Ans: a.

134. Not a B cell marker –

A. CD 19

Downloaded from www.AIPPG.com

Your premier resource for PG entrance exams

B. CD 20 C. CD 134 D. CD 10 Ans: C.

135. About Burkitt's lymphoma – What is

A. CD34 + ve & surface Immuno

Globulin + ve

B. CD34 + ve & surface Immuno

Globulin – ve

C. CD34 - ve & surface Immuno Globulin

D. CD34 - ve & surface Immuno Globulin

+ ve Ans: d.

136. About p53 all are true except –

A. Encodes 53k Da protein

B. Located on Chr. 17

C. Arrests cell cycle at G1 phase

D. Wild type p53 is associated with childhood tumors

Ans: d.

137. ANCA positive is –

A. Goodpasture syndrome

B. Wegener's granulomatosis

C. Sjogren syndrome

D. Relapsing polychondritis

Ans: b.

138. A 56 year old chronic smoker, mass in bronchus resected. Most useful immunohistochemical marker to make a proper diagnosis would be –

A. Cytokeratin

B. Vimentin

C. Epithelial membrane cadherin

D. Leucocyte common antigen

Ans: a.

139. Lipid in tissue detected by –

A. Oil Red O

b. Muciramine

C. PAS

D. Myeloperoxidase Ans: a.

140. Benzopyrene change to carcinogen in animal occurs due to all except –

A. Epoxide formation

B. p53 activation

C. Cytochrome C activation

D. By inducing metabolism of cyst p450

Ans: c.

141. DNA repairs defect associated with -

A. Xeroderma pigmentosum

B. Icthyosis

C. Mosaicism

D. ?????

Ans: a.

142. Gene instability associated with malignancy in -

A. Klippel field syndrome

B. Ataxia telangiectasia

C. Marfan's syndrome

D. Sickle cell disease

Ans: b

143. HLA is located on –

A. Short arm of chr-6

B. Long arm of chr-6

C. Short arm of chr-3

D. Long arm of chr-3

Ans: a.

144. Which of the following is true?

A. BCL-6: Burkitts lymphoma

B. BCL-2: Follicular & mantle cell

lymphoma

C. CD-10: Mantle cell lymphoma

D. CD 34: Diffuse large B cell lymphoma

Ans: a.

145. In Wegeners glomerulonephritis characteristic feature seen in -

A. Granuloma in the vessel wall

B. Focal necrotizing glomerulonephritis

C. Nodular glomerulosclerosis

Downloaded from www.AIPPG.com

Your premier resource for PG entrance exams Visit our USMLE Forums at www.aippg.net/forum D. Interstitial granuloma

Ans: b.

146. Low serum haptoglobin in hemolysis is masked by –

- A. Pregnancy
- B. Liver disease
- C. Bile duct obstruction
- D. Malnutrition

Ans: c.

PAEDIATRICS

147. The poor prognostic factor associated with ALL in children is –

- A. Total leucocyte count 4000-100000
- B. Age less than 2 years
- C. Testicular involvement
- D. Blast in peripheral smear

Ans: c.

148. A child with complaints of cough. Characteristic inspiratory whoop present. Not immunized. Sample for investigation is?

- A. Nasopharyngeal swab
- B. Tracheal aspiration
- C. Cough plate culture
- D. Sputum culture

Ans: a.

149. Which vitamin deficiency is responsible for neonatal seizure?

- A. Pyridoxine
- B. Vitamin C
- C. Thiamine
- D. Cobalamin

Ans: a.

150. Chromosomal anomalies more than 20% is associated with –

- A. Gastroschisis
- B. Omphalocele
- C. Spina Bifida
- D. Cleft Palate

Ans: b.

151. Most common sequelae due to periventricular Leukomalacia –

- A. Splastic Diplegia
- B. Splastic quadriplegia
- C. Mental retardation

D. Seizures

Ans: a.

152. Kostmann's syndrome treatment is –

A. Anti-thymocyte globulin +

cyclosporine

B. Anti-thymocyte globulin + cyclosporine + GM-CSF

C. G-CSF

D. GM-CSF

Ans: c.

153. Fetal alcohol syndrome is characterized by all except –

- A. Microcephaly
- B. Low intelligence
- C. Large propotionate body
- D. Septal defects of heart

Ans: c.

154. A baby is born with meconium stained liquor. Which of the following is taken account of in terming a baby

Vigorous except?

- A. Tone
- B. Colour
- C. HR

D. Respiration

Ans: b.

155. Infant of diabetic mother with weight

3.8 kg presented with seizures after 16

hours of birth. What is the cause?

- A. Hypoglycemia
- B. Hypocalemia
- C. Birth asphyxia

D. Intraventricular hemorrhage

Ans: a.

Downloaded from www.AIPPG.com

Your premier resource for PG entrance exams

156. Regarding ASO titre all are seen except –

A. ASO can be increased in school children

B. May be negative in post streptococcal glomerulonephritis

C. ASO titre included in major criteria in jones criteria

D. May not be elevated in 20% cases of carditis

Ans: c.

157. Most common cause of sepsis in Indian within 2 months –

A H influenza

B. E.coli

C. Coagulase positive staph aureus

D. Group B streptococcus

Ans: b.

158. A 1.5 kg child born at 32 weeks through LSCS, presents with moderate respiratory difficulty. Which of the following is the appropriate management

_

A. CPAP

B. Mechanical ventilation

C. Warm oxygen

D. Surfactant and ventilation

Ans: a.

SPM

159. Effective leprosy control programme may be indicated indicated by all of the following except:

A. Increasing number of children affected

B. decreasing grade 2 disability

C. Low MDR resistant, multifacillary

D. High new case detection rate Ans: a.

160. The vaccine not to given during pregnancy is:

A. MMR

B. Rabies

C. Hepatitis B

D. Diphtheria

Ans: a.

161. All are included in NRHM except:

A. Strengthening of JSY (Janani Suraksha Yojna)

B. Formation of health & family welfare societies

C. State & district health mission

D. Recruitment & Training of ASHA Ans: b.

162. All are about OPV except –

A. It is a killed vaccine

B. Stored at subzero temperature

C. Induced intestinal & humoral immunity both

D. Residual neurovirulence is a problem Ans: a.

163. Which of the following is the 'impact' indicator for evaluation of

ASHA's performance?

A. Number of ASHAs trained

B. Infant mortality rate

C. Number of ASHAs attending meeting

D. Percentage of institutional deliveries Ans: B.

164. All of the following are true about standard error of mean except:

A. Based on normal distribution

B. It depends on standard deviation of mean

C. As the sample size increases, standard error will also increase

D. Used to estimate confidence limit Ans: c.

165. A learned behavior which is permanent and consistent but liable to change:-

A. Attitude

Downloaded from www.AIPPG.com
Your premier resource for PG entrance exams
Visit our USMLE Forums at www.aippg.net/forum

B. Knowledge

C. Practice

D. Cultural belief

Ans: c.

166. False about Japanese encephalitis is:

- A. Transmitted by Culex mosquitoes
- B. Overhead tanks serve as breeding site
- C. Pigs are amplifiers
- D. Primary dose of vaccine consists of two dose

Ans: d.

- 167. Reliability of a screening test refers to:
- A. Accurately measures what it is supposed to measure
- B. Gives same values even on repeated testing
- C. The extent to which the observer can go in finding the result
- D. Depends on knowledge of the observer Ans: b.
- 168. Disposal method of outdated cytotoxic drugs is:
- A. Autoclave
- B. Destruction and dumping in a secure landfill
- C. Disposal in municipal waste
- D. Preserve for 10 years and landfill Ans: b.
- 169. Recall bias is most commonly associated with which study design –
- A. Cohort study
- B. Case control study
- C. Cross-sectional study
- D. Randomized controlled trial Ans: b.
- 170. In a population of 10,000 people the prevalence of disease is 20%. The sensitivity of a screening test is 95% and specificity is 80%. The positive predictive value of the test would be:

A. 15.3% B. 45.7% C. 54.3% D. 98.5% Ans: c.

171. The risk factor association of pancreatic cancer was studied in a case control study. The values of the odds ratio and the confidence interval for various risk factors are as below:

Risk factors	Odds ratio
	95% confidence limit
A	2.5
	1 - 3
В	1.4
	1.1 - 1.7
C	1.6
	0.9 - 1.7

Which is true:

- A. Risk A has strongest association with pancreatic cancer
- B. Risk B has the strongest association
- C. Risk C has the strongest association
- D. All these are equally associated Ans: b.

SKIN

- 172. A 7 year old boy with boggy swelling of the scalp with multiple discharge sinuses with cervical lymphadenopathy with easily pluckable hair. What would be done for diagnosis?
- A. Pus for culture
- B. KOH mount
- C. Biopsy

Ans: b.

173. Flaccid Bullae lesions with oral mucosal lesion. The finding in immunofluscence is –

A. Fish net IgG in epidermis

B. Linear IgG in dermo epidermal junction

C. Granular IgA in dermal papillae D. Linear IgA in reticular dermis Ans: a.

174. Sexually active males comes with complaints of recurrent ulcers over the glans which heals with hyperpigmentation probable diagnosis is –

A. Aphthous ulcer

B. Fixed drug eruptions

C. Hepes-genitalis

D. Chlamydial infection

Ans: b.

175. All are dermatological manifestations of dermatomyositis except -

A. Gottron's patches

B. Mechanic's hands

C. Periungual telangiectasia

D. Salmon rash

Ans: d.

SURGERY

176. True about branchial anomaly –

A. Cysts are more common than sinuses

B. For sinuses surgery is not always indicated

C. Cysts present with dysphagia and hoarseness of voice

D. Most commonly due to 2nd branchial remnant

Ans: d.

177. Most important prognostic factor in congenital diaphragmatic hernia -

A. Pulmonary hypertension

B. Size of hernia

C. Timing of surgery

D. Gestational age

Ans: a.

178. Risk factor for cholangiocarcinoma all except –

A. Chronic typhoid carrier

Downloaded from www.AIPPG.com Your premier resource for PG entrance exams

Visit our USMLE Forums at www.aippg.net/forum

B. Chronic ulcerative colitis

C Parasitic infestation

D. Choledocholithiasis

Ans: d.

179. In a case of hypertrophic pyloric stenosis, the metabolic disturbance is

A. Respiratory alkalosis

B. Metabolic acidosis

C. Metabolic alkalosis with paradoxical aciduria

D. Metabolic alkalosis with alkaline urine Ans: c.

180. Hirschsprung's disease is due to:

A. Loss of ganglion cells in the sympathetic chain

B. Atrophy of longitudinal muscles

C. Failure of migration of neural crest cells from cranial to caudal direction

D. Malformed taenia coli

Ans: c.

181. A robust male baby with vigorous feeding and immediate vomiting at 2 months of age. Most probable diagnosis

A. Paralytic ileus

B. Hirschsprung's disease

C. Brain tumor

D. Congenital hypertrophic pyloric stenosis

Ans: d.

182. A 65 years old patient of coronary artery disease was on aspirin for 2 years. He now complains of black stools. Abdominal examination is normal. What is the most probable diagnosis?

A. Ileocecal TB

B. Ca colon

C. Esophageal varices

D. Duodenal ulcer

Ans: d.

183. A 50 yr old male presents with obstructive symptoms. Biopsy of stomach reveals Gastrointestinal stromal tumor (GIST). Most appropriate marker for GIST is –

A. CD 34

B. CD 117

C. CD 30

D. CD 10

Ans: b.

- 184. Ileocecal tuberculosis is associated with –
- A. Megaloblastic anemia
- B. Iron deficiency anemia
- C. Sideroblastic anemia
- D. Normocytic normochromic anemia Ans: a.
- 185. Lynch syndrome is associated with –
- A. Endometrial ca, Colon ca & ovarian ca
- B. Breast ca, Colon ca & Ovarian ca
- C. Breast ca, Endometrial ca & Ovarian ca
- D. Breast ca, Stomach ca & Colon ca Ans: a
- 186. All are true about Flail chest, except
- A. Fracture of atleast 3 ribs
- B. If overlapping of fractured ribs with severe displacement is seen then patients are treated surgically with open reduction and fixation
- C. PaO2<40 with FiO2>60 treated with intubation and PEEP
- D. Paradoxical movement may not be seen in conscious patients

Ans: d.

187. In a patient with head injury, eye opening is seen with painful stimulus, localizes the pain and there is inappropriate verbal response. What would be the score on Glasgow coma scale?

A. 8

Downloaded from www.AIPPG.com

Your premier resource for PG entrance exams Visit our USMLE Forums at www.aippg.net/forum

B. 9

C. 10

D. 11

Ans: c.

- 188. Full thickness graft can be obtained from all of the following except –
- A. Axilla
- B. Groin
- C. Supraclavicular area
- D. Elbow

Ans: a.

189. Blunt injury abdomen, patient was hemodynamically stable, next

investigation -

A. X-ray abdomen

B. Barium swallow

C FAST

D. DPL

Ans: c.

- 190. Orchidopexy for crptorchidism is done at the age of:
- A. 1 to 2 years
- B. 5 to 6 years
- C. Puberty
- D. Neonatal period

Ans: a.

- 191. Alpha feto protein is increased in –
- A. Hepatoblastoma
- B. Neuroblastoma
- C. Seminoma
- D. Renal cell carcinoma

Ans: a.

- 192. Desmoid tumor, treatment is –
- A. Local excision
- B. Wide excision
- C. Wide excision with radiotherapy
- D. Radiotherapy

Ans: b.

193. Which of the following colonic polyps has no risk for malignancy?

- A. Juvenile polyps
- B. Hamartomatous polyps associated with

Peutz-Jegher's syndrome

- C. Juvenile polyposis syndrome
- D. Famillial adenomatous polyposis syndrome

Ans: a.

- 194. A male with azoospermia found to have normal FSH & testosterone levels & normal size testes. Probable cause is –
- A. Vas obstruction
- B. Kallman syndrome
- C. Undescended testis
- D. Klinefeltor's syndrome

Ans: a.

- 195. Presence of nephroblastomatosis in a biopsy specimen from wilm's tumor of left kidney indicates high possibility of –
- A. Denys-Drash syndrome
- B. Mutation in insulin like growth factor
- C. Increased risk of tumor in right kidney
- D. lymph node metastasis

Ans: c.

- 196. Tumors associated with infective etiology are all except –
- A. Nasopharyngeal ca
- B. Hepatocellular ca
- C. Non-small cell carcinoma lung
- D. Gastric ca

Ans: c.

- 197. All of the following are true about cryptorchidism, except –
- A. Cryptorchidism is a risk factor for testicular tumor
- B. Seminoma is the most common tumor
- C. Contalateral testis is also at risk
- D. Orchidoepxy reduces the risk of malignancy

Ans: d.

ALL INDIA Postgraduate Medical Entrance Examination 2010 Subject- wise Questions with All Options & Answers

ANAESTHESIA

- 1. A patient with bilirubin value of 8 mg/dl and serum creatinine of 1.9 mg/dl is planned for surgery. What is the muscle relaxant of choice in this patient?
- A. Vecuronium
- B. Pancuronium
- C. Atracurium
- D. Rocuronium

Ans: C.

- 2. A 25 year old overweight female was given fentanyl-pancuronium anesthesia for surgery. After surgery and extubation she was observed to have limited movement of the upper body and chest wall in the recovery room. She was conscious and alert but voluntary respiratory effort was limited. Her blood pressure and heart rate were normal. The likely diagnosis is:
- A. Incomplete reversal of pancuronium
- B. Pulmonary embolism
- C. Fentanyl induced chest wall rigidity
- D. Respiratory depression Ans A.
- 3. All of the following statements about neuromuscular blockage produced by succinylcholine are true, except:
- A. No fade on train of four stimulation
- B. Fade on tetanic stimulation
- C. No post tetanic facilitation
- D. Train of four ratio > 0.4 Ans: B.
- 4. A 27 year old female was brought to emergency department for acute abdominal pain following which she was shifted to the operation theatre for

laparotomy. A speedy intubation was performed but after the intubation, breath sounds were observed to be decreased on the left side and a high end trial CO2 was recorded. The likely diagnosis is:

- A. Endotracheal tube blockage
- B. Bronchospasm
- C. Esophageal intubation
- D. Endobronchial intubation

Ans: D.

ANATOMY

- 5. Hypogastric Sheath is a condensation of
- A. Scarpa's fascia
- B. Colle's fascia
- C. Pelvic fascia
- D. Inferior layer of Urogenital diaphragm Ans: C. Pelvic fascia
- 6. Which of the positions best describes the location of celiac plexus
- A. Anterolateral to aorta
- B. Posterolateral to aorta
- C. Anterolateral to sympathetic chain
- D. Anteromedical to sympathetic chain

Ans: A. Anterolateral to aorta

- 7. (a) Gluteus medius is supplied by
- A. Superior Gluteal Nerve
- B. Inferior Gluteal Nerve
- C. Nerve to Obturator Internus
- D. Nerve to Quadratus Femoris

Ans: A. Superior Gluteal Nerve

- (b) Gluteus medius is supplied by
- A. Superior Gluted Artery
- B. Inferior Gluteal Artery
- C. Obturator Artery
- D. Ilio-inguinal Artery

Ans: A. Superior Gluted Artery

- 8. (a) Which of the following tendons passes below the sustenticulum tali
- A. Tibialis Anterior

- B. Tibilias Posterior
- C. Flexor Digtorum Longus
- D. Flexor Hallucis longus

Ans: D. Flexor Hallucis longus

- (b) Which of the following tendons has attachments on sustenticulum Tali
- A. Tibialis Anterior
- B. Tibialis Posterior
- C. Flexor digitorum longus
- D. Flexor Hallucis longus

Ans: B. Tibialis Posterior

- 9. Which of the following passes through the foramen magnum
- A. Vertebral artery
- B. Sympathetic chain
- C. XIth cranial nerve
- D. Internal carotid artery

Ans: A. Vertebral artery

- 10. All of the following movements occur abduction of shoulder except
- A. Elevation of humerus
- B. Axial rotation of clavicle
- C. Medial rotation of scapula
- D. Acromioclavicular joint movement

Ans: C. Medial rotation of scapula

- 11. All of the following are composite muscles, except:
- A. Flexor carpi ulnaris
- B. Flexor digitorum profundus
- C. Pectineus
- D. Biceps femoris

Ans: A. Flexor carpi ulnaris

- 12. Urogenital Diaphragm is made up of the following, except:
- A. Deep transverse perineus
- B. Perinial membrane
- C. Colle's fascia
- D. Sphincter Urethrae

Ans: C. Colle's fascia

- 13. In post-ductal coarctation of aorta collaterals may be formed by all of the following, except:
- A. Vertebral artery
- B. Suprascapular artery
- C. Subscapular artery
- D. Posterior intercostals artery

Ans: none

- 14. Left sided superior vena cava drains into:
- A. Right Atrium
- B. Left atrium
- C. Coronary sinus
- D. Pericardial space

Ans: A. Right Atrium

PHYSIOLOGY

- 15. All of the following statements about bronchial circulation are true, except:
- A. Contribute 2% of systemic circulation
- B. Contribute to gaseous exchange
- C. Cause venous admixing of blood
- D. Provide nutritive function to lung Ans: B.
- 16. An important non-respiratory function of lungs is:
- A. Anion balance
- B. Sodium balance
- C. Potassium balance
- D. Calcium balance

Ans: B.

- 17. Maximum water reabsorption in the gastrointestinal tract occurs in:
- A. Stomach
- B. Jejunum
- C. Ileum
- D. Colon

Ans: B.

- 18. The primary action of Nitric oxide (NO) in the gastrointestinal tract is:
- A. Vasodilatation

- B. Vasoconstriction
- C. Gastrointestinal smooth muscle relaxation
- D. Gastrointestinal slow smooth muscle contraction

Ans: C.

- 19. Hot water bottle relieves pain of abdominal spasm by:
- A. Stimulation of adrenergic fibers
- B. Stimulation of cholinergic fibers
- C. Inhibition of cold receptors
- D. Inhibition of heat receptors

Ans: A.

- 20. Vitamin K deficiency coagulation factors include:
- A. II and III
- B. IX and X
- C. III and V
- D. VIII and XII

Ans: B. IX and X

- 21. During heavy exercise the cardiac output (CO) increase upto five fold while pulmonary arterial pressure rises very little. This physiological ability of the pulmonary circulation is best explained by:
- A. Increase in the number of open capillaries
- B. Sympathetically mediated greater distensibility of pulmonary vessels
- C. Large amount of smooth muscle in pulmonary arteries
- D. Smaller surface area of pulmonary circulation

Ans: A.

- 22. Venous return to heart during quiet standing is facilitated by all of the following factors, except:
- A. Calf muscle contraction during standing
- B. Valves in perforators
- C. Sleeves of deep fascia

D. Gravitational increase in arterial pressure

Ans: D.

- 23. During cardiac imaging the phase of minimum motion of heart is:
- A. Late systole
- B. Mid systole
- C. Late diastole
- D. Mid diastole

Ans: D.

- 24. Insulin secretion is inhibited by:
- A. Secretin
- B. Epinephrine
- C. Growth hormone
- D. Gastrin

Ans: B.

- 25. Which of the following is not seen in humans:
- A. Estrous cycle
- B. Menstrual cycle
- C. Endometrial cycle
- D. Ovarian cycle

Ans: A.

- 26. Lesions of the lateral cerebellum cause all of the following, except:
- A. Incoordination
- B. Intention tremor
- C. Resting tremor
- D. Ataxia

Ans: C.

- 27. Basal Metabolic Rate depends most closely on:
- A. Lean body mass
- B. Body mass index
- C. Obesity
- D. Body surface area

- 28. Decreased Basal Metabolic Rate is seen in:
- A. Obesity

B. Hyperthyroidism

C. Feeding

D. Exercise

Ans: A.

- 29. Low CSF protein may be seen in all of the following conditions, except:
- A. Recurrent lumbar puncture
- B. Hypothyroidism
- C. Pseudotumor cerebri
- D. Infants

Ans: B.

BIOCHEMISTY

- 30. Sphingomyelinase deficiency is seen in:
- A. Niemann pick disease
- B. Farber's disease
- C. Tay Sach's disease
- D. Krabbe's disease

Ans: A.

- 31. Which of the following lipoproteins does not move towards charged end in electrophorsis?
- A. VLDL
- B. LDL
- C. HDL
- D. Chylomicrons

Ans: D.

- 32. Insulin like fructans are used as prebiotics as they are non digestible. Resistance to digestion in the upper GI tract results from:
- A. Absence of Digestive enzyme in the upper GIT
- B. Beta configuration of anomeric C2
- C. Low pH of the stomach
- D. Presence of alpha-osidic linkages Ans: B.
- 33. Method of chromatography in which molecules that are negatively charged are

selectively released from stationary phase into the positively charged molecules in mobile phase is termed.

A. Affinity chromatography

B. Ion – Exchange chromatography

C. Adsorbtion chromatography

D. Size – exclusion chromatography

Ans: B.

- 34. Which of the following techniques is used for detection of variation in DNA sequence and Gene expression?
- A. Northern Blot
- B. Southern Blot
- C. Western Blot
- D. Microarray

Ans: D.

- 35. Which of the following tests is not used for detection of specific aneuploidy?
- A. FISH
- B. RT-PCR
- C. OF-PCR
- D. Microarray

Ans: D.

- 36. Prenatal Diagnosis of hemophilia is best done by:
- A. PCR
- B. Linkage analysis
- C. Cytometry
- D. Microarray

Ans: A.

- 37. Rothera's test used for detection of
- A. Proteins
- B. Glucose
- C. Fatty Acid
- D. Ketones

Ans: D.

- 38. Which of the following liver enzymes is predominantly mitochondrial?
- A. SGOT (AST)
- B. SGPT (ALT)
- C. GGT

D. 5' Nucleotidase

Ans: A.

PHARMACOLOGY

- 39. (a) Mechanism of action of Theophylline in Bronchial Asthma include all of the following except:
- A. Phosphodiesterase inhibition
- B. Adenosine receptor antagonism
- C. Increased Histone deacteylation
- D. Beta-2 receptor stimulation

Ans: D.

- (b) Mechanism of action of Theophylline in bronchial asthma in:
- A. Phosphodiesterase Inhibition
- B. Mast cell stabilization
- C. Leukotriene Antagonism
- D. Beta-2 agonist

Ans: A.

- 40. Narrow therapeutic index is seen with:
- A. Desipamine
- B. Lithium
- C. Penicillin
- D. Diazepam

Ans: B.

- 41. Which of the following is a 'Protein pump inhibitor'?
- A. Ranitidine
- B. Misoprostol
- C. Omeprazole
- D. Laxatidine

Ans: C.

- 42. Methyldopa is primarily used in:
- A. Parkinsonism
- B. Pregnancy Induced hypertension
- C. Hirsuitism
- D. Refractory hypertension

Ans: B.

43. Fetal Hydantoin Syndrome is cause by

- A. Phenytoin
- B. Alcohol
- C. Tetracycline
- D. Sodium valproate

Ans: A.

- 44. Which of the following drugs should not be used with Rivastigmine in patients with Alzheimer's except:
- A. SSRI
- B. Tricyclic Antidepressant
- C. RIMA
- D. Atypical Antipressants

Ans: B.

- 45. Ethosuxamide is the drug of choice for:
- A. Generalized Tonic clonic seizures
- B. Complex partial seizures
- C. Absence seizures
- D. Myoclonic seizures
- 46. Which of the following about Opioid receptor antagonists is false?
- A. Naloxone can be used to for treatment of opioid induced constipation
- B. Naltrexone may be used for treatment of alcohol dependence
- C. Nalmefine has a longer half life than Naloxone
- D. Naloxone is more potent than

Naltrexone

Ans: D.

- 47. L-Dopa is combined with Carbidopa in the treatment of parkinsonism to:
- A. Decrease the efficacy of levodopa
- B. Inhibit peripheral decarboxylation of levodopa
- C. Increase the dose of levodopa required
- D. inhibit conversion of levodopa to

dopamine in the CNS

Ans: B.

48. All of the following statements about Phenytoin are true, except:

- A. Follows saturation kinetics
- B. Is teratogenic
- C. Is highly protein bound
- D. Stimulates insulin secretion

Ans: D.

- 49. Which of the following teratogenic effects in incorrectly matched
- A. Phenytoin Cleft lip / palate
- B. Zidovudine Skull Defects
- C. Valproate Neural tube effects
- D. Warfarin Nasal bone dysplasia Ans: B.
- 50. All of the following agents are used for prophylaxis of migraine, except
- A. Propanalol
- B. Valproate
- C. Topiramate
- D. Ethosuxamide

Ans: D.

- 51. MAO inhibitors should not be used with
- A Pethidine
- B. Pentazocine
- C. Buprenorphine
- D. Morphine

Ans: A > B.

- 52. Serotonin syndrome may be precipitated by all of the following medications, except:
- A. Chlorpromazine
- B. Pentazocine
- C. Buspirone
- D. Meperidine

Ans: A

- 53. A young male presents with meningococcal meningitis and allergy to penicillin. Which is the most suitable drug:
- A. Chloramphenicol
- B. Meropenem
- C. Ciprofloxacin

D. Teicoplanin

Ans: A.

- 54. All of the following drugs may cause Hirsuitism, except
- A. Danazol
- B. Phenytoin
- C. Norethisterone
- D. Flutamide

Ans: D.

- 55. Most common congenital anomaly associated with lithium
- A. Cardiac Malformations
- B. Neural tube defects
- C. Renal anomaly
- D. Fetal Hydantoi syndrome

Ans: A.

- 56. Which of the following should be monitored in patient receiving linezolid therapy?
- A. Renal function
- B. Liver function
- C. Auditory function
- D. Platelet count

Ans: D.

- 57. All of the following statements about thalidomide are true, except:
- A. It has been re introduced for its activity in ENL.
- B. Developed as antiemetic in pregnancy but withdrawn because of phacomelia
- C. Used for new and relapsed cases of multiple myeloma
- D. Most common side effects are diarrhea and euphoria

Ans: D.

- 58. Pancreatitis occurs with:
- A. Abacavir
- B. Zidovudine
- C. Lamivudine
- D. Didanosine

Ans: D.

59. Which of the following agents is recommended for treatment of

Gastrointestinal Stromal Tumors (GIST)?

- A. Sorafenib
- B. Imatinib
- C. Gefitinib
- D. Erlotinib

Ans: B.

- 60. Amphoterecin B toxicity can be lowered by
- A. Giving it with Glucose
- B. Decreasing the dose
- C. Using Liposomal Delivery systems
- D. Combining with flucytosine

Ans: C > D.

- 61. Which of the following newer drugs has activity on both HER 1 and HER 2 new Receptors?
- A. Erlotinib
- B. Gefitinib
- C. Canertinib
- D. Lapatinib

Ans: D.

- 62. Tyrosine kinase inhibitors are used in the treatment of
- A. Gastrointestinal strimal tumors (GIST)
- B. Acute myeloid leukemia
- C. Neurofibromatosis
- D. Small cell carcinoma lung

Ans: A.

63. Which of the following statements about Mycophenolate Mofetil is not true?

A. Most common adverse effect is

Nephrotoxicity

- B. Used in Transplant rejection
- C. It is a prodrug and converted to

Mycophenolic acid

D. Is not used with Azathioprine

Ans: A.

- 64. Which of the following drugs is recommended for the treatment of Heparin induced thrombocytopenia?
- A. Abciximab
- B. Lepirudin
- C. Warfarin
- D. Alteplase

Ans: B.

- 65. All of the following statements about Trientine are true, except:
- A. More potent than penicillamine and orally absorbed
- B. Alternative to penicillamine in non tolerant
- C. Not given with iron within two hours of ingestion
- D. May cause iron deficiency anemia Ans: A
- 66. Allopurinol is used in the treatment of
- A. Osteoarthritis
- B. Gout
- C. Rheumatoid Arthritis
- D. Ankylosing spondylitis

Ans: B.

- 67. In equivalent concentrations, steroids are more potent in which form:
- A. Gel
- B. Cream
- C. Ointment
- D. Lotion

Ans: C.

PATHOLOGY

- 68. Caspases are involved in:
- A. cell division
- B. necrosis
- C. apoptosis
- D. Inflammation

Ans: C.

- 69. (a) Actions of Bradykinin include all of the following, except:
- A. Vasodilatation
- B. Bronchodilatation
- C. Increased vascular permeability
- D. Pain

Ans: B.

- (b) What is the most important role of Bradykinin in acute inflammation?
- A. Increase in vascular permeability
- B. Vasodilatation
- C. Mediation of pain
- D. Bronchoconstriction

Ans: A.

- 70. Heterozygous sickle cell anemia gives protection against:
- A. G6PD
- B. Malaria
- C. Thalassemia
- D. Dengue fever

Ans: B.

- 71. Burkitt's Lymphoma is associated with:
- A. t (8:14)
- B. t (11:14)
- C. t (15:17)
- D. t (14:18)

Ans: A.

- 72. Translocation t (2:8)(p12:q24) is associated with:
- A. Chronic Myeloid leukemia (CML)
- B. Acute Myeloid Leukemia (LML)
- C. T cell ALL
- D. Burkitt's Lymphoma

Ans: D.

- 73. (a) The characteristic feature of apoptosis on light microscopy is
- A. cellular swelling
- B. nuclear compaction
- C. intact cell membrane
- D. Cytoplasmic eosinophlia

Ans: B.

- (b) All of the following are features of apoptosis, except
- A. Cellular swelling
- B. nuclear compaction
- C. intact cell membrane
- D. Cytoplasmic eosinophlia

Ans: A.

- 74. (a) PNH is associated with deficiency of
- A. DAF
- B. MIRL
- C. GPI Anchored protein
- D. All of the above

Ans: D.

- (b) PNH is associated with deficiency of:
- A. DAF (Decay accelerating factor)
- B. MIRL (Membrane inhibitor of reactive lysis)
- C. GPI Anchored Protein (Glycosyl phosphatidyl inosital anchored proteins)
- D. LFA (Lymphocyte function associated antigen)

Ans: C.

- 75. Plasmacytoid lymphomas may be associated with:
- A. IgG
- B. IgM
- C. IgA
- D. IgE

Ans: B.

- 76. Which of the following have most friable vegetation?
- A. Infective endocarditis
- B. Libman Sack's endocarditis
- C. Rheumatic heart disease
- D. SLE

Ans: A.

77. Characteristic pathological finding in carcinoid heart disease is:

- A. Fibrous endocardial thickening of right ventricle, tricuspid valve & pulmonary valve
- B. Endometrial thickening of tricuspid valve with severe tricuspid stenosis
- C. Collagen rich, elastic deposits in endocardium of right ventricle and pulmonary valve
- D. Calcification of tricuspid and pulmonary valve

Ans: A.

- 78. A female presents with history of progressive breathlessness. Histology shows heterogenous patchy fibrosis with several fibroblastic foci. The most likely diagnosis is:
- A. Cryptogenic organizing pneumonia
- B. Non specific interstitial pneumonia
- C. Usual interstitial pneumonia
- D. Desquamative interstitial pneumonia Ans: C.
- 79. Chromophobe variant of renal cell carcinoma is associated with
- A. VHL gene mutations
- B. Trisomy of 7 and 17 (+7, +17)
- C. 3 p deletions (3p-)
- D. Monosomy of 1 and Y (-1, -Y) Ans: D.
- 80. All of the following condition are associated with granulomatous pathology, except:
- A. Wegner's granulomatosis (WG)
- B. Takayasu Arteritis (TA)
- C. Polyarteritis Nodosa (Classic PAN)
- D. Giant cell arteritis (GCA)

Ans: C.

- 81. Electron microscopy is diagnostic in:
- A. Goodpasture's syndrome
- B. Alport's syndrome
- C. Wegener's syndrome
- D. Chung strauss syndrome

Ans: B.

- 82. Which of the following is the most characteristic ultrastructural feature of paraganglioma on electron microscopy?
- A. Shrunken mitochondria
- B. Large Golgi apparatus
- C. Frequent mitoses
- D. Dense core neuroendocrine granules Ans: D.
- 83. Which of the following is a marker of langerhans cell histiocytosis?

A. CD 1a

B. CD 10

C. CD 30

D. CD56

Ans: A.

- 84. Hypercoagulation in nephritic syndrome is caused by
- A. Loss of Antithrombin III
- B. Decreased fibrinogen
- C. Decreased metabolism of vitamin K
- D. Increase in protein C

Ans: A.

85. Which of the following markers is specific for Gastro intestinal stromal tumors (GIST)?

A. CD 117

B. CD 34

C. CD 23

D. S - 1000

Ans: A.

- 86. Down's syndrome is most commonly caused by:
- A. Maternal nondisjunction
- B. Paternal Nondisjunction
- C. Translocation
- D. Mosaicism

Ans: A.

87. Cystic fibrosis is inherited as an autosomal recessive condition. A normal couple has one daughter affected with the

disease. They are now planning to have another child. What is the cause of her sibling being affected by the disease?

A. 0

B. ½

C. 1/4

D. 3/4

Ans: C.

- 88. Males are more commonly affected than females in:
- A. Autosomal Dominant
- B. Autosomal Recessive
- C. X-linked dominant
- D. X-linked recessive

Ans: D.

MICROBIOLOGY

- 89. Peptide binding site on class I MHC molecules for presenting processed antigen to CD8 T cells is formed by:
- A. Proximal domain to alpha subunits
- B. Distal domain of alpha subunit
- C. Proximal domains of Alpha and Beta subunit
- D. Distal domains of alpha and beta subunit

Ans: B.

- 90. All of the following statements about staphylococcus aureus are true, except:
- A. Most common source of infection is cross infection from infected people
- B. About 30% of general population is healthy nasal carriers
- C. Epidermolysin and TSS toxin are superantigens
- D. Methicillin resistance is chromosomally mediated.

Ans: A.

91. A child presents with sepsis. Bacteria isolated showed beta hemolysis on blood agar, resistance to bacitracin, and a

positive CAMP test. The most probable organism causing infection is:

A. S. pyogenes

B. S. agalacitae

C. Enterococcus

D. S. pneumoniae

Ans: B.

- 92. All of the following statements about EI-Tor Vibrios are true, except:
- A. Humans are the only reservoir
- B. Can survive in ice cold water for 2-4 weeks
- C. Killed boiling for 30 seconds
- D. Enterotoxin can have direct effects on other tissues besides intestinal epithelial cells.

Ans: D.

- 93. Isolation of Chlamydia from tissue specimen can be done by
- A. ELISA (Enzyme linked immune assay)
- B. Yolk sac inoculation
- C. Direct immunofluorescence antibody test (DFA)
- D. Polymerase chain reaction (PCR) Ans: B.
- 94. Varicella Zoster remains latent in:
- A. Trigeminal ganglion
- B. T cells
- C. B cells
- D. Macrophages

Ans: A.

- 95. Most common genital lesion in HIV patient is:
- A. Chlamydia
- B. Herpes
- C. Syphilis
- D. Candida

Ans: B.

96. A diabetic patient present with bloody nasal discharge, orbital swelling and pain. Culture of periorbital pus showed

branching septate hyphae. Which of the following is the most probable organism involved?

- A. Mucor
- B. Candida
- C. Aspergillus
- D. Rhizopus

Ans: C.

- 97. (a) All of the following statements about Penicillin binding proteins (PBP) are true, except:
- A. PBP's are localized on the outer face of cell wall
- B. PBP's are essential for cell wall synthesis
- C. PBP's act as carboxypeptidases and transpeptidases
- D. Alteration in PBP's is the primary bases of resistance in MRSA

Ans: A.

- (b) All of the following statements about Penicillin Resistance are true, except:
- A. Beta lactamase production is the most common mechanism of resistance
- B. Alteration in target PBPs is an important resistance mechanism in Gram negative bacteria
- C. Alteration in permeability / penetration of antibiotic causes resistance only in gram negative bacteria
- D. Beta lactamase production causes resistance in both gram positive and gram negative bacteria

Ans: B.

- 98. Which of the following may cause biliary obstruction?
- A. Ancylostoma
- B. Entrobius
- C. Strongyloides
- D. Clonorchis

Ans: D.

- 99. A young woman complains of recurrent rhinitis, nasal discharge and bilateral nasal blockage since one year. She also had history of allergy and asthma. On examination, multiple polyps with mucosal thickening and impacted secretions are seen in nasal cavities. Biopsy was taken and the material on culture showed many hyphae with dichoyomous branching typically at 45 degree. Which of the following is most likely organism responsible?
- A. Rhizopus
- B. Aspergilus
- C Mucor
- D. Candida

Ans: B.

FORENSIC

- 100. Primary impact injuries are commonly seen on:
- A. Chest
- B. Abdomen
- C. Legs
- D. Head

Ans: C.

- 101. A woman died within 5 years of marriage under suspicious circumstances. Her parents complained that her in laws used to frequently demand for dowry. Under which of the following sections can a magistrate authorize autopsy of the case:
- A. Section 174 CrPc
- B. Section 176 CrPc
- C. Section 304 IPC
- D. Section 302 IPC

Ans: B.

102. A factory worker presents with excessive salivation, blue lines on gums, tremors, disturbed personality, insomnia and lose of appetite. The most likely poisoning is:

- A. Mercury
- B. Lead
- C. Arsenic
- D. Phosphorus

Ans: A.

- 103. Which of the following bullets leaves a visible mark, so that a person can see it:
- A. Tandem bullet
- B. Tracer bullet
- C. Dum dum bullet
- D. Incendiary bullet

Ans: B.

- 104. Lightening flash can cause injury by all of the following, except:
- A. Direct effect of electric current
- B. Super Heated air
- C. Expanded and repelled air
- D. Compressed air pushed in front of the current

Ans: D.

- 105. Aconite poisoning causes all except:
- A. Hypersalivation
- B. Tingling and numbness
- C. Increased BP
- D. Chest pain

Ans: C.

- 106. Which of the following drug is used for Narcoanalysis?
- A. Atropine
- B. Phenobarbitone
- C. Scopolamine
- D. Pethidine

Ans: C.

SPM

- 107. Which of the following is associated with emotional valence and is most likely to be influenced by motivation?
- A. Attitude
- B. Belief

- C. Practice
- D. Knowledge

Ans: C.

- 108. ASHA is posted at:
- A. Village level
- B. Primary Health centre
- C. Community health centre
- D Subsentre

Ans: A.

109. Movement across socioeconomic

levels is termed as:

- A. Social Equality
- B. Social upliftment
- C. Social Mobility
- D. Social insurance

Ans: C.

- 110. "JSY" stands for:
- A. Janani Surksha yojana
- B. Jeevan swastha yojana
- C. Jan sewa yojna
- D. Jan suraksha yojna

Ans: A.

- 111. Provision of primary Health care was done by:
- A. Bhore committee
- B. Alma Ata declaration
- C. Shrivastava committee
- D. National Health policy

Ans: B.

- 112. Which of the following best reflects the highest level of community participation?
- A. Planning of intervention by community
- B. Intervention based on assessment of community needs
- C. Provision of resources by community
- d. Community supports and cooperates

with workers

- 113. Which of the following regarding maternal mortality rate (MMR) is not true?
- A. Numerator includes total number of females deaths within 42 days of delivery
- B. Denominator includes still births and abortions
- C. it is expressed as a rate and not ratio
- D. It is expressed per 100

Ans: B.

- 114. Perinatal mortality rate includes:
- A. Still borns and death within 7 days of birth
- B. Neonatal deaths within 30 days of birth
- C, Abortions and death within 7 days of birth
- D. Deaths between 7 and 28 days of birth Ans: A.
- 115. Which of the following is not an essential component of primary health care?
- A. Provision of essential drugs
- B. Cost effectiveness
- C. Immunization against major infectious diseases
- D. Health education

Ans: B.

- 116. Which of the following is the current trend in health care?
- A. Qualitative enquiry
- B. Community Participation
- C. Equitable distribution
- D. Primary health care

Ans: B.

- 117. IMNCI differs from IMCI in all of the following, except:
- A. Malaria and anemia are included
- B. 0-7 days neonates are included
- C. Emphasis on management of sick neonates over sick older children
- D. Treatment is aimed at more than one disease at a time

Ans: D.

- 118. Mass chemoprophylaxis is endemic area is recommended for all of the following, except:
- A. Yaws
- B. Leprosy
- C. Trachoma
- D. Filaria

Ans: B.

- 119. Rural and urban difference in prevalence is seen in all of the following, except:
- A. Lung cancer
- B. Tuberculosis
- C. Mental illness
- D. Chronic Bronchitis

Ans: B.

- 120. All of the following factors contribute to Resurgence of malaria, except:
- A. Drug resistance in host
- B. drug resistance in parasite
- C. Drug resistance in vectors
- D. Antigenic variations in parasite Ans: A.
- 121. A case of acute flaccid paralysis must be observed for how may days for residual weakness:
- A. 30 days
- B. 42 days
- C. 60 days
- D. 90 days

Ans: C.

- 122. India aims to eliminate which of the following diseases by 2015:
- A. Malaria
- B. Tuberculosis
- C. Kala Azar
- D. Filariasis

Ans: D.

- 123. The screening strategy for prevention of blindness from diabetic retinopathy according to the NPCB involves:
- A. Opportunistic screening
- B. High risk screening
- C. Mass screening
- D. Screening by primary care physician Ans: B.
- 124. All of the following statements about Tuberculosis annual rate of infection (ARI) are true, except:
- A. The average estimated ARI for India in 1.7%.
- B. 1% ARI corresponds 75 new cases of smear positive TB/ 100,00 population C. ARI reflects the current trend and effectiveness of control measures
- D. ARI represents the percentage new infections

Ans: B.

- 125. All of the following statements about scrub are true, except:
- A. caused by O. Tsutsugamushi
- B. Mites as reservoirs
- C. Transmitted when adult mites feed on hosts
- D. Tetracycline is the drug of choice Ans: C.
- 126. Which of the following statements about confidence limits / interval is true:
- A. Smaller the confidence level lager will be the confidence interval
- B. Less variable the data, wider will be the confidence interval
- C. Sample size does not affect the confidence interval
- D. 95% confidence interval will cover 2 standard errors around the mean Ans: D.
- 127. A standard 'z-score' is related to:
- A. Binomial distribution
- B. Normal distribution

C. Chi-square test

D. t-test

Ans: B.

128. A new test for diabetes was carried out of the 80 people who were tested positive, it was found that actually 40 had diabetes and out of 9920 people who were tested negative only 9840 did not have the disease actually. The sensitivity of this new test is:

A. 33%

B. 50%

C. 65%

D. 99%

Ans: A.

129. Which of the following is not a Synthetic Pyrethyroid Compound?

A. DDT

B. Permethrin

C. Proparthrin

D. Cypermethrin

Ans: A.

130. The population of a community on the 1st of June was recorded as 1,65,000. Total no. of new cases of Tuberculosis, recorded from 1st January to 31st June were 22. Total registered cases of tuberculosis in the community were recorded as 220. what is the incidence of TB in this community per 10 lakh population?

A. 133

B. 220

C. 13.3

D. 22

- 131. All of the following about 'Red Cross' emblem are true, except:
- A. Size of bars in the cross in equal horizontally and vertically
- B. Can be used by personnel of United Nations Organizations (UNO)

C. Misuse of emblem is punishable offence under Indian Law
D. Was convened in Geneva
Ans: B.

MEDICINE

- 132. A 16 year old young girl present with a history of fatiguability weakness and lethargy. Complete blood picture (CBC) reveals a Heamoglobin of 7.0, MCV of 70, MCH of 20 pg/cell and red cell distribution width (RDW) of 20. The most likely diagnosis is:
- A. Iron deficiency anemia
- B. Thalassemia Minor
- C. Thalassemia Major
- D. Sickle cell trait

Ans: A.

- 133. Which of the following investigations should be done immediately to best confirm a non matched blood transfusion reaction?
- A. Indirect Coomb's test
- B. Direct Coomb's test
- C. Antibody in patient's serum
- D. Antibody in donor serum Ans: B.
- 134. Bence Jones proteinuria may be seen in:
- A. Alpha heavy Chain disease
- B. Gamma heavy chain disease
- C. 'Mu' heavy chain disease
- D. Epsilon heavy chain disease

Ans: C.

- 135. Bence Jones proteins are derived from:
- A. Alpha Globulins
- B. Beta Globulins
- C. Gamma globulins
- D. Delta globulins

Ans: C.

- 137. Which of the following is a major criteria for diagnosis of poycythemia vera?
- A. Presence of JAK-2 mutation
- B. Low Erythropoetin levels
- C. High leucocyte alkaline phosphatase (increase LAP score)
- D. Thrombocytosis

Ans: A.

- 138. All of the following statements about Fanconi's anemia are true, except:
- A. Autosomal dominant inheritance
- B. Hypocellular bone marrow
- C. Congenital Anomalies
- D. Usually normocytic / macrocytic cell morphology

Ans: A

- 139. All of the following statements about third heart sound (S3) are true, except:
- A. Occurs due to rapid filling of the ventricles during atrial systole
- B. Seen in in constrictive pericarditis
- C. Seen in atrial septal defect (ASD)
- D. Seen in Ventricular septal defect (VSD)

- 140. A young asymptomatic female is observed to have a Midsystolic Click on routine examination. Valves are likely to show:
- A. Myxomatous degeneration
- B. Aschoff bodies
- C. Calcific degeneration
- D. Ruptured chordae tendinae Ans: A.
- 141. Beck's Triad is seen in:
- A. Constrictive Pericarditis
- B. Cardiac tamponade
- C. Right ventricular Myocardial infarction (RVMI)
- D. Restrictive cardiomyopathy

Ans: B.

- 142. A patient presents with following parameters pH 7.5, p CO2 30 mmHg, pO2 102 mmhg and HCO3 16 meq/I. Which of the following correctly describes the compensatory mechanisms?
- A. Respiratory alkalosis
- B. Metabolic Alkalosis
- C. Respiratory Acidosis
- D. Metabolic Acidosis

Ans: D.

- 143. A 29 year old anxious lady presents with a history of progressive breathlessness and exercise intolerance since four months. Her FVC is 90% and FEV 1 / FVC is 86%. Oxygen saturation after exercise was observed to drop from 92% to 86%. What is the likely diagnosis?
- A. Primary alveolar hypoventilation
- B. Primary pulmonary hypertension
- C. Anxiety disorder
- D. Interstitial lung disease

Ans: B.

- 144. Accelerated Idioventricular Rhythm (AIVR) is the most common arrhythmia associated with:
- A. Dilated cardiomyopathy
- B. Myocardial Reperfusion
- C. Digitalis intoxication
- D. Myocarditis

Ans: B.

- 145. Streptokinase and urokinase are contraindicated in:
- A. Intracranial malignancy
- B. Pulmonary embolism
- C. A V fistula
- D. Thrombophlebitis

Ans: A.

146. A truck driver presented with history of fever since four weeks, and dry cough. He also gives a history of weight loss of

- about 10 kg. X-ray shows bilateral reticulonodular infiltrates. The most likely diagnosis is:
- A. Tuberculosis
- B. Pneumocystis carinii Pneumonia
- C. Pneumococcal pneumonia
- D. Interstitial lung disease

Ans: B.

- 147. Cavitatory lesions in lung are seen in:
- A. Primary pulmonary tuberculosis
- B. Staphylococcal pneumonia
- C. Preumoconiosis
- D. Interstitial lung disease

Ans: B.

- 148. Pre-renal azotemia is characterized by all of the following except:
- A. Fractional excretion of Na < 1%
- B. Urinary osmolality > 500 mosm/kg
- C. Urinary sodium concentration > 40 meq/l
- D. Reversible with replacement fluids Ans: C.
- 149. A patient is found to be positive for HBs Ag on routine laboratory evaluation. Other serological tests for hepatitis are unremarkable. He is clinically asymptomatic and liver enzymes are within the normal range. Which of the following best describes his diagnosis?
- A. Inactive HBV carrier
- B. Acute Hepatitis B
- C. Chronic Hepatitis B
- D. Active HBV carrier

Ans: A.

150. A male patient is observed to be HBs Ag antigen positive HBe Ag antigen negative and anti-HBe antibody positive. HBV DNA copies are observed to be 100,000/ml while SGOT and SGPT are elevated to 6 times the upper limit of

normal value. What is the likely diagnosis?

A. HBV surface mutant

B. HBV precore mutant

C. Wild HBs Ag

D. Inactive HBV carrier

Ans: B.

- 151. (a) A patient presents with unconjugated hyperbilirubinemia and presence of urobilinogen in urine. Which amongst the following is the least likely diagnosis?
- A. Hemolytic jaundice
- B. Crigler Najjar syndrome
- C. Gilbert's syndrome
- D. Dubin Johnson syndrome

Ans: D.

- (b) A patient presents with unconjugated hyperbilirubinemia and elevated urobilinogen levels in urine. The most diagnosis is:
- A. Hemolytic Jaundice
- B. Crigler Najjar syndrome
- C. Gilbert's Syndrome
- D. Dubin Johnson Syndrome

Ans: A.

- 152. A lady presented with no progressive dysphagia only for solids. Barium study showed proximal esophageal dilatation with distal constriction. The most likely diagnosis is:
- A. Peptic Stricture
- B. Carcinoma esophagus
- C. Achalasia cardia
- D. Lower esophageal ring

Ans: D.

153. A young girl presents with abdominal pain and a recent change in bowel habit, with passage of mucus in stool. There is no associated blood in stool and symptoms are increased with stress. The most likely diagnosis is:

- A. Irritable bowel syndrome
- B. Ulcerative colitis
- C. Crohn's disease
- D. Amebiasis

Ans: A.

- 154. Which of the following statements about lung carcinoma is true:
- A. Squammous cell variant accounts for 70% of all lung cancers
- B. Oat cell variant typically present with cavitation
- C. Oat cell variant is typically associated with hilar adenopathy
- D. Adenocarcinoma variant is typically central in location

Ans: C.

- 155. Plasma urea / creatinine ratio of 20:1 may be seen in:
- A. Rhabdomyolysis
- B. Ureteric calculi
- C. Pre-renal failure
- D. Chronic Glomerulonephritis

Ans: C.

- 156. An elderly patient presents with a prolonged history of weakness and lethargy. On examination he is found to be anemic and stool is positive for occult blood. Which of the following is the investigation of choice?
- A. Colonoscopy
- B. Barium meal
- C. Barium enema
- D. CT abdomen

- 157. Which of the following statements about Wilson's disease is true:
- A. Low serum ceruloplasmin and low urinary copper
- B. Low serum ceruloplasmin and high urinary copper
- C. High serum ceruloplasmin and low urinary copper

D. High Serum ceruloplasmin and high urinary copper

Ans: B.

158. Gout is a disorder of:

A. Purine metabolism

B. Pyrimidine metabolism

C. Ketone metabolism

D. Protein metabolism

Ans: A.

159. Which of the following is recommended in a woman with antiphospholipid antibodies and history of prior abortions / still birth?

A. Aspirin only

B. Aspirin + low molecular weight heparin

C. Aspirin + Low molecular weight heparin + prednisolone

D. No treatment

Ans: B.

160. All of the following may be associated with Thymoma, except:

A. SIADH

B. Myaesthenia gravis

C. Hypogammaglobulinemia

D. Cushing's syndrome

Ans: A.

161. Plasmapharesis is used in all of the following except:

A. Myaesthenic crisis

B. Cholingergic crisis

C. Gullian barre syndrome

D. Polymyositis

Ans: B.

162. All of the following statements about primary Gout Arthritis are true, except: A. 90% of cases are caused by over production of uric acid

B. Uric acid levels may be normal at the time of an acute attack

C. Men are more commonly affected than women (Male > Females)

D. Definitive diagnosis requires aspiration of synovial fluid

Ans: A.

163. Antiphospholipid Antibody (APLA) syndrome is associated with all of the following except:

A. Bleeding disorders

B. Thrombotic disorders

C. Coagulation disorders

D. Recurrent fetal loss

Ans: A.

164. All of the following statements about Antiphospholipid antibody syndrome (APLAb) are true except:

A. Single titre anticardiolipin is diagnostic

B. Commonly presents with recurrent fetal loss

C. May cause pulmonary hypertension

D. Warfarin is given as treatment

Ans: A.

165. Low calcium and high phosphate is seen in:

A. Hyperparathyroidism

B. Hypoparathyroidism

C. Hyperthyroidism

D. Hypothyroidism

Ans: A.

166. All of the following statements about Pseudohypoparathyroidism are true, except:

A. Decrease serum PTH

B. Decrease serum calcium

C. Increase serum phosphate

D. Albreight's hereditary osteodystrophy Ans: A.

167. A patient presents with symptoms of Hypoglycemia. Investigations reveal decreased blood glucose and increased insulin levels. C-peptide assay is done

which shows normal level of C-peptide.

The most likely diagnosis is:

- A. Insulinoma
- B. Accidental sulfonylurea ingestion
- C. Accidental exogenous insulin administration
- D. Accidental metformin ingestion Ans: C.
- 168. Which of the following is associated with peripheral artery disease, coronary heart disease and stroke?
- A. Insulin deficiency
- B. Hyperstrogenemia
- C. Hypothyroidism
- D. Hyperprogesteronemia

Ans: A.

- 169. All of the following statements about hyponatremia are true, except:
- A. Pseudohyponatremia is associated with low plasma osmolality
- B. Hyponatremia associated with hyperglycemia has high plasma osmolality
- C. Hyponatremia associated with SIADH is normovolemic
- D. NSAIDs incrase the potency of vasopressin

Ans: A.

- 170. A patient presents with ataxia, urinary incontinence and dementia. The likely diagnosis is:
- A. Alzheimer's disease
- B. Parkinson's disease
- C. Steel richardson syndrome
- D. Normal pressure hydrocephalus Ans: D.
- 171. A patient known to have mitral stenosis and atrial fibrillation, presents with acute onset of weakness in the left upper limb which recovered completely in two weeks. The most likely diagnosis is:

 A. Transient ischemic attack

- B. Ischemic stroke
- C. Hemorrhagic stroke
- D. Vasculitis

Ans: B.

- 172. A 25 year old person presents with acute onset of fever and focal seizures. MRI scan shows hyperintensity in the temporal lobe and frontal lobe with enhancement. The most likely diagnosis is:
- A. Meningococcal meningitis
- B. Herpes simplex encephalitis
- C. Japanese encephalitis
- D.----

Ans: B.

- 173. IN a patient with head injury damage in the brain is aggravated by
- A. Hyperglycemia
- B. Hypothermia
- C. Hypocapnia
- D. Serum osmolality

Ans: A > C.

- 174. (a) All of the following are associated with hypergonadotrophic hypogonadism in males, except:
- A. Viral orchitis
- B. Klinefelter's syndrome
- C. Kallman's syndrome
- D. Noonan syndrome

Ans: C.

- (b) Which of the following is the most common cause of hypogonadotrophic hypogonadism in males?
- A. Viral orchitis
- B. Klinefelter's syndrome
- C. Kallman's syndrome
- D. Noonan syndrome

Ans: B.

175. Which of the following represents the site of the lesion in Motor Neuron disease?

- A. Anterior Horn cells
- B. Peripheral nerve
- C. Spinothalamic tract
- D. Spinocerebellar tract

Ans: A.

- 176. All of the following are true about Guillain Barre Syndrome (GBS), except:
- A. Ascending paralysis
- B. Flaccid paralysis
- C. Sensory level
- D. Albumino-Cytological dissociation Ans: C.
- 177. Kayer Fleischer rings (KF rings) are seen in:
- A. Pterygium
- B. Hematochromatosis
- C. Wilson's disease
- D. Menke's kinked hair syndrome Ans: C.

SURGERY

- 178. Lord's placation is done for:
- A. Inguinal hernia
- B. Testicular cancer
- C. Hydrocele
- D. Testicular varices

Ans: C.

- 179. A 50 year old female is admitted with abdominal pain and anuria. Radiological studies revealed bilateral impacted ureteric stones with hydronephrosis. Urine analysis showed RBCs with pus cells in urine. Serum creatinine level was 16 mg/dl and urea level was 200 mmol/l which of the following should be the immediate treatment?
- A. Hemodialysis
- B. 'J' stent drainage
- C. Lithotripsy
- D. Ureteroscopic removal of stones

Ans: B.

- 179. What complication should be one except when PCNL is done through 11th intercostals space?
- A. Hydrothorax
- B. Hematuria
- C. Damage to colon
- D. Ramnants fragments

Ans: A.

- 180. Which of the following stones is hard to break by ESWL?
- A. Calcium oxalate monohydrate
- B. Calcium oxalate dehydrate
- C. Uric acid
- D. Struvite

Ans: A.

- 181. Which of the following is the most common renal vascular anomaly?
- A. Supernumerary renal arteries
- B. Supernumerary renal veins
- C. Double renal arteries
- D. Double renal veins

Ans: A.

- 182. First autologous renal transplantation was done by:
- A. Hardy
- B. Kavosis
- C. Higgins
- D. Studor

Ans: A.

- 183. Best time for surgery of undescended testis is:
- A. Just after birth
- B. 6 months of age
- C. 12 months of age
- D. 21 months of age

Ans: C.

184. The Grayhack shunt is established between

- A. Corpora cavernoso and corporo spongiosa
- B. Corpora cavernosa and saphenous vein
- C. Corpora cavernosa and dorsal vein
- D. Corpora cavernosa and glands Ans: B.
- 185. Most common site of urethral carcinoma in men is:
- A. Bulbomembranous urethra
- B. Penile urethra
- C. Prostatic urethra
- D. Fossa Navicularis

Ans: A.

- 186. An adult presented with hemetemesis and upper abdominal pain. Endoscopy revealed a growth at the pyloric antrum of the stomach. Ct scan showed growth involving the pyloric antrum without infiltration or invasion into surrounding structures and no evidence of distant metastasis. At laparotomy neoplastic growth was observed to involve the posterior wall of stomach and the pancreas extending 6 cm up to tail of pancreas. What will be the most appropriate surgical management?
- A. Closure of the abdomen
- B. Antrectomy and vagotomy
- C. Partial gastrectomy + distal pancreatectomy
- D. Partial gastrectomy + distal pancreatectomy + splenectomy Ans: C.
- 187. All of the following about Gastrointestinal carcinoid tumors are tumors are true, except:
- A. Small intestine and appendix account for almost 60% of all gastrointestinal carcinoid
- B. Rectum is pared
- C. 5 year survival for carcinoid tumors is >60%

- D. Appendical carcinoids are more common in females than males Ans: B.
- 188. Treatment of choice for annular pancreas is:
- A. Division of pancreas
- B. Duodenoduodenostomy
- C. Duofenojejunostomy
- D. Roux-en-Y loop

Ans: C.

- 189. A lady presented with recurrent attacks of giddiness and abdominal pain since three months. Endoscopy was normal. Her fasting blood glucose was 40 mg % and insulin levels were elevated. CT abdomen showed a well defined 8 mm enhancing lesion in the head of pancreas, with no other abnormal findings. What should be the treatment plan for this patient?
- A. Whipple's operation
- B. Enucleation
- C. Enucleation with radiotherapy
- D. Administration of streptozotocin Ans: B.
- 190. A young male patient presents with complete rectal prolapse. The surgery of choice is:
- A. Abdominal rectopexy
- B. Delerome's procedure
- C. Anterior resection
- D. Goodsall's procedure

Ans: A.

- 191. According to the Bismuth / Strasberg classification 'cystic blow out' is classified is:
- A. Type A
- B. Type B
- C. Type C.
- D. Type D.

- 192. In orthotropic liver transplantation, which is the best way to get bile drainage in donor liver?
- A. Donor bile duct with recipient bile duct or Roux en Y choledochojejunostomy
- B. Donor bile duct with duodenum of recipient
- C. Donor bile duct with jejunum of receipt
- D. External drainage for few days followed by choledochojejunostomy Ans: A.
- 193. Most common cysts of the spleen are:
- A. Hydatid Cyst
- B. Dermatoid cyst
- C. Pseudocyst
- D. Lymphangioma

Ans: A.

- 194. All of the following are primary restrictive operations for morbid obesity, except:
- A. Vertical band gastroplasty
- B. Switch duodenal operations
- C. Roux en Y operation
- D. Laparoscopic adjustable gastric banding

Ans: B.

- 195. Trauma and injury severity score (TRISSI includes
- A. GCS + BP + RR
- B. RTS + ISS + Age
- C. RTS + ISS + GCS
- D. RTS + GCS + BP

Ans: B.

196. (a) A 27 year old patient presented with left sided abdominal pain to the emergency room; 6 hours after an RTA. He was hemodynamically stable and FAST positive. Contrast enhanced CT (CECT) scan showed grade III splenic laceration. What will be the most appropriate treatment?

- A. Splenectomy
- B. Splenorrhaphy
- C. Splenic artery embolization
- D. Conservative management Ans: D.
- (b) A 27 year old patient presented with left sided abdominal pain to the emergency room; 6 hours after an RTA. He was hemodynamically stable and FAST positive. A CECT scan shows a contrast blush along with a grade III laceration. What will be the most appropriate management?
- A. Splenectomy
- B. Splenorrhaphy
- C. Splenic artery embolization
- D. Conservative management Ans: C
- 197. A lady presented in the emergency department with a stab injury to the left side of the abdomen. She was hemodynamically stable and a contrast enhanced CT scan revealed a laceration in spleen. Laparoscopy was planned however the patient's pO2 suddenly dropped as soon as the pneumoperitoneum was created. What is the most likely cause?
- A. Gaseous embolism through splenic vessels
- B. Injury to the left lobe to the diaphragm
- C. Inferior vena cava compression
- D. Injury to colon

- 198. A patient presents with fever for 3 weeks. On examination he is observed to have splenomegaly. Ultrasonography reveals a hypoechoic shadow in spleen nar the hilum. Gram negative bacilli aare isolated on blood culture. Which of the following is the most likely causative organism?
- A. Cytomegalovirus

- B. Toxoplasmosis
- C. Salmonella
- D. Lymphoma virus

Ans: C.

- 199. A patient with ITP has a platelet count of 50,000 and is being planned for splenectomy. What is the best time for platelet infusion in this patient?
- A. 2 hours before surgery
- B. At the time of skin incision
- C. After ligating the splenic artery
- D. Immediately after removal of spleen Ans: C.
- 200. Most common cause of abdominal Aortic aneurysm is:
- A. Atherosclerosis
- B Trauma
- C. Syphilis
- D. Vasculitis

Ans: A.

- 201. Which of the following grading methods is used to evaluate the prognosis / outcome after subarachnoid hemorrhage?
- A. Glasgow coma scale
- B. Hess and hunt scale
- C. Glasgow Blatchford bleeding score
- D. Intracerebral hemorrhage score Ans: B.

PEDIATRICS

- 202. Health status of a child under 5 years of age will be adversely affected by all of the following, except:
- A. Malnutrition
- B. Low birth weight
- C. Maternal Hb of 11 gm%
- D. Infections

Ans: C.

- 203. A seven year old asymptomatic girl is found to have persistant hypertension. There is no significant history and urine examination is normal. Which of the following is the most likely cause?
- A. Essential hypertension
- B. Renal parenchymal disease
- C. Polycystic kidney disease
- D. Coarctation of aorta

Ans: B.

- 204. A child presented with intermittent episodes of left sided flank pain. Ultrasonography reveals a large hydronephrosis with dilated renal pelvis and cortical thinning with a normal ureter. Kidney differential function was observed to be 19% which of the following is the bet management:
- A. Nephrectomy
- B. Pyeloplasty
- C. External drainage
- D. Endopylostomy

Ans: B.

- 205. A neonate presented with fever, lethargy, abdominal distension, vomiting and constipation. Clinically he was diagnosed as volvulus neonatarum with suspected perforation. Best investigation would be:
- A. Plain X-ray
- B. Barium enema
- C. Upper GI endoscopy
- D. Barium meal follow through Ans: A.
- 206. A ten year old boy presents to the pediatric emergency unit with seizures. Blood pressure in the upper extremity measured as 200/140 mm Hg. Femoral pulses were not palpable. The most likely diagnosis amongst the following is:
- A. Takayasu aortoarteritis
- B. Renal parenchymal disease
- C. Grandmal seizures

D. Coarctation of Aorta Ans: D

207. A child presents with hepatomegaly and hypoglycemia. There is no improvement in blood sugar even after administration of epinephrine. What is the likely diagnosis?

A. Von Girke's disease

B. Anderson's disease

C. Pompe's disease

D. Mc Ardle's disease

Ans: A.

208. All of the following factors are associated with a substantially greater risk of developing epilepsy after febrile seizures, except:

A. Complex febrile seizures

B. Early age of onset

C. Development abnormalities

D. Positive family history of epilepsy

Ans: B or None

209. A child presents with short episodes of vacant stare several times a day. The vacant episode begins abruptly and the child remains unresponsive during the episode. There is no associated history of aura or postictal confusion and the child is otherwise normal. The likely diagnosis is:

A. Grandmal seizures

B. Absence seizures

C. Complex partial seizures

D. Day dreaming

Ans: B.

210. Which of the following is the most common cause of meningoencephalitis in children?

A. Mumps

B. Arbovirus

C. HSV

D. Enterovirus

Ans: D.

211. Which of the following agents is most commonly associated with recurrent meningitis due to CSF leaks?

A. Meningococci

B. Pneumococci

C. Hemophilus influenza

D. E. Coli

Ans: B.

212. A two year old child with a long history of purulent nasal discharge & fever now presents with conjunction congestion and edema. His fever is 102 / 103 F and WBC count 12,000. The culture of eye discharge was negative. X-rays show opacification of ethmoid sinus. Which of the following should be next step in evaluating this patient?

A. CT scan

B. Urine culture

C. Blood culture

D. Repeat culture of eye discharge Ans: A.

213. A boy presented with weakness in lower limbs, calf hypertrophy, positive Gower's sign and an elevated CPK value of 10,000. The most likely diagnosis is:

A. Duchenne muscular dystrophy

B. Spinal muscular atrophy

C. Myotonia congenita

D. Myotonic dystrophy

Ans: A.

214. Primary metabolic bone disorder in scurvy is:

A. Decreased mineralization

B. Decreased osteoid matrix formation

C. Increased bone resorption

D. Decreased bone mass with normal mineralization and osteoid formation Ans: B.

215. Which of the following drugs is not used in Juvenile Myoclonic epilepsy (JME)?

- A. Topiramate
- B. Zonisamide
- C. Carbamezapine
- D. Valproate

Ans: C.

- 216. A child presents to the clinic with history of seizures and mental retardation. Clinical examination reveals multiple hypopigmentated macules. What is the likely diagnosis?
- A. Tuberous sclerosis
- B. Neurofibromatosis
- C. Sturge weber syndrome
- D. Linear epidermal nevus syndrome Ans: A.

OBSTETRICS & GYNAECOLOGY

- 217. Which of the following condition present with absence of both Mullerian and Wolffian duct structures?
- A. Antimullerian hormone deficiency
- B. Androgen insensitivity syndrome
- C. FSH receptor defect
- D. Ovotesticular syndrome

Ans: B.

- 218. A lady presented with secondary amenorrhea 6 months after having an abortion. Her FSH levels were measured as 6 mIU/ml what is the most probable diagnosis:
- A. Pituitary failure
- B. Ovarian failure
- C. Fresh pregnancy
- D. Uterine synechiae

Ans: D.

- 219. Which of the following methods for assessment of female fertility during a menstrual cycle can best predict the timing of ovulation?
- A. Basal body temperature (BBT)
- B. Fern test

- C. Spinnbarkeit phenomenon
- D. Hormonal study

Ans: D.

- 220. (a) Primary Amenorrhea with absent uterus, normal breasts and scant pubic hair is seen in:
- A. Mayer Rokitanski Kuster Hauser syndrome
- B. Turner's syndrome
- C. Androgen insensitivity syndrome
- D. Noonan syndrome

Ans: C.

- (b) Primary amenorrhea with normal ovaries normal external genitalia and normal breasts is seen in:
- A. Mayer Rokitanski Kuster Hauser syndrome
- B. Turner's syndrome
- C. Androgen insensitivity syndrome
- D. Noonan syndrome

Ans: A.

221. Which of the following agents is most commonly associated with carcinoma cervix?

A. HPV 16

B. HPV 18

C. HPV 33

D. HPV 35

Ans: A.

- 222. (a) A 52 year old lady presents with constant leakage of urine and dysuria two weeks after a complicated total abdominal hysterectomy. A diagnosis of Vesicovaginal fistula is suspected. The most important test for the diagnosis is:
- A. Triple swab test
- B. Urine culture
- C. Cystoscopy
- D. IVP

- (b) A 52 year lady with a vesocovaginal fistula after abdominal hysterectomy is not responding to conservative management. Most useful / important next investigation is:
- A. Triple swab test
- B. Urine culture
- C. Cystoscopy
- D. IVP

Ans: C.

- 223. Which of the following statements about partial mole is false:
- A. Usually associated with triploidy
- B. Rarely causes persistant gestational trophoblastic neoplasia
- C. Usually present as Missed abortions
- D. Can be reliably diagnosed by USG in early gestation

Ans: D.

- 224. (a) Conversation of a complete hydaliform mole into invasive mole is indicated by all of the following except:
- A. Plateau HCG
- B. Enlarged uterine size
- C. Persistance of Theca-lutein cysts
- D. Suburtheral nodule

Ans: D

- (b) Conversation of a complete hydatiform mole into choriocarcinoma is indicated by all, except:
- A. Plateau HCG
- B. Enlarged uterine size
- C. Persistance of Theca-lutein cysts
- D. Suburtheral nodule

Ans: None > D

- 225. A 40 year old woman presents with abnormal cervical cytology on PAP smear suggestive of CIN III (HSIL). The nest, best step in management is:
- A. Hysterectomy
- B. Colposcopy and LEEP
- C. Coploscopy and Cryotherapy

D. Conization

Ans: B

- 226. Sentinel lymph biopsy is most useful for which of the following gynecological malignancies:
- A. Carcinoma endometrium
- B. Carcinoma cervix
- C. Carcinoma vulva
- D. Carcinoma vagina

Ans: C.

- 227. All of the following are associated with polycystic ovarian syndrome, except:
- A. Ovarian carcinoma
- B. Endometrial carcinoma
- C. Insulin resistant
- D. Osteoporosis

Ans: D.

- 228. Which of the following is the most specific marker for neural tube defects?
- A. Actylcholinesterase
- B. Pseudocholinesterase
- C. Alpha feto protein (AFP)
- D. Human chorionic Gonadotrophin (HCG)

Ans: A.

- 229. AFP is raised in:
- A. Teratoma
- B. Yolk sac tumor
- C. Choriocarcinoma
- D. Dysgerminoma

Ans: B.

- 230. Weight gain in pregnancy depends on all of the following factors, except:
- A. Socioeconomic status
- B. Prepregnancy weight
- C. Smocking
- D. Ethinicity

Ans: C.

231. Which of the following statements about 'multiple pregnancies' is true?

- A. Fetuses of same gender excludes dichorionicity
- B. Twin peak sign is seen in dichorionicity
- C. Thick separating membrane is a feature of monochorionic twins
- D. Chorionicity can be reliably detected only after 16 weeks of gestation

 Ans: B
- 232. Treatment of choice for intrahepatic cholestasis in pregnancy is:
- A. Cholestyramine
- B. Ursodiol (Ursodeoxycholic acid)
- C. Corticosteroids (Dexamethasone)
- D. Antithistaminics

Ans: B.

- 233. All of the following are cardiac contraindications to pregnancy, except:
- A. Eisenmenger's syndrome
- B. Pulmonary hypertension
- C. Coarctation of aorta
- D. WPW syndrome

Ans: D.

- 234. (a) The drug of choice to treat Chlamydia infection in pregnancy is:
- A. Tetracycline
- B. Doxycycline
- C. Erythromycin
- D. Azithromycin

Ans: D.

- (b) The drug of choice to treat Chlamydia infection in pregnancy is:
- A. Tetracycline
- B. Doxycycline
- C. Erythromycin
- D. Penicillin

Ans: C.

- 235. Which of the following conditions is associated with polyhydramnios?
- A. Posterior urethral valves
- B. Cleft palate

- C. Congenital Diaphragmatic hernia
- D. Bladder extrophy

Ans: B.

- 236. Increased nuchal translucency at 14 weeks gestation is seen in:
- A. Turner's syndrome
- B. Down's syndrome
- C. Hydrocephalus
- D. Skeletal dysplasia

Ans: B.

- 237. Non immune hydrops fetalis is caused by:
- A CMV
- B. Parvovirus
- C. HSV
- D. HIV

Ans: B

- 238. A lady presented with features of threatened abortion at 32 weeks of pregnancy. Which of the following statements with regard to antibiotic usage is not correct?
- A. Antibiotic prophylaxis even with unruptured membranes
- B. Metronidazole if asymptomatic but significant bacterial vaginosis
- C. Antibiotics if asymptomatic but significant bacteremia
- D. Antibiotics for preterm premature rupture of membranes

Ans: A.

- 239. A woman presents with leakage of fluid per vaginum and meconium stained liquor at 34 weeks of gestation. The most likely organism causing infection would be:
- A. Listeria monocytogenes
- B. Toxoplasmosis
- C. CMV
- D. Herpes

- 240. (a) Which of the following interventions is not recommended in active management of third stage of labour?
- A. Administration of uterotonic within 1 minutes of delivery
- B. Immediate clamping, cutting and ligation of cord
- C. Gentle massage of uterus
- D. Controlled cord traction

Ans: B.

- (b) Active management of third stage of labor includes all of the following except:
- A. Oxytocin injection
- B. Ergometrine injection
- C. Controlled cord traction
- D. Gentle massage of uterus

Ans: None

- 241. All of the following maneuvers are used in shoulder dystocia, except:
- A. Woods corkscrew maneuver
- B. Mc Roberts Maneuver
- C. Suprapubic pressure
- D. Mauriceau Smellie veit maneuver Ans: D
- 242. All of the following interventions are recommended t prevent mother to child transmission of HIV, except:
- A. Avoid ergometrine in third stage of labour
- B. Highly active antiretroviral therapy (HAART)
- C. Elective Caesarian section
- D. Intrapartum Zidovudine

Ans: A.

OPHTHALMOLOGY

243. A PERSON WITH PROLONGED usage of control lenses presented with irritation of left eye. After examination a diagnosis of keratitis was made and

corneal scrapings revealed growth of pseudomonas aeroginosa. The bacteria were observed to be multidrug resistant. Which of the following best explains the mechanism to antimicrobial resistance in these isolated pseudomonas aeroginosa strains?

A. Ability to transfer resistance genes from adjacent commensal flora

- B. Improper contact lens hygiene
- C. Frequent and injudicious use of topical antibiotics
- D. Ability to pseudomonas to produce biofilms

Ans: D.

- 244. Endophthalmitis involves inflammation of all of the following, except:
- A. Sclera
- B. Uvea
- C. Retina
- D. Vitreous

Ans: A.

- 245. Which of the following is the least common corneal dystrophy?
- A. Macular dystrophy
- B. Lattice type I
- C. Lattice III
- D. Granular corneal dystrophy

Ans: A.

- 246. Cherry red spot is seen in all except
- A. Niemann pick disease
- B. GM1 gangliosidosis
- C. Tav sach's disease
- D. Gaucher's disease

Ans: None

- 247. Relative afferent papillary defect (RAPD) is characteristically seen in damage to:
- A. Optic nerve
- B. Optic tract
- C. Lateral geniculate body

D. Occulomotor nerve

Ans: A.

248. A patient with ptosis presents with retraction of the ptotic eye lid on chewing. This represents:

- A. Marcus gum jaw winking syndrome
- B. Third nerve misdirection syndrome
- C. Abducent palsy
- D. Occulomotor palsy

Ans: A.

- 249. Which of the following statements regarding corneal transplantation is true?
- A. Whole eye needs to be preserved in tissue culture
- B. Donor not accepted if age > 60 years
- C. Specular microscopy analysis is used to assess endothelial cell count
- D. HLA matching is mandatory Ans: C.

250. Arden Index is related to

A. ERG (Electroretinogram)

B. EOG (Electrooculogram)

C. VER (Visual Evoked response)

D. Perimetry

Ans: B.

- 251. A patient with known mutation in the 'Rb gene' is 'disease free' from retinoblastoma. The patient is at highest risk of developing which of the following malignancies:
- A. Renal cell carcinoma
- B. Osteosarcoma
- C. Pinealoblastma
- D. Chondrosarcoma

Ans: B.

ENT

252. Vestibular Schwannoma arises most frequently from:

A. Superior vestibular nerve

B. Inferior vestibular nerve

C. Cochlear nerve

D. Facial nerve

Ans: A > B

253. Otoacoustic emissions arise from:

A. inner hair cells

B. outer hair cells

C. organ of corti

D. Both outer & inner hair cells

Ans: B.

254. All of the following statements about sodium in otosclerosis are true, except:

A. Acts by inhibiting proteolytic enzymes in cochlea

B. Acts by inhibiting osteoblastic activity

C. In contraindicated in chronic nephritis

D. In indicated in patients with a positive schwartze sign

Ans: B.

255. All of the following statements about CSF leak are true, except:

A. Most common site of CSF leak is fovea ethmoidalis

B. Beta is transferring estimation is highly specific for diagnosis of

C. Fluorescin Dye can be used intratheclly for diagnosis of site of leak

D. MRI (Gladilonium chanced) T1 images are best for diagnosis of site of leak Ans: D.

256. All of the following statements about Nasopharyngeal carcinoma are true, except:

A. Bimodal age distribution

B. Nasopharyngectomy with radical neck dissection is the treatment of choice

C. IgA antibody to EBV is observed

D. Squammous cell carcinoma is the most common histological subtype

Ans: B.

257. All of the following are extrinsic laryngeal membranes / ligaments, except:

A. Hyoepiglottic

B. Cricothyroid

C. Cricotracheal

D. Thyrohyoid

Ans: B.

- 258. Which of the following structure is not seen on bronchoscopy?
- A. Trachea
- B. Vocal cords
- C. Subcarinal lymph nodes
- D. First segmental division of bronchi Ans: C.
- 259. A child presents with stridor, barking cough and difficulty in breathing since 2-3 days. He has fever and elevated leukocyte count. All of the following statements about his condition are true, except:
- A. Subglottis stenosis and hypopharyngeal dilatation may be seen on X-rays
- B. Boys are more commonly affected than girls
- C. Symptoms are predominantly caused by involvement of the subglottis
- D. Antibiotics from the mainstay of treatment

Ans: D.

- 260. Drug of choice in Laryngeal stenosis is:
- A. Cyclophosphamide
- B. Doxorubicin
- C. Adriamycin
- D. Mitomycin C

Ans: D.

- 261. Which of the following Lasers is most commonly used in Laryngeal surgery?
- A. CO2 laser
- B. Nd YAG laser
- C. Argon laser
- D. KTP laser

Ans: A.

ORTHOPEDICS:

- 262. Which of the following statements about 'Menisci' is not true?
- A. Medial meniscus is more mobile than lateral
- B. Lateral meniscus covers more tibial articular surface than lateral
- C. Medial meniscus is more commonly injured than lateral
- D. Menisci are predominantly made up of type I collagen

Ans: A.

- 263. Which of the following statements about changes in atricular cartilage with aging is nit true?
- A. Total proteoglycan content is decreased
- B. Synthesis of proteogycans is decreased
- C. Enzymatic degradation of proteoglycans is increased
- D. Total water content of cartilage is decreased

Ans: C.

- 264. Metal on metal articulation should be avoided in:
- A. Osteonecrosis
- B. Young female
- C. Inflammatory arthritis
- D. Revision surgery

Ans: B.

- 265. A patient developed breathlessness and chest pain, on second postoperative day after a total hip replacement. Echocardiography showed right ventricular dilatation and tricuspid regurgitation. What is the most likely diagnosis?
- A. Acute MI
- B. Pulmonary embolism
- C. Hypotensive shock

D. Cardiac tamponade

Ans: B.

266. The characteristic triad of Klippel – Feil syndrome includes all of the following, except:

A. Short neck

B. Low hair line

C. Limited neck movements

D. Elevated scapula

Ans: D.

267. Progression of congenital scoliosis is least likely in which of the following vertebra anomalies:

A. Fully segmented hemivertebra

B. Wedge vertebra

C. Block vertebra

D. Unilateral unsegmented bar with hemivertebra

Ans: C.

268. A patient involved in a road traffic accident presents with quadriparesis, sphincter disturbance, sensory level up to the upper border of sternum and a respiratory rate of 35/minutes. The likely level of lesion is:

A. C1-C2

B. C4-C5

C. T1-T2

D. T3-T4

Ans: B.

269. All of the following statements about synovial cell sarcoma, are true, except:

A. Originate from synovial lining

B. Occur more often at extra articular sites

C. Usually seen in patients less than 50 year of age

D. Knee and foot are common sites involved

Ans: A.

270. Lift off test is done to assess the function of:

A. Supraspinatus

B. Infraspinatus

C. Teres Minor

D. Subscapularis

Ans: D.

271. Median nerve lesion at the wrist causes all of the following, except:

A. Thenar atrophy

B. Weakness of adductor pollicis

C. Weakness of 1st and 2nd lumbricals

D. Weakness of flexor pollicis brevis Ans: B.

272. Hyperglycemia is associated with:

A, Multiple myeloma

B. Ewing's sarcoma

C. Osteosarcoma

D. Chondrosarcoma

Ans: None

273. Brown Tumor is seen in:

A. Hypothyroidism

B. Hyperthyroidism

C. Hypoparathyroidism

D. Hyperparathyroidism

Ans: D.

SKIN:

274. A 17 year old girl with Acne has been taking a drug for the last two years. She now presents with blue black pigmentation of nails. The likely medication causing the above pigmentation is:

A. Tetracycline

B. Minocycline

C. Doxycycline

D. Azithromycin

Ans: B.

275. Treatment of erythematous skin rash with multiple pus lakes in a pregnant woman is:

- A. Corticosteroids
- **B** Retinoids
- C. Methotrexate
- D. Psoralen with PUVA

Ans: A.

- 276. Which of the following stains is used study fungal morphology in tissue sections?
- A. PAS
- B. Von-kossa
- C. Alizarin red
- D. Masson's Trichrome

Ans: A.

- 277. A young lady presents with white lacy lesions in oral cavity and her proximal nail fold has extended onto the nail bed. What is the likely diagnosis?
- A. Psoriasis
- B. Geographic tongue
- C. Lichen planus
- D. Candidiasis

Ans: C.

- 278. An otherwise healthy male presents with a creamy curd like white patch on the tongue. The probable diagnosis is:
- A. Candidiasis
- B. Histoplasmosis
- C. Lichen planus
- D. Aspergillosis

Ans: A.

RADIOLOGY

- 279. Walls of the CT scanner room are coated with:
- A. Lead
- B. Glass
- C. Tungsten
- D. Iron
- 280. The major difference between X-rays and light is:

- A. energy
- B. Mass
- C. Speed
- D. Type of ware

Ans: A.

- 281. Which of the following best estimated the amount of radiation delivered to an organ in the radiation field?
- A. Absorbed dose
- B. Equivalent dose
- C. Effective dose
- D. Exposure dose

Ans: A.

- 282. Which of the following statements about "Stochastic effects" of radiation is true?
- A. Severity of effect is a function of dose
- B. Probability of effect is a function of dose
- C. It has a threshold
- D. Erythema and cataract are common examples

Ans: B.

- 283. 'Egg on side' Appearance is seen in:
- A. Tricuspid atresia
- B. Tetralogy of fallot
- C. Total anomalous pulmonary venous connection (TAPVC)
- D. Transposition of great arteries

Ans: D.

- 284. Which of the following is the most ionizing radiation?
- A. Alpha
- B. Beta
- C. X ravs
- C. Gamma

Ans: A.

285. Which of the following statements best describes 'Background radiation'/

- A. Radiation in the background of nuclear reactors
- B. Radiation in the background during radiological investigations
- C. Radiation present constantly from natural sources
- D. Radiation from nuclear fall out Ans: C.
- 286. All of the following statements about CT scan features of adrenal adenoma are true, except:
- A. Calcification is rare
- B. Low attenuation
- C. Early enhancement with slow wash out of contrast
- D. Regular margins

Ans: C.

- 287. A patient presents with acute renal failure and anuria. The USG is normal. Which of the following investigation will give best information regarding renal function?
- A. intravenous pyelogram
- B. retrograde pyelography
- C. Antegrade pyelography
- D, DTPA scan

Ans: D

- 288. A dense renogram is obtained by
- A. Dehydrating the patient
- B. Increasing the dose of constrast media
- C. Rapid (Bolus) injection of dye
- D. Using non ionic media

Ans: C.

PSYCHIATRY

289. A 30 year old man since 2 months suspects that his wife us having an affair with his boss. He thinks his friend is also involved from abroad and is providing technology support. He thinks people talk ill about him. His friends tried to convince

him but he is not convinced at all. Otherwise he is normal, he doesn't have nay thought disorder or any other inappropriate behavior. The most likely diagnosis is:

- A. Paranoid personality disorder
- B. Persistent delusion disorder
- C. Schizophrenia
- D. Acute and transient psychosis Ans: B.
- 290. A 25 year old lady presented with sadness, palpitation, loss of appetite and insomnia. There is no complaint of hopelessness, suicidal thought and there is no past history of any precipitating event. She is remarkably well in other areas of life. She is doing her office job normally and her social life is also normal. What is the probable diagnosis in this case?
- A. GAD
- B. Mixed anxiety depression
- C. Adjustment disorder
- D. Mild depressive episode

Ans: A.

- 291. All of the following are done in behavior therapy to increase a behavior except:
- A. Punishment
- B. Operant conditioning
- C. Negative reinforcement
- D. Reward

Ans: A.

- 292. All of the following are parts of cognitive behavior change technique except:
- A. Pre-contemplation
- B. Consolidation
- C. Action
- D. Contemplation

Ans: B.

293. A 60 year man had undergone cardiac bypass surgery 2 days back. Now he started forgetting things and was not able to recall names and phone numbers of his relatives. What is the probable diagnosis?

- A. Depression
- B. Post traumatic psychosis
- C. Cognitive dysfunction
- D. Alzheimer's disease

Ans: C.

- 294. Alcohol paranoia is associated with:
- A. Fixed delusions
- B. Drowsiness
- C. Hallucinations
- D. Impulse agitation

Ans: A.

- 295. Autistic disorder is characterized by all of the following, except:
- A. Visual impairment
- B. Lack of social interaction
- C. Delayed development of speech
- D. Stereotypic movements

Ans: A.

- 296. Which of the following is not a congnitive error / dysfunctions?
- A. Catastrophic thinking
- B. Arbitrary inference
- C. Overgeneralization
- D. Thought block

Ans: D.

- 297. A 60 year male is brought by his wife. He thinks that he had committed sins all through his life. He is very much depressed and has considered suicide but has not through hot do go about it. He had also attached sessions with a spiritual guru. He is not convinced by his wife that he has lead a pious life. He does not want to hear anything on the contrary. How will you treat him?
- A. Antipsychotic + Anti depressant

- B. Antidepressant with cognitive behavioural therapy
- C. Guidance & recounselling with guru + anti depressant
- D. Anti depressant alone

Ans: A.

- 298. A patient presents to the emergency department with self harm and indicates suicidal intent. Which of the following conditions does not warrant an immediate specialist assessment?
- A. Formal thought disorder
- B. Acute severe intoxication
- C. Chronic severe Physical illness
- D. Social isolation

Ans: B.

- 299. Lymphatics from the spongy urethra drain into the following Lymph nodes:
- A. Superior inguinal nodes
- B. Internal inguinal nodes
- C. Deep inguinal nodes
- D. Sacral nodes

Ans: C. Deep inguinal nodes

- 300. Branched chain ketoacid decarboxylation is defective in:
- A. Maple syrup urine disease
- B. Hartnup disease
- C. Alkaptonuria
- D. GM1 Gangliosidoses

Ans: A.



PLAB / MEDICAL PG ENTRANCE PAPERS / Questions / Answers Download Section UNIFIED DOWNLOAD SYSTEM

American M.D. Curriculum

Study at Manipal Campus, Practise Medicine in the U.S. Apply Today! www.AUAMed.org

Success in MRCP PACES

Get the right preparation method.
Succeed with the correct approach.

www.e-paces.com

AdChoices

AIIMS /ALL INDIA PG PAPERS FROM AIPPG®.com

#1 for Medical PG Entrance.

Visit Our Mock Tests Section (Updated), IELTS section

Join the largest community of doctors at / IELTS / MRCP/ PG / PLAB/ USMLE / MRCP FORUMS

Visit "Question Forum to ask / answer difficult or controversial questions"

New at AIPPG®.com ALL INDIA 2005 Answers / Explanations, Australian Medical Council forums,

NAME		MS word Document (.doc) MS Word 97 or above needed.	Adobe Acrobat PDF format (.pdf) [Smaller FILE = Faster Download, right click and select save as]		
All India 2005 Answers	All India Explanations 2005 (free, comprehensive 100 pages)				
AIIMS nov 2004 Explanations			AIIMS Nov 2004 (pdf, printable)		
AIIMS MAY 11 2003 answers with some explanations	AIIMS MAY 11 2003 answers with some explanations ver 2.0	AIIMS May 2003 Printable [17 Pages] Answered / Explanation added.	AIIMS May 11 Pdf File 17 pages Printable.		
All India Pre PG 2003 January	ALL INDIA 2003 ANSWERS EXPLANATIONS Updated				
AIIMS NOVEMBER 2002	AIIMS NOVEMBER 2002 NEWS AND PAPERS	AIIMS November 2002 Printable Format 17 pages.			
2002 questions	AIIMS MAY 12 HTML	AIIMS MAY 12 doc	AIIMS May 12 (pdf)		
AIIMS NOV 18 2001 (with answers and explainations)	AIIMS NOV 18 2001 (with answers and explainations) HTML	AIIMS NOV 18 2001 (with answers and explainations) (.Doc)	AIIMS NOV 18 2001 (with answers and explainations) (.pdf)		
AIIMS June 2001 with answers	AIIMS June 2001 with answers HTML	AIIMS June 2001 with answers(.Doc)	AIIMS June 2001 with answers(.pdf)		
AIIMS NOV 1999 with answers	AIIMS NOV 1999 with answers.HTML	AIIMS NOV 1999 with answers(.Doc)			
ALL INDIA PRE PG 2002 with answers	ALL INDIA PRE PG 2002HTML (web page)	ALL INDIA PRE PG 2002			

ALL INDIA 2001 MD/MS Entrance with answers	ALL INDIA 2001 MD/MS Entrance part one HTML (web page) ALL INDIA 2001 MD/MS Entrance part two HTML (web page)		
PGI June 2003 Questions			PGI JUNE 2003 Questions (pdf) (printable)
	PGI CHANDIGARH JUNE 2002 (pg entrance)	PGI CHANDIGARH JUNE 2002 (pg entrance)(.doc)	PGI CHANDIGARH JUNE 2002 (pg entrance)
PGI CHANDIGARH DEC 2001(pre pg)	PGI CHANDIGARH DEC 2001(pre pg)	PGI CHANDIGARH DEC 2001(pre pg)(.doc)	PGI CHANDIGARH DEC 2001(pre pg)
SGPGI 2002 WITH ANSWERS	SGPGI 2002 PG Questions WITH ANSWERS	SGPGI PG 2002 WITH ANSWERS (.doc)	
NIMHANS 2002 paper	NIMHANS 2002 paper[html]	NIMHANS 2002 paper	
MANIPAL 2004 (Questions Only-Partial List) New	Manipal PG 2004 Questions		
MANIPAL 2003		MAHE 2003 ANSWERS (.doc)	MAHE PG ANSWERS (.pdf)
MANIPAL 2002 paper	MANIPAL 2002 paper[html] Only questions.	MANIPAL 2002 WITH ANSWERS DOCUMENT (Different sequence from HTML FILE) 15 Pages	
MANIPAL 2001 ANSWERED PAPER		MANIPAL 2001 ANSWERED PAPER (.doc)(new) 15 pages	
UPSC 2004 ANSWERS		<u>UPSC 2004 PART 1</u> <u>UPSC 2004 PART 2 (.doc)</u>	UPSC 2004 PART 1 UPSC 2004 PART 2 (.pdf files)
UPSC 2003 ANSWERED PAPER		UPSC 2003 Answered paper. (part 1) 15 pages Printable UPSC 2003 Answered Paper 2003 (Part 2) 15 Pages Printable	
MAHE (MANIPAL) 2000 ANSWERED PAPER		MAHE 2000 ANSWERED PAPER (app 14 Pages) (NEW)	

KARNATAKA 2004 With answers. NEW	<u>Karnataka PG</u> 2004 web page	Karnataka PRE PG 2004 (word document - 12 pages, printable)	
JIPMER 2003			JIPMER questions, 12 Pages printable version (pdf file)
JIPMER 2001	JIPMER 2001		
JIPMER 2000	<u>JIPMER 2000</u>		
USMLE Named diseases, proceedures etc list			USMLE / PG named diseases list for steps 1, 2 (20pages)270 Kb
GUIDE TO COMMON MEDICAL TESTS [lab tests] useful for pg	GUIDE TO COMMON MEDICAL TESTS [lab tests][Html]	GUIDE TO COMMON MEDICAL TESTS [lab tests][.doc]	GUIDE TO COMMON MEDICAL TESTS [lab tests][.pdf]
PPG LISTS © SERIES	DRUG TOXICITIES Small fonts printable		
PPG LISTS © SERIES	MOST COMMON'S Small fonts printable		
PPG LISTS © SERIES	HALLMARK FINDINGS Small fonts printable		
PPG LISTS © SERIES	NAMED DISEASES (small fonts , Printable)		
PPG LISTS © SERIES	Selected Genetic Disorders Table, Medium Fonts Printable.(NEW)		

PLAB EXAM DOWNLOADS (.pdf format) [PART ONE 1]
PAST PLAB QUESTIONS AND ANSWERS
Visit our PLAB section for more details and plab books / FORUM, PLAB One

For latest PLAB EMQs visit PLAB forums, For USMLE Forum

MORE UPDATES AND DOWNLOADS AT	www.aippg.com/plab-uk/emqs/ Added recently July 2004, Jan 2004, Nov 2003 Emqs.		
PLAB PART ONE NOVEMBER 2002 PAPER(EMQ/ EMQS)	Available at www.aippg.net/forum (plab forum part 1)		
PLAB PART ONE SEPTEMBER 2002 PAPER	PLAB PART ONE SEPTEMBER 2002 PAPER		
PLAB PART ONE JULY 2002 PAPER	PLAB PART ONE JULY 2002 PAPER		

aipg PLAB, Medical Mcqs download (AIIMS) USMLE Pre pg (with answers) USMLE mcqs

PLAB PART ONE MAY 2002 PAPER PLAB PART ONE MAY 2002 PAPER

PLAB ONE JULY 2003 Paper PLAB EMQS JULY 2003

PLAB PRACTISE TESTS PLAB PRACTISE TESTS

PLAB THEMES MORE PLAB THEMES

PLAB 2 DOWNLOADS (.pdf format) [PART TWO 2] Visit our PLAB section for more details and plab books

PLAB PART TWO <u>EXAMINATION SKILLS</u>

PLAB PART TWO <u>HISTORY TAKING</u>

PLAB 2 <u>COUNSELLING</u>

PLAB 2 <u>MISC MATERIAL</u>

PLAB PAST OSCE Stations (till

FEB 2003) Beta version,

unformatted

PLAB PAST OSCE STATIONS (17

pages) with feedback from candidates.(pdf only)

PLAB 2 OSCE Stations (till July 24th 2003) unformatted 52 pages

PLAB 2 OSCE Stations (till July 24th 2003) unformatted 52 pages (pdf

only)

Bookmark this page Press <ctrl> + D

©2001-5 <u>AIPPGTM.com</u> Inc All Rights Reserved Worldwide <u>Disclaimer/TERMS OF USE OF AIPPG.COM</u> Updated August 19st 2005 12:00 AM IST

AIIMS MAY 11 PAPER WITH ANSWERS EXPLANATIONS

(Version 2.0)

(Last Updated August 06th 11 PM IST)

(We believe that reproducing this paper does not violate any copyright / other law. In case this is not true please mail at copyright@aippg.com. This paper is posted for benefit of PG ASPIRANTS only.) Usage of this paper is subject to disclaimer accessible from main page of site.

Discuss difficult questions at our question forum, For more papers go to our Pre PG download section. (over 5000 MCQs and 1500 EMQS online apart from other material) To contribute answers/ explanations to this paper use this form (opens in new window). Answers to few <3-4 questions are doubtful / missing.AIIMS paper To contribute other pg papers mail to contribute@aippg.com. Your name will be fully acknowledged. Answers and explanations © Aippg.com 2003.

Visit AIPPG forums at www.aippg.net/forum. Separate forums for Discussion difficult questions, General queries about Pre Pg Entrance, plab part 1, plab part 2.

AIPPG forums: your medical community of the web!

May 11 2003 Answer..

- 1. A dead born foetus does not have:
- 1. Rigor mortis at birth.
- 2. Adipocere formation.
- 3.Maceration.
- 4. Mummification.

Ans 2/4??

- 2. False sense of perception without any external object or stimulus is known as:
- 1. Illusion.
- 2. Impulse.
- 3. Hallucination.
- 4. Phobia.

Ans 3

- 3. Species identifications is done by:
- 1. Neutron activation analysis (N.A.A.).
- 2. Precipitin test.
- 3. Benzidine test.
- 4. Spectroscopy.

Ans 2 -Tests for species identification are Precipitin test, Latex agglutination test, Haem-agglutination inhibition test.

- 4. In a suspected case of death due to poisoning where cadaveric rigidity is lasting longer than usual, it may be a case of poisoning due to:
- 1. Lead.
- 2. Arsenic.

- 3. Mercury.
- 4. Copper.

- 5. 'Whip-lash' injuries is caused due to:
- 1. A fall from a height.
- 2. Acute hyperextension of the spine.
- 3. A blow on top to head.
- 4. Acute hyper flexion of the spine.

Ans 2 (Ref Maheshwari page 147, **CSDT 11th ed 1206**)- This injury occurs due to rear end automobile collision. The body of victim is accelerated by the impact force but the head is left behind. Sudden hyperextension followed by sudden hyperflexion occurs. It is mentioned that in mild forms only subtle hyperextension injuries zare found in X Ray. So hyperextension being the primary injury is most important answer.

Other questions about Whiplash-

Characteristic feature is that Plain X ray may be normal. Radiological features suggestive of this unstable injury are

- 1) Widening of anterior disc space
- 2) Injury to facets joints, pedicle or lamina
- 3) Avulsion fractures of anterior vertebral body
- 4) Retropharyngeal swelling / Fracture of posterior facet.Reversal of cervical lordosis suggests damage to posterior facets and manifests as S Shaped (swan neck deformity)Kyphosis seen most often at C4-C5, C5-C6 levels.
- **6**. All of the following form radiolucent stones except:
- 1. Xanthine.
- 2. Cysteine.
- 3. Allopurinol.
- 4. Orotic acid.
- Ans 2. Radio-opaque stone are Struvite, cysteine, oxlate. Radiolucent are Xanthine, uric acid and uric acid. Allopurinol stones do not exist as such but
- 7. A young female presents with history of dyspnoea on exertion. On examination, she has wide, fixed split of S2 with ejection systolic murmur (III/VI) in left second intercostals space. Her EKG shows left axis deviation. The most probable diagnosis is :
- 1. Total anomalous pulmonary venous drainge.
- 2. Tricuspid atresia.
- 3. Ostium primum atrial septal defect.
- 4. Ventricular septal defect with pulmonary arterial hypertension.

Ans 3

- 8. Which test is performed to detect reversible myocardial ischemia?
- 1. Coronary angiography.
- 2. MUGA scan.
- 3. Thallium scan.
- 4. Resting echocardiography.

Ans 3

- 9. A 62 years old man with caracioma of lung presented to emergency department with respiratory distress. His EKG showed electrical alternans. The most likely diagnosis is:
- 1. Pneumothorax.
- 2. Pleural effusion.
- 3. Cardiac tamponade.
- 4. Constrictive pericarditis.

- 10. Atrial fibrillation may occur in all of the following conditions, except:
- 1. Mitral stenosis.
- 2. Hypothyroidism.
- 3. Dilated cardiomyopathy.
- 4. Mitral regurgitation.

Ans 2 (Causes of AF include hyperthyroidism)

- 11. A patient with recent-onset primary generalized epilepsy develops drug reaction and skin rash due to phenytoin sodium, The most appropriate course of action is :
- 1. Shift to clonazepam.
- 2. Restart phenytoin sodium after 2 weeks.
- 3. Shift to sodium valproate.
- 4. Shift to ethosuximide.

Ans 3

- 12. Which of the following is the commonest location of hypertensive hemorrhage?
- 1. Pons.
- 2. Thalamus.
- 3. Putamen/external capsule.
- 4. Cerebellum.

Ans 3

- 13. Which of the following is the most common central nervous system parasitic infection?
- 1. Echinococcosis.
- 2. Sparganosis.
- 3. Paragonimiasis.
- 4. Neurocysticercosis.

Ans 4. Echinococcosis- Most common site is liver & lungs. Paragonimiasis occurs in lungs.

- 14. Which of the following is the most common tumor associated with type I neurofibromatosis?
- 1. Optic nerve glioma.
- 2. Meningioma.
- 3. Acoustic Schwannoma.
- 4. Low grade astrocytoma.

Ans 1 [Ranjita Pallavi, K.J.Somaiya; Mumbai] Neurofibromatosis Type 1 (von Recklinghausen's Disease is am Autosomal dominant disorder. Gene involved = 17, gene product = Neurofibromin.

Criteria for diagnosis of neurofibromatosis type 1 (any two of the following seven will do)

- 1) Neurofibromas (one plexiform neuroma, or two +)
- 2)Cafe au lait spots (six or more measuring at least 1.5 cm in greatest dimension)
- 3)Frekling in axilliary or inguinal areas
- 4) Two or more iris hamartomas (**Lisch nodules**)
- 5) OPTIC GLIOMA
- 6) Sphenoid dysplasia or thinning of cortex of long bones.
- 7) Immediate Relative with Neurofibromatosis Type 1

Since, optic nerve glioma is one of the diagnostic criterai for **NF 1** it is the commonest. Other tumours associated with NF1 are Astrocytic tumours, neurofibrosarcomas, pheochromocytoma. Compressive myleopathy, compressive peripheral neuropathy and scoliosis also occur.

NF type 2 is also Autosomal dominant, the defect being loacted on chromosome **22**. It is characterized by bilateral acoustic neuromas. (remember type **2 -22** chromosome) / (type **1-17** chromosome)

- 15. A patient undergoing surgery suddenly develops hypotension. The monitor shows that the end tidal carbon dioxide has decreased abruptly by 15mmHg. What is the probable diagnosis?
- 1. Hypothermia.
- 2. Pulmonary embolism
- 3. Massive fluid deficit

4. Myocardial depression due to anesthetic agents.

Ans 2

- 16. The commonest cause of death in a patient with primary amyloidosis is
- 1. Renal failure
- 2. Cardiac involvement
- 3. Bleeding diathesis
- 4. Respiratory failure

Ans 1

- 17. A middle aged old man, with chronic renal failure is diagnosed to have sputum positive pulmonary tuberculosis. His creatinine clearance is 25ml/min. All of the following drugs need modification in doses except.
- 1. Isoniazid
- 2. Streptomycin
- 3. Rifampicin
- 4. Ethambutol.

Ans 3 Rifampin has hepatic metabolism, Isoniazid has hepatic metabolism but dose needed in mild to moderate renal failure. Streptomycin & ethambutol have RENAL metabolism.

- 18. An HIV- positive patient is on anti retroviral therapy with zidovudine, lamivudine and indinavir. He is proven to be suffering from genitor- urinary tuberculosis. Which one of the following drugs not is given to this patient?
- 1. Isoniazid
- 2. Rifampicin
- 3. Pyrazinamide
- 4. Ethambutol

Ans 2 As Rifampin is an enzyme inducer.

- 19. A high amylase level in pleural fluid suggests a diagnosis of :
- 1. Tuberculosis
- 2. Malignancy
- 3. Rheumatoid arthritis
- 4. Pulmonary infarction

Ans 2. High amylase in pleural fluid may also be seen in pancreatic pleural effusion and esophageal rupture q

- 20. Which of the following conditions is associated with Coomb's positive hemolytic anaemia:
- 1. Thrombotic thrombocytopenic purpura.
- 2. Progressive systemic sclerosis
- 3. Systemic lupus erythematosus.
- 4. Polyarteritis nodosa.

Ans 3. Other condition associated with Coombs positive hemolytic anemia is drug Methyldopa.

- 21. Which of the following marker in the blood is the most reliable indicator of recent hepatitis B-infection?
- 1. HBsAg
- 2. lgG anti HBs
- 3. lgM anti HBc
- 4. lgM anti HBe

- 22. The severity of mitral stenosis is clinically best decided by:
- 1. Length of diastolic murmur.
- 2. Intensity of diastolic murmur

- 3. Loudness of first heart sound.
- 4. Split of second heart sound.

- 23. The risk of developing infective endocarditis is the least in a patient with:
- 1. Small ventricular septal defect
- 2. Severe aortic regurgitation.
- 3. Severe mitral regurgitation
- 4. Large atrial septal defect.

Ans 4 IE is less in ASD as such, with large pressure ASD pressure difference – so risk is lesser.

- 24. The severity of mitral regurgitation is decided by all of the following clinical findings except:
- 1. Presence of mid- diastolic murmur across mitral valve.
- 2. Wide split of second heart sound.
- 3. Presence of left ventricular S3 gallop.
- 4. Intensity of systolic murmur across mitral valve.

Ans 1 (mid diastolic murmur heard only in MR with MS)

- 25. Congenital long QT syndrome can lead to:
- 1. Complete heart block
- 2. Polymorphic ventricular tachycardia.
- 3. Acute myocardial infarction.
- 4. Recurrent supraventricular tachycardia.

Ans 2

26 With reference to bacteroides fragilis all of the following statements are true except.

- 1 It is the most frequent anaerobe isolated from clinical samples.
- 2. It is not uniformly sensitive to metronidazole.
- 3. The lipopolysaccharide formed by B. fragills is structurally and functionally different from the conventional endotoxin.
- 4. Shock and disseminated intravascular coagulation are common in bacteremia due to B. fragilis Ans 4 DIC and purpura are less common as LPS lacks biological potency as seen in other gram -ve bacteria.
- 27. All of following statements are true regarding Q fever except.
- 1. It is a zoonotic infection.
- 2. Human disease is characterized by an interstitial pneumonia
- 3. No rash is seen
- 4. Weil Felix reaction is very useful for diagnosis.

Ans 4

- 28. The following statements are true regarding botulism except.
- 1. Infant botulism is caused by ingestion of preformed toxin.
- 2. Clostridium botulinum A, B, C and F cause human disease.
- 3. The gene for botulinum toxin is encoded by a bacteriophage.
- 4. Clostridium boriatti may cause botulism.

- 29. Streptococcal Toxic shock syndrome is due to the following virulence factor.
- 1. M protein

- 2. Pyrogenic exotoxin
- 3. Streptolysin O.
- 4. Carbohydrate cell wall.

Ans 2 M protein resists phagocytosis. Pyrogenic toxin causes TSS.

- 30. A 24 year old male presents to a STD clinic with a single painless ulcer on external genitalia. The choice of laboratory test to look for the etiological agent would be:
- 1. Scrappings from ulcer for culture on chocolate agar with antibiotic supplement.
- 2. Serology for detection of specific IgM antibodies.
- 3. Scrappings from ulcer for dark field microscopy.
- 4. Scrappings from ulcer for tissue culture.

Ans 3 (presumably to look for Treponema pallidium.)

- 31. There has been an outbreak of food borne salmonella gastroenteritis in the community and the stool samples have been received in the laboratory. Which is the enrichment medium of choice:
- 1. Cary Blair medium
- 2. V R medium
- 3. Selenite "F" medium
- 4. Thioglycollate medium.

Ans 3

- 32. A 20 year old male had pain abdomen and mild fever followed by gastroenteritis. The stool examination showed presence of pus cells and RBCs on microscopy. The etiological agent responsible is most likely to be:
- 1. Enteroinvasive E. coli.
- 2. Enterotoxigenic E. coli.
- 3. Enteropathiogenic E. coli.
- 4. Enetroaggregative E. coli.

Ans 1

- 33. A man presents with fever and chills 2 weeks after a louse bite. There was a maculo-popular rash on the trunk which spread peripherally. The casue of this infection can be:
- 1. Scurb typhus.
- 2. Endemic typhus.
- 3. Rickettsial pox.
- 4. Epidemic typhus.

Ans 2

- 34. The virulence factor of Nesseria gonorrhoeae includes all of the following except.
- 1. Outer membrane proteins
- 2. IgA Protease
- 3. M- Proteins
- 4. Pilli

Ans 3

- 35 A patient in an ICU is on a CVP line. His blood culture shows growth of grain positive cocci which are catalase positive and coagulase negative. The most likely etiological agent is:
- 1. Staplylococcus aureus
- 2. Staplylococcus epidermidis
- 3. Streptococcus pyogenes
- 4. Enterococcus faecalis.

36. According to) WHO	criteria,	the	minimum	normal	sperm	count is:
------------------------------------	-------	-----------	-----	---------	--------	-------	-----------

- 1 10 million/ml
- 2 20 million/ml
- 3 40 million/ml
- 4 60 million/ml

Ans 2 (Below 20 is oligospermia, Normal is 60-120 Million/ ml)

- 37 In triple screening test for Down's syndrome during pregnancy all of the following are included except.
- 1. Serum beta hCG
- 2. Serum oestriol
- 3. Maternal serum Alfa fetoprotein
- 4. Acetyl cholinesterase

Ans 4

- 38 An optic nerve injury may result in all of the following except.
- 1. Loss of vision in that eye.
- 2. Dilatation of pupil.
- 3. Ptosis
- 4. Loss of light reflex.

Ans 3

- 39. The commonest cause of occipito- posterior position of fetal head during labour is:
- 1.Maternal obesity
- 2.Deflexion of fetal head
- 3. Multiparity
- 4. Android pelvis.

Ans 2

- 40. The commonest cause of breech presentation is
- 1. Prematurity
- 2. Hydrocephalus
- 3. Placenta previa
- 4. Polyhydramnios

Ans 1

- 41. The commonest congenital anomaly seen in pregnancy with diabetes mellitus is
- 1. Multicystic kidneys
- 2. Oesophageal atresia
- 3. Neural tube defect
- 4. Enalapril

Ans 3

- 42. Use of which of the following drug is contra-indicated in pregnancy.
- 1. Digoxin
- 2. Nigedipine
- 3. Amoxycillin
- 4. Ealapril

- 43. Following renal disorder is associated with worst pregnancy outcome.
- 1. Systemic lupus erythematosus
- 2 IgA nephropathy
- 3. Autosomal dominant polycystic kidney disease
- 4. Scleroderma

Ans 1 COGDT 2003 says that "Scleroderma remains the same or improves slightly during pregnancy." ADPKD presents like scleroderma after 40.IgA nephropathy improves in pregnancy. SLE is associated with a bad outcome about 30% stillbirths. SO SLE is the answer here. ALSO as COGDT says that in quiescent SLE pregnancy may be normal or result in preterm baby without other serious complications.

- 44. A perimanopausal lady with well differentiated adenocarcinoma of uterus has more than half myometrial invasion, vaginal metastasis and inguinal lymph node metastasis. She is staged as:
- 1. Stage III B
- 2 Stage III C
- 3. Stage IV a
- 4. Stage IV b

Ans 4 Page 1109 CSDT 11 ed. (Table). Only vaginal metastiais would be stage IIIB, only more than half invasion of myometrium would have been stage IC.

- 45. The following combination of agents are the most preferred for short day care surgeries
- 1. Propofol, fentanyl, isoflurane
- 2 Thiopentone sodium, morphine, halothane
- 3. Ketamine, pethidine halothane
- 4. Propofol, morphine, halothane

Ans 1 Ref Lee.

- 46. All of the following drugs have been used for medical abortion, except.
- 1. Mifepristone.
- 2. Misoprostol
- 3. Methotrexate
- 4. Atosiban

Ans 4 [Page 547 Dutta "Atosiban is an oxytocin analogue, It counteracts the effect of endogenous oxytocin.So, It can inhibit oxytocin induced preterm labour.]

[Medical abortion: Done when women come within 49 days from LMP.

Protocol is **IM Methotrexate** (50 mg/metre square) given on day **1** and then **Misoprostol** (prostaglandlin E1) inserted Vaginally on day **5,6,7.** Suction curretage may be needed after 2 weeks if pregnancy appears viable, IF gestational sac persists for more than 4 weeks after methotraxate or IF excessive bleeding occurs during anytime. (only 10-15 % require Suction curretage)]

[About Mifepristone: = RU-486, It is a synthetic steroid. It occupies progesterone binding sites but does not release heat shock protein[Progesterone does].

So this drug blocks stimulatory effect of progesterone on endometrial growth, also it blocks inhibitory effect of progesterone on uterine contractility--causing abortion.

It has been used with prostaglandlins to cause abortions]

[Team AIPPG; & Murali, Bangalore (MMC)]

- 47. A 21 year old primigravida is admitted at 39 weeks gestation with painless antepartum haemorrhage. On examination uterus is soft, non tender and head engaged. The management for her would be:
- 1. Blood transfusion and sedatives.
- 2. A speculum examination
- 3. Pelvic examination in OT
- 4. Tocolysis and sedatives.

Ans 3

- 48. Which statement is true regarding VENTOUSE (Vacuum Extractor)
- 1. Minor scalp abrasions and subgaleal haematomas to new born are moe frequent than forceps.
- 2. Can be applied when foetal head is above the level of ischial spine.
- 3. Maternal trauma is more frequent than forceps.
- 4. Can not be used when fetal head is not fully rotated.

- 49. A drop in fetal heart rate that typically lasts less than 2 minutes and is usually associated with umbilical cord compression is called.
- 1. Early declaration
- 2. Late declaration
- 3. Variable declaration
- 4. Prolonged declaration

Ans 3 [Visit AIPPG forum / Message Board at www.aippg.net/forum]

- 50. All the following are known side effects with the use of tocolytic therapy except.
- 1. Tachycardia
- 2. Hypotension
- 3. Hyperglycemia
- 4. Fever

Ans 2

Click here to contribute to aippg.com (A new window will open)

- 51 All of the following factors decrease the minimum Alveolar Concentration (MAC) of an inhalation anaesthetic agent except.
- 1. Hypothermia
- 2. Hyponatremia
- 3. Hypocalcaemia
- 4. Anemia

Ans 3

- 52 The narrowest part of larynx in infants is at the cricoid level. In administering anesthesia this may lead to all except.
- 1. Choosing a smaller size endotracheal tube.
- 2. Trauma t the subglottic region.
- 3. Post operative stridor
- 4. Laryngeal oedema

Ans?

- 53. The administration of succinylocholine to a paraplegic patient led to the appearance of dysarrhythmias, conduction abnormalities and finally cardiac arrest. The most likely cause is:
- 1. Hypercalcemia
- 2. Hyperkalemia
- 3. Anaphylaxis
- 4. Hyermagnesemia

Ans 1

- 54. Following spinal subarachnoid block patient a develop hypotension. This can be managed by the following means except.
- 1. Lowering the head end
- 2. Administration of 100 ml of Ringers lacate before the block
- 3. Vascopressure drug like methoxamine
- 4. Us of ionotrope like dopamine.

- 55. In the immediate post operative period the common cause of respiratory insufficiency could be because of the following, except.
- 1. Residual effect of muscle relaxant
- 2. Overdose of narcotic analgesic

- 3. Mild Hypovalemia
- 4. Mycocardial infarction

56 On mutation, which of the following may give rise to hereditary glaucoma.

- 1. Optineurin
- 2. Ephrins
- 3. RBA8
- 4. Huntingtin

Ans 1 [Ref: PMID: 11834836 PubMed - indexed for MEDLINE] [PUBMED is a free service by the US Govt health department, it indexes almost all studies/ Research papers published worldwide] It can be found at url http://nlm.nih.gov.

"optineurin gene is implicated in transmission of hereditary primary open angle glaucoma" Other points about Opitneurin gene taken from the same study:

- Located on chromosome 10 p 14 [Short arm: P = Petite!, Next letter q was taken for long arm]
- Optineurin is expressed in trabecular meshwork, nonpigmented ciliary epithelium, retina, and brain, and we speculate that it plays a neuroprotective role.
- The OPTN gene codes for a conserved 66-kilodalton protein of unknown function that has been implicated in the tumor necrosis factor-alpha signaling pathway and that interacts with diverse proteins including Huntingtin, Ras-associated protein RAB8, and transcription factor IIIA.
- Inheritance is supposedly Autosomal Dominant.

Taken from "Rezaie T, Child A, Hitchings R, Brice G, Miller L, Coca-Prados M, Heon E, Krupin T, Ritch R, Kreutzer D, Crick RP, Sarfarazi M. Molecular Ophthalmic Genetics Laboratory, Surgical Research Center, Department of Surgery, University of Connecticut Health Center, Farmington, CT 06030, USA."

[Dr Sid; Dr Sanjeev Bansal ,LLRM Meerut]

57 Brain lipid binding protein is expressed by which of the following:

- 1. Mature astrocytes.
- 2. Oligodendrocytes.
- 3. Purkinje cells
- 4. Pyramidal neurons

Ans 2?

- 58. All of the following ligaments contribute to the stability of ankle (talocrural) joint except.
- 1. Calcaneonavicular (spring)
- 2. Deltoid
- 3. Lateral
- 4. Posterior tibiofibular

Ans 1 (associated with arch integrity)

- 59. In angina pectoris, the pain radiating down the left arm is mediated by increased activity in afferent (sensory) fibres contained in the : -
- 1. Carotid branch of the glossopharyngeal nerve.
- 2. Phrenic nerve
- 3. Vagus nerve and recurrent laryngeal nerve.
- 4. Thoracic splanchnic nerve

Ans 4

- 60. All the following signs could result from infection within the right cavernous sinus except.
- 1. Constricted pupil in response to light
- 2. Engorgement of the retinal veins upon ophthalmoscopic examination.
- 3. Ptosis of the right eyelid.
- 4. Right ophthalmoplegia.

Ans 1?

- 61. In dislocation of the jaw, displacement of the articular disc beyond the articular tubercle of the temporomandibular joint results from spasm or excessive contraction of the following muscle?
- 1. Buccinator
- 2. Lateral pterygoid
- 3. Masseter
- 4. Temporalis

- 62. Following surgical removal of a firm nodular cancer swelling in the right breast and exploration of the right axilla, on examination the patient was found to have a winged right scapula. Most likely this could have occurred due to injury to the :
- 1. Subscapular muscle
- 2 Coracoid process of scapula
- 3. Long thoracic nerve
- 4. Circumflex scapular artery

Ans 3

- 63 A 50 year old man suffering from carcinoma of prostate showed areas of sclerosis and collapse of T10 and T11 vertebrae in X-ray. The spread of this cancer to the above vertebrae was most probably through:
- 1. Sacral canal
- 2. Lymphatic vessels
- 3. Internal vertebral plexus of veins
- 4. Superior rectal veins

Ans 3 Vertebral plexus also known as bateson's plexus.

- 64 Father to son inheritance is never seen in case of:
- 1. Autosomal dominant inheritance
- 2. Autosomal recessive inheritance
- 3. X- linked recessive inheritance
- 4. Multifactorial inheritance

Ans 3

- 65 A 3- year old boy is detected to have bilateral renal calculi. Metabolic evaluation confirms the presence of marked hypercalciuria with normal blood levels of calcium, magnesium, phosphate, uric acid and creatinine. A diagnosis of idiopathic hypercalciuria is made. The dietary management includes all, except
- 1. Increased water intake
- 2. Low sodium diet
- 3. Reduced calcium intake
- 4. Avoid meat proteins.

Ans 3

- 66. The hormone associated with cold adaption is :
- 1. Growth hormone.
- 2. Thyroxine.
- 3. Insulin.
- 4. Melanocyle Stimulating Hormone.

Ans 2

- 67. All of the following are characteristic features of Kwashiorkor, except :
- 1. High blood osmolarity.
- 2. Hypoalbuminemia.
- 3. Edema.
- 4. Fatty liver.

Ans 1

68. Acetyl Co-A acts as a substrate for all the enzymes except:

- 1. HMG-Co A synthetase.
- 2. Malic enzyme.
- 3. Malonyl Co A synthetase.
- 4. Fatty acid synthetase.

Ans 2[Dr Kailash Prasad Verma, Calicut]

Click here to contribute to aippg.com (A new window will open)

- 69. The activity of the following enzyme is affected by biotin deficiency:
- 1. Transketolase,
- 2. Dehydrogenase.
- 3. Oxidase.
- 4. Carboxylase.

Ans 4

- 70. A 55-year-old male accident victim in casualty urgently needs blood. The blood bank is unable to determine his ABO group, as his red cell group and plasma group do not match. Emergency transfusion of patient should be with:
- 1. RBC corresponding to his red cell group and colloids/crystalloid.
- 2. Whole blood corresponding to his plasma group.
- 3. O positive RBC and colloids/ crystalloid.
- 4. AB negative whole blood.

Ans 3

- 71. Although more than 400 blood groups have been identified, the ABO blood group system **remains the most important in clinical medicine** because. :
- 1. It was the blood group system to be discovered.
- 2. It has four different blood groups A, B, AB, O(H).
- 3. ABO (H) antigens are present in most body tissues and fluids.
- 4. ABO (H) antibodies are invariably present in plasma when persons RBC lacks the corresponding antigen.

Ans 4 [Major importance in Clinical medicine is TRANSFUSION] [Sanjay, Assam]

- 72. Km of an enzyme is:
- 1. Dissociation constant.
- 2. The normal physiological substrate concentration.
- 3. The substrate concentration at half maximum velocity.
- 4. Numerically indentical for all isozymes that catalyze a given reaction.

Ans 1

- 73. At the physiological pH the DNA molecules are :
- 1. Positively charged.
- 2. Negatively charged.
- 3. Neutral.
- 4. Amphipathic.

Ans 2 (harper, this question has been in last 2-3 exams)

- 74. Cholesterol present in LDL:
- 1. Represents primarily cholesterol that is being removed from peripheral cells.
- 2. Binds to a receptor and diffuses across the cell membrance.
- 3. On acuumulation in the cell inhibits replenishment of LDL receptors.
- 4. When enters a cell, suppresses activity of acyl-CoA: cholesterol acytranferase ACAT.

Ans 3

75 A newborn infant refuses breast milk since the 2nd day of birth, vomits on force-feeding but accepts glucose-water, develops diarrhea on the third day, by 5th day she is jaundiced with liver enlargement and eyes show signs of cataract. Urinary reducing sugar was positive but blood glucose estimated by glucose oxidation method was found low. The most likely cause is deficiency of:

- 1. Galactose-1-phosphate uridyl transferase.
- 2. Beta galactosidase.
- 3. Glucose-6-phosphatase.
- 4. Galactokinase.

76 An obese lady aged 45 years, was brought to emergency in a semi comatose condition. The laboratory investigations showed K+ (5.8 mmol/L); Na+ (136 mmol/L); blood pH (7.1), HCO3 (12 mmol/L), ketone bodies (350 mg/dl). The expected level of blood glucose for this lady is:

- 1. < 45 mg/dl.
- 2. < 120 mg/dl.
- 3. > 180 mg/dl.
- 4. < 75 mg/dl.

Ans 2?/ 3? Pseudohypernatremia / Diabetic ketoacidosis (to be updated any points?)

- 77. Replication and transcription are similar processes in mechanistic terms because both:
- 1. Use RNA primers for initiation.
- 2. Use decoxybonucleotides as precursors.
- 3. Are semi conserved events
- 4. Involve phosphodiester bond formation with elongation occurring in the 5' 3' direction.

Ans 2

- 78. Commonest cause of neonatal mortality in India is :
- 1. Diarrheal diseases.
- 2. Birth injuries.
- 3. Low birth weight
- 4. Congenital anomalies.

Ans 3

- 79. All of the following features are suggestive of asbestosis except:
- 1. Occurs within five years of exposure.
- 2. The disease progresses even after removal of contact.
- 3. Can lead to pleural mesothelioma.
- 4. Sputum contains asbestos bodies.

Ans 1

- 80. In calculating Dependency Ratio, the numerator is expressed as:
- 1. Population under 10 years and 60 and above.
- 2. Population under 15 years and 60 and above.
- 3. Population under 10 years and 65 and above
- 4. Population under 15 years and 65 and above

Ans 4

- 81. A adult male patient presented in the OPD with complaints of cough and fever for 3 months and haemoptysis off and on. His sputum was positive for AFB. On probing it was found that he had already received treatment with RHZE for 3 weeks from a nearby hospital and discontinued. How will you categorize and manage the patient?
- 1. Category III, start 2 (RHZ)3.
- 2. Category II, start 2 (RHZE)3.
- 3. Category I, start 2 (RHZE)3.
- 4. Category II, start 2 (RHZES)3.

- 82. A screening test is used in the same way in two similar populations; but the proportion of false positive results among those who test positive in population A is lower than those who test positive in population B. What is the likely explanation?
- 1. The specificity of the test is lower in population A.
- 2. The prevalence of the disease is lower in population A.

- 3. The prevalence of the disease is higher in population A.
- 4. The specificity of the test is higher in population A.

Ans 3 (PPV increases with incidence)

- 83 Residence of three village with three different types of water supply were asked to participate in a study to identify cholera carries. Because several cholera deaths had occurred in the recent past, virtually everyone present at the time submitted to examination. The proportion of residents in each village who were carries was computed and compared. This study is a:
- 1. Cross- sectional study.
- 2. Case-control study.
- 3. Concurrent cohort study.
- 4. Non-concurrent.

Ans 1

- 84. A drug company is developing a new pregnancy-test kit for use on an outpatient basis. The company used the pregnancy test on 100 women who are known to be pregnant. Out of 100 women, 99 showed positive test. Upon using the same test on 100 non-pregnant women, 90 showed negative result. What is the sensitivity of the test?
- 1.90%
- 2.99%
- 3. Average of 90 & 99.
- 4. Cannot be calculated from the given data.

Ans 2

- 85. An investigator wants to study the association between maternal intake of iron supplements (Yes/No) and birth weights (in gms) of newborn babies. He collects relevant data from 100 pregnant women and their newborns. What statistical test of hypothesis would you advise for the investigator in this situation?
- 1. Chi-Square test.
- 2. Unpaired or independent t-test.
- 3. Analysis of Variance.
- 4. Paired t-test.

Ans 4

- 86. Pin index system is a safety feature adopted in anaesthesia. Machines to prevent:
- 1. Incorrect attachment of anaesthesia machines.
- 2. Incorrect attachment of anaesthesia face masks.
- 3. Incorrect inhalation agent delivery.
- 4. Incorrect gas cylinder attachment.

Ans 4

- 87. A 9- years old boy has steroid dependent nephrotic syndrome for the last 5 years. He has received corticosteroids almost continuously during this period and has cushingoid features. The blood pressure is 120/86 mmHg and there are bilateral subcapsular cataracts. The treatment of choice is:
- 1. Levamisole.
- 2. Cyclophosphamide.
- 3. Cyclosporin A.
- 4. Intravenous pulse corticosteroids.

Ans 2

- 88. After a minor head injury a young patient was unable to close his left eye and had drooling of saliva from left angle of mouth. He is suffering from :
- 1. VIIth nerve injury.
- 2. Vth nerve injury.
- 3. IIIrd nerve injury.
- 4. Combined VIIth and IIIrd nerve injury.

- 89. Which one of the following does not produce cyanosis in the first year of life. :
- 1. Atrial septal defect.
- 2. Hypoplastic left heart syndrome.
- 3. Truncus arteriosus.
- 4. Double outlet right ventricle.

- 90. All of the following are given global prominence in the VISION 2020 goals, except:
- 1. Refractive errors.
- 2. Cataract.
- 3. Trachoma.
- 4. Glaucoma.

Ans 1

- 91. For the field diagnosis of trachoma, the WHO recommends that follicular and intense trachoma inflammation should be assessed in :
- 1. Women aged 15-45 years.
- 2. Population of 10 to 28 year range.
- 3. Children aged 0-10 years.
- 4. Population above 25 years of age irrespective of sex.

Ans?

- 92. The eye condition for which the world Bank assistance was provided to the National Programme for Control of Blindness (1994-2001) is :
- 1. Cataract.
- 2. Refractive errors.
- 3. Trachoma.
- 4. Vitamin A deficiency.

Ans 4

- 93. Under the school eye screening programme in India, the initial vision screening of school children is done by :
- 1. School teachers.
- 2. Primary level health workers.
- 3. Eye specialists.
- 4. Medical officers.

Ans 1

- 94. The usefulness of a screening test depends upon its:
- 1. Sensitivity.
- 2. Specificity.
- 3. Reliability.
- 4. Predictive value.

Ans 1

- 95. For testing the statistical significance of the difference in heights of school children among three socioeconomic groups, the most appropriate statistical test is :
- 1. Student's 't' test.
- 2. Chi-squared test.
- 3. Paired 't' test.
- 4. One way analysis of variance (one way ANOVA).

- 96. Reservoir of Indian Kala azar is:
- 1. Man.
- 2. Rodent.
- 3. Canine.

4. Equine.

Ans 1 (new park)

- 97. The following is true about the term 'New Families':
- 1. It is a variant of the 3-generation family.
- 2. It is applied to all nuclear families of less then 10 years duration.
- 3. It is a variant of the joint family.
- 4. It is applied to all nuclear families of less then 2 years duration.

Ans 2

- 98. A 24 year old female has flaccid bullae in the skin and oral erosions. Histopathology shows intraepidermal acantholytic blister. The most likely diagnosis is:
- 1. Pemphigoid.
- 2. Erythema multiforme.
- 3. Pemphigus vulgaris.
- 4. Dermatitis herpetiformis.

Ans 3

- 99. Podophyllum resin is indicated in the treatment of :
- 1. Psoriasis.
- 2. Pemphigus.
- 3. Condyloma acuminata.
- 4. Condylomata lata.

Ans 3

- 100. The following drug is indicated in the treatment of pityriasis versicolar:
- 1. Ketoconazole.
- 2. Metronidazole.
- 3. Griseofulvin.
- 4. Chloroquine.

Ans 3

Click here to contribute to aippg.com (A new window will open)

- 101. Direct impact on the bone will produce a:
- 1. Transverse fracture.
- 2. Oblique fracture.
- 3. Spiral fracture.
- 4. Comminuted fracture.

Ans 4

- 102. All of the following are seen in rickets, except.
- 1. Bow legs.
- 2. Gunstock deformity.
- 3. Pot belly.
- 4. Cranio tabes.

Ans 2

- 103. Post-dural puncture headache is typically:
- 1. A result of leakage of blood into the epidural space.
- 2. Worse when lying down than in sitting position.
- 3. Bifrontal or occipital.
- 4. Seen within 4 hours of dural puncture.

- 104. Kenny Packs were used in the treatment of :
- 1. Poliomyelitis.
- 2. Muscular dystrophy.

- 3. Polyneuropathies.
- 4. Nerve Injury.

105. A patient was administered epidural anaesthesia with 15ml 1.5% lignocaine with adrenaline for hernia surgery. He developed hypotension and respiratory depression within 3 minutes after administration of block. The commonest cause would be.

- 1. Allergy to drug administered.
- 2. Systemic toxicity to drug administered.
- 3. Patient got vasovagal shock.
- 4. Drug has entered the sub arachnoid space.

Ans 3

106. Which one of the following is the shortest acting intravenous analgesic:

- 1. Remifantanil.
- 2. Fentanyl.
- 3. Alfentanil.
- 4. Sufentanil.

Ans 1

- 107. The etiology of anterior ethmoidal neuralgia is:
- 1. Inferior turbinate pressing on the nasal septum.
- 2. Middle turbinate pressing on the nasal septum.
- 3. Superior turbinate pressing on the nasal septum.
- 4. Causing obstruction of sphenoid opening.

Ans 2

- 108. The treatment of choice for stage 1 cancer larynx is:
- 1. Radical Surgery.
- 2. Chemotherapy.
- 3. Radiotherapy.
- 4. Surgery followed by radiotherapy.

Ans 3

- 109. Stapes footplate covers:
- 1. Round window.
- 2. Oval window.
- 3. Interior sinus tympani.
- 4. Pyramid.

Ans 2

- 110. All the following muscles are innervated by the facial nerve except.
- 1. Occipito- frontalis.
- 2. Anterior belly of diagastric.
- 3. Risorius.
- 4. Procerus.

Ans 2 [Anterior belly of digastric supplied by Mandibular Division of 5th CN] [Dr Indra Nagar, MMC Bangalore]

Click here to contribute to aippg.com (A new window will open)

- 111. The following statements regarding Turner syndrome are true except.
- 1. Occurrence of Turner syndrome is influenced by material age.
- 2. Most patients have primary amenorrhoea.
- 3. Most patients have short stature.
- 4. Edema of hands and feet is an important feature during infancy.

Ans 1 Turner's syndrome is not related to mother's age. Pts have chromatin negative buccal smear and 46 X configuration.

- 112. All of the following methods are used for the diagnosis of HIV infection in a 2 month old child, except:
- 1. DNA-PCR.
- 2. Viral culture.
- 3. HIV ELISA
- 4. p24 antigen assay.

AIIMSAIPPGPAPER

- 113. In neonatal screening programme for detection of congenital hypothyroidism, the ideal place and time to collect the blood sample for TSH estimation is :
- 1. Cord blood at time of birth.
- 2. Heal pad blood at the time of birth.
- 3. Heal pad blood on 4 day of birth.
- 4. Peripheral venous blood on 28 day.

Ans 1

- 114. The Pin index code of Nitrous oxide is:
- 1. 2, 5.
- 2. 1,5.
- 3. 3.5.
- 4. 2,6.

Ans 1 Lee's

- 115. A three years old boy presents with poor urinary stream. Most likely cause is:
- 1. Stricture urethra.
- 2. Neurogenic bladder.
- 3. Urethral calculus.
- 4. Posterior uretral valves.

Ans 4

- 116. Peroconceptional use of the following agent leads to reduced incidence of neural tube defects:
- 1. Folic acid.
- 2. Iron.
- 3. Calcium.
- 4. Vitamin A.

Ans 1

- 117. A 11- month old boy, weighing 3 kg, has polyuria, polydipsia and delayed motor milestones. Blood investigations show creatinine of 0.5 mg/dl, potassium 3mEq/1, sodium 125 mEq/1, chloride 88 mEq/1, calcium 8.8 mg/dl, pH 7.46 and brcarbonate 26 mEq/1. Ultrasonography shows medullary nephrocalcinosis. The most likely diagnosis is :
- 1. Renal tubular acidosis.
- 2. Diabetes insipidus.
- 3. Bartters syndrome.
- 4. Pseudohypoaldosteronism.

Ans 3 ghai page 384

- 118. The treatment of choice for primary grade V vesico-ureteric reflux involving both kidneys in a 6 month old boy is:
- 1. Antibiotic prophylaxis.
- 2. Ureteric reimplantation.
- 3. Cystoscopy followed by subureteric injection of teflon.
- 4. Bilateral ureterostomies.
- Ans 1 ?(Nelson says that chemo prophylaxis as even severe reflux resolves over time.)
- 119. The most common leukocytoclastic vasculitis affecting children is:

- 1. Takayasu disease.
- 2. Mucocutaneous lymph node syndrome. (Kawasaki disease).
- 3. Henoch Schonlein purpura.
- 4. Polyarteritis nodosa.

- 120. A-13-year old boy is referred for evaluation of nocturnal enuresis and short stature. His blood pressure is normal. The hemoglobin level is 8g/dl. Urea 112 mg/dl, creatinine 6 mg/dl, sodium 119 mEq/dl, potassium 4 mEq/l, calcium 7 mg/dl, phophate 6 mg/dl and alkaline phophatase 300 U/l. Urinalysis shows trace proteinuria with hyaline casts; no red and white cells are seen. Ultrasound shows bilateral small kindneys and the micturating cystourethrogram is normal. The most likely diagnosis is:
- 1. Alport's syndrome.
- 2. Medullary sponge kidney.
- 3. Chronic glomerulonephritis.
- 4. Nephronophthisis.

Ans 4 exp?

- 121. The most common infectious agent associated with chronic pyelonephritis is :
- 1. Proteus vulgaris.
- 2. Klebsiella pneumonie.
- 3. Staphylococcus aureus.
- 4. Escherichia coli.

Ans 1

- 122. Which of the following hepatitis viruses is a DNA virus:
- 1. Hepatitis C virus.
- 2. Hepatitis B virus.
- 3. Delta agent.
- 4. Hepatitis E virus.

Ans 2

- 123. The mechanism that protects normal pancreas from autodigestion is :
- 1. Secretion of biocarbonate.
- 2. Protease inhibitors present in plasma.
- 3. Proteolytic enzymes secreted in inactive form.
- 4. The resistance of pancreatic cells.

Ans 3

- 124. All of the following type of lymphoma are commonly seen in the orbit except.
- 1. Non Hodgkin's lymphoma, mixed lymphocytic & histiocytic.
- 2. Non Hodgkin's lymphoma, lymphocytic poorly differentiated.
- 3. Burkitt's lymphoma.
- 4. Hodgkin's lymphoma.

Ans 3

- 125. "Tophus" is the pathognomonic lesion of which of the following condition:
- 1. Multiple myeloma.
- 2. Cystinosis.
- 3. Gout.
- 4. Eale's disease.

- 126. Common ocular manifestation in Trisomy 13 is:
- 1. Capillary hemangioma.
- 2. Bilateral microphthalmos.
- 3. Neurofibroma.

4. Dermoid Cyst.

Ans 1 Ghai

- 127. Haemorrhagic pericacarditis occurs in all of the following conditions except. :
- 1. Transmural myocardial infarction.
- 2. Dissecting aneurysm of aorta.
- 3. Metastatic disease of pericardium.
- 4. Constrictive pericarditis.

Ans 2

- 128. A 60- years man presented with fatigue weight loss and heaviness in left hypochodrium for 6 months. The hemogram showed Hb 10 gm/dL, TLC 5 laks/mm3, platelet count 4 laks/mm3, DLC; neutrophil 55%, lymphocytes 4% montocytes 2% basophiles 6% metamyelocytes 10% myeloytes 18%, promyelocytes 2% and blasts 3%. The most likely cytogenetic abnormality in this case is :
- 1. t (8; 21).
- 2. t (9; 22).
- 3. t (15; 17).
- 4. trisomy 21.

Ans 2

- 129. On sectioning of an organ at the time of autopsy, a focal, wedge-shaped firm area is seen accompanied by extensive hemorrhage, with a red appearance. The lesion has a base on the surface of the organ. This finding is typically of:
- 1. Lung with pulmonary thromboembolism.
- 2. Heart with coronary thrombosis.
- 3. Liver with hypovolemic shock.
- 4. Kidney with septic embolus.

Ans 1

- 130. Upper GI endoscopy and biopsy from lower esophagus in a 48 year old lady with chronic heart burn shows presence of columner epithelium with goblet. The feature is most likely consistent with:
- 1. Dysplasia.
- 2. Hyperplasia.
- 3. Carcinoma in-situ.
- 4. Metaplasia.

Ans 4

.com

- 131. The light brown perinuclear pigment seen on H&F staining of the cardiac muscle fibers in the grossly normal appearing heart of an 83- year old man at autopsy is due to deposition of. :
- 1. Hemosiderin.
- 2. Lipochrome.
- 3. Cholesterol metabolic.
- 4. Anthracotic pigment.

Ans 2

- 132. A renal biopsy from a 56 years old women with progressive renal failure for the past 3 years shows glomerular and vascular deposition of pink amorphous material. It shows apple-green birefringence under polarized light after Congo red staining. These deposits are positive for lambda light chains. The person is most likely to suffer from :
- 1. Rheumatoid arthritis.
- 2. Tuberculosis.
- 3. Systemic lupus erythematosus.
- 4. Multiple myeloma.

133. A 40-year-old man has a chronic cough with fever for several months. The chest radiograph reveals a diffuse reticulonodular pattern. Microscopically on transbronchial biopsy there are focal areas of inflammation containing epithelioid cell granuloma, Langhans giant cells, and lymphocytes. These findings are typical for which of the following type of hypersensitivity immunologic responses:

- 1. Type-I.
- 2. Type-II.
- 3. Type-III.
- 4. Type-IV.

Ans 4

- 134. An adult old man gets a burn injury to his hands. Over few weeks, the burned skin heals without the need for skin grafting. The most critical factor responsible for the rapid healing in this case is :
- 1. Remnant skin appendages.
- 2. Underlying connective tissue.
- 3. Minimal edema and erythema.
- 4. Granulation tissue.

Ans 4

- 135. A 12 year old girl complains of pain persisting in his left leg. For several weeks with a low grade fever. A radiograph reveals a mass in the diaphyseal region of the left femur with overlying cortical erosion and soft tissue extension. A biopsy of the lesion shows numerous small round cells, rich in PAS positive diastase sensitive granules. The most likely histological diagnosis is:
- 1. Osteogenic sarcoma.
- 2. Osteoblastoma.
- 3. Ewing's sarcoma.
- 4. Chondroblastoma.

Ans 3 (PAS positive diastase resistant granules seen in Hereditary haemocromatosis in Liver biopsy)

- 136. In a 2 months old infant undergoing surgery for biliary atresia, you would avoid one of the following anaesthetic:
- 1. Thiopentone
- 2. Halothane.
- 3. Propofol.
- 4. Sevoflurance.

Ans?

- 137. The ideal muscle relaxant used for a neonate undergoing porto-enterostomy for biliary atresia is:
- 1. Altracurium.
- 2. Vecuronium
- 3. Pancuronium.
- 4. Rocuronium.

Ans?

- 138. Visual analogue scale (VAS) is most widely used to measure :
- 1. Sleep.
- 2. Sedation.
- 3. Pain intensity.
- 4. Depth of Anaesthesia.

Ans 3

- 139. Sodium 2-mercapto ethance sulfonate (mesna) is used as a protective agent in :
- 1. Radiotherapy.
- 2. Cancer chemotherapy.
- 3. Lithotrypsy.
- 4. Hepatic encephalopathy.

- 140. During laryngoscopy and endo-tracheal intubation which of the maneuver is not performed:
- 1. Flexion of the neck.
- 2. Extension of Head at the atlanto-occipital joint.
- 3. The laryngoscope is lifted upwards levering over the upper incisors.
- 4. In a straight blade laryngoscope, the epiglottis is lifted the tip.

- 141. In a young patient who had extensive soft tissue and muscle injury, which of these muscle relaxants used for endotracheal intubation might lead to cardiac arrest:
- 1. Atracurium.
- 2. Suxamethonium.
- 3. Vecuronium.
- 4. Pancuronium.

Ans 2

- 142. The diuretic group that does not require access to the tubular lumen to induce diuresis is :
- 1. Carbonic anhydrase inhibitor.
- 2. Na-Cl symport inhibitor.
- 3. Mineralocorticoid antagonist.
- 4. Na-K symport inhibitor.

Ans 3

- 143. A vasopressin analogue does not produce therapeutic effect through vasopression V-2 receptor in which of the following:
- 1. Central diabetes insipidus.
- 2. Bleeding esophageal varices.
- 3. Type I van Willebrand's disease.
- 4. Primary nocturnal enuresis.

Ans 2 [See AIPPG download section at www.aippg.com/pg/.]

- 144. Regarding neonatal circumcision, which one of the following is true:
- 1. It should be done without anaesthesia, as it is hazardous to give anaesthesia.
- 2. It should be done without anesthesia, as neonates do not perceive pain as adult.
- 3. It should be done under local anaesthesia only.
- 4. General anaesthesia should be given to neonate for circumcision as they also feel pain as adult.

Ans 3 as per CPDT but lee says that GA should be given normally.

- 145. The following statement is not true about the use of clonidine in the treatment of hypertension.:
- 1. Reduction in central sympathetic outflow.
- 2. Increase in LDL-cholesterol in prolonged use.
- 3. Sedation ad xerostomia are common side effects.
- 4. It can be combined with vasodilators.

Ans 2 AI PP G

- 146. The following is not true about the use of beta-blockers in heart failure:
- 1. It should be initiated at a very low dose.
- 2. It is most effective in new-onset decompensated heart failure.
- 3. Slow upward titration of dose is required.
- 4. Carvedilol is most widely used in this condition.

- 147. The following statement is not true about sotalol:
- 1. It is a non-selective beta-blocker.
- 2. It prolongs action potential duration troughout the heart.
- 3. It is excreted through bile following hepatic metabolism.
- 4. Polymorphic ventricular tachycardia is a common side effect.

Ans 4 [A I P P G]

- 148. For drugs with first-order kinetics, the time required to achieve steady state levels can be predicted from :
- 1. Volume of distribution.
- 2. Half life.
- 3. Clearance.
- 4. Loading dose.

Ans 2 (4 and half life req //)

- 149. All of the following drugs are metabolised by acetylation except. :
- 1. INH.
- 2. Sulfonamides.
- 3. Ketoconazole.
- 4. Hydralazine.

Ans 3

- 150. All the following cephalosporins having good activity against Pseudomonas aerugenosa except:
- 1. Cephadroxil.
- 2. Cefepime.
- 3. Cefoperazone.
- 4. Ceftazidime.

Ans 1

Click here to contribute to aippg.com (A new window will open)

- 151. Low dose progestational contraceptives primarly act on. :
- 1. Oviductal motility.
- 2. Uterine endometrium.
- 3. Cervix.
- 4. Pituitary.

Ans 3

- 152. There is a mid-cycle shift in the basal body temperature (BBT) after ovulation in women. This is caused by :
- 1. FSH-peak.
- 2. LH-peak.
- 3. Oestradiol.
- 4. Progesterone.

Ans 4

- 153. Various cells respond differentially to a second messenger (such as increased CAMP) because they have different.
- 1. Receptors.
- 2. Enzymatic composition.
- 3. Nuclei.
- 4. Membrane lipids.

Ans 1

- 154. A 60 year old hypertensive patient on Angiotensin II receptor antagonists (losartan) is posted for hernia repair surgery. The anti-hypertensive drug should be :
- 1. Continued till the day of operation.
- 2. Discontinued 24 hrs. preoperatively.
- 3. Discontinued one week preoperatively.
- 4. Administered in an increased dosage on the day of operation.

Ans 2 (this is done to prevent Hypotension)

155. Infertility is a common feature in 'Sertoli cell only' syndrome, because:

- 1. Too many Sertoli cells inhibit spermatogenesis via inhibin.
- 2. Proper blood -testis barrier is not established.
- 3. There is no germ cells in this condition.
- 4. Sufficient numbers of spermatozoa are not produced.

- 156. Most accurate measurement of extracellular fluid volume (ECF) can be done by using:
- 1. Sucrose.
- 2. Mannitol.
- 3. Inulin.
- 4. Aminopyrine

Ans 3

- 157. A shift of posture from supine to upright posture is associated with cardiovasucular adjustments. Which of the following is NOT true in this context:
- 1. Rise in central venous pressure.
- 2. Rise in heart rate.
- 3. Decrease in cardiac output.
- 4. Decrease in stroke volume.

Ans 3

- 158. Dystrophic gene mutation leads to:
- 1. Myasthenia gravis.
- 2. Motor neuron disease.
- 3. Poliomyelitis.
- 4. Duchenne Muscular Dystrophy.

Ans 4

- 159. Osteoclast has specific receptor for:
- 1. Parathyroid hormone.
- 2. Calcitionin.
- 3. Thyroxin.
- 4. Vit D3.

Ans 2

- 160. Which of the following is not a usual feature of right middle cerebral artery territory infarct?
- 1. Aphasia.
- 2. Hemiparesis.
- 3. Facial weakness.
- 4. Dysarthria.

Ans 1

- 161. The treatment of choice in Attention Deficit Hyperactivity Disorder is :
- 1. Haloperidol.
- 2. Imipramine.
- 3. Methylphenidate.
- 4. Alprazolam.

Ans 3

- 162. The following is a Schneider's first rank symptom:
- 1. Persecutory delusion.
- 2. Voices commenting on actions.
- 3. Delusion of guilt.
- 4. Incoherence.

Ans 2

163 A middle aged man presented with pain in back, lack of interest i recreational activities, low mood,

lethargy, decreased sleep and appetite for two months. There was no history suggestive of delusions of hallucinations. He did not suffer from any chronic medical illness. There was no family history of psytchiatric illness. Routine investigations including haemogram, renal function tests, liver function testsm electrocadiogram did not reveal any abnormality. This patient should be treated with:

- 1. Haloparidol.
- 2. Sertraline.
- 3. Alprazolam.
- 4. Olanzapine.

Ans 3

164. An elderly house wife lost her husband who died suddenly of Myocardial infarction couple of years ago. They had been staying alone for almost a decade with infrequent visits from her son and grandchildren. About a week after the death she heard his voice clearly talking to her as he would in a routine manner from the next room. She went to check but saw nothing. Subsequently she often heard his voice conversing with her and she would also discuss her daily matters with him. This however, provoked anxiety and sadness of mood where she was preoccupied with his thought. She should be treated with:

- 1. Clomipramine.
- 2. Alprazolam.
- 3. Electroconvulsive therapy.
- 4. Haloperidol.

Ans 4

165 Yawning is a common feature of

- 1. Alcohol withdrawal
- 2. Cocaine withdrawal
- 3. Cannabis withdrawal
- 4. Opioid withdrawal

Ans 2

166 The differential diagnosis of retinoblastoma would include all except.

- 1. Persistent hyperplastic primary vitreous
- 2. Coat's disease.
- 3 Retinal astro cytoma
- 4. Retinal detachment

Ans 4 [ref CPDT page 813 ed 15th] . "leucoria is the most common sign(60%) in retinoblastoma, D/d of leucoria includes Toxocara canis granuloma, astrocytic hamartoma, retinopathy of prematurity, coats disease, retinopathy of prematurity, persistant hyperplastic primary vitreous."

Also rarely in 7 % patients painful red eye with glaucoma, hyphema, or proptosis is the initial manifestation.

Imp about retinoblastoma: Biopsy not needed for diagnosis: characterstic features on ophthalmologic examination are intraocular calcification and vitreous seeding. Retinoblastoma can undergo spontaneous remission (Q) Also read question in past papers on aippg.com about treatment of retinoblastoma.

Reference # 2 kanski 5th ed.page 339 and 340 table courtsey **Ranjita Pallavi**,K.J.Somaiya college; Mumbai.

167 Which of the following imaging modality is most sensitive to detect early renal tuberculosis.

- 1. Intravenous urography
- 2. Ultrasound
- 3. Computed tomography
- 4. Magnetic resonance imaging

Anc 1

168. A young man with tuberculosis presents with massive recurrent hemoptysis. For angiographic treatment which vascular structure should be evaluated first.

- 1. Pulmonary
- 2. Bronchial artery

- 3. Pulomary vein
- 4. Superior vena cava

Ans 2 CMDT page 218 ed 2003

169 Which one of the following imaging modalities is most sensitive for evaluation of extra- adrenal phaeochromocytoma.

- 1. Ultrasound
- 2. CT
- 3. MRI
- 4. MIBG scan

Ans 4

170 On 3 phase 99mTc-MDP bone scan, which of the following bone lesions will show least osteoblastic activity.

- 1. Paget's disease
- 2. osteoid Osteoma
- 3. Fibruous Displasia
- 4. Fibrous cortical defect

Ans 4

- 171. Use of tamoxifen in carcinoma of breast patients does not lead to the following side effects.
- 1. Thromboembolic events
- 2. Endometrial Carcinoma
- 3. Cataract
- 4. Cancer in opposite breast

Ans 4

- 172 For the treatment of deep seated tumors, the following rays are used.
- 1. X- rays and Gamma- rays
- 2. Alpha rays and Beta -rays
- 3. Electrons and positrons
- 4. High power laser beams

Ans 1 (4??)

- 173 Stereotactic Radio-surgery is a form of:
- 1. Radiotherapy
- 2. Radioiodine therapy
- 3. Robotic surgery
- 4. Cryo Surgery

Ans 1 This is focused high dose radiation to destroy tumors less than 3 cm.

- 174 Which of the following is not an oncological emergency
- 1. Spinal cord compression.
- 2. Superior venacaval syndrome
- 3. Tumorlysis syndrome
- 4. Carcinoma cervix stage- III"B" with Pyometra.

Ans 4

- 175 The level of alpha fetoprotein is raised in all of the following except.
- 1. Cirrohosis of liver.
- 2. Hepatocellur carcinoma
- 3. Yolksac tumor
- 4. Dysgerminoma

Ans 4 (Dr.Maniah Kasliwal, AIIMS) AFP is raised in the following conditions hepatitis, cirrhosis, hepatocellular carcinoma, open neural tube defects, germ cell tumours (not pure seminoma) and yolk sac tumour.

176 Aniseikonia means:

- 1. Difference in the axial length of the eyeballs.
- 2. Difference in the size of corneas
- 3. Difference in the size of pupils
- 4. Difference in the size of images formed by the two eyes.

Ans 4

177. Ophthalmoplegic migraine means:

- 1. When headache is followed by complete paralysis of the IIIrd and VI nerve on the same side as the hemicrania
- 2. When the headache is followed by partial paralysis of the IIIrd nerve on the same side as the hemicrania with out any scotoma.
- 3. Headache associated with IIIrd, IVth and VIth nerve paralysis.
- 4. Headache associated with optic neuritis

Ans 3. In Ophthalmoplegic Migraine headache occurs in conjunction with diplopia. As the intensity of an ipsilateral severe headache subsides after a day or more, paresis of 1 or more of cranial nerves III, IV, and VI occurs. The third cranial nerve is affected in about 80% of cases, initially with ptosis and then oculomotor paresis, which is usually complete but may be partialq. This is usually transient; but may outlast pain for a few weeks. Other symptoms are vomiting, nausea. CMDT also says that ophthalmic division of V CN may be affected. MYDRIASIS may occur in 50% cases.

Important about Ophthalmoplegic Migraine: In ADULTS if it occurs always consider the possibility of aneurysms.(these are very rare in childhood). Exclude Other D/D by imaging including--Tolosa-Hunt syndrome q (granulomatous inflammation in the cavernous sinus), orbital pseudotumor (an idiopathic infiltration of orbital structures with chronic inflammatory cells), Diabetic cranial neuropathy.

References

Evans RW. Headaches during childhood and adolescence. In: Evans RW, Mathew NT, eds. Handbook of Headache. Philadelphia: Lippincott, Williams, and Wilkins; 2000:chap 7.

Lee AG, Brazis P. Ophthalmoplegic migraine. In: Gilman S, ed. Medlink. Neurobase. San Diego: Arbor Publishing; 2000.

Troost BT, Zagami AS. Ophthalmoplegic migraine and retinal migraine. In: Olesen J, Tfelt-Hansen P,

Welch KMA, eds. The Headaches. 2nd ed. Philadelphia: Lippincott, Williams, and Wilkins; 2000:chap 64.

Medscape: Randolph Warren Evans, MD, 11/30/2000

Ref CMDT 2003 Pg 947, HPIM 15th Page 76

Answer is 3 as choice one specifically mentions complete paralysis that is usually but not always not the case & choice 3 is absolutely correct.

Other Migraine questions:

In CLASSIC migraine Throbbing headache is CONTRALATERAL to visual display. (Contrast to Ophthalmoplegic migraine)

SCOTOMA called as "fortification spectra" Q begins as a small Para central scotoma - expands in a C shape manner. It has scintillating lights around it in a serrated (fortification) form. It expands and disappears out of visual field in 20-25 minutes.

Carotidynia Q is lower jaw/ Facial migraine like headache. (Older age group, with carotid pulsations) Bikersaff"s Migraine: Basilar migraine in young adolescent females with blindness.

Rizatriptanq is the fastest acting Triptan.

Aspirin, NSAIDS, isomethepteneq used to abort mild migraine.

BIOFEEDBACK q therapy is useful in helping patients deal with stress.

Triggering factors include Chocolate, alcohol, Food additives, Bright light, menstrual cycle (around menstruation), anxiety, stress, exercise, OCPs.

178 Surface ectoderm gives rise to all of the following structures except.

1. Lens

- 2. Corneal epithelium
- 3. Conjunctival epithelium
- 4. Anterior layers of iris.

Ans 4 Lens is formed by surface ectoderm. Cornea epithelium is formed by surface ectoderm rest of layers are formed by mesothelium (these are endothelium, descemet's membrane, stroma, bowman's layer. Iris is formed by neuroectoderm - epithelial layers. Blood vessels of iris derived from mesoderm.

Other questions: Retina, Pineal Gland, Neurohypophysis, CNS neurons, preganglionic neurons derived from Neuroectoderm.

Dilator and sphincter pupillae muscles, ciliary muscle, carotid body, most bones of face, skull except occipital bone, bones of middle ear, pia and arachnoid layer, schwann cells, parafollicular cells, postganglionic neurons and odontoblasts derived from NEURAL CREST.

Extraocular muscles, skeletal muscles of head-neck-trunk, muscles of tongue, vertebrae ribs occipital bone and dura matter are derived from PARAXIAL MESODERM

179 Enucleation of the eyeball is contraindicated in

- 1 Endophthalmitis
- 2. Panophthalmitis
- 3. Intraocular tumour
- 4. Painful blind eye

Ans 2

Indications for enucleation are -ABSOLUTE -Retinoblastoma and malignant melanoma. Relative are Painful blind eye following glaucoma, Endophthalmitis, mutilating ocular injuries, anterior staphyloma and pthysis bulbi q

Indications for evisceration are Panophthalmitis, expulsive choroidal hemorrhage and bleeding anterior staphyloma. In Panophthalmitis we prefer evisceration to prevent infection reaching meninges.

180. The treatment of congenital glaucoma is

- 1. Essentially topical medications
- 2. Trabeculoplasty
- 3. Trabeculotomy with trabeculectomy
- 4. Cyclocryotherapy.

Ans 3

- 181. Hypochloremia hypokalemia and alkalosis are seen in:
- 1. Congenital hypertrophic pyloric stenosis
- 2. Hirschsprung's disease.
- 3. Esophageal atresia
- 4. Jejunal atresia

Ans 1

- 182 There is a high risk of renal dysplasia in
- 1. Posterior urethral valves.
- 2. Bladder extrophy
- 3. Anorectal maloformation
- 4. Neonatal sepsis

Ans 1 (ref Schwartz surgery.)

- 183. Cells from the neural crest are involved in all except.
- 1. Hirschsprung's disease
- 2. Neuroblastoma
- 3. Primitive neuroectodermal tumour
- 4. Wilm's tumour

Ans 4

184 A 'Malignant pustule' is a term used for

- 1. An infected malignant melanoma
- 2. A carbuncle
- 3. A rapidly spreading rodent ulcer.
- 4. Anthrax of skin

Ans 4 [neeharika, Aurangabad]

Click here to contribute to aippg.com (A new window will open)

185 A warthin's tumour is:

- 1. An adenolymphoma of parotid gland
- 2. A pleomorphic adenoma of the parotid
- 3. A carcinoma of the parotid.
- 4. A carcinoma of submandibular salivary gland

Ans 1 Warthin's tumour is also known as papillary cystadenoma lymphomatosum. Occurs more in males, age ~ 60 yrs, Diagnosis possible without biopsy by 99Tc pertechnate scan. T/t is superficial parotidectomy.

186 A newborn baby had normal APGAR score at birth and developed excessive frothing and choking on attempted feeds. The investigation of choice is:

- 1. Esophagoscopy
- 2. Bronchoscopy
- 3. MRI chest
- 4. X-ray chest and abdomen with the red rubber catheter passed per orally into esophagus

Ans 4

A I P P G AIIMS Answers

- 187. A new born baby has been referred to the casualty as a case of congenital diaphragmatic hernia. The first clinical intervention is to:
- 1. Insert a central venous pressure line.
- 2. Bag and mask ventilation
- 3. Insert a nasogastric tube.
- 4. Ventilate with high frequency ventilator

Ans 3

188 One year old male child is presented with poor urinary stream since birth. The investigation of choice for evaluation is:

- 1. Voiding cystourethrography (VCUG)
- 2. USG bladder
- 3. Intravenous urography
- 4. Uroflowmetry

Ans 1

- 189. Which of the following statements about peptic ulcer disease is true.
- 1.Helicobacter pylori eradication increases the likelihood of occurrence of complications.
- 2. The incidence of complications has remained unchanged.
- 3. The incidence of Helicobacter pylori re-infection in India is very low.
- 4. Helicobacter pylori eradication does not alter the recurrence ratio.

Ans?

Click here to contribute to aippg.com (A new window will open)

190. Which of the following is not a contraindication for extra corporeal Shockwave Lithotripsy (ESWL) for renal calculi?

- 1. Uncorrected bleeding diathesis
- 2. Pregnancy
- 3. Ureteric stricture
- 4. Stone in a calyceal diverticulum.

Ans 4

191. Which of the following is not an appropriate investigation for anterior urethral stricture?

- 1. Magnetic Resonance Imaging
- 2. Retrograde urethrogram
- 3. Micturating cystourethrogram
- 4. High frequency ultrasound

- 192. The recommended treatment for preputial adhesions producing ballooning of prepuce during micturition in a 2-year-old boy is: -
- 1. Wait and watch policy
- 2. Circumcision
- 3. Dorsal slit
- 4. Preputial adhesions release and dilatation

Ans 3

193 All are correct about potassium balance except.

- 1. Most of potassium is intracellular
- 2. Three quarter of the total body potassium is found in skeletal muscle.
- 3. Intracellular potassium is released into extra- cellular space in response to severe injury or surgical stress.
- 4. Acidosis leads to movement of potassium from extracellular to intracellular fluid compartment.

Ans 4

- 194. Hypocalcaemia characterized by all except.
- 1. Numbness and tingling of circumoral region.
- 2. Hyperactive tendon reflexes and positive Chvostek's sign.
- 3. Shortening of Q-T interval in ECG.
- 4. Carpopedal spasm

Ans 3

- 195 Which of the following not true of gas gangrene.
- 1. It is caused by clostridium perfringens
- 2. Clostridium Perfringens is a gram-negative spore-bearing bacillus.
- 3. Gas gangrene is characterized by severe local pain crepitus and signs of toxemia.
- 4. High dose penicillin and aggressive debridement of affected tissue is the treatment of established infection.

Ans 2 they are gram +ve

196. "Sleep apnea", is defined as a temporary pause in breathing during sleep lasting at least.

- 1. 40 seconds
- 2. 30 seconds
- 3. 20 seconds
- 4. 10 seconds

Ans 4 HPIM 15th page 1520. Sleep apnea is of two types Obstructive & central. Nocturnal

Polysomnography used to diagnose & distinguish between Obstructive & central apnea. (Monitoring of multiple physiological factors during sleep.)

Current pediatric diagnosis and treatment page 30, 15th Ed mentions apnea as "any cessation of respiration longer than 20 sec, or any cessation of respiration with the appearance of cyanosis." Also apnea in neonate most common cause in prematurity. If question comes of apnea of prematurity it is better mark 20 sec otherwise "HARRISON IS ALWAYS RIGHT"

Hypopnoea is defined as decrease in respiration with drop in oxygenated hemoglobin levels by at least 4 %.

197. In a blast injury, which of the following organ is least vulnerable to the blast wave.

- 1. G.I. tract
- 2. Lungs
- 3. Liver
- 4. Ear drum

Ans (3) Ref Bailey & Love . Exp: In Blast injury - Eardrum, Hollow Organs, Lungs are most affected. Liver is spared due to its homogenosity.[Saurabh Tripathi, TN Medical College ,Mumbai; Dipak Gupta, BPKIHS, Nepal]

198 Regarding testicular tumour, the following are false except.

- 1. They are commonest malignancy in older man
- 2. Seminomas are radiosensitive
- 3. Only 25% of Stage 1 teratomas are cured by surgery alone.
- 4. Chemotherapy rarely produces a cure in those with Metastatic disease.

Ans 3 Seminomas are radioSensitive, Slowly growing. [SSS]

199 A young patient presents with history of dysphagia more to liquid than solids. The first investigation you will do is:

- 1. Barium Swallow
- 2. Esophagoscopy
- 3. Ultrasound of the chest
- 4. C.T. Scan of the chest

Ans 1

200. A 45 years old hypertensive male presented with sudden onset severe headache, vomiting and neck stiffness. On examination he didn't have any focal neurological deficit. His CT scan showed blood in the Sylvain fissure. The probable diagnosis is:

- 1. Meningitis
- 2. Ruptured aneurysm
- 3. Hypertensive bleed.
- 4. Stroke

Ans 2?3?

Click here to contribute to aippg.com (A new window will open)

Answers and explanations are copyright ©2003 AIPPG.com
ALL Rights Reserved Worldwide
PLAB INFORMATION HOME PAGE AIIMS Papers

aiims

- Manipal 2004 PG Questions (Partial list only beta version)
 Send more questions/Answers to Contribute@aippg.com

 1.All are true about tubercle bacilli except:
 a)discovered by Thomas Kocher
 b)produces no pigment
 c)grows well at 37°C

 2.Best test to diagnose early pregnancy in modern day
 (1) HCG urine
 (2) HCG serum
- (3) USG
- 3.A 2yr old child presents with jaundice & anemia with increased HbF.Most probable diagnosis is : a)sickle cell anemia
- b)thalassemia
- 4.Blood supply to the TERM uterus is
- $(1)\ 100$
- (2) 200 ml
- (3)600
- 4)1000 ml/min
- 5.Rx of endometriosis in a young infertile lady
- (1) clomiphene
- (2) progestin
- (3) GnRH
- (4) danazol
- 6. Erythroblastosis fetalis occurs in first delivery in
- (1) Rh+ baby
- (2) Rh + transfusion
- (3)Rh +ve mother
- (4)Rh -ve baby
- 7. Agent which increase ICT
- (1) ketamine
- (2) thiopentone
- (3)propofol
- 8. Tubercle bacilli was discovered by:
- a)Robert Koch
- b)Louis Pasteur
- c)John snow
- 9.In which stage of labour 'stage of PHYSIOLOGICAL chills' occurs:
- (1) stage-1
- (2) stage-2
- (3) stage-3
- (4) stage-4
- 10. Most common Cause of death in ecclampsia is (1) intracerebral hage
- (2) acute renal failure
- 11. Pseudomeigs syndrome is seen in
- a)fibroid
- b)ovarian tumor

- Manipal 2004 PG Questions Mahe pg question 2004 Answers 12. A 35yr old asymptomatic female, has a small nodule at the domeof the uterus, which has gradually increased in size over last 4yrs. She is in oethrwise normal health. Most prbly it is: a)congenital anomaly b)a benign neoplasm c)a malignant neoplasm 13. Most important prognostic factor of carcinoma (1) grade (2) stage (3) mitotic index (4) metastasis 14. Alcoholic hepatitis shows (1) malory hyaline (2) lewy body (3) negri body
 - 15. Mosst important prognostic factor of carcinoma
 - (1) grade
 - (2) stage
 - (3) mitotic index
 - (4) metastasis
 - 16. All are seen in Anemia of chronic disease EXCEPT
 - (1) decreased Fe
 - (2) decreased ferritin
 - (3) microcytic hypochromic anemia
 - (4) transferrin
 - 17. Wein-Reid test is for
 - (1) abruptio pl
 - (2) pl previa
 - (3) succunturiate
 - (4) vasa previa
 - 18. Weid Reiner test is done to diagnose
 - (1)abruptio placenta
 - (2) placenta previa
 - (3)placenta succunturiata
 - (4) vasa previa
 - 19. All can be seen in HIV positive individual except:
 - a)Kaposi's Sarcoma
 - b)primary CNS lymphoma
 - c)Invasive Ca Cervix
 - d)small cell Ca lung
 - 20. Length of duodenum is:
 - a)10cm
 - b)15cm
 - c)25cm
 - d)30cm
 - 21. Post spinal head-ache is treated by
 - (1) blood patch
 - (2) head up position

(3

22. True about Meckel's diverticulum is:

a)present in mesenteric border

b)all 3 layers of muscles are present

c)treated by diverticulectomy & invagination of stump as done in appendicectomy

23. The structure preserved in modified radical mastectomy is:

a)pectoralis major

b)internal mammary artery

c)axillary nerve

d)lymphatics

24. Most important prognostic factor in malignant mealnoma is :

a)tumor size

b)tumor thickness

c)irregular margin

d)haemorrhage

25. Balint's syndrome is chracterised by all except:

a)aphasia

b)oculomotor apraxia

c)optic ataxia

d)simultagosia

26. Satellite lesions in malignant melanoma is due to :

a)vascular spread

b)tumor embolization

c)lymphatic permeation

27. Vibrio cholera produces its pathogenetic effects by:

a)exotoxin

b)enterotoxin

c)endotoxin

28. Congenital pyloric stenosis is:

a)due to hypertrophy of pyloric antral circular muscles

b)vomitus bile stained

c)treated by removing the hypertrophied pylorus & reanastomosis

29. In chronic pancreatitis not seen is:

a)parenchymal calcification

b)hypercalcemia

c)respiratory insufficiency

d)pancreatic abscess

30. Right testicular vein drains into:

a)right renal vein

b)left renal vein

c)IVC

d)internal iliac

31. Cortical mastoidectomy is absolutely indicated in:

a)CSOM-safe ear

b)severe ASOM

c)A/c coalescent mastoiditis

d)serous otitis media

(Manipal Answers 2004)

- 32. A 40 yr old multigravida with multiple fibroids in the lower segment of uterus in 3rd trimester. Most appropriate management wud be:
- a)vaginal delivery
- b)classical caesarean
- c)lower segment caesarean
- d)classical caesarean with hysterectomy
- 33. True about Warthin's tumor is:
- a)rare & most commonly affects submandibular gland
- b)on technetium scan shows as cold spot
- c)intensely eosinophilic cytoplasm with double layered columnar cells
- d)nodular & firm
- 34. Ectopic gastric mucosa is the main cause of ulcer in:
- a)duodenum
- b)jejunum
- c)Meckel's diverticulum
- d)colon
- 35. Streptococcous causes all except:
- a)erysipelas
- b)psoriasis
- c)scarlet fever
- d)toxic shcok syndrome
- 36. Angular conjunctivitis is caused by:
- a)Moraxaella
- b)phylectunar conjunctivitis
- c)tubercle bacilli
- 37. Maintenance dose of digoxin:
- a)0.25ìgm
- b)2.5 igm
- c)250ìgm
- d) none of the above
- 38. Dendritic corneal ulcer is characteristically caused by:
- a)fungus
- b)herpes simpex
- c)pneumococous
- d)pseudomonas
- 39. Ultrashort acting action of thiopentone is due to
- (1) redistribution
- (2)fast metabolism
- (3)rapid excretion
- 40. Pulmonary embolism may present as:
- a)pleuritic chest pain
- b)hempotysis always present
- c)hemorrhagic pleural effusion always
- d)always an abnormal chest X ray
- 41. Components of Biophysical profile all except
- (1) ?placental maturity index

c)antibody & immune complex mediated damage

50. Trauma Score does not takes into account:

b)cytoadherence

d)all of the above

d)respiratory rate

b)heart rate

c)bp

a)Glasgow coma scale

51. On 8th May 1980, WHO declared the eradication of: a)polio b)small pox c)measles d)chicken pox 52. Erythema marginatum is seen in: a)measles b)rheumatic fever c)rubella 53. most effective drug in leprosy for persisters is: a)dapsone b)rifampicin c)clofazimine 54. Reversal reaction is charcterise by all except: a)increased multiplication of lepra bacilli b)lesions become erythematous & painful c)irreversible destruction os axons of the affected nerves d)seen in BL types 55. hyperkalemia with metabolic alkalosis is seen in: a)RTA type 1 b)RTA type 2 c)RTA type 4 56. Capsulated yeat fungus is: a)histoplasma b)cryptococcus neoformans 57. +ve tuberculin test means: a)presence of active infection b)high susceptibility to infection c)either d)none 58. Most important criteria in reading a tuberculin test is: a)erythema b)induration c)erythema+ induration a ip p g. co m 59. Fertilization usually takes place in: a)uterus b)medial part fallopian tube c)lateral part fallopian tube d)ovary 60. Fallopian tube length is: a)2cm b)3-4cm c)10-12 cm d)25 cm 61. A 15yr old boy with mass shaft of tibia complains of pain in the limb & fever. Histopatholgy shows small round cells.Most probable diagnosis is:

a)ewing's sarcoma

69. Passing decidual cast is characteristic of:

a)missed abortion

b)threatened abortion

c)tubal abortion

d)incomplete abortion

70. A 40yr old female with h/o brownis vaginal discharge which is ometimes foul smelling. There is previous history of abortions. She complains of hemoptysis & the chest Xray & blood lab studies are highly suggestive. Most probable diagnosis is:

a)endometrial carcinoma

b)chorio carcinoma with lung secondaries

- a)maxillary sinus
- b)anterior ethmoid
- c)middle ethmoid
- d)posterior ethmoid
- 73. Vomiting in poisoning is induced by
- (1) Apomorphine injection
- (2) Ipece
- (3)copper sulphate
- (4) sodium chloride
- 74. Nasal endoscopic surgery is used for the teatment of:
- a)maxillary polyps
- b)chronic sinusitis
- c)ethmoidal carcinoma
- 75. Unexplained apyrexial acute onset dypnoea in a child is suspected as:
- a)foreign body tracheobronchial tree
- b)pneumonia
- c)epiglottitis
- d)asthma
- 76. An asicite fluid with protein > 2.8gm% & serum ascites albumin gradiaent > 1.Most probable diagnosis is :
- a)CCF
- b)nephrotic syndrome
- c)malignancy
- d)cirrhosis
- 77. A 35yr old female with anemia ,bleeding tendency,with 20% blasts in circulation.DIC is diagnosed.Most probable reason cud be:
- a)CLL
- b)promyelocytic leukemia M3
- c)monocytic leukemia M5
- d)lymphoblastic leukemia
- 78. All are seen in calcium deficient states except:
- a)increased calcitonin
- b)increased mobilization from bones
- c)increased absorption from intestines
- d)decreased reabsorption from renal tubules
- 79. Calcium absorption is increased by the presence of:
- a)oxalates
- b)1,25 dihydroxycholecalciferol
- 80. A lady 1 week after delivery comes with lability of mood
- (1) post partum blue

- (2) post partum psychosis
- (3) post part depression
- (4)
- 81. A 40 yr old male presents with anemia, enlarged spleen. Peripheral smear shows large lymhocytes which are TRAP positive. Most probable diagnosis is:
- a)acute lymhoblastic leukemia
- b)hairy cell leukemia
- c)CML
- 82. Pleural effusion is seen in all except:
- a)Pneumocystis Carinii pneumonia
- b)tuberculosis
- c)synpneumonic effusion
- 83. Most effective drug in TB for persisters?
- a.INH
- B.rifampicin
- c.pyrazinamide.
- d. capreomycin.
- 84. All are tributaries of coronary sinus except:
- a)small cardiac vein
- b)great cardiac vein
- c)anterior cardiac vein
- d)middle cardiac vein

Send more questions/Answers to Contribute@aippg.com

Visit our forums <u>PLAB forums</u>, <u>Dental PG forums</u>, <u>USMLE forums</u>. For more papers visit <u>PG Downloads Section</u>, <u>PLAB DENTAL PG</u>
© 2001-2005 <u>AIPPG®.COM</u>
All rights reserved worldwide

AIPPG PGI 2003 Solved paper. PGI chandigarh answers with some explanations.

- Q1. A 24 yr old patient was brought to emergency department with a history of trauma, blood pressure 100/60 mm of Hg and tachycardia. Bedside USG revealed splenic laceration. I.V. Fluids were administered and his blood pressure stabilized at 120/70mm of Hg. Further management includes?
- A. Monitoring and surgery only if patient deteriorates
- B. Immediate laparotomy and splenic repair
- C. Immediate laparotomy and splenectomy
- D. Laparoscopic splenic repair

Ans: A, D

- Q2.True about Barret's oesophagus is/are?
- A. Causative agent is Herpes virus
- B. Occurs due to chronic reflux oesophagitis
- C. Is associated with oesophageal varices
- D. Here squamous epithelium is replaced with intestinal type
- E. Is a premalignant condition

Ans: B, D, E

- Q3.Catheter insertion per urethra, is done in all of the following conditions, except?
- A. BPH
- B. Urethral trauma
- C. Prostatic cancer
- D. Postoperative retention of urine
- E. Urethral stricture

Ans: B

- Q4. The true statement (s) about hernia is/are?
- A. Inguinal Hernias are more common on the right side
- B. Femoral hernia is the commonest type in females
- C. Femoral hernia is more common in females
- D. Strangulated hernia may be asymptomatic
- E. Strangulation is more common in a direct inguinal hernia

Ans: A, C, E

- Q5.For diagnosis in a patient presenting with a breast lump, the best investigation is?
- A. FNAC
- B. Bidirectional mammorgraphy
- C. CT Scan
- D. MRI
- E. Angiography

Ans[a]

- Q6. The major criteria four HIV include?
- A. Cough > 1 months-----minor criteria
- B. Diarrhoea > 1 months
- C. Weight loss > 10%
- D. Fever > 1 months
- E. Oropharyngeal candidiasis-----minor criteria

Ans: [B], [C], [D]

- Q8. The following induce weakness in the contraction of the heart?
- A. Hypocalcemia
- B. Hyopphosphatemia
- C. Hyperkalemia
- D. Metabolic acidosis

E. Respiratory alkalosis

Q10. Complete palsy of the third cranial nerve is associated with?

A. Preservation of accomodation

B. Ptosis

C. Paralysis of superior and inferior rectus

D. Dilated pupils

E. Medial deviation of eyes

Ans: B, C, D, [ref: basak]

{Preservation of accommodation: papillary reaction and accommodation preserved bcoz E.W.N normal

[e]: lateral rectus acting so deviated outward}

Q13. Snow ball opacities in the vitreous humor, are seen in the eye in?

A. Anterior uveitis

B. Endothelial dystrophy

C. Pars planitis

D. Retinitis pigmentosa

E. Rheumatoid arthritis

Q14. A patient of retinal detachment may be investigated by?

A. Direct ophthalmoscopy

B. Indirect ophthalmoscopy

C. USG

D. Gonioscopy

E. Triple mirror test

ans: B,E,C,D [ref: basak]

{Indirect ophthalmoscopy: used to enhance visualization of extreme peripheral retina. USG: Used if media

hazy. Triple mirror test; to check breaks in retina and vitreous condition}

Q15. The substance used in intraocular lens is?

A. Glass

B. Fibre

C. Methyl polysiloxane

D. Poly methyl metharcylate

E. Silicone

ans: D,E [REF:BASAK]

SILICONE USED 4 FOLDABLE LENSES, ALSOpoly hydroxy ethyl metha acryl ate.

Q16. Among the following, the tests that would be useful to diagnose a case of cataract include?

A. USG

B. Slit lamp examination

C. Contrast sensitivity

D. Colour vision test

E. Gonioscopy

Ans:A,B,D

A.USG-----to calculate power of lens to be placed and check retina and vitreous

B. Slit lamp examination----4 detail examination of eye and to know type of cataract

C Colour vision test-----part of macular function test

d. Tonomretry done to check IOP if any abnormality found then gonioscopy.

Q17. Features of spring catarrah include?

A. Arlt's line

B. Horner's spots

C. Tantra's spots

D. Follicular hyperplasia

E. Papillary hyperplasia

Ans: A, B, E [REF:BASAK] REST R SEEN IN TRACHOMA AIPPG PGI 2003 Solved paper..PGI Answers Q18. True statement about rigor mortis includes all of the following, except? A. First appears in the neck B. During summer starts by 24 - 48 hrs C. During winter starts by 48 - 72 hrs D. Appears and disappears in ascending and descending order E. Occurs early following drowning Q19. Putrefaction is delayed in poisoning due to? A. Arsenic B. Mercury C. Nitric acid D. Lead E. Iron Ans: A Q20. Activated charcoal is used in poisoning with? A. Alcohol B. Arsenic C. Barbiturates D. Lead E. Mercury ans: [b], [c] Q21. A patient is brought with opium poisoning. The antagonists to opium include? A. Buprenorphine B. Meptazinol C. Nalorphine D. Neostigmine E. Pyridostigmine Ans: C Q22. Among the following, the ones that are organophosphates include? A. Dieldrin B. Kepone C. Malathion D. Parathion E. Propoxur ans:C,D [ref:park] Dieldrin ----organochlorine Kepone----organochlorine Propoxur----carbamate Other commonly asked Opcompds 1.chlorthione 2.diazinone 3.feninthione 4.abate 5.fenitrothione Q23. Among the following, the drugs that are of use in a case of Ectopic pregnancy include? A. Adriamycin B. Actinomycin D C. Cyclophosphamide D. Methotrexate E. Potassium fluoride Ans: D Potassium chloride can also be used.

http://www.aippg.com/AIPPG%20PGI%202003%20Solved%20paper.htm[12/09/2011 18:50:08]

A. USG

B. Levels of progesterone

Q24. The tests that may help to know the occurence of ovulation in a female include?

- C. Temperature changes
- D. Levels of oestradiol
- E. Examination of cervical mucus

ans:A,B,C,E

USG ---- ova can be seen, ruptured ovarian membrane

Levels of progesterone-----increased becoz of stimulation by LH

Temperature changes----- inc in body temp by 0.5°C

Examination of cervical mucus----- spinbarkeit phenomenon, excessive strechability

Q25. True about Complete Hydatidiform mole?

- A. it is associated with Diploidy-----complete mole[46xx]
- B. it is associated with Triploidy-----partial mole
- C. it is treated with cyclophosphamide-----methotrexate used
- D. Malignant change is seen in 2% cases----2-10%
- E. it is associated with abortion

ans: [a] ,[d], [ref: dutta]

- Q26. True about Stein Levinthal syndrome is?
- A. Seen in postmenopausal women
- B. May present with amenorrhoea / oligomenorrhoea
- C. Follicular cysts may be present
- D. LH levels are increased
- E. There is hypertrophy of theca interna

Ans: B, C, D

- Q27. True abotut testicular feminization syndrome is/are ?
- A. 46 XY
- B. 46 XX
- C. Female genitalia
- D. Ambigous genitalia
- E. Well developed mullerian structures

ans: A, C

Phenotypically male with well dev breasts but lack axillary and pubic hair. Small blind vagina, mullerian dysgenesis.

Testis sec testosterone present.

- Q28. The engaging diameter in brow presentation is?
- A. Mentovertical
- B. Submentovertical
- C. Suboccipitofrontal
- D. Suboccipitobregmatic
- E. Submentobregmatic

Ans. A, B

- Q29. The causes of Breech presentation are?
- A. Placenta praevia
- B. Previous caesarian section
- C. Contracted pelvis
- D. Oligohydramnios
- E. Hydrocephalus

Ans: A, C, D, E

- Q30. Management of a 26 yrs woman with dead fetus in transverse lie, with hand prolapse, now in second stage of labour, includes?
- A. Decapitation
- B. Craniotomy
- C. Amniotomy
- D. Caesarian section

```
E. Cleidotomy
ans: [a], [d]
Q31. reatment of Cervical CIS in a 45 yrs old woman presenting with bleeding per vaginum, includes?
A. Cautery
B. Conization
C. Cyclophosphamide
D. Cryosurgery
E. Laser surgery
ans:B
best tratment in this case will br hysterectomy .[a], [d], [e] r done in CIN I & II.
Q32. Diabetes mellitus in pregnancy, is associated with following abnormalities in the foetus?
A. VSD
B. IUGR---- generally big baby
C. Hypocalcemia
D. Hyperglycemia----- hypoglycemia
E. Neural tube defects
ans: [c],[a], [e]
Other metabolic abnormalities
1.dec Mg
1. inc bilirubin
2. sacral agenesis highly specific of diabetic mother
Q33. Foetal cardiac motion can be observed by transvaginal USG, at early as?
A. 4 weeks
B. 6 weeks
C. 7 weeks
D. 8 weeks
E. 10 weeks
Ans:[b]
for transabdominal scan ---- 7 wks
Q34. In a woman suffering from Complicated PID, the treatment modalities include?
A. Culdocentesis-----colpotomy is done for pelvic abscess
B. Broad spectrum antibiotics
C. Laparoscopic assisted vaginal hysterectomy-----trans abdominal hysterectomy in chronic cases. Not
laproscopic becoz excess adhesions
D. Laparotomy
E. Drainage of Tubo-ovarain abscess
ans:[b],[d],[e]
Q35. The etiologic agent implicated in causation of carcinoma of cervix is?
A. HPV types - 6, 11
B. HPV types - 11, 22
C. HPV types - 16, 18
D. HPV types - 21, 22
E. HPV types - 31, 33
ans:[c],[e]
Q36. Cervicits may be caused by?
A. Staphylococci
```

Ans: D,E most common cause is gonorrhoea [ref: robbins]

B. Pseudomonas C. Candida albicans D. Trichomonas vaginalis E. Chlamydia trachomatis

PPG PGI 2003 Solved paperPGI Answers
Q37. True statement (s) about bacterial vaginosis include? A. pH of vaginal is < 4.5 > 4.5 B. Amine test is positive fishy odour C. Clue cells are seendiagnostic D. No pus cells are seen in the dischargeno WBC E. Metronidazole is used in treatment Ans:[b],[c],[d],[e] [ref: Shaw}
Q38. True about Intrahepatic cholestasis in pregnancy is/are ? A. Jaundice is present B. Pruritus is a feature C. Associated with increased maternal mortality D. Associated with increased foetal abnormality E. Serum bilirubin is < 5mg/dL ans: [a], [b],[e] It is 2nd MC cause for jaundice in pregnancy.first being viral hepatitis.occurs MC in last trimester . resolves within 2 wks postpartum.
Q39. A 22 year old lady gave birth to a 2.2 kg baby. Her date of LMP was not known. The approximate age of the baby can be calculated using? A. Helix of ear B. Birth weight C. Articular cartilage D. Anterior fontanelle E. Sole crease
Q40. The immunoglobin that can be transferred to the foetus transplacentally is? A. IgA B. IgG C. IgM D. IgE E. IgD
Ans: B Q41. The immunoglobulin activating classical complement pathway is? A. IgG B. IgD C. IgAactivates alternative pathway D. IgM E. IgE ans: [a] ,[d] ref:ananthnarayan
Q42. A non-alcoholic, diabetic patient with increased serum ferritin levels and hyperpigmentation, may be suffering from ? A. Aceruloplasminemia B. Atransferrinemia C. Sideroblastic anaemia D. Thalassemia E. Wilson's disease
Ans: B ref to haemochromatosis
Q43. Diabetes mellitus is associated with all of the following except? A. Encephalopathy B. Myopathy C. Myelopathy

Q44. A patient presented with headache, and his blood pressure was found to be 190/120. The management may be with?

D. Myelitis E. Neuropathy

Ans: C, D

- A. Beta blockers
- B. Oral enalapril
- C. Sublingual nifedipine
- D. Intravenous enalapril
- E. I.V. nitroglycerine

Ans: B, c, a

Q45. The hormone that is predominantly secreted by an extra-adrenal phaeochromocytoma is?

- A. Dopamine
- B. Norepinephrine
- C. Epinephrine-----if associated with MEN or in intraardrenal tumor
- D.phenylalanine
- E. VMA

Ans: b

Q46. There is an association of pulmonary hypertension with?

- A. Myocardial infarction
- B. Bronchial asthma
- C. Congestive cardiac failure
- D. Interstitial lung fibrosis
- E. Mitral stenosis

Ans: A, B, C, D, E

Q47. Paraneoplastic effects in a patient of bronchogenic carcinoma, include?

- A. Addison's disease
- B. Cushing's syndrome
- C. Hypercalcemia
- D. Jaundice
- E. Lytic bone lesions

Ans: A, B, C,

Q48. "Susruha Samhita" was translated by?

- A. Bernard
- B. Bagha bhatta
- C. Milliard
- D. Celsius
- E. Maurice

Q49. A patient was brought to the emergency with dehydration, Blood pressure was 90/70 mm of Hg, and blood examination revealed a pH of 7.28. Further management includes?

- A. Adrenaline injection
- B. Potassiym supplementation
- C. Dopamine infusion
- D. Bicarbonate injection
- E. I.V. fluids to correct dehydration

ans: [e]

Q50. Acute injury to lungs is associated with?

- A. pericardial effusion
- B. pulmonary parenchymal oedema
- C. normal pulmonary capillary wedge pressure
- D. selective dilatation of pulmonary blood vessels
- E. Shunting of blood

Ans: B,C,D, E case of A.R.SD

Q51. Vanishing bile duct syndrome is assciated with?

- A. Polyarteritis nodosa
- B. Graft verus host disease
- C. Hepatitis C
- D. Sarcoidosis
- E. Non cirrhotic portal fibrosis

Also called ALEGILLE SYNDROME

Q52. Scraping of the skin is useful in diagnosis of which of the following: A. Botryomycosis B. Coccidiodomycosis C. Dermatomycosis D. Herpes virus infection E. Sporothrix Ans: C Q53. True statement(s) about impetigo include? A. caused by staphylococci-----phage type 71 B. caused by streptococci------Gp A beta hemolytic streptococci C. non contagious-----contagious D. intraepidermal----epidermal E. does not form scar on healing Ans:[a], [b], [e] Q54. Left border of the heart is formed by which of the following? A. Arch of aorta B. Ascending aorta C. Right ventricle D. Pulmonary artery E. Pulomnary vein Ans: A, C, D Q55. Egg shell calcification is seen in? A. Berylliosis B. Bronchogenic carcinoma C. Lymphoma D. Sarcoidosis E. Silicosis Ans: C, D, E Q56. Among the following, the tumors that are sensitive to radiotherapy, include? A. Adenocarcinoma of the stomach-----surgery is best B. Leukemia-----chemotherapy C. Lymphoma D. Sarcoma-----surgery E. Seminoma ANS: [C], [E] Q57. Radiological features of Osteosarcoma include? A. Soap bubble appearance B. Codman's triangle C. Onion peel appearance D. Sun ray appearance E. New bone formation Ans: [B], [D], [E]. Q58. Honey comb appearance is seen in? A. Aspergilloma B. Bronchogenic carcinoma C. Interstitial fibrosis of lung D. Silicosis E. Tuberculosis

Ans: C, D, E

- AIPPG PGI 2003 Solved paper..PGI Answers Q59. The causes of posterior mediastinal mass include? A. Anterior thoracic meningocele B. Bronchogenic cyst C. Lymphoma D. Neuroenteric cyst E. Neurogenic cyst Ans: D, E Q60. Epstein Barr virus is implicated in causation of? A. Burkitt's lymphoma B. Hogkin's lymphoma-----can cause acc to Robbins C. Nasopharyngeal carcinoma----anaplastic variety D. Renal cell carcinoma E. Hepatocellular carcinoma Ans: A, C Other lesions caused by it; ----1.oral hairy leukoplakia 2.chronic fatigue syndrome 1. tonsillar Ca 2. duncan's d/s Q61. Among the following microorganisms, the ones that posses a capsule are? A. Cryptococci B. Candida albicans C. Haemophilus influenzae D. Histoplasma capsulatum Ans: A, C, Other important capsulated bacterium is pneumoccocus. India ink used to demo capsule. Q62. The causative agent(s) of pseudomembranous colitis include? A. Staphylococci B. Streptococci C. Pseudomonas D. Clostridium difficile E. Candida albicans Ans:[d] Q63. In a precipitation reaction, prozone formation? A. is due to excess antigens B. is due to excess antibodies C. is due to broken antibodies D. is due to false negative reaction E. is due to false positive reaction Ans: A Q64. True statment(s) about babesiosis include?
 - A. It is caused by Babesia microti
 - B. Causes bone marrow suppression----- causes renal failure
 - C. The organism is found within RBC's
 - D. The organism is found within WBC's
 - E. Chloroquine is used in its treatment-----quinine with clindamycin / azithromycin

ans: [a], [c],

- Q65. True about cerebral malaria include?
- A. Most commonly caused by P.vivax-----P. Falciparum
- B. Pathogenesis involves ischemia following capillary blockage
- C. There is hyperviscosity of blood-----hypo
- D. There is hyperglycemia-----hypoglycemia
- E. Signs of meningitis may be absent

Ans: [b],[e] Features

- 1. Diffuse symmetrical encephalopathy
- 2. Focal neurological signs unusual.
- 3. Plantar reflex may be plantar or extensor.
- 4. Abdominal and cremastric –absent
- 5. 15% will have retinal h'age.

Q66. True statement about Typhoid is/are?

- A. The bacteria are transported in water
- B. Subclinical cases are rare----common
- C. Chronic carrier state is common
- D. Widal test is positive in the 1st week----2nd week
- E. Ty21a is an oral vaccine

Ans: C, E

Remember BASU

1st wk--- Blood

2ndwk----widal

3rd----stool

4th wk -----urine

Q67. Among the following, the ones that affect metaphyses are?

- A. Osteoclastoma----epiphysis
- B. Osteosarcoma
- C. Osteomyelitis
- D. Ewing's sarcoma----diaphysis
- E. Metaphyseal fractures

Ans: B, C, E

Q68. The commonly affected site by adventitious bursitis, due to tuberculosis, are?

- A. Bursa at Greater trochanter of femur
- B. Metatarsal bursa
- C. Subolecranon bura
- D. Prepatellar bursa
- E. Subacromial bursa
- {Ans:[b] ref: bailey}

Q69. Caries spine is associated with all of the following, except?

- A. Night sweats
- B. Weight gain
- C. Gibbus
- D. Lordosis
- E. Spasticity----1st sign

Ans: [b] caries spine~ TB

- Q70. Rocker bottom foot deformity is seen in?
- A. Over correction of CTEV
- B. Congenital vertical talus
- C. Forefoot correction with persistent equinus deformity
- D. Posteromedial soft tissue contractures
- E. Gracilis abnormality
- Ans: [a], [b]

Q71. For primary bone grafting, the best donor site is?

- A. Olecranon
- B. Pelvis
- C. Fibula
- D. Greater trochanter of femur
- E. Medial malleolus
- Q72. [A patient has lower Ulnar nerve palsy. He will show?
- A. Thenar wasting-----median nerve
- B. Weakness of hand movements
- C. Loss of abduction of thumb

- D. Loss of extension at carpometacarpal joints
- E. Sensory loss over dorsal surface of medial 4 fingers

Ans: [b] becoz supply dorsal and palmar interroseous. The ulnar nerve, in the hand Passes between the pisiform and hook of the hamate, in front of flexor retinaculum and pisohamate ligament;

- · divides into deep and superficial branch;
- · is covered by deep fascia and then by palmaris brevis (cutaneous muscle)
- o 1) Superficial branch gives cutaneous branches to medial 1 1/2 fingers and motor branch to palmaris brevis. It communicates with the median nerve.
- o 2) Deep branch supplies 3 hypothenar muscles and all short muscles of hand, except for the 5 muscles innervated by median nerve

HYPOTHENAR MUSCLES have a common origin from the flexor retinaculum, pisiform and hook of hamate.

- o ABDUCTOR DIGITI V or MINIMI attaches to the base of the proximal phalanx of digit 5
- o FLEXOR BREVIS DIGITI V or MINIMI attaches to the base of proximal phalanx of digit 5
- o OPPONENS DIGITI V or MINIMI attaches to the 5th metacarpal bone.
- · Are innervated by the deep branch of the ulnar nerve.

Thenar muscles innervated by ULNAR NERVE

ADDUCTOR POLLICIS lies deep to the thenar muscles

- · Attaches from the middle metacarpal and capitate
- · To the base of 1st phalanx.
- · Is innervated by the ulnar nerve.

Flexor pollicis brevis attaches to the base of proximal phalanx of digit 1

- · Are innervated by median nerve (C8, T1) and the deep branch of ulnar nerve (innervating the deep part of flexor pollicis brevis)
- Q73. Differential diagnosis of arthritis affecting the right knee joint in a young patient include?
- A. Rheumatoid arthritis-----SYMMETRICAL INVOLVEMENT MOST COMMONLY
- B. Osteoarthritis-----B/L
- C. Gonococcal arthritis
- D. Tuberculous arthritis
- E. Gout---- MC SITE GREAT TOE

Ans: C, D,

Q74. Displaced fracture of patella should be treated by?

- A. Patellectomy
- B. Wiring with absorable sutures
- C. External fixators
- D. POP cast
- E. Tension band wiring

Ans: A, E

Q75. L-bupivacine can be used?

- A. intrathecally
- B. epidurally
- C. intravenously
- D. orally
- E. via a nasogastric tube

Ans: B,

Q76. Erb's point is the point of confluence of?

- A. C2, C3
- B. C4, C5
- C. C5, C6
- D. C7, C8
- E. C8, T1

Ans: c5, c6

Q77. Structures derived from the neural crest are?

- A. Dorsal horn cells
- B. Sympathetic ganglia
- C. Cauda equina
- D. Adrenal medulla
- E. Adrenal cortex

Ans: B, D

Neural crest derivatives

- 1.spinal posterior nerve root ganglion
- 2.sympathetic ganglia
- 3.sensory ganglia of V, VII, VIII, IX, X cranial nerves.
- 4.dental papillae
- 5.chromaffin tissue
- 6.melanoblasts
- 7.pia and arachnoid mater

Q78. The blood supply of the stomach includes?

- A. Splenic artery----- largest branch of celiac artery
- B. Short gastric arteries-----branch of splenic artery
- C. Phrenic artery----supplies diaphragm
- D. Left gastric artery----smallest Br of celiac artery
- E. Left gastroepiploic artery----br of splenic artey

Ans: B, D, E

Q79. Superficial perineal muscles include?

- A. Ischiocavernosus
- B. Ileococcygeous
- C. Pubococcygeous
- D. Bulbospongiosus
- E. Transversus perineii superficialis

Ans: A, D, E

Q80. Thenar muscles are supplied by?

- A. Median nerve
- B. Ulnar nerve
- C. Radial nerve
- D. Anterior interosseous nerve
- E. Posterior interosseous nerve

Ans: A, B

081. Left ureter is in close relation to?

- A. Left renal artery
- B. Gonadal vessels
- C. Sigmoid mesocolon
- D. Quadratus lumborum muscle
- E. Iliac vessels

ANS:[b],[e]

Relation of left ureter

- 1.testicular artey
- 2.left colic artery
- 3.sigmoid colon

Posterior relation

1.internal iliac vessels

Anterior relations

- 1.ductus deferens
- 2.uterine artery

Q82. The true statement about stem cells include?

- A. They divide to form different cell lines
- B. They are used in gene therapy
- C. They are terminally differentiated cells
- D. The are present in peripheral circulation
- E. They are incapable of division

Ans: A, B [A I P P G pgi answers]

Q83. The aortic opening transmits following structures?

- A. Thoracic duct
- B. Aorta
- C. Sympathetic vein----passes behind medial arcuate ligament
- D. Azygous vein
- E. Hemiazygous vein

Ans: A, B,C, D,E

also left phrenic nerve, subcostal nerve.

Q84. Regarding Inguinal canal, true statements include?

- A. It contains round ligament in females
- B. The superficial ring is superomedial to pubic tubercle
- C. The deep ring is an fascial condensation of fascia transversalis
- D. It contains testicular artery and veins in males
- E. It is intramuscular

Ans: A, B, C, and D

Q85. True statement is/are?

- A. Frontal lobe is better developed in humans as compared to monkeys
- B. The brain size is bigger in monkeys
- C. Color vision is absent in monkeys
- D. Brain body ratio is more in humans
- E. There are more convolutions in brain of the monkeys

Q86. The technique (s) which differentiate between proteins on the base of their size (and not on charge) include?

- A. Sedimentation
- B. Electrolysis
- C. Ion exchanage chromatography
- D. Paper chromatography
- E. SDS PAGE

ans: [a] rest all depend on charge

Q87. True statement (s) about reverse transcriptase?

- A. Used in gene therapy
- B. Involves formation of DNA from RNA
- C. Involves formation of RNA from DNA
- D. Requires NADPH
- E. Useful in HIV infection

ans: [a],[b],[e]

Q88. Formation of hydrogen peroxide requires following enzymes?

- A. Ligase
- B. Dehydrogenase
- C. Oxygenase
- D. Oxidase
- E. Peroxidase

ans:[e]

Q89. Repeat DNA segements are seen in?

- A. Telomeres
- B. DNA satellites
- C. Cloned DNA
- D. Histone DNA complex

Q90. DNA formed using reverse transcriptaseQ90. "Triple repeat sequence" diseases include?

- A. Alzheimer's disease
- B. Amyotrophic lateral sclerosis
- C. Ataxia telangiectasia
- D. Hungtinton's chorea
- E. Spinocerebellar ataxia

Ans: D, E

Other examples r----

- 1. Spinocerebellar atrophy
- 2.Myotonica Dystrophic
- 3.Friedreich Ataxia
- 4. Fragile X syndrome
- 5. Kennedy disease
- 6. Huntington's disease
- Q91. Introduction of gene into the cells, in gene therapy is done using?
- A. electroporation
- B. Intraporation
- C. Intranuclear injection
- D. Peroxisomal liposomes
- E. All

Ans: [a], [c],[d]

All above methods r used 4 nontargeted delivery.

For targeted delivery

- 1. ligand DNA conjugates
- 2. Adenovirus ligand DNA conjugates

Q92. Among the follownig disease, the ones that have enzyme defects, include?

- A. Ataxia telangiectasia
- B. Achondroplasia
- C. Phenylketonuria----
- D. von Willebrand's disease
- E. Alkaptonuria----homogentesic oxidase

Ans: [c], [e]

- Q93. True statements about iron absorption include?
- A. It occurs in duodenum-----distal duodenum and jejunum
- B. increased in decreased body iron stores
- C. increased by increase in gastric acidity
- D. absorption mainly occurs in ferrous state
- E. decreased in inflammatory bowel disease

ans: [a], [b],[c],

- Q94. Regulation of Phosphofructokinase I and II, and pyruvate kinase is seen in?
- A. Brain
- B. Muscle
- C. Skin
- D. Liver
- E. RBCs
- Q95. All of the following are treatments for hypercalcemia, except?
- A. Levamisole
- B. Plicamycin
- C. Streptozocin
- D. Saline diuresis and hydrocholorothiazide
- E. Gallium nitrate

Ans: B, D, E

other drugs used

- 1.steroids---calciuric action
- 2.frusemide with forced diuresis
- 3.bisphosphonates
- 4.methramycin
- 5.calcitonin
- Q96. Features of progressive systemic sclerosis are?
- A. Aortic regurgitation
- B. Antifibrillin antibodies
- C. Calcinosis cutis

- D. Raynaud's phenomenon
- E. Sclerodactyly

Ans: B,C, D, E

Q97. Acute phase reactants include?

- A. Albumin
- B. Alpha 1 amyloid protein
- C. Fibrinogen
- D. Haptoglobulins
- E. Globulins

Ans: B, C, D

- Q98. Increased LAP scores are seen in ?
- A. Chronic myeloid leukemia----dec LAP
- B. Hodgkin's disease
- C. Aplastic anaemia
- D. Paroxysmal noctural hemoglobinuria----dec LAP
- E. Polycythemia

Ans: [c], [e]

- Q99. The true statement (s) about acanthosis nigricans include?
- A. It is associated with obesity
- B. It is associated with insulin resistance
- C. There is hyperpigmentation
- D. It occurs in axillary region
- E. It is a marker for internal malignancies

Ans: A, B, C, D, E

- Q100. Regarding bronchial asthma, the true statements is/are?
- A. Increased FVC----normal or dec
- B. Decreased PEF
- C. Increased DLCO----dec
- D. Increased FRC
- E. Increased Tidal volume----dec

Ans: B, D

- Q101. Reduction of blood cholesterol levels is achieved by?
- A. Regular exercise
- B. Increased vegetable and fibre in diet
- C. Increased saturated fatty acid in diet
- D. Decreased total fat intake
- E. Increased polyunsaturated fatty acid in diet

Ans: A, B, D, E

- Q102. All of the following statements are true about a man suffering from low back pain with progressive stiffness of the back, except?
- A. Association with HLA B 27
- B. Association with Anterior uveitis
- C. More commonly seen in females
- D. Xrays of Sacroiliac joints may be helpful
- E. Xrays of Abdomen is useful

Ans: [c], [e] all features of ankylosing spondylitis

Q103. Diseases caused by Prions include?

- A. Alzheimer's disease
- B. Creutz feldt Jacob's disease
- C. Familial fatal insomnia
- D. Gerstmann Strausler Disease
- E. Hungtington's disease

Ans: B, C, D

Prion diseases in humans are –

- 1. Creutz Feldt Jacob disease
- 2. Gerstmann Straussler Scheinker disease
- 3. Kuru
- 4. Familial fatal insomnia
- 5. Sporadic fatal insomnia

Q105. Palpable Purpura is seen in?

- A. TTP
- B. HUS
- C. DIC
- D. Scurvy
- E. Henoch Schonlein Purpura

Ans: E

Palpable purpura

- 1,Acute meningococcemia
- 2.Disseminated gonococcal infection
- 3.Infective endocarditis
- 4. Polyarteritis nodosa

Q106. Peripheral neuropathy is seen in all of the following conditions, except?

- A. Diabetes Mellitus
- B. Polyarteritis Nodosa
- C. SLE
- D. Tuberculosis
- E. Vitamin B 12 deficiency

Ans: D

go thru table no.337-3 on p-2501 in Harry 15th Ed

Q107. Among the following, the ones that predispose a patient to hepatic encephalopathy is/are?

- A. Bacterial peritonitis
- B. Constipation
- C. Dehydration
- D. Haemorrhage
- E. Hyperkalemia-----hypokalemia, not hyper

Ans: A, B, C, D

also occurs in ---

- 1.azotemia
- 2.hypernatremia
- 3.hypoxia
- 4. Alkalosis

Q108. True statment(s) regarding alpha - 1 - antitrypsin deficiency include?

- A. It is inherited as autosomal recessive-----autosomal dominant
- B. It is associated with enzyme defect-----antiprotease deficiency
- C. It has an association with emphysema----causes panacinar type
- D. There is presence of Orcein positive granules in the liver
- E. There is presence of PAS positive diastase resistant granules in the liver-----true

Ans: B, C, and E

Q109. Transient weakness is seen in?

- A. Hypokalemia
- B. Lambert Eaton syndrome
- C. Guillain Barre syndrome
- D. Myasthenia gravis
- E. Multiple sclerosis

ans: [a], [b], [d], [e] ref to table 22-3 on page 122 in harry 15th Ed

Q110. The infusion of glucose in a suspected case of hypoglycemia coma is based upon?

- A. Clincial assessment only
- B. After blood glucose estimation
- C. After urinary glucose determination
- D. After excluding electrolyte imbalance
- E. After endocrinologist consultation

Ans: A

Q111. Extrahepatic biliary obstruction is associated with?

- A. Conjugated hyperbilirubinemia
- B. Ascites
- C. Malabsorption
- D. serum alkaline phosphatase
- E. Pale stools

Ans: A, C, D, E

Q112. Secretory diarrhoea is caused by?

- A. Carcinoid tumor
- B. Gastrinoma
- C. Lactase deficiency---- osmotic d'hea
- D. Mastocytosis
- E. Short bowel syndrome---- osmotic d'hea

Ans: A, B, D

Q113. Herpes Zoster infection in a patient suggests that he is suffering from?

- A. Nephrotic syndrome
- B. HIV
- C. Leukemia
- D. Lymphoma
- E. Diabetes mellitus

ans: [b], [c], [d]

- Q114. Sestamibi is used in diagnosis of?-----REF TO TECHNETIUM SCAN
- A. Adrenal tumors
- B. Goitres
- C. Ectopic parathyroid tissue
- D. Parathyroid adenomas
- E. Parathyroid hyperplasia

ANS: [C], [D], [E],

- Q115. Features of Schizophrenia include?
- A. Avolition
- B. Flight of ideas
- C. Made effect
- D. Thought broadcasting
- E. Though insertion

Ans: C, D, E, AIPPG

- Q116. Flight of ideas is seen in?
- A. Mania
- B. Schizophrenia----thought block, mutism
- C. Depression----dec speech
- D. Obsessive disorders
- E. Hysteria

Ans: [a]

Q117. True statement regarding the tonsils include?

A. Lies on superior constrictor muscle

- B. Vertical axis is directed anteromedially
- C. Most common cause of tonsillitis is Streptococci
- D. Infection spreads to jugulodigastric nodes
- E. Pain of tonsillitis is referred to ears

Ans: A, C, D, E

Q118. Functional endoscopic sinus surgery is indicated in?

- A. Allergic polyps
- B. Frontoethmoidal mucocele
- C. Inverted papilloma
- D. Maxillary polyp
- E. Mucoromycosis

Ans:[b],[d].[a]

Especially used 4 ethmoidal polp

Q119. True statement about supraglottic carcinoma is/are?

- A. It is more common in females
- B. Cigarette smoking is most important predisposing factor

C.hot potato voice seen

- D. Rarely presents with neck nodes------MC mode of presentation
- E. Treated by surgery and adjuvant chemotherapy

Ans: B, D

Q120. True about otosclerosis is/are?

- A. More common in females
- B. Causes sensorineural deafness----- noninfective conductive deafness
- C. Aggravated in pregnancy
- D. Autosomal dominant inheritance in > 50%
- E. Treated with sodium fluoride

Ans: A, C, D, E

Q121. CSF - Rhinorrhoea is associated with fractures of ?

- A. Nasal bone
- B. Zygomatic bone
- C. Mandibular bone
- D. Frontoethmodial fracture

E. Lefort-I

ans: [d]

Q122. All of the following sinus drain into middle meatus except?

- A. Anterior ethmoidal sinus
- B. Frontal sinus
- C. Maxillary sinus
- D. Sphenoidal sinus
- E. Posterior ethmoidal sinus

Ans: A, B, C

Q123. The age at which an infant can follow horizontally for 180 degress and has almost full head control but cannot sit without support is?

- A. 2 months
- B. 3 months
- C. 6 months
- D. 9 months
- E. 10 months

Ans: 6 mths

- Q124. rue statement about nephrotic sydrome in a patient suffering from minimal change disease is?
- A. Minimal change disease is the commonest cause of nephrotic syndrome in children
- B. Hematuria is a prominent presenting feature-----seen in acute glomerulonephritis

- C. Treatment is initiated only after biopsy
- D. Steroids are used in the treatment
- E. Cyclophosphamide and levamisole are used in the management----- 2nd line if steroids fail

Ans: A, D, E

Q125. Features of childhood rickets include all of the following except?

- A. Decreased calcium
- B. Weight gain
- C. Increased alkaline phosphatase
- D. Large anterior fontanelle
- E. Excessive sweating

Ans: [a], [c],[d]

Q126. A 2 yrs old child is suffering from leukemia. The changes that may be present in the bones include?

- A. Lytic lesions
- B. Osteosclerotic lesions
- C. Osteoporotic lesions
- D. Periosteal new bone formation
- E. Metaphyseal band

Ans: [a]

Q127. Physiological jaundice?

- A. Appears within 24 hours-----after 24 hrs
- B. Occurs due to increased RBC destruction
- C. Occurs due to biliary obstruction
- D. Lasts upto 3 weeks----not more than 2 wks
- E. Is an indication to stop breast feeding

ans: [b],

Q128. True statement(s) above apoptosis includes?

- A. Intranuclear chromosomal clumping
- B. Caspases are activated
- C. Macrophages engulf remnants of apoptotic material
- D. Lymphocytes and neutrophil migrate to apoptotic site
- E. Vacuoles in lysosomes is characterstic feature

Ans: A, B, C

Q129. In Acute inflammation, the mediator for migration and attachment of neutrophils to the endothelium is?

- A. Adhesins
- B. Integrins
- C. Perforins
- D. Opsonins
- E. Selectins

Ans: Integrins

Q130. Among the following, the ones that are premalignant are?

- A. Bronchiectasis
- B. Hyperplastic polyp
- C. Menetrier's disease
- D. Peutz Jegher's sydrome
- E. Ulcerative colitis

Ans: A, E

Q131. Among the following, all are premalignant, except?

- A. Familial adenomatosis polyposis
- B. Hyperplastic polyp
- C. Menetrier's disease
- D. Peutz Jegher's syndrome
- E. Villous adenoma

Ans: D

Q132. Factors predisposing colonic cancer include?

- A. Ulcerative colitis
- B. Crohn's disease
- C. Tuberculosis
- D. Familial adenomatous polyposis
- E. Animal fat consumption

Ans: [a], [b], [d], [e]

Q133. The cells seen in Hodgkin's disease are all of the following, except?

- A. Langerhans cells
- B. Lacunar cells
- C. Reed sternberg cells
- D. Hodgkin's cells
- E. L & H cells

Ans: B, C

Q134. Factors promoting tumor growth include?

- A. ↓ p53
- B. ↑ bcl-2
- C. ↑ bcl-2: bax ratio
- D. ↓ bcl-2: bax ratio
- E. ↓ bcl-2

Q135. Platelet dysfunction is seen in?

- A. Bernard Soulier disease
- B. Glanzmann's disease
- C. HUS
- D. Polycythemia
- E. Von willebrandt's disease

ans: [a], [b], [e]

Q136. Increased thrombosis of arteries is seen in?

- A. Protein C deficiency
- B. Protein S deficiency
- C. Antiphospholipid antibody syndrome
- D. Decreased Antithrombin III
- E. Increased Fibrinogen

Ans: A, B, D,

O137. Call Exner bodies are seen in?

- A. Brenner's tumor
- B. Endodermal sinus tumor
- C. Embryonal cell carcinoma
- D. Leydig cell tumor
- E. Granulosa cell tumor

Ans: E

Q138. Splenic dysfuntion is seen in?

- A. SLE
- B. Tropical splenomegaly
- C. Coeliac sprue
- D. Polycythemia
- E. Weber Christian disease

Ans: [a], [b], [d]

AIPPG PGI 2003 Solved paper..PGI Answers Q139. The etiologic agents impicated in the pathogenesis of coronary artery disease include? A. CMV B. Chlamydia pneumoniae C. Herpes virus D. Hemophilus influenzae E. Streptococcus pneumoniae ans: [e] Q140. Inheritance of mitochondrial DNA is ? A. Paternal B. Horizontal

D. maternal e.Vertical

C. X linked

ans: [d]

Q141. All of the following are autosomal recessive, except?

A. Alpha 1 antitrypsin deficiency

B. Gaucher's disease

C. Hereditary hemochromatosis

D. Hereditary spherocytosis

E. Phenylketonuria

Ans: [a], [b], [c],[e]

Q142. Regarding the site of lesion in amyotrophic lateral sclerosis, true statement (s) include?

A. Anterior horn cells

B. Posterior horn cells

C. Pyramidal tracts

D. Neuromuscular junction

E. Extrapyramidal tracts

Ans: [a] both UMN and LMN r involved

Q143. Anti-parkinsonian drugs include?

A. Amatadine

B. Mazindol

C. Levodopa

D. Metronidazole

E. Methyl phenidate

Ans: A, C

Q144. Complications associated with the use of Dapsone therapy include?

A. Jaundice

B. Rashes

C. Bone marrow suppression

D. Hemolysis in G6PD deficient patients

E. Exacerbation of leprosy

Ans: A, B, D, E

Q145. Antibiotics which are used as anticancer drugs include?

A. Actinomycin D

B. Bleomycin

C. Cyclophosphamide

D. Methotrexate

E. Plicamycin

Ans: A, B, E

Q146. True statement (s) regarding Esmolol include?

A. Can be used in asthma--- it is selective β1 blocker

B. Can be used in renal disease

C. Is given as continuous i.v. infusion

D. Is non-selective beta blocker

E. Actions last more than 6 hrs-----ultra short acting

Ans: A, B, C

Q147. Among the following, the ones that are selective serotonin reuptake inhibitors are?

- A. Fluoxetine
- B. Paroxetine
- C. Fluvoxamine
- D. Mirtazapine----- Enhances release of both Noradrenaline & Serotonin by blocking alpha2 receptors.
- E. Venlafaxine -----Serotonin & Noradrenaline reuptake inhibitor.

Ans: A, B, C

Q148. Prostaglandins with vasodilator properties include?

- A. Leukotriene D4
- B. PGE2
- C. PGF2α
- D. TXA2
- E. Prostacyclin

Ans: B, C, E

Q149. Warfarin induced Skin necrosis occurs due to?

- A. Antithrombin III deficiency
- B. Protein C deficiency
- C. Protein S deficiency
- D. Increased Factor VII levels
- E. Increased Platelet counts

Ans: [b]

Occurs on 3rd – 10th day of therapy

Unrelated to dose or underlying d/s

MC site – breast , thigh, buttocks

Treatment: vit k and heparin

Q150. True statement(s) regarding propranolol include?

- A. It is a non selective beta blocker
- B. It does not have intrinsic sympathomimetic activity
- C. It has a short half life
- D. It increases the airway resistance
- E. It can be given to reduce anxiety

Ans: [a], [b]

Q151. Drugs causing Torsades de pointes include?

- A. Digoxin
- B. Disopyramide
- C. Lignocaine
- D. Procainamide
- E. Quinidine

ans:[B], [d], [e].

other drugs-----

- 1. amiodarone
- 2. astemazole
- 3. cisapride
- 4. clomipramine
- 5. desipramine
- 6. erythromycin
- Q152. Drugs causing bone marrow suppression in a patient suffering from HIV infection are?
- A. Nelfinavir
- B. Didanosine
- C. Indinavir
- D. Steroids
- E. Zalcitabine

Q153. Drugs that are effective against anaerobes include?

- A. Amikacin
- B. Aztreonam
- C. Imipenems
- D. Metronidazole
- E. Vancomycin

ans:[c], [d]

Q154. Newer anti-histamines are?

- A. Azelastine
- B. Chlorpheniramine
- C. Desloratadine
- D. Fexofenadine
- E. Levalorphenol

Ans [c], [d] other egs----

- 6. terfenadine
- 7. astemazole
- 8. loratidine
- 9. cetrizine

Q155. The true statement about Vancomycin is/are?

- A. It acts on cell wall
- B. Useful against gram negative organisms-----g+ve bacteria
- C. Can also be used for anaerobic organisms----no
- D. Rash is one of the side effects----skin allergy occurs
- E. Useful in MRSA

Ans: A, E

Q156. The drugs that are preferred in a patient who develops cyclosporine induced hypertension are?

- A. Beta blockers
- B. Calcium channel blockers
- C. Clonidine
- D. Enalapril
- E. Frusemide

Ans: [b] ref: cmdt

Q157. A 24 yr old patient was brought to emergency department with a history of trauma, blood pressure 100/60 mm of Hg and tachycardia. Bedside USG revealed splenic laceration. I.V. Fluids were administered and his blood pressure stabilized at 120/70mm of Hg. Further management includes?

- A. Monitoring and surgery only if patient deteriorates
- B. Immediate laparotomy and splenic repair
- C. Immediate laparotomy and splenectomy
- D. Laparoscopic splenic repair

Ans: A, D

Q158. Tracheostomy may be required in?

- A. Cardiac tamponade
- B. Flail chest injury
- C. Fracture of pelvis
- D. Fracture of femur
- E. Tetanus

Ans: [e]

Q159. Swan Ganz Catheter is used to know?

- A. Pulmonary artery pressure
- B. Capillary wedge pressure
- C. Collapsing pressure of pulmonary vessels
- D. Oxygen saturation in pulmonary vessels
- E. Oxygen saturation in capillaries

Ans: A, B

Swan ganz catheter

The pressure in the left atrium of the heart may be estimated by measuring the pulmonary wedge pressure.

This technique uses an inflated balloon-tipped catheter, which is passed through the chambers of the heart from an incision in a peripheral artery. The catheter is directed by the force of the blood flow on the balloon. It is eventually positioned so that the tip of the catheter is wedged into one of the small vessels leading to the lungs. Since this blocks the local flow, the pressure in the capillary bed of the lungs can be measured. The pressure across the capillary bed of the lungs is small and so this approximates to the left atrial pressure. Such catheters can be positioned without fluoroscopic (X- ray) assistance and can be used for medium-term monitoring in the intensive care unit as well as in the cardiac catheter laboratory. The left atrial pressure is a useful index of cardiac performance

Q160. A 70 yr old patient presenting with abdominal pain, in a state of shock, was found to have abdominal aneurysm. The management includes all of the following, except?

- A. Correction of shock with fluids and crystalloids
- B. Arranging for 6 units of blood
- C. USG
- D. CT Scan
- E. Immediate laparotomy with repair

Ans: A, B, D, E

- Q161. Following an RTA, a patients was brought with a pulsatile swelling in the groin with palpable distal pulses, Doppler showed injuires to femoral vessels. Further management includes?
- A. Repair of femoral vessels
- B. Ligation of artery and repair of vein
- C. Ligation of vein and repair of artery
- D. Ligation of both the vessels
- E. Wait and watch
- Q162. True statement (s) about mesenteric artery thrombosis include?
- A. Melena is a rare feature----common feature
- B. Presents as chronic abdominal pain----sudden onset of abdominal pain
- C. Presentation is with distension of abdomen and simulates intestinal obstruction
- D. Heparin is used in its treatment
- E. Short bowel syndrome is a problem if intestinal resection is undertaken ans [c], [e]
- Q163. The tone of LES (Lower esophageal sphincter) is reduced by?
- A. Antacids
- B. Alcohol
- C. Coffee/ Tea
- D. Diazepam
- E. Fat intake
- ans; [b], [c],[e]
- Q164. True about Barret's oesophagus is/are?
- A. Causative agent is Herpes virus
- B. Occurs due to chronic reflux oesophagitis
- C. Is associated with oesophageal varices
- D. Here squamous epithelium is replaced with intestinal type
- E. Is a premalignant condition

Ans: B, D, E

- Q165. A patient with gastric outlet obstruction has presented with recurrent episodes of vomiting. Fluid deficit is to be corrected prior to surgery, with?
- A. Ringer's lactate
- B. Dextrose 5%
- C. Normal saline with potassium supplementation
- D. Hypertonic saline with potassium supplementation
- E. Normal saline only

Ans: A

- Q166. True statements about inflammatory bowel disease are all of the following, except?
- A. It is associated with melena-----severe heamorrhage can occur
- B. Surgery is useful in intractable ulcerative colitis

- C. Proctocolectomy with ileoanal anastomosis is useful in Crohn's disease------for ulcerative colitis
- D. Steroids have no role in management
- E. Chronic ulcerative colitis may become malignant----only 3.5%cases after 20 yrs

Ans: [c], [d]

Q167. The investigation advised in a patient with intestinal obstruction is/are?

- A. Xray abdomen
- B. Upper GI Endoscopy
- C. Barium meal follow through
- D. USG
- E. CT Scan

Ans: A, D, E

Q168. True statement (s) about Peutz jeghers syndrome include?

- A. About 50% cases are inherited as autosomal dominant
- B. It is a premalignant condition
- C. It is associated with hyperkalemia
- D. It is associated with hypokalemia
- E. It is associated with peri-oral pigmentation ans;[e]

Q169. True statement(s) about intestinal neoplasia is/are?

- A. Peutz Jegher's syndrome is a premalignant condition----benign condition
- B. Villous adenoma is not premalignant----is premalignant
- C. Sessile polyps have a greater malignant potential
- D. Familial adenomatosis polyposis is associated with a high incidence of malignancy
- E. Lymphoma is the most common intestinal tumor----adenocarcinoma is MC

Ans: C, D

Q170. True about the measures that can be helpful in the prevention of colonic carcinoma is/are?

- A. Increased fat intake
- B. Increased fibre diet
- C. Increased fibre in diet with decreased fat intake
- D. Smoked fish intake-----causes gastric carcinoma

Ans:, [B],[C]

Q171. A 60 yr old male with left sided carcinoma of colon is brought features of intestinal obstruction.

Management includes?

- A. Decompression
- B. Left hemicolectomy
- C. Hartmann's operation
- D. Proctocolectomy with ileoanal anastomosis
- E. Radiotherapy

Ans: A, B, C,

Q172. A patient who underwent laparoscopic cholecystectomy, developed fever on 3rd post operative day and his USG revealed subhepatic fluid collection measuring 12cms. Further management includes?

- A. Cystic duct ligation
- B. Hepatojejunostomy
- C. Laparascopic clipping of cystic duct with drain placement
- D. Laparotomy with Roux en Y loop formation
- E. Laparotomy with repair and T-tube placement

Q173. Catheter insertion per urethra, is done in all of the following conditions, except?

- A. BPH
- B. Urethral trauma
- C. Prostatic cancer
- D. Postoperative retention of urine
- E. Urethral stricture

Ans: B

Q174. A patient with strangulated inguinal hernia may be investigated by all of the following, except?

- A. Aspiration of fluid
- B. Xray abdomen
- C. USG
- D. CT Scan
- E. Laparotomy

Q175. The true statement (s) about hernia is/are?

- A. Inguinal Hernias are more common on the right side
- B. Femoral hernia is the commonest type in females
- C. Femoral hernia is more common in females
- D. Strangulated hernia may be asymptomatic
- E. Strangulation is more common in a direct inguinal hernia

Ans: A, C, E

Q176. Regarding hypospadias, true statements include?

- A. Urethral stricture may be present
- B. Meatal stenosis may be present
- C. Ventral meatal opening is the commonest
- D. Dorsal hooding of prepuce
- E. Lateral bending of penis

Ans:[b], [c], [d], [a] ----not sure

Q177. For diagnosis in a patient presenting with a breast lump, the best investigation is?

- A. FNAC
- B. Bidirectional mammorgraphy
- C. CT Scan
- D. MRI
- E. Angiography

ans: [a]

Q178. True statements about lymphangioma include all except?

- A. congenital origin
- B. infection is the commonest cause
- C. cystic hygroma is one of the types
- D. sclerotherapy is the treatment modality of choice
- E. surgical excision is the treatment modality of choice

ans:[b]

It is sequestration of a portion of jugular lymph sac from the lymphatic system for the appearance of these swelling.

- Q179. True statement(s) about ludwig's angina, include?
- A. Caused by H. influenzae
- B. caused by anaerobes
- C. is an infection of the floor of the mouth
- D. may involve submandibular and sublingual spaces
- E. treatment is with antibiotics only

Ans: A, C, D

Q180. True about Revised Natural Tuberculosis Control Programme (RNTCP) ?

- A. Active case finding is done-----patients come seeking treatment
- B. Active surveillance is done
- C. It has been implicated all over India replacing the earlier NTCP
- D. Drugs are dispensed in multiblister packs
- E. DOTS is an essential mode of treatment

Ans: C, D, E

Q181. About tuberculosis, true statements include?

- A. Prevalence of infection is 30%
- B. Prevalence of disease is 4/1000

- C. Incidence of infection is 20% -----1-2%
- D. Incidence of disease is 3/1000-----1.5/1000(excluding <5 yr old)
- E. Incidence of disease is calculated by Tuberculin conversion index-----TCI tells about incidence of infection

Ans: A, B

Q182. Steps that can help in primary prevention of dental caries include?

- A. Calcium supplementation
- B. Cleaning of teeth and dental filling
- C. Fluoridation of water
- D. Health education
- E. Screening-----SECONDARY PREVENTION

Ans: [B], [C], [D]

Q183. Diseases that have been eradicated worldwide are?

- A. Chicken pox
- B. Guinea worm
- C. Measles
- D. Polio
- E. Small pox

Ans:[B], [E]

Q184. Complications associated with the use of Oral polio vaccine include?

- A. Vaccine induced Poliomyelitis
- B. Fall in immunity
- C. Myopathy
- D. Polio in contacts of vaccine recipients-----esp by type3
- E. Guillain Barre syndrome

Ans: A, D

Q185. The major criteria four HIV include?

- A. Cough > 1 months-----minor criteria
- B. Diarrhoea > 1 months
- C. Weight loss > 10%
- D. Fever > 1 months
- E. Oropharyngeal candidiasis-----minor criteria

Ans: [B], [C], [D]

Q186. About PHC referral services, the true statement is/are?

- A. Health education
- B. Registration of births and deaths
- C. Maternal and child health
- D. Basic laboratory investigations
- E. Speciality services----at community health centre

Ans: [A],[B], [C], [D]

Q187. The enzyme which is a marker for Golgi apparatus is?

- A. Acid phosphatase----- lysosome
- B. Glutamate dehydrogenase-----mitochondria
- C. Glucose 6 phosphatase-----ER
- D. Galactosyl transferase
- E. N-acetyl galactosamine

Ans: [d]

Q188. The resting membrane potential is dependent upon?

A. Calcium

- B. Chloride
- C. Magnesium
- D. Potassium
- E. Sodium

Ans: Potassium[d]

As the membrane is impermeable to most anions in cell, potassium efflux is not accompanied by equal movement of anions, and the membrane is maintained in a polarized state, with outside positive relative to the inside.]

Q189. The following induce weakness in the contraction of the heart?

- A. Hypocalcemia
- B. Hyopphosphatemia
- C. Hyperkalemia
- D. Metabolic acidosis
- E. Respiratory alkalosis

Q190. Features of spinal shock include?

- A. Areflexia
- B. Deep tendon reflexes increased
- C. Spasticity
- D. Sensory level
- E. Urinary retention

Q191. Production of aldosterone is stimulated by?

- A. Atrial natriuretic peptide----inhibits
- B. Adrenaline
- C. Renin
- D. Dopamine-----inhibits
- E. Endorphin

Ans: [c], [e] check out table 33-1 on page no. 2089 in Harrison

Q192. In carbonmonoxide toxicity, true is/are?

- A. Oxygen content of the arterial blood is decreased-----remains normal
- B. Left shift of oxygen dissociated curve is noted-----inhibits release of oxygen
- C. Oxygen saturation at 50% PaO2 is decreased
- D. There is metabolic acidosis
- E. Oxygen is used in its treatment-----100% oxygen

Ans;[b], [c], [d], [e]

Q193. DNA Polymerase has which of the following actions:

- a. 3-5 exonuclease-----proof reading activity
- b. 3-5 polymerase
- c. 5-3 polymerase-----esp by type III
- d. hn RNA lyase
- e. Ligase

Ans: [a],[c]

Q194. To Differentiate between mitochondrial and peroximsomal enzyme activity, it would be found that in peroxizomes

- a. there is higher enzymatic activity
- b. Higher number of cascades
- c. Hydrogen peroxide forming enzymes are present
- d. NADPH is required

Ans: [c]

Q195. Electron microscopy is useful in which of the following diseases

- a. Prion disease
- b. Rota virus
- c. CMV
- d. HSV

e. Calci virus

Q196. CMV retinitis is treated with

- a. Ribavirin
- b. Gancyclovir
- c. Valacyclovir
- d. Acyclovir
- e. Amantadine

Ans: [b] also foscarnet can be used.

Q197. True about Vitamin K treatment include

- a. Increases formation of II, VII, IX, X factors
- b. Does not cause hemolysis-----can cause hemolysis in dose dependent manner
- c. Causes formation of I, II, X, XII, XIII factors
- d. Can be used in liver disease

Ans: [a]

Q198. A young boy presented with fever , sinusitis , multiple cranial nerve palsies and proptosis. The diagnosis is/are

- a. Temporal lobe abscess
- b. Cavernous sinus thrombosis
- c. Meningitis
- d. Petrositis
- e. Zygomatic abscess

Ans: [d]

Q199. Features of Meniers disease include

- a. Vertigo
- b. Nystagmus
- c. Deafness----- sensorineural type
- d. Diplopia
- e. tinnitus

Ans: [a], [c], [e]

Q200. True about etiopathogenesis of Alzhiemers disease include

- a. APP gene defect-----point mutation
- b. Prion disease
- c. Autoantibody formation
- d. Herpes infection

Ans; [a] also seen--- 1. neurofibrillary tangles

- 2. senile plaques
- 3. amyloid angiopathy
- 4. hirano bodies

Q201. True about Rabies includes:

- a. Encephalitis is a feature-----peripheral nerve involvement
- b. Low mortality rate-----high
- c. Negribodies are seen in thalamus and pituitary gland-----hippocampus
- d. Can be prevented by post exposure prophylaxis-----preexposure prophylaxis
- e. Caused by DNA virus-----RNA

Ans: none

Q201. Complications in the use of thiopentone sodium include

- a. Arterial spasm----- if given intra arterial
- b. Hypotension
- c. Urticarial rash
- d. Increased airway resistance
- e. Cholinergic symptoms

Ans; [a] ,[b],,,,,, anaphylaxis and tachyphylaxis can occur

Q202. True about Dezocin as compared to morphin include

- a. Lesser histamine release
- b. Lesser potency than morphine-----similar potency
- c. Greater potency than morphine
- d. Lesser dependency

Ans: [d]

- 1. onset and duration similar to morphine
- 2. less risk of abuse

Q203. Which of the following are associated with ion channel receptors

- a. N-M junction
- b. GABA-A
- c. GABA-B
- d. Opiod alkaloids

Ans: [b] also ----1. nicotinic cholinergic

- 2. glycine
- 3.excitatory AA

Q204. True about calciums is/are

- a. Entry is regulated by calmodulin uptake
- b. Extracellular concentration of calcium is 10,000 times more than intracellular
- c. Symport uptake
- d. Entry into cell is passive
- e. Released by sarcoplasmic reticulam

Q205. Folic acid prophylaxis is useful in preventing

- a. IUGR
- b. Neural tube defects
- c. Preeclammpsia
- d. Anaemia
- e. Cong heart d/s

Ans: [b]

Q206. Trophoblast derivatives include

- a. Amnion
- b. Placenta
- c. Chorion
- d. Innner cell mass-----blastocyst
- e. Cytotraphoblast

Ans: a, b, c, e.

Q207. Tumor markers of hepatocellular carcinoma include

- a. CEA
- b. Des gamma carboxyprothrombin
- c. CA 19-9
- d. Fucosilated alpha protein
- e. Alpha fetoprotein elevated in greater than 70% pts

Ans: [b] [e]

Q208. Absolute lymphocytosis is seen in which of the following

- a. Tuborculosis
- b. Chronic lymphocytic leukemia
- c. HIV
- d. Giardiasis
- e. H. Influenza infection

Q209. Tumor markers of testicular include

- a. CA 15-3-----Ca breast
- b. LDH-----dysgerminoma
- c. HCG-----gonadal germ cell
- d. Alpha fetoprotein----gonadal germ cell
- e. Alpha 1 antitrypsin

Ans:[b], [c[], [d]

Q210. True about pulmonary hypertension include

- a. Primary is more common in men
- b. Occurs in left ventricular dysfunction
- c. Interstitial lung fibrosis is a cause
- d. Multiple emboli can cause

Q211. Tumors sensitive to radiotherapy include

- a. leukemia
- b. Lymphoma
- c. Sarcoma
- d. Gastric adenocarcinoma
- e. Seminoma

Ans : [b], [e]

Q212. Which of the following are causes of posterior mediastinal mass

- a. Neuroenteric cyst
- b. Neurogenic cyst
- c. Anterior thoraxic meningocele
- d. Lymphoma
- e. Bronchogenic cyst

Ans[a], [b]

Q213. True about small intestinal tumors include

- a. Most common small intestinal tumor is lymphoma-----adenocarcinoma
- b. Most common site is duodenum----ileum
- c. Adenocarcinoma occurs more commonly in ileum-----distal duodenum and proximal jejunum
- d. Presents usually with intestinal obstruction-----malabsorption

Ans; none

Q214. Thickened muscosal walls in the stomach occur due to

- a. Lymphoma
- b. Giardiasis
- c. Varicosis
- d. Herpes infection
- e. Astrophic gastritis

Ans: [a] also in meneteirs disease

Q215. All of the following cells are seen in hodgkins except

- a. Hodgkin cells
- b. L & H cells
- c. Langerhan cells
- d. Reed sternberg cells
- e. Lacunar cell

Ans: [a], [b]

Q216. Nasal foreign body in children in associated with

- a. Inanimate objects more common
- b. Presents with unilateral foul smelling discharge

- c. Serous discharge bilaterally is a common presentation
- d. Sometimes associated bilaterally with unilateral bloody discharge
- e. Most common cause of epistaxis

Ans; [a], [b], [d]

Q217. True about diarrhea due to vibrio cholera

- a. Vaccine is very effective
- b. Subclinical cases are rare
- c. Infection is spread by water
- d. Antibiotics can be used as prophylaxis----- but not for mass prophylaxis
- e. Chronic carrier state is used is persistent

Ans: [c] [d]

Q218. True about extradrenal pheochromocytoma include

- a. Nor epinephrine is the predominant harmone secreted
- b. Epinephrine is the predominant harmone excreted----- in intra adrenal tumor
- c. Most common site is retroperitineal region-----bifurcation of aorta
- d. Headache is a feature

Ans; [a], [d]

Q219. True about malaria include

- a. P. Vivax is most common form of cerebral malaria-----P.falciparum
- b. Hyperglyceamia is a feature-----hypoglycemia
- c. Sporozoites are the infective form
- d. Hyperviscosity is a feature-----anaemia occurs so , viscosity dec
- e. Man is definitive host-----mosquito

Ans; [c],

Q220. Which of the following normal changes in pregnancy

- a. Increased Tidal volume
- b. Increased respiratory rate -----unaffected
- c. Increased FVC -----dec
- d. Increased total lung capacity-----dec
- e. Increased residual volume-----dec by 20%

Ans: [a]

Q221. Features of Meniers disease include

- a. Nystagmus
- b. Deafness
- c. Tinnitus
- d. Diplopia
- e. Vertigo

Ans; [b], [c], [e]

Q222. Which of the following are seen in apoptosis

- a. Membrane blebs
- b. Macrophages engulf the disintegrated remaining cell
- c. Nuclear fragmentation occurs
- d. Caspases are activated
- e. Cell swelling occurs

Ans: [d] [c]

Q223. Two most common symptoms of biliary cirrhosis are

a. Fatigue

- b. Jaundice
- c. Pruritis
- d. Pain abdomen
- e. Vomiting

Ans: [b], [c]

Q224. Which of the following causes recurrent abortion?

- a. Rubella
- b. Toxoplasma
- c. CMV
- d. Antiphopholipid Antibody syndrome

Ans: all… remember TORCH infection

Q225. Following crush injury muscle vitality can be considered using which of the following indiactors

- a. Colour
- b. Function of muscle
- c. Contractility of muscle
- d. Oozing of blood at cut ends
- e. Presence of pain

Ans: [d]

Q226. Which of the following predispose a patient to prehepatic encepalopathy

- a. Constipation
- b. Bacterial peritonitis
- c. Heamorrage
- d. Hyperkalemia----- HYPOKALEMIA
- e. Dyhydration

Ans:A, B, C.

Also PPT by

- 1. azotemia
- 2. alkalosis
- 3. hypoia
- 4. hypernatremia

Q227. Basal ganglia calcification is seen in which of the following

- a. hypothyroidism
- b. hyperthyroidism
- c. hypoparathyroidism
- d. hyperparathyroidism
- e. cushings disease

ans: [c]

Q228. Treatment of amblyopia includes

- a. orthoptics
- b. surgery-----Eg correction of cataract
- c. occlusion
- d. Penalization----- adm of atropine to blur the sound eye
- e. Pleoptics----- to reestablish foveal fixation

Ans; B, C, D, E.

AIPPG .com ©2003 ALL RIGHTS reserved world wide

FORUMS PLAB PG download HOME page



AIIMS NOVEMBER 2002 (17 Nov 2002 aiims pg questions/ answers / explanations)



THIS SITE BELONGS TO YOU YOUNG AND AMBITIOUS DOCTORS, IT WILL REMAIN A FREE FOREVER .WE DO NOT INTEND TO MAKE MONEY FROM THIS SITE. NOT TODAY NOR TOMORROW!!

THIS YEAR IN AIIMS CANDIDATES WERE ALLOWED TO TAKE AWAY THE QUESTION PAPER, ALL 200 Questions Now Online. About 5 answers doubtful.. CLICK HERE FOR THE Answered AIIMS NOV 2002 PAPER with SOME EXPLANATIONS.

WE APPRECIATE ALL YOUR CONTRIBUTIONS. YOU MAY SEND IN ANSWERS AND EXPLANATIONS TO AIPPG. DO CONTRIBUTE BY <u>USING THIS FORM</u> (CLICK HERE)(new window)

OR MAIL TO <u>CONTRIBUTE@AIPPG.COM</u> We will fully acknowledge all answers / questions we will use.

ANSWERS PAGE LAST UPDATED 5th Jan 2003 1 AM IST

THERE IS A WIDESPREAD FEELING THAT SINCE AIIMS RELEASED THE QUESTION PAPER THIS YEAR, THERE WILL NOT BE ANY REPEATS IN THE ALL INDIA PG EXAM. AT AIPPG WE FEEL THAT AIIMS QUESTIONS WILL BE REPEATED IN ALL INDIA, THOUGH FEWER THAN IN PAST. SO MAKE IT A POINT TO GO THROUGH AIPPG SOLVED VERSION OF AIIMS QUESTIONS.

CLICK HERE FOR THE SOLVED AIMS NOV 2002 PAPER

DISCLAIMER / TERMS OF USE

©2002 ALL RIGHTS RESERVED WORLD WIDE

©AIPPG.com [home page]

ANSWERS PAGE LAST UPDATED 5th Jan 2003 1 AM IST

AIPPG

ALL INDIA January 12 2003 ANSWERS. AIPPG solved version with few explanations.

Updated 11 PM Mar 25 2003, Answers for some questions are missing or doubtful. These will be added soon. Contribute to these answers / explanations by <u>using this form[New window]</u> or mail <u>contribute@aippg.com</u>.

Discuss controversial answers / questions of AIPPG 03 or other exams at our "QUESTION FORUM" CLICK HERE [New window] Register at question forum for full access and updates from AIPPG.com. See discussion on few questions at question forum.

Search	04	$C_{\alpha\alpha\alpha}$	<u> </u>
Search	ап	UTOOUT	e

- 1. An anesthetist orders a new attendant to bring the oxygen cylinder. He will ask the attendant to identify the correct cylinder by following color code:
- 1.Black cylinder with white shoulders.
- 2.Black cylinder with gray shoulders.
- 3. White cylinder with black shoulders.
- 4. Grey cylinder with white shoulders.

Ans. 1

- 2. During rapid sequence induction of anesthesia:
- 1.Slick's maneuver is not required.
- 2.Pre-oxygenation is mandatory.
- 3.Suxamethonium is contraindicated.
- 4. Patient is mechanically ventilated before end tracheal incubation.

Ans. 2?

- 3. A 5-year-old boy suffering from Duchenne muscular dystrophy has to undergo tendon-lengthening procedure. The most appropriate anaesthetic would be:
- 1.Induction with intravenous thiopentone and N2O; and halothane for maintenance.
- 2.Induction with intravenous protocol and N2O; and oxygen for maintenance.
- 3.Induction with intravenous suxamethonium and N2O; and halothane for maintenance.
- 4.Inhalation induction with inhalation halothane and N2O; oxygen for maintenance.

Ans. 2

- 4. A 25 years old male is undergoing incision and drainage of abscess under general anesthesia with spontaneous respiration. The most efficient anaesthetic circuit is:
- 1.Mapleson A.
- 2.Mapleson B.
- 3. Mapleson C.
- 4. Mapleson D.

- 5. In all of the following conditions neuraxial blockade is absolutely contraindicated, except:
- 1.Patient refusal.
- 2.Coagulopathy
- 3. Severe hypovolemia.
- 4.Pre-existing neurological deficits.

Ans. 4? 1?

- 6. Interscalene approach to brachial plexus block does not provide optimal surgical anaesthesia in the area of distribution of which of the following nerve:
- 1. Musculocutaneous.
- 2.Ulnar
- 3.Radial
- 4. Median.

Ans. 2?

- 7. The commonest variation in the arteries arising from the arch of aorta is:
- 1. Absence of brachiocephalic trunk.
- 2.Left vertebral artery arising from the arch.
- 3.Left common carotid artery arising from brachiocephalic trunk.
- 4. Presence of retroesophageal subelavian artery.
- Ans. 3 [Ref Gray 38th ed page 1513. 65% Normal pattern > 27 % Left common carotid from brachiocephalic trunk > 2.5 % four major arteries branched separately]
- 8. The blood vessel related to the paraduodenal fossa is:
- 1.Gonadal Vein.
- 2. Superior mesenteric artery.
- 3.Portal vein.
- 4.Inferior mesenteric vein.

Ans. 4

- 9. The nerve commonly damaged during McBurney's incision is:
- 1.Subcostal
- 2.Iliohypogastric.
- 3.11th Thoracic.
- 4.10th thoracic.

- 10. The lumbar region of the vertebral column permits all of the following movements except:
- 1.Flexion
- 2.Extension
- 3.Lateral Flexion
- 4. Rotation

- 11. All of the following are examples of traction epiphysis, except:
- 1.Mastoid process.
- 2. Tubercles of Humerus.
- 3. Trochanters of femur.
- 4. Condyles of tibia.

Ans.4

- 12. All of the following statements are true for metaphysis of bone except:
- 1.It is the strongest part of bone.
- 2.It is the most vascular part of bone.
- 3. Growth activity is maximized here.
- 4.It is the region favouring hematogenous spread of infection.

Ans.3 [Growth activity is max at epiphyseal plate, fractures are least common at metaphysis. chaurasia handbook of general anatomy.

GRAY Pg 454 38th edition Metaphysis-developing, juxta-epiphysical regions of shaft.

Grays Anatomy Page 477 38th Edition -growth plate next to the metaphysis soon becomes the most active region, and rapidly enlarging cell columns are directed towards the metaphyseal plate......]

- 13. All of the following features can be observed after the injury to axillary nerve except:
- 1.Loss of rounded contour of shoulder.
- 2.Loss of sensation along lateral side of upper arm.
- 3.Loss of overhead abduction.
- 4. Atrophy of deltoid muscle.

Ans.3

- 14. Allof the following muscles are grouped together as muscles of mastication except:
- 1.Buccinator.
- 2.Masseter.
- 3.Temporalis.
- 4.Pterygoids.

Ans. 1

- 15. Referred pain from ureteric colic is felt in the groin due to involvement of the following nerve:
- 1.Subcostal.
- 2.Iliohypogastric.
- 3.Ilioinguinal.
- 4.Genitofemoral

Ans.4 [GRAY ANATOMY - Referred pain due to ureteric colic - It shoots down and forwards from the loin to the groin and scrotum or labium majus and may extend into the proximal anterior aspect of

the thigh by projection to the genitofemoral nerve (L1, 2); the cremaster (which has the same innervation) may reflexly retract the testis] By this the answer should be 4 We should go for answer 4 but S das textbook of surgery suggests otherwise read below...more discussion at "Ouestion Forum"]

- [Das textbook surgery page 1136 1st ed says that upper ureteric colic referred to loin and groin is carried by Iliohypogastric and Ilioinguinal nerve. Since skin is supplied by Iliohypogastric then is should be the answer. When ureteric colic pain is referred to testicles / thigh then Genitofemoral nerve is involved]
- 16. The right coronary artery supplies all of the following parts of the conducting system in the heart except:
- 1.SA Node.
- 2.AV Node.
- 3.AV Bundle.
- 4. Right boundle branch.

Ans.3

- 17. A commonest cause for neuralgic pain in foot is:
- 1. Compression of Communication between medical and lateral planter nerves.
- 2.Exaggeration of longitudinal arches.
- 3.Injury to deltoid ligament.
- 4. Shortening of planter aponeurosis.

Ans.?1

- 18. The main enzyme responsible for activation of xenobiotics is:
- 1.Cytochrome P-450
- 2.Glutathione S-transferase.
- 3.NADPH cytochrome P-450-reductase.
- 4.Glucuronyl transferase.
- Ans. 3 [Harper ed 23rd page 705 Chapter 61-Xenobiotics Mentions that NADPH cytochrome P-450-reductase is involved NOT NADH]
- 19. The primary defect which leads to sickle cell anemia is:
- 1.An abnormality in porphyrin part of hemoglobin.
- 2. Replacement of glutamate by valine in B-chain of HbA.
- 3.A nonsense mutation in the B-chain of HbA.
- 4. Substitution of valine by glutamate in the a-chain of Hba.

- 20. A 40 years old lady delivered a full term baby. On examination of the baby, the neonatologist noted certain urogenital abnormality. He took the following the picture. The most likely diagnosis is:
 - 1. Urogenital sinus.
 - 2. Hypertrophied clitoris.
 - 3. Miocropenis.



4. Vulval hematoma.

Ans. 2 <pic 20>[ref: picture in OP Ghai]



- 21. Decreased Glycolytic activity impairs oxygen transport by hemoglobin due to:
- 1.Reduced energy production.
- 2.Decreased production of 2,3-bisphosphoglycerate.
- 3.Reduced synthesis of hemoglobin.
- 4.Low levels of oxygen.

Ans. 2

- 22. The primary role of chaperones is to help in:
- 1.Protein synthesis.
- 2.Protein degradation.
- 3. Protein denaturation.
- 4. Protein folding.

Ans. 4

- 23. The conversion of an optically pure isomer (enantiomer) into a mixture of equal amounts of both dextro and levo forms is called as:
- 1.Polymerization.
- 2. Stereoisomerization.
- 3. Racemization.
- 4. Fractionation.

Ans. 3

- 24. The protein rich inbasic amino acids, which functions in the packaging of DNA in chromosomes, is:
- 1. Histone.
- 2.Collagen.
- 3. Hyaluronic acid binding protein.

4.

Ans.1

25. A 56 year old man presents in the casualty with severe chest pain and difficulty in breathing. His ECG was taken immediately.\



The above ECG suggest the following diagnosis:

- 1. Ventricular fibrillation.
- 2. Acute pulmonary embolism.
- 3.Second degree heart block.
- 4. Atrial fibrillation.

Ans. ? [Here ECG appears insignificant, as history is suggestive of PE] [other view - Varying R - R interval which can only be

in 3/4 choice]

- 26. An enzyme involved in the catabolism of fructose to pyruvate in the liver is:
- 1. Glyceraldehyde-3-phosphate Dehydrogenase.
- 2.Phosphoglucomutase.
- 3.Lactate-dehydrogenase.
- 4.Glucokinase.
- Ans. 1 [Harper 25th Page 192,225 Only choice 1 comes in cycle between Fructose and pyruvate]
- 27. The following separation technique depends on the molecular size of the protein:
- 1. Chromatography on a carboxymethyl (CM) cellulose column.
- 2.Iso-electric focusing.
- 3. Gelfiltration chromatography.
- 4. Chromatography on a diethylaminoethly (DEAE) cellulose column.

Ans. 3

- 28. The substances present in the gall bladder stones or the kidney stoens can be best identified by the following technique:
- 1.Fluorescence spectroscopy.
- 2. Electron microscopy.
- 3. Nuclear magnetic resonance.
- 4.X-ray diffraction.

Ans 4

29. Which of the following symbol represent adopted individuals:

[[]] [O] (choice 4 - correct choice)

- 30. The parameters of sensitivity and specificity are used for assessing:
- 1.Criterion validity.
- 2. Construct validity.

- 3.Discriminant validity.
- 4. Content validity.

- 31. An increase in which of the following parameters will shift the O2 dissociation curve to the left.
- 1. Temperature.
- 2. Partial pressure of CO2
- 3. 2,3 DPG concentration.
- 4. Oxygen affinity of haemoglobin.

Ans. 4

- 32. At the end of a balanced anaesthesia technique with non-depolarizing muscle relaxant, a patient recovered spontaneously from the effect of muscle relaxant without any reversal. Which is the most probable relaxant the patient had received?
- 1.Pancuronium.
- 2.Gallamine.
- 3. Atracurium.
- 4. Vecuronium.

Ans. 3

- 33. A 64 Year old hypertensive obese female was undergoing surgery for fracture femur under general anaesthesia. Intra operatively her end-tidal carbon-dioxide decreased to 20 from 40mm of Hg. followed by hypotension and oxygen saturation of 85%. What could be the most probable cause?
- 1.Fat embolism.
- 2. Hypovolemia.
- 3.Bronchospasm.
- 4. Myocradial infarction.
- Ans.2 [Fat Embolism takes 2-3 days to develop, no documentation of hypotension in Fat embolism Causes of End Tidal fall in Co2 listed as Hypovolemia, Pulmonary Embolism. not Fat embolism] Any references??
- 34. A lesion of ventrolateral part of spinal cord will lead to loss (below the level of lesion) of:
- 1.Pain sensation on the ipsilateral side.
- 2. Proprioception on the contralateral side.
- 3. Pain sensation on the contralateral side.
- 4. Propriception on the ispilateral side.

- 35. A 30 year old man came to the outpatient department because he had suddenly developed double vision. On examination it was found that his right eye, when at rest, was turned medially. The most likely anatomical structures involved are:
- 1. Medial rectus and superior division of oculmotor nerve.
- 2.Inferior oblique and inferior division of oculomotor nerve.

- 3.Lateral rectuas and abducent nerve.
- 4. Superior rectus and trochlear nerve.

- 36. The cells belonging to the following type of epithelium are provided with extra reserve of cell membrane:
- 1. Transitional
- 2. Stratified squamous
- 3. Stratified cuboidal.
- 4. Stratified columnar.

Ans. 1 [Robbins- Urinary Bladder has a trilaminar membrane given in introduction part of urology, Dr Vivekanand]

- 37. Injury to radial nerve in lower part of spiral groove:
- 1. Spares nerve supply to extensor carpiradialis longus.
- 2. Results in paralysis of anconeus muscle.
- 3. Leves extension at elbow joint intact.
- 4. Weakens pronation movement.

Ans. 3

- 38. In a patient with a tumor in Superior medistinum compressing the superior vena cava, all the following venis would serve as alternate pathways forthe blood to return to the right atrium, except:
- 1.Lateral thoracic vein.
- 2.Internal thoracic vein.
- 3.Hemiazygos vein.
- 4. Vertebral venous plexus.

Ans. 4 [Ref Fundamentals of humal anatomy by Dr A S Moni, Vol II Page 46; Figure 182,183 Page no 236-7 in McGregor Surgical Anatomy. Veins involved in superior vena cava obstruction are Subclavian, Internal Thoracic, Superior & inferior Epigastric, common illiac, Anterior & posterior Intercostal, HemiAzygos & Acc Hemiazygos, Brachiocephalic,Lateral Thoracic,Thoraco-epigastric, Azygos, Veins on Anterior Abdominal wall, Inferior vena cava.] [Ashok L & Anand L, Stanlet Medeical College]

- 39. B-oxidation of odd-chain fatty acids produces:
- 1.Succinyl CoA.
- 2. Propionyl CoA.
- 3.Acetyl CoA.
- 4. Malonyl CoA.

Ans 2

- 40. The buffering capacity of a buffer is maximum at pH equal to:
- 1. 0.5pKa.
- 2. pKa

- 3. pKa+1
- 4. 2pKa

- 41. Which of the following is present intracellularly in muscle cells:
- 1. Insulin.
- 2. Corticosteroid.
- 3. Epinephrine.
- 4. Glucagon.

Ans. 2

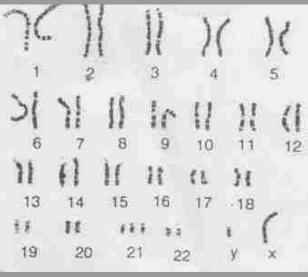
- 42. Which of the following is not a post transcriptional modification of RNA?
- 1. Splicing.
- 2. 5' Capping.
- 3. 3' polyadenylation.
- 4. *Glycosylation*.

Ans. 4

- 43. Serum total lactate dehydrogenase level will NOT be raised in:
- 1. Muscle crush injury.
- 2. Stroke.
- 3. Myocardial infrction.
- 4. Hemolysis.

Ans. 2

44. A married middle aged female gives history of repeated abortions for the past 5 years. The given below is conceptions pre-natal karyogram.



This karyogram suggests the following:

- 1. Klinefelter's syndrome.
- 2. Turner's syndrome.
- 3. Down's syndrome.
- 4. Patau's syndrome.

- 45. Chi-square test is used to measure the degree of:
- 1. Causal relationship between exposure and effect.
- 2. Association between two variables.
- 3. Correlation between two variables.
- 4. Agreement between two observations.

- 46. Elements of primary health care include all of the following except:
- 1. Adequate supply of safe water and basic sanitation.
- 2. Providing essential drugs.
- 3. Sound referral system.
- 4. Health Education.

Ans. 3

- 47. For the calculation of positive predictive value of a screening test, the denominator is comprised of:
- 1. True positives +False negatives.
- 2. False positives + True negatives.
- 3. True positives + False positives.
- 4. True positives + True negatives.

Ans. 3

- 48. Elemental iron and folic acid contents of pediatric iron-folic acid tablets supplied under Rural child Health (RCH) Program are:
- 1. 20 mg iron & 100 micrograms folic acid.
- 2. 40 mg iron & 100 micrograms folic acid.
- 3. 40 mg iron & 50 micrograms folic acid.
- 4. 60 mg iron & 100 micrograms folic acid.

Ans.1

- 49. In the management of leprosy, Lepromin test is most useful for:
- 1. Herd Immunity.
- 2 .Prognosis.
- 3. Treatment.
- 4. Epidemiological investigations.

Ans. 2

- 50. A measure of location which divides the distribution in the ratio of 3:1 is:
- 1. Median.
- 2. First quartile.
- 3. Third quartile.
- 4. Mode.

Ans. 3

51. The following statements about meningococcal meningitis are true, except:

- 1. The source of infection is mainly clinical cases.
- 2. The disease is more common in dry and cold months of the year.
- 3. Chemoprophylaxis of close contacts of cases is recommended.
- 4. The vaccine is not effective in children below 2 years of age.

- 52. The Protein Efficiency Ratio (PER) is defined as:
- 1. The gain in weight of young animals per unit weight of protein-consumed.
- 2. The product of digestibility coefficient and biological value.
- 3. The percentage of protein absorbed into the blood.
- 4. The percentage of nitrogen absorbed from the protein absorbed from the diet.

Ans. 1

- 53. The Vitamin A supplement administered in Prevention of nutritional blindness in children programme" contain:
- 1. 25,000 i.u./ml.
- 2. 1 lakh i.u./m.l.
- 3. 3 lakh i.u./m.l.
- 4. 5 lakh i.u./m.l.

Ans. 2

- 54. The syndromic management of urethral discharge includes treatment of:
- 1. Neisseria gonorrhoeae and herpes genitalis.
- 2. Chalamydia trachomatis and herpes genitalis.
- 3. Neisseria gonorrhoeae and Chlamydia trachomatis.
- 4. Syphilis and chancroid.

Ans. 3

- 55. Acantholysis is characteristic of:
- 1. Pemphigus vulgaris.
- 2. Pemphigoid.
- 3. Erythema multiforme.
- 4. Dermatitis hepetiformis.

Ans.1

- 56. Mummification refers to:
- 1. Hardening of muscles after death.
- 2. Colliquative putrifaction.
- 3. Saponification of subcutaneous fat.
- 4. Dessication of a dead body.

 Musculotoxic. Vasculotoxic. Cardiotoxic. Neurotoxic.
Ans. 4
58. All the following are related to legal responsibility of an insane person except.
 Mc Naughten's rule Durham's rule. Curren's rule. Rule of nine.
Ans. 4
59. All of the following infections are often associated with acute intravascular hemolysis except:
 Clostridium tetani. Bartonella bacilliformis. Plasmodium falciparum. Babesia microti.
Ans. 1
60. All of the following are the electrocardiographic features of severe hyperkalemia except.
 Peaked T waves. Presence of U waves. Sine wave pattern. Loss of P waves.
Ans. 2
61. The correct sequence of cell cycle is:
1. G0-G1-S-G2-M. 2. G0-G1-G2-S-M. 3. G0-M-G2-S-G1. 4. G0-G1-S-M-G2.
Ans. 1
62. In suspected case of death due to poisoning where cadaveric rigidity is lasting longer than usual, it may be a case of poisoning due to:
 Lead. Arsenic.

57. A patient has been allegedly bitten by cobra snake. The venom in such a bite would be:

- 3. Mercury.
- 4. Copper

Ans. 2 ?[putreficiation takes linger in arsenic poisonong but cadeveric rigidity?]

- 63. A 70 year old male patient presented with history of chest painand was diagnosed to have coronary artery disease. During routine evaluation, an ultrasound of the abdomen showed presence of gallabladder stones. There was no past history of biliary colic or jaundice. What is the best treatment advice for such a patient for his gallbladder stones.
- 1. Open cholecystectomy.
- 2. Laproscopic cholecystectomy.
- 3. No surgery for gallbladder stones.
- 4. ERCP and removal of gallbladder stones.

Ans. 3

- 64. Commonest cause of sporadic encephalitis is:
- 1. Japanese B Virus
- 2. Herpes Simplex Virus.
- 3. Human Immunadeficiency Virus.
- 4. Rubeola Virus.

Ans. 2

- 65. Raised serum level of lipoprotein (a) is a predictor of:
- 1. Cirrhosis of liver.
- 2. Rheumatic arthritis.
- 3. Atherosclerosis.
- 4. Cervical cancer.

Ans. 3

- 66. Haemorrhage secondary to heparin administration can be best corrected by administration of:
- 1. Vitamin K.
- 2. Whole blood.
- 3. Protamine.
- 4. Ascorbic acid.

Ans. 2

67. An anxius mother brought her 4 year old daughter to the pediatrician. The girl was passing loose bulky stools for the past 20 days. This was often associated with pain in abdomen. The pediatrician ordered the stool examination which showed the following organisms. Identify the organism:

<pic 67>

- 1. Entamoeba histolytica
- 2. Giardia lamblia
- 3. Cryptosporidium
- 4. E. Coli

- 68. Which one of the following conditions may lead to exudative pleural effusion
- 1. Cirrhosis.
- 2. Nephrotic syndrome.
- 3. Congestive heart failure.
- 4. Bronchogenic carcinoma.

Ans. 4

- 69. Heat labile instruments for use in surgical procedures can be best sterilized by:
- 1. Absolute alcohol.
- 2. Ultra violet rays.
- 3. Cholorine releasing compounds.
- 4. Ethylene oxide gas.

Ans. 4

- 70. A 60 years old man is diagnosed to be suffering from Legionnaires disease after he returns home from attending a convention. He could have acquired it:
- 1. From a person suffering from the infection while traveling in the aeroplane.
- 2. From a chronic carrier in the convention center.
- 3. From inhalation of the aerosal in the air conditioned room at convention center.
- 4. By sharing an infected towel with a fellow delegate at the convention.

Ans. 3

- 71. In post-operative intensive careunit, five patients developed post-operative wound infection on the same day. The best method to prevent cross infection occurring in other patients in the same ward is to:
- 1. Give antibiotics to all other patients in the ward.
- 2. Fumigate the ward.
- 3. Disinfect the ward with sodium hypochlorite.
- 4. Practice proper hand washing.

Ans. 4

- 72. The earliest immunoglobulin to be synthesized by the fetus is:
- 1. IgA.
- 2. IgG.
- 3. IgE.
- 4. IgM.

- 73. The following are true regarding Lyme's Disease, except:
- 1. It is transmitted by ixodes tick.

- 2. Erythema chronicum migrans may be a clinical feature.
- 3. Borrelia recurrentis is the aetiological agent.
- 4. Rodents act as natural hosts.

- 74. A 55 year old lady presenting to out patent department (OPD) with postmenopausal bleding for 3 months has a 1x1 cm nodule on the anterior lib of cervix. The most appropriate investigation to be done subsequently is:
- 1. Pap smear.
- 2. Punch biopsy.
- 3. Endocervical curettage.
- 4. Coloposcopy.

Ans. 2

- 75. A hemodynamically stable nulliparous patient with ectopic preganancy has adnexal mass of 2.5 x 3 cms and Beta hCG titre of 1500 miu/ml. What modality of treatment is suitable for her:
- 1. Conservative management.
- 2. Medical Management.
- 3. Laparoscopic Surgery.
- 4. Laparotomy.
- Ans. 2 [Three Criteria have been mentioned for medical therapy of ectopic pregnancy
- i) Hemodynamically stable patient
- ii) Mass lessthan 4 cm in size
- iii) Cardiac activity absent in ectopic mass

No mention is made in these criteria for HCG level. First two criteria are satisfied here and no mention of third. No shock present. So answers should be 2]

- 76. A primigravida at 37 week of gestation reported to labour room with central placenta praevia with heavy bleeding per vaginum. The fetal heart rate was normal at the time of examination. The best management option for her is:
- 1. Expectant management.
- 2. Caesarean section.
- 3. Induction and vaginal delivery.
- 4. Induction and forceps delivery.

Ans. 2

- 77. A case of Gestational Trophoblastic Neoplasia belongs to high risk group if disease develop after:
- 1. Hydatidiform mole.
- 2.Full term pregancy.
- 3. Spontaneous abortion.
- 4. Ectopic Pregancy.

Ans. 2

78. All of the following are known risk factors for development of endometrial carcinoma except:

- 1. Obesity.
- 2. Family History.
- 3. Use of Hormone Replacement Therapy
- 4. Early Menopause.

- 79. In actinomycosis of the spine, the abscess usually erodes:
- 1. Intervertebral disc.
- 2. Into the pleural cavity.
- 3. Into the reteroperitoneal space.
- 4. Towards the skin.

Ans ?? 3/4

- 80. A ten-year old girl presents with swelling of one knee joint. All of the following conditions can be considered in the differential diagnosis, except:
- 1. Tuberculosis.
- 2. Juvenile rheumatoid arthritis.
- 3. Haemophilia.
- 4. Villonodular synovitis.

Ans. 3[Hemophilia does not occur in girls, it is almost an exclusively a male disease pg 512 CMDT 2003]

For information :Juvenile Arthritis is usually bilateral, in vilonodular synovitis: Most common joint is knee joint, sex ratio equal, in young 8-15 yr old children.

- 81. A vascular necrosis can be possible sequelae of fracture of all the following bones, except:
- 1. Femur neck
- 2. Scaphoid.
- 3. Talus.
- 4. Calcaneum.

- 82. A 5 year old boy has been diagnosed to have posterior superior retraction pocket cholesteatoma. All would constitute part of the management, except:
- 1. Audiometry.
- 2. Mastoid exploration.
- 3. Tympanoplasty.
- 4. Myringoplasty.
- Ans 4 [Posterio superior is unsafe type,only myringoplasty is not sufficient. If any other proceedure is done then tymoanoplasty is the name of proceedure.]
- 83. A 31 year old female patient complaints of bilateral impairment of hearing for the past 5 years. On examination, tympanic membrance is normal and aduiogram shows a bilateral conductive deafness.

Impedance audiometry. Shows as type of curve and acoustic reflexes are absent. All constitute part of treatment, except:

- 1. Hearing aid.
- 2. Stapedectomy.
- 3. Sodium Fluoride.
- 4. Gentamicin.

Ans. 4

84. A middle aged male comes to the outer patient department (OPD) with the only complaint of hoarseness of voice for the past 2 years. he has been a chronic smoker for 30 years. On examination, a reddish area of mucosal irregularity overlying a portion both cords was seen. Management would include all except:

- 1. Cessation of smoking.
- 2. Bilateral cordectomy.
- 3. Microlaryngeal surgery for biopsy.
- 4. Regular follow-up.

Ans. 2

85. A couple, with a family history of beta thalassemia major in a distant relative has come for counseling. The husband had HbA2 of 4.8% and the wife has HbA2 of 2.3%. The risk of having a child with beta thalassemia major is:

- 1.50%
- 2. 25%
- 3.5%
- 4.0%

Ans. 4 [Thalassemia is autosomal recessive, wife level of HbA 2 is normal (1-3% CMDT or HPIM 1.5-3.2 %). Husband has thalessemia. Children born can be at most carriers]

86. A 5 year old boy passed 18 loose stools in last 24 hour and vomited twice in last 4 hour. he is irritable but drinking fluids. The optimal therapy for this child is:

- 1. Intravenous fluids.
- 2. Oral rehydration therapy.
- 3. Intravenous fluid initially for 4 hours followed by oral fluids.
- 4. Plain water ad libitum.

Ans. 2

87. A 2 month old baby with accute icteric viral hepatitis like illness slips into encephalopathy after 48 hours. The mother is a known hepatitis B carrier. Mother's hepatitis B virus serological profile is most likely to be:

- 1. HBsAg positive only.
- 2. HbsAg and HBeAg positve.
- 3. HBsAg and HBe antibody positive.
- 4. HBV DNA positive.

- 88. Thirty-eight children consumed eatables procured from a single source at a picnic party. Twenty children developed abdominal cramps followed by vomiting and watery diarrhea 6-10 hours after the party. The most likely etiology for the outbreak is:
- 1. Rotavirus infection.
- 2. Entero-toxigenic E.Coli infection
- 3. Staphylococcol toxin.
- 4. Claustridium perfringens infection.
- Ans. 4 [Clostridium Perfringens diarrhoea occurs 8-16 hrs after ingestion, diarrhoea, cramps are prominent. Vomiting is not a feature but *may* be present. (CMDT 03 page 1258) Staphyloccal food poisoning takes 1-6 hrs to develop which is characterstic.]
- 89. A 7 ear old girl from Bihar presented with three epidodes of massive hematemesis and melena. There is no history of jaundice. On examination, she had a large spleen, non-palpable liver and mild ascites. Portal vein was not visualized on ultrasonography. Liver function tests were normal and endoscopy reveled esophageal varices. The most likely diagnosis is:
- 1. Kala azar with portal hypertension.
- 2. Portal hypertension of unknown etiology.
- 3. Chronic liver disease with portal hypertension.
- 4. Portal hypertension due to extrahepatic obstruction.
- Ans. 4 [Hepatomegaly is present in Kala Azar, Bihar does not always mean Kala Azar. Since portal vein is not visualized it mean absence or reduces flow od blood across portal vein. This signifies extra hepatic obstruction: which can also explain splenomegaly]
- 90. A 40 year old male had undergone splenectomy 20 years ago. Peripheral blood smear examination would show the presence of:
- 1. Dohle bodies
- 2. Hypersegmented neutrophils.
- 3. Spherocytes.
- 4. Howell-Jolly bodies.

Ans. 4

- 91. Which of the heart valve is most likely to be involved by infective endocarditis following a septic abortion?
- 1. Aortic valve.
- 2. Tricuspid valve.
- 3. Pulmonary valve.
- 4. Mitral valve.

Ans. 2

92. Central nervous system manifestations in chronic renal failure are a result of all of the following, except:

- Hyperosmolarity.
 Hypocalcemia.
- 3. Acidosis.
- 4. Hyponatremia.

Ans. 1?2 [page 882 CMDT 2003 says that neurologic manifestation of CRF start when calcium levels reach above 12 -15 mg/dL. Does this mean opposite is also true?]

93. An increased incidence of cholangiocarcinoma is seen in all ofthe following, except:

- 1. Hydatid cyst of liver.
- 2. Polycystic disease of liver.
- 3. Sclerosing cholangitis.
- 4. Liver flukes.

Ans. 1

94. Strong correlation with colorectal cancer is seen in:

- 1. Peutz-Jegher's polyp.
- 2. Familial polyposis coli.
- 3. Juvenile polyposis.
- 4. Hyperplastic polyp.

Ans. 2

95. Medullary carcinoma of the thyroid is associated with which of the following syndrome:

- 1. MEN I.
- 2. MEN II.
- 3. Fraumeni syndrome.
- 4. Hashimoto's thyroiditis

Ans. 2

96.Granulocytopenia, gingival hyperplasia and facila hirsutism are all possible side effects of one of the following anticonvulsant drugs.

- 1. Phenytoin.
- 2. Valproate.
- 3. Carbamazepine.
- 4. Phenobarbitone.

Ans. 1

97. Bacitracin acts on:

- 1. Cell Wall
- 2. Cell Membrane.
- 3. Nucleic Acid.
- 4. Ribosome.

98. All of the following drugs act on cell membrance, except:

- 1. Nystatin.
- 2. Griseofulvin.
- 3. Amphotericin B
- 4. Polymixin B.

Ans. 2 [Griseofulvin Inhibits separation of mitotic spindles, and affects dividing cells]

99. Two students. Vineet and Kamlesh were asked to demonstrate in dogs the role of sinus nerve in hypovolemic shock. Vineet severed the sinus nerve when the mean blood pressure (MBP) was 85mm Hg and Kamlesh cut the sinus nerve when the mean blood pressure was 60mm Hg. On cutting the sinus nerve:

- 1. Vineet recorded an increase in MBP but Kamlesh recorded a decrease in MBP.
- 2. Vineet recorded a decrease in MBP but Kamlesh recorded an increase in MBP.
- 3. Both recorded an increase in MBP.
- 4. Both recorded in decrease in MBP.

Ans. 1? [What is the mean BP for dogs?!! ask your Vet]

100. As a part of space-research program, a physiologist was asked to investigate the effect of flight-induced stress on blood pressure. Accordingly, the blood pressure of the cosmonauts were to be measured twice: once before the take-off, and once after the spacecraft entered the designated orbit around the earth. For a proper comparison, the pre-flight blood pressure should be recorded in:

- 1. The lying down position.
- 2. The sitting position.
- 3. The standing position.
- 4. Any position, as long as the post-flight recording is made in the same position.

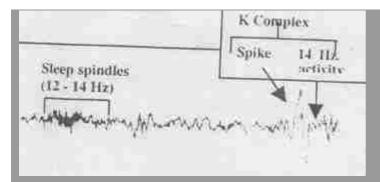
Ans. 1 [Since we are investigating flight induced stress we should try to eliminate other factors such as gravity. While lying down blood flow is perpendicular to direction of gravity hence no effect on BP]

101. The renal plasma flow (RPF) of a patient was to be estimated through the measurement of Para Amino Hippuric acid (PAH) clearance. The technician observed the procedures correctly but due to an error in the weighing inadvertently used thrice the recommended does of PAH. The RPF estimated is likely to be:

- 1. False-high.
- 2. False-low
- 3. False-high or false-low depending on the GFR.
- 4. Correct and is unaffected by the PAH overdose.

Ans. ? [Ganong mentions that PAH clearance is accurate only in low doses, but what loss of accuracy?? but formula is not affected]

102. The EEG record shown below is normally recordable during which stage of sleep?



- 1. Stage I.
- 2. Stage II.
- 3. Stage III.
- 4. Stage IV.

Ans. 2 Ref Ganong 19th ed Page 190 [Dr Rajiv, Dr Bruno, Dr Ashok L, Dr Anand L]

103. Figure below represents the pH of the digestive juices aspirated from the alimentary tract as a function of position along the alimentary tract during digestion of a meal:

<pic 103>

- 1. A typical value for Y2 is 9.0
- 2. A typical value for Y3 is 10.0
- 3. The segment C represents the pylorus.
- 4. The digestive enzymes active in segment A are inactivated in segment B.

Ans. 4

104. Which of the following statements represent most correct interpretation from the ECG wave from given below:

<pic 104>

- 1. X originated form an atrial ectopic focus.
- 2. X reset the cardiac rhythm.
- 3. Both heart sounds would have been present at X beat.
- 4. The path of spread of excitation was normal.

Ans. 4

105. All of the following are features of hallucinations, except:

- 1.It is independent of the will of the observer.
- 2. Sensory organs are not involved.
- 3.It is a vivid as that in a true sense perception.
- 4. It occurs in the absence of perceptual stimulus.

Ans. 2

106. All of the following statements regarding bio availability of a drug are true except:

- 1. It is the proportion (fraction) of unchanged drug that reaches the systemic circulation.
- 2. Bioavailability of an orally administered drug can be calculated by comparing the Area Under Curve (0-) after oral and intravenous (iv) administration.
- 3.Low oral bioavailability always and necessarily mean poor absorption.
- 4. Bioavailability can be determined from plasma concentration or urinary excretion data.

- 107. The extent to which ionisation of a drug takes place is dependent upon pKa of the drug and the pH of the solution in which the drug is dissolved. which of the following statements is not correct.
- 1.pKa of a drug is the pH at which the drug is 50% ionized.
- 2.Small changes of pH near the pKa of a weak acidic drug will not affect its degree of ionisation.
- 3. Knowledge of pKa of a drug is useful in predicting its behaviour in various body fluids.
- 4.Phenobarbitonewith a pKa of 7.2 is largely ionized at acid pH and will be about 40% non-ionised in plasma.

Ans. 4

- 108. Presence of food might be expected to interfere with drug absorption by slowing gastric emptying, or by altering the degree of ionisation of the drug in the stomach. Which of the following statements is not correct example:
- 1. Absorption of digoxin is delayed by the presence of food.
- 2. Concurrent food intake may severely reduce the rate of absorption of phenytoin.
- 3. Presence of food enhances the absorption of hydrochlorthiazide.
- 4. Anitimalarial drug halofantrine is more extensively absorbed if taken with food.
- Ans. 3 [by exclusion, chioce 4 is correct mentioned in CMDT 2003 page 1441]
- 109. Defirium tremens is characterized by confusion associated with:
- 1. Autonomic hyperactivity and tremors.
- 2. Features of intoxication due to alcohol.
- 3. Sixth nerve palsy.
- 4. Korsakoff psychosis.

Ans. 1

- 110. High resolution computed tomography of the chest is the ideal modality for evaluating:
- 1. Pleural effusion.
- 2. Interstitial lung disease.
- 3. Lung mass.
- 4. Mediastinal adenopathy.

- 111. Which one of the following is a recognized X-Ray feature of rheumatoid arthritis?
- 1. Juxta-articular osteosclerosis.
- 2. Sacroilitis.
- 3. Bone erosions.

4. Peri-articular calcification.

Ans 3

- 112. A 25 year old man presented with fever, cough, expectoration and breathlessness of 2 months duration. Contrast enhanced computed tomography of the chest showed bilateral upper lobe fibrotic lessons and mediastinum had enlarged necrotic nodes with peripheral rim enhancement. Which one of the following is the most probable diagnosis?
- 1. Sarcoidosis.
- 2. Tuberculosis.
- 3. Lymphoma.
- 4. Silicosis.

Ans. 2 [Rim enhancement ~egg shell???]

- 113. A 60 year old male presented to the emergency with breathlessness, facial swelling and dilated veins on the chest wall. The most common cause is:
- 1. Thymoma
- 2. Lung Cancer.
- 3. Hodgkin's lymphoma.
- 4. Superior vena caval obstruction.

Ans. 4

- 114. A vitreous aspirate has been collected in an emergency at 9 pm what advice you like to give to the staff on duty regarding the overnight storage of the sample.
- 1. The sample should be kept at 4° C.
- 2. The sample should be incubated at 37°C.
- 3. The sample should be refrigerated deep freezer.
- 4. The sample should be refrigerated for the initial 3 hours and then incubated at 37°C.

Ans. 1

- 115. A 20 year old man complains of difficulty in reading the newspaper with his right eye. Three weeks after sustaining a gunshot injury to his left eye. The most likely diagnosis is:
- 1. Macular edema.
- 2. Sympathetic ophthalmia.
- 3. Optic nerve avulsion.
- 4. Delayed vitreous hemorrhage.

Ans 2

- 116. A recurrent bilateral conjunctivitis occurring with the onset of hot weather in young boys with symptoms of burning, itching, and lacrimation with polygonal raised areas in the palpebral conjunctiva is:
- 1. Trachoma.
- 2. Phlyctenular conjunctivitis.
- 3. Mucopurulent conjunctivitis.

ll India MD MS pre pg exam answers explanations ans solved			
4. Vernal kerato conjunctivitis.			
Ans. 4			
117. A patient is on follow-up with you after enucleation of a painful blind eye. After enucleation of the eyball, a proper sized artifical prosthetic eye is advised after a postoperative period of:			
 About 10 days About 20 days. 6-8 weeks. 12-24 weeks. 			
Ans. 3 [3-4 weeks , page 339 Basak Ophthalmology; Dr Ashok & Anand, Stanley Medical College Chennai]			
118. A patient using contact lens develops corneal infection. Laboratory diagnosis of acanthamoeba keratitis was established. The following is the best drug for treatment:			
 Propamidine. Neosporine. Ketocanazole Polyhexamethylene biguanide. 			
Ans. 1			
119. One unit of fresh blood raisesthe HB% concentration by:			
1. 0.1gm% 2. 1gm% 3. 2gm% 4. 2.2gm%			
Ans. 2			

120. Early stage of trauma is characterized by:

- 1. Catabolism
- 2. Anabolism
- 3. Glycogenesis.
- 4. Gluconeogenesis.

Ans. 4

- 121. All of the following conditions may predispose to pulmonary embolism except:
- 1. protein S deficiency.
- 2. Malignancy.
- 3. Obesity.
- 4. Progesterone therapy.

Ans. 4

122. An early systolic murmur may be caused by all of the following except:

- 1.Small ventricular septal defect.
- 2. Papillary muscle dysfunction.
- 3. Tricuspid regurgitation.
- 4. Aortic stenosis.

Ans. 4 [In Harrison 14 ed, All others are mentioned to cause early systolic murmur only choice 4 is not mentioned (see both CVS and general Murmurs chapter). BUT 'Physical Diagnosis by Golwala says that papilliary muscle dysfunction causes late systoloc murmur, only when muscle rubtures murmur becomes early / pan systolic]

123. Bedsore is an example of:

- 1. Tropical ulcer.
- 2. Trophic ulcer.
- 3. Venous ulcer.
- 4.Post thrombotic ulcer.

Ans. 2

- 124. Marjolin's ulcer is a:
- 1.Malignant ulcer found on the scar of burn.
- 2.Malignant ulcer found on infected foot.
- 3. Tropic ulcer.
- 4. Melency's gangrene.

Ans. 1

- 125. If a patient with Raynaud's disease immersed his hand in cold water, the hand will
- 1.Become red.
- 2. Remain Unchanged.
- 3.Turn white.
- 4. Become blue.

Ans 3 [this delelops on exposure to cold, Order is Pallor--->Cyanosis ---> Rubor (redness due to vasodilation Mnemonic PCR]

- 126. The best treatment for cystic hygroma is:
- 1.Surgical excision.
- 2. Radiotherapy.
- 3. Sclerotherapy.
- 4. Chemotherapy.

- 127. which of the following is most suggestive of neonatal small bowel obstruction:
- 1.Generalised abdominal distension.
- 2. Failure to pass meconeum in the first 24 hours.
- 3.Bilious vomiting.
- 4. Refusal of feeds.

- 128. What is most characteristic of congenital hypertrophic pyloric stenosis:
- 1. Affects the first born female child.
- 2. The pylori tumour is best feld during feeding.
- 3. The patient is commonly marasmic.
- 4.Loss of appetite occurs early.

Ans. 2

- 129. What is the most appropriate operation for a solitary nodule in one lobe of thyroid:
- 1.Lobectomy.
- 2. Hemithyroidectomy.
- 3. Nodule removal.
- 4. Partial lobectectomy with 1 cm margin around nodule.

Ans. 2

- 130. All of the following may occur in Noonan's syndrome except:
- 1. Hypertrophic cardiomyopathy.
- 2. Crypto orchitis
- 3.Infertility in females.
- 4. Autosomal dominant transmission.

Ans. 3

- 131. SAFE strategy has been developed for the control of:
- 1.Onchocerciasis.
- 2.Trachoma.
- 3. Refractive error.
- 4.Ocular trauma.
- Ans. 2 [ref khurana:International trachoma Initiative sponsors a programme to control Trachoma-"SAFE" = Surgery, Antibiotics, Facewash & Environmental change]
- 132. The commonest cause of low vision in India is:
- 1.Uncorrected refractive errors.
- 2.Cataract.
- 3.Glaucoma.
- 4. Squint.

- 133. Most important epidemiological tool used for assessing disability in children is:
- 1. Activities of Daily living (ADL) scale.
- 2. Wing's Handicaps, Behavior and Skills (HBS) Schedule.
- 3.Binet and Simon IQ tests.

4. Physical Quality of Life Index (PQLI)

Ans 1? [Dr Bruno, see post in question forum]

134. Scope of family planning services include all of the following except:

- 1. Screening for cervical cancer.
- 2. Providing services for unmarried mothers.
- 3. Screening for HIV infection.
- 4. Providing adoption services.

Ans. 3

135. Class II exposure in animal bites includes the following:

- 1. Scratches without oozing of blood.
- 2.Licks on a fresh wound.
- 3. Scratch with oozing of blood on palm.
- 4.Bites from wild animals.

Ans. 2

136. Elemental iron and folic acid contest of iron & folic acid adult tablets supplied under the National Programme for Anaemia Prophylaxis are:

- 1. 60mg of elemental iron and 250 micrograms of folic acid.
- 2. 100 mg of elemental iron and 500 micrograms of folic acid.
- 3. 120 mg of elemental iron and 750 micrograms of folic acid.
- 4. 200 mg of elemental iron and 1000 micrograms of folic acid.

Ans. 2? [Dr Ajay, The dosage has been changed to 100 mg of elemental iral and 500µG of folic acid for prophylaxis and double for treatment according to new CSSM manual issued by MOHFW, India] To Confirm

137. Denominator while calculating the secondary attack rate includes:

- 1. All the people living in next fifty houses.
- 2. All the close contacts.
- 3. All susceptibles amongst close contact.
- 4. All susceptibles in the whole village.

Ans. 3

138. The response which is graded by an observer on an agree or disagree continuum is based on:

- 1. Visual analog scale.
- 2.Guttman Scale.
- 3.Likert Scale.
- 4. Adjectival scale.

Ans. 3? [Dr Bruno, for discussion see post in question forum]

139. For calculation of sample size for a prevalence study all of the following are necessary except:

- 1. Prevalence of the disease in population.
- 2. Power of the study.
- 3. Significance level.
- 4. Desired precision.

140. Leprosy is considered a public health problem if the prevalence of leprosy is more than:

- 1. 1 per 10,000
- 2. 2 per 10,000
- 3. 5 per 10,000
- 4. 10 per 10,000

Ans. 1

141. In one single visit, a 9 month-old, unimmunized childcan begiven the following vaccination:

- 1.Only BCG.
- 2.BCG, DPT-1, OPV-1.
- 3.DPT-1, OPV-1, Measles.
- 4.BCG,DPT-1, OpV-1, Measles.

Ans. 4 [Acc to GHAi 5th ed page 167 two live viral vaccines can be administered together if their route of administration is different. See under heading of 'Some Practical Points' .]

[At the sme time it is mentioned in CPDT that two live viral vaccines cannot be given together (except for those which are given in combination like MMR) and their should be a minimum 30 days gap between them] Any other ref?

- 142. For controlling an outbreak of cholera, all of the following measures are recommended except:
- 1. Mass chemoprophylaxis.
- 2. Proper disposal of excreta.
- 3. Chlorination of Water.
- 4. Early detection and management of cases.

- 143. A child aged 24 months was brought to the Primary Health Centre with complaints of cough and fever for the past 2 days. On examination, the child weighed 11 Kg. respiratory rate was 38 per minute, chest indrawing was present. The most appropriate line of management for this patient is?
- 1Classify as pneumonia and refer urgently to secondary level hospital.
- 2. Classify as pneumonia, start antibiotic and advise to report after 2 days.
- 3. Classify as severe pneumonia, start antibiotics and refer urgently.
- 4. Classify as severe pneumonia and refer urgently.
- Ans. 3 [Ans on page 135 table no 5 park 16th edition, page 136 in park 17th edition; the book says that you administer first dose of antibiotic and then refer.]
- 144. A 5 year old boy has multiple asymptomatic oval and circular faintly hypopigmented macules with fine scaling on his face. The most probable clinical diagnosis is:

- 1.Pityriasis versicolor.
- 2.Indeterminate leprosy.
- 3.Pityriasis alba.
- 4. Acrofacial vitiligo.

- 145. A 40 year old male developed persistent oral ulcers followed by multiple flaccid bullae on trunk and extremities. Direct examination of a skin biopsy immunofluorescence showed intercellular igG deposits in the epidermis. The most probable diagnosis is:
- 1.Pemphigus vulgaris.
- 2. Bullous Pemphigoid.
- 3. Bullous Lupus erythematosus.
- 4. Epidermolysis bullosa acquisita.

Ans.1

- 146. The test likely to help in diagnosis of a patient who presents with an itchy annular plaque on the face is
- 1. Gram Stain
- 2. KOH Mount
- 3. Tissue Smear
- 4. Woods Lamp Examination

Ans: 2

- 147. Blackening and tattooing of skin and clothing can be best demonstrated by
- 1. Luminol spray
- 2. Infra red photography
- 3. UV light
- 4. Magnifying lens

Ans 2

- 148 Post mortem lividity is unlikely to develop in a case of
- 1. Drowning in well
- 2. Drowning in fast flowing river
- 3. Post mortem submersion
- 4. Drowning in clorinated swimming pool

Ans 2

- 149 The following situations are associated with rise of temperature after death EXCEPT
- 1. Burns
- 2. Heat Strokes
- 3. Pontine Hemorrhage
- 4. Septicemia

Ans 1

150 Troponin T is preferable to CPK-MB in the diagnosis of acute MI in all of the following situations except

- 1. bed side diagnosis of MI
- 2. Post operatively after CABG
- 3. Reinfarction after 4 days
- 4. Small Infarcts

Ans 3

- 151. In prenatal diagnostic technique Act 1994 which one of the following is not a ground for carrying out prenatal test?
- 1. Pregnant women above 35 years of age
- 2. History of two or more spontaneous abortion of fetal loss.
- 3. When fetal heart rate is 160 per min at fifth and 120 per min at ninth month.
- 4. History of exposure to potentially teratogenic drugs.

- 152. Perjury means giving willfull false evidence by a witness while under oath, the witness is liable to be prosecuted for perjury and the imprisonment may extend to seven years. This falls under which section of IPC?
- 1. 190 of Indian Penal Code.
- 2. 191 of Indian Penal Code.
- 3. 192 of Indian Penal Code.
- 4. 193 of Indian Penal Code.
- Ans. 4 [Dr Bruno] Reddy 17th Ed page 12. Other IPC relevant are explained below.
- [177 Furnishing False Information
- 178 Refusing Oath or affirmation when duly required by public servant to make it
- 179 Refusiong to answer public servant authorised to question
- 182 False information with an intent to cause public servant to use his lawful power to the injury of another person
- 191 False evidence of Medical Practitioner
- 192 False evidence of Medical Practitioner
- 193 Punishment of False evidence 7 years
- 194 Giving or fabricating false evidence with intent to procure conviction of capital offence
- 195 Giving or fabricating false evidence with intent to procure conviction of offence punishable with imprisonment for life or imprisonment
- 197 Issuing or signing False Certificate
- 201 Causing disappearence of evidence of offence or giving false information to screen offenders
- 202 Not informing Police
- 203 Giving false information respecting an offence committed
- 204 Destruction of document to prevent its production as evidence]
- 153. The most reliable criteria in Gustafson's method of identification is:
- 1.Cementum apposition.
- 2.Transparency of root.

- 3. Attrition.
- 4. Root resorption.

- 154. The most common cause of tricuspid regurgitation is secondary to:
- 1. Rheumatic heart disease.
- 2. Dilatation of right ventricle.
- 3. Coronary artery disease.
- 4. Endocarditis due to intravenous drug abuse.

Ans. 2

- 155. An eleven year old boy is having tinea capitis on his sclap. The most appropriate line of treatment is:
- 1. Oral griseofulvin therapy.
- 2. Topical griseofulving therapy.
- 3. Shaving of the scalp.
- 4. Selenium sulphide shampoo.

Ans. 1

- 156. Absence seizures are characterized on EEG by:
- 1. 3Hz spike & wave.
- 2. *1-2Hz* spike & wave.
- 3. Generalized polysikes.
- 4. Hyparrythmia.

Ans 1

- 157. All of the following are associated with low C3 levels except:
- 1.Post streptococcal glomerulonephritis.
- 2. Membrano-proliferative Glomerulonephritis.
- 3.Good pasture's disease.
- 4. Systemic lupus erythematosus.

- 158. Diagnostic features of allergic broncho-pulmonary aspergillosis (ABPA) include all of the following except:
- 1. Changing pulmonary infiltrates.
- 2. Peripheral eosinophilia.
- 3. Serum precipitins against Aspergillosis fumigatus.
- 4. Occurance in patients with old cavitary lesions.
- Ans. 4[page 243 CMDT 2003, Choice 4 may mean invasive aspergillosis]
- 159. Normal anion gap metabolic acidosis is caused by:

- 1.Cholera.
- 2.Starvation
- 3. Ethylene glycol poisoning.
- 4.Lactic acidosis.

Ans. 1 [?According to CMDT cholera increases anion gap but Harrison says that in cholera anion gap is normal]

160. The syndrome of inappropriate antidiuretic hormone is characterized by the following

- 1. Hyponatremia andurine sodium excretion >20meq/l.
- 2. Hypernatremia andurine sodium exerction < 20meq/l.
- 3. Hyponatremia and hyperkalemia.
- 4. Hypernatremia and hypokalemia.

Ans. 1

161. All of the following heart sounds occur shortly after S2 except:

- 1. Opening snap.
- 2. Pericardial knock.
- 3. Ejection click.
- 4. Tumor plop.

Ans. 3

162. Pulmonary hypertension may occur in all of the following conditions except:

- 1. Toxic oil syndrome.
- 2. Progressive systemic sclerosis.
- 3. Sickle cell anaemia.
- 4. Argemone mexicana poisoning.

Ans. 4/1??

163. Causes of metabolic alkalosis include all the following except.

- 1. Mineralocorticoid deficiency.
- 2. Bartter's syndrome.
- 3. Thiazide diuretic therapy.
- 4. Recurrent vomiting.

Ans.1

164. The most frequent cause of recurrent genital ulcertion in a sexually active male is:

- 1. Herpes genitalis.
- 2. Aphthous ulcer.
- 3. Syphilis.
- 4. Chancroid.

165. The most effective drug against M. leprae is:

- 1. Dapsone.
- 2. Rifampicin.
- 3. Clofazamine.
- 4. Prothionamide.

Ans. 2

166. An 8 month old child presented with itchy, exudative lesions on the face, palms and soles, The siblings also have similar complaints. The treatment of choice in such a patient is:

- 1. Sytemic ampicillin.
- 2. Topical betamethasone.
- 3. Systemic prednisolone.
- 4. Topical permethrin.

Ans 4

167. A 30-yer-old HIV positive patient presents with fever, dyspnoea and non-productive cough. Patient is cyanosed. His chest X-ray reveals bilateral, symmetrical interstitial infiltrates. The most likely diagnosis is:

- 1. Tuberculosis.
- 2. Cryptococcosis.
- 3. Pneunocytis carinii pneumonia.
- 4. Toxoplasmosis.

Ans. 3

168. Extensive pleural thickening and calcification expecially involving the diaphragmatic pleura are classical features of:

- 1. Coal worker's pneumoconiosis.
- 2. Asbestosis.
- 3. Silicosis.
- 4. Siderosis.

Ans. 2

169. Commonest presentation of neurocysticercosis is:

- 1. Seizures.
- 2. Focalneurological deficits.
- 3. Dementia.
- 4. Radiculopathy.

Ans. 1?

170. A 55 year old man who has been on bed rest for the past 10 days, complains of breathlessness andchest pain. The chest X-ray is normal. The next investigation should be:

1. Lung ventilation-perfusion scan.

- 2. Pulmonary arteriography.
- 3. Pulmonary venous angiography.
- 4. Echocardiography.

- 171. Which of the following is the most common location of hypertensive hemorrhage?
- 1. Pons.
- 2. Thalamus.
- 3. Putamen/external capsule.
- 4. Subcortical white matter.

Ans. 3

- 172. A 60 year-old man with diabetes mellitus presents with painless, swollen right ankle joint. Radiographs of the ankle show destroyed joint with large number of loose bodies. The most probable diagnosis is:
- 1. Charcot's joint
- 2. Clutton's joint.
- 3. Osteoarthritis.
- 4. Rheumatoid arthritis.

Ans. 1

- 173. All of the following statements regarding the ECG in acute pericarditis are true except:
- 1. T-wave inversions develop before ST elevations return to baseline.
- 2. Global ST segment elevation is seen in early pericarditis.
- 3. Sinus tachycardia is a common finding.
- 4. PR segment depression is present in majority of patients.

Ans. 1

- 174. Type IV hypersensitivity to Mycobacterium tuberculosis antigen may manifest as:
- 1. Iridocylitis.
- 2. Polyarteritis nodosa.
- 3. Phlyctenular conjunctivitis.
- 4. Giant cell arteritis.

- 175. In a patient with AIDS chorioretinitis is typically caused by:
- 1. Cytomegalvirus.
- 2. Toxoplasma gondii.
- 3. Cryptococcus neoformans.
- 4. Histoplasma capsulatum.
- Ans. 1 [CMV couses retinitis, is more common than toxoplasma]

176. The following are true for Bordetella perussis except.

- 1. It is a strict human pathogen.
- 2. It can be cultured from the patient during catarrhal stage.
- 3. It leads to invasion of the respiratory mucosa.
- 4. Infection can be prevented by a acellular vaccine.

Ans. 3

177. All of the following drugs are used for management of post partum haemorrhage except:

- 1. Misoprostol.
- 2. Oxytocin.
- 3. Prostaglandin.
- 4. Mifepristone (RU-486)

Ans.4

178. Laporatomy performed in a case of ovarian tumor revealed unilateral ovarian tumor with ascities positive for malignatn cells and positive pelvic lyjph nodes. All other structures were free of disease. what is stage of the disease:

- 1. Stage IIc.
- 2. Stage IIIa.
- 3. Stage IIIb.
- 4. Stage IIIc.

Ans. 4 [Lymph nodes positive, ovarian carcinoma satging is an often confused & repeated topic]

179. B Lynch suture is applied on:

- 1. Cervix.
- 2. Uterus.
- 3. Fallopian tubes.
- 4. Ovaries.

Ans. 2 [B- Lynch sutures are applied to uterus to control PPH. Ref Dewhurst 6th ed Page 321] [this is an alternative to vessel ligation techniques to compress the uterus in cases of diffuse bleeding from atony or percreta. this may lead to avoidance of hysterectomy as evidenced by a small study] see Discussion and Diagram at Ouestion Forum[new window]

180. Pure gonadal dysgenesis will be diagnosed in the presence of::

- 1. Bilateral streak gonads.
- 2. Bilateral dysgenetic gonads.
- 3. One side streak and other dygenetic gonads.
- 4. One side streak and other normal looking gonad.

Ans 1

181 Cut-off value of cervical length at 24 weeks of gestation for prediction of preterm delivery is:

1. 0.5cm.

12mm Hg., pO2 108mm Hg. HCO3 5 meq/L. base excess-30 mEa/L. The approximate quantity of sodium bicarbonate that he should receive in half hour is:

- 1. 250mEq.
- 2. 350mEq.
- 3. 500mEq.
- 4. 750mEq.

Ans. 2 [Dr Bijender. To confirm]

184. Pyometra is a complication associated with all of the following conditions except:

- 1. Carcinoma of the vulva.
- 2. Carcinoma of the cervix.
- 3. Carcinoma of endometrium.
- 4. Pelvic radiotherapy.

Ans. 1

185. A hypertensive pregnant woman at 34 weeks comes with history of pain in abdomen, bleeding per vaginum and loss of fetal movements. On examination the uterus is contracted with increased uterine tone. Fetal heart sounds are absent. The most likely diagosis is:

- 1. Placenta praevia.
- 2. Hydramnios.
- 3. Premature labour.
- 4. Abruptio placenta.

Ans.4

186. Most common cause of first trimester abortion is:

1. Chiromosomal abnormalities.

- 2. Syphilis.
- 3. Rhesus isoimmunisation.
- 4. Cervical incompetence.

187. A 38 year old man is posted for extraction of last molar tooth under general anaesthesia as a day care case. He wishes to resume his work after 6 hours. which one of the following induction agents is preferred:

- 1. Thiopentone sodium
- 2. Ketamine.
- 3. Diazepam.
- 4. propofol

Ans 4

188. All of the follwing are mechanisms of action of emergency contraception except:

- 1. Delaying ovulation.
- 2. Inhibiting fertilization.
- 3. Preventing implantation of the fertilized egg.
- 4. Interrupting an early pregnancy.

Ans. 2

189. A 20 year old woman gives a history of sharp pain in the lower abdomen for 2-3 days every month approximately 2 weeks before the menses. The most probable etiology for her pain is:

- 1. Endometriosis.
- 2. Dysmenorrhea.
- 3. Pelvic tuberculosis.
- 4. Mittelschmerz.

Ans. 4

190. The blood gas parameters: pH 7.58, PCO2 23 mmHg PO2, 300 mmHg and oxygen saturation 60% are most consistent with:

- 1. Carbon monoxide poisoning.
- 2. Ventilatory malfunction.
- 3. Voluntary hyper ventilation.
- 4. Methyl alcohol poisoning.

Ans. 2

191. Sciatic nerve palsy may occur in the following injury:

- 1. Posterior dislocation of hip joint.
- 2. Fracture neck of femur.
- 3. Trochanteric fracture.
- 4. Anterior dislocation of hip.

- 192. A 30 year old male was brought to the casualty following a road traffic accident. His physical examination revealed that his right lower limb was short, internally rotated, and flexed and adducted at the hip. The most likely diagnosis is:
- 1. Fracture neck of femur.
- 2. Trochanteric fracture.
- 3. Central Fracture dislocation of hip.
- 4. Posterior dislocation of hip.

Ans.4

- 193. Which one of the following tests will you adopt while examining a knee joint where you suspect an old tear of anterior cruciate ligament?
- 1. Posterior drawer test.
- 2. MC Murry test.
- 3. Lachman test.
- 4. Pivot shift test.

Ans.4 [Acute ACL tear - Lachman test, Old ACL tear - Pivot shift and Anterior Drawer test]

194. Type I Thyroplasty is for:

- 1. Vocal cord medialization.
- 2. Vocal cord laterlization.
- 3. Vocal Cord shortening.
- 4. Vocal cord lengthening.

Ans. 1 [Type I or Isshiki Thyroplasty is for vocal cord medialization, Type II is for Lateralization.] [Dr Sujit. Trivendrum]

195. Carharts notch in audiogram is deepest frequency of:

- 1. 0.5KHz
- 2. 2 KHz.
- 3. 4 KHz.
- 4. 8 KHz.

Ans. 2

196. An eight-year-old boy had abdominal pain, fever with bloody diarrhea for 18 months. His height is 110 cms and weight is 14.5 kg. stool culture was negative for known enteropathogens. The sigmoidoscopy was normal. During the same period, child had an episode of renal colic and passed urinary gravel. The mantoux test was 5X 5 mm. The most probable diagnosis is:

- 1. Ulcerative colitis.
- 2. Crohn's disease.
- 3. Intestinal tuberculosis.\
- 4. Strongyloidosis

Ans. 2? [tuberculosis montoux negative?]

197. A 45 day old infant developed icterus and two days later symptoms and signs of acute liver failure appeared. Child was found to be positive for HBs Ag. The mother was also HBs Ag carrier. The mother's hepatitis B serological profile is likely to be:

- 1. HBs Ag positive only.
- 2. HBsAg and HBeAg positivity.
- 3. HBsAg and anti-Hbe antibody positivity.
- 4. Mother infected with mutant HBV.

Ans. 2

198. A 15 year old healthy boy with no major medical problem complaints that he breaks out with blocky areas of erthema that are pruritic over skin of his arm, leg and trunk every time within an hour of eating sea foods. The clinical features are suggestive of:

- 1. Localised immune-complex deposition.
- 2. Cell mediated hypersensitivity.
- 3. Locallized anaphylaxis.
- 4. Release of complement C3b.

Ans. 3 [similiar to Prauznitz Kustner reaction]

199. A 2-month baby presents with history of jaundice, turmeric colored urine and pale stools since birth. Examination reveals liver span of 10 cms. Firm in consistency and spleen of 3 cms. The most specific investigation for establishing the diagnosis would be:

- 1. Liver function tests.
- 2. Ultrasound abdomen
- 3. Peroperative Cholangiogram.
- 4. Liver biopsy.

Ans. 4 [robbins 5th Ed page 867 say that in neonatal hyperbillurubinemia clinical data + biopsy are used for diagnosis]

200. Transient myeloproliferative disorder of the new born is seen in association with:

- 1. Turner syndrome.
- 2. Down syndrome.
- 3. Neurofibromatosis.
- 4. Ataxia telangiectasia.

Ans. 2

201. A 1-moth old baby presents with frequent vomiting and failure to thrive. There are features of moderate dehydrtion. Blood sodium is 122mEa/l and potassium is 6.1 mEq/l. The most likely diagnosis is:

- 1. Gitelman syndrome.
- 2. Bartter syndrome.
- 3. 21-hydroxylase deficiency.

4. 11-b hydroxylase deficiency.
Ans.3
202. A male child of 15 years, with a mental age of 9 years has an IQ of:
1. 50
2. 60
3. 70
4. 80
Ans. 2
203. The most appropriate drug used for chelation therapy in beta thalassemia major is:
1. Oral desferroxamine.
2. Oral deferiprone.
3. Intramuscular EDTA.
4. Oral Succimer.
Ans.2
204. Which endocrine disorder is associated with epiphyseal dysgenesis?
1. Hypothyrodism.
2. Cushings syndrome.
3. Addison's disease.
4. Hypoparathyroidism.
Ans. 1
205. An albino girls gets married to a normal boy. What are the chances of their having an affected child and what are the chances of their children being carriers?
1. None affected, all carriers.
2. All normal.
3. 50% carriers.
4. 50% affected. 50% carriers.
Ans. 1
206. A 63-year-old man presented with massive splenomegaly, lymphadenopathy and a total leucocyt count of 17000 per mm3. The flowcytometery showed CD 19 positive, CD5 positive, DC 23 negative

monoclonal Bcells with bright kappa positivity comprising 80% of the peripheral blood lymphoid cells. The most likely diagnosis is:

- 1. Mantle cell lymphoma.
- 2. Splenic lymphoma with villous lymphocytes.
- 3. Follicular lymphoma.
- 4. Hairy cellleukemia.

Ans.1

207. Memory T cells can be identified by using the following marker:

- 1. CD45 RA.
- 2. CD45 RB.
- 3. CD45RC.
- 4. CD45RO.

Ans. 4

208. All of the following statements about NK cells are true. except:

- 1. They are derived from large granular cells.
- 2. They comprise about 5% of human peripheral lymphoid cells.
- 3. They are MHC restricted cytotoxic cells
- 4. They express lgG Fc receptors.

Ans. 3

209. Which of the following increases the susceptibility to coronary artery disease:

- 1. Type V hyperlipoproteinaemia.
- 2. Von will Brandt's disease.
- 3. Nephritic syndrome.
- 4. Systemic lupus erythematosus.

Ans.1

210. MHC class 3 Genes Encode;

- 1. Complement Component C3
- 2. Tumor necrosis factor.
- 3. Interleukin 2.
- 4. Beta 2 microglobulin.

Ans. 2 [Paniker 5th ed, page 120 says that only C3 convertase is derived from HLA class III, also derived is TNF. BUT ROBBINs 5th ed page 175 figure 6-4 clearly tells on 6th chromosome TNF is derived from cytokines gene, and all complement from MHC genes.]

- 211. The HLA class 3 rejection genes are important elements in :
- 1. Transplant rejection phenomenon.
- 2. Governing susceptibility of autoimmune diseases.
- 3. Immune surveillance.

ll India MD MS pre pg exam answers explanations ans solved
4. Antigen presentaion and elimination.
Ans 2
212. Gluten sensitve enteropthy is most strongly associated with:
1. HLA-DQ2
2. HLA-DQ4
3. HLA-DQ3
4. Blood group 'B'

- 213. Most sensitve and specific test of diagnosis of iron efficiency is :
- 1. Serum iron levels.
- 2. Serum ferrition levels.
- 3. Serum transferring receptor population:
- 4. Transferrin saturation.

Ans. 2

- 214. All the statrment about lactoferrin are true, except:
- 1. It is present in secondary granules of neutrophil
- 2. It is present in exocrine secretios of body.
- 3. It has great affinity for iron.
- 4. It transports iron for erythropoiesis.

Ans.4

- 215. All of the following are poor prognostic factors for acute myeloid leukemias, except:
- 1. Age more than 60 years.
- 2. Leucocyte count more than 1,000,000/ul.
- 3. Secondary leukenias.
- 4. presence of t (8:21)

Ans.4

- 216. Leukoelrythroblastic picture may be seen in all of the following except:
- 1. Myelofibrois.
- 2. Metastatic careinoma.
- 3. Gaucher's disease.
- 4. Thalassemia.

- 217. Vortex vein invasion is commonly seen in:
- 1. Retinoblastoma.
- 2. Malignant melanoma.

- 3. Optic nerve gliomas.
- 4. Medullo-epitheliomas.

Ans. 2 (or 1?)

[Web Ref Link for Malignant Melanoma

For Choice 1 See SK Basak pg 237.

It occurs in both but most commonly?]

218. Hereditary retinoblastomas develop the following choromosomal deletion:

- 1. 13q 14
- 2. 13p14
- 3. 14p13
- 4. 14q13

Ans.1

219. All of the following are useful intravenous therapy for hypertensicve emergencies except:

- 1. Fenoldopam.
- 2. Urapidil
- 3. Enalpril
- 4. Nifedipine.

Ans. 4

220. Porphobilinogen in urine produces pink color with:

- 1. Fouchet's reagent.
- 2. Benedict's reagent.
- 3. Sodium nitropruside.
- 4. Ehrlich's aldehyde reagent.

Ans. 4 Dr Bruno [This is also known as Watson-Schwartz reaction. It employs the use of Ehrlich's Reagent, paradimethylaminobenzaldehyde. The mixture of urine and reagent produce a color which, if extracts into chloroform, confirms the presence of urobilinogen.

Interpretations of this test are

- i. If positive in Varigate Porphyria Acute attack as Watson-Schwartz reaction is negative in quiescent VP.
- ii If positive in Acute intermittant porphyria Acute attack not confirmed as this test is also positive in remission phase. Absolute confirmation of the presence of an acute attack can only be gained by performing accurate ALA and PBG quantitation in the laboratory and comparing them with previous values for the same patient. Therefore it is suggested that any patient known to have porphyria and who shows a positive Watson-Schwartz reaction, and has compatible clinical features, must be considered to be suffering from the acute attack.

Web Reference: 1) http://web.uct.ac.za~~/porphyria notes/acute attack management.htm

2) VH : Virtual Hospital Site Link Last Paragraph.]

221. Cardiac output measured by thermodilution technique is unreliable in all of the following situations except:

- 1. Ventricular septal defect.
- 2. Tricuspid regurgitation.
- 3. Low cardiac output
- 4. Pumonary regugitation

- 222. Exercise testing is absolutely contraindicated in which one week following:
- 1.One week following myocardial infarction
- 2. Unstable angina.
- 3. Aortic stenosis
- 4. peripheral vascular dicase.

Ans. 3 CMDT 2003 pg 338 Mentions that Aortic stenosis is a contraindication. It also says that patients with pain at rest / pain on minimal excercise should not be tested. But Davidson, Harrison mention that Patients with unstable angina / MI more than 5 days are candidites for stress testing. [With some inputs from Bruno] A I P P G . C O M

- 223. Osteomatacia is associated with:
- 1. Decrease in osteoid volume.
- 2. Derease in osteoid surface.
- 3. increase in osteoid maturiaton time
- 4. Increase in mineral apposition rate.

Ans.3

- 224. A nineteen year old female with short stature wide spread nipples and primary amenorrhoea most likely has a karyotype of :
- 1. 47, XX +18
- 2. 46,XXY
- 3. 47,XXY
- 4. 45X.

Ans. 4

- 225. Which of the following procedures are wsed as routine technique for karyotyping using light microscopy?
- 1. C- banding
- 2. G- banding
- 3. Q- banding
- 4. B-rd V- staning

Ans.2

226 A 23- year old woman has experience episod of myalgias, pleural effusion, peicarditis and arthralgias without joint deformity over course of several years.

The best laboratory screening test to diagnose her disease would be:

- 1. CD4 Lymphocyte count.
- 2. Erythrocyte sedimentation rate.
- 3. Antinuclear antibody.
- 4. Assay for thyroid hormones.

- 227. A5-year old boy is detected to be HBs A g positive in two separte occasions during a screening program for hepatitis B He is otherwise asymptomatic. Child was given 3 doses of recombinant hepatitis B vaccine at the age of one year. His mother was treated for chronic hepatitis B infection around the same time The next relevant step for further investigating the child ould be to:
- 1. Obtain Hbe antibodies.
- 2. obtain anti HBs levels.
- 3. Repeat HBs Ag
- 4. Repeat antother cours of hepatitis B vaccine.
- Ans. 1 [we now would like to know whether the child is chronically affected/ Carrier]
- 228. Which of the following hepatitis viruses have significant perinatal transmission:
- 1. Hepatitis E virus.
- 2. Hepatitis C virus.
- 3. Hepatitis B virus.
- 4. Hepatitis A virus.

Ans. 3

- 229. The diffusion capacity of lung (DL CO) is decreased in all of the following conditions except:
- 1. Interstitial lung disease.
- 2. Goodpastur's syndrome.
- 3. Emphysema.
- 4. primary pulmonary hypertension.

Ans.2

- 230.Osler;s nodes are typically seen in which one of the follwing:
- 1. chronic candida endocarditis.
- 2. Acute staphylococcal endocarditis
- 3. pseuduomonas endocarditis.
- 4. Libman sack's endocarditis.

- 231. Thiamine deficiency is known to occur in all of the following except:
- 1. Food faddist.
- 2. Homocstinemia
- 3. Chronic alcoholic.
- 4. chronic heart failure patient on diuretics.

- 232 . During cardiopulmonary resusitaton intravenous calcium glouconate is indicated under all for the follwing circumstances except:
- 1. After I min. of arrest routinely.
- 2. Hypocalcemia
- 3. Calcium channel blocker toxicity
- 4. Electromechanical dissociaton.

Ans.1

- 233. Radiaton exposure during infancy has been linked to which one of the following carcinoma:
- 1. Breast.
- 2. Melanoma.
- 3. Thyroid.
- 4. Lung.

Ans.3

- 234. The induction agent of choice in day care anaesthesia is:
- 1. Sevoflurane.
- 2. Ketamine.
- 3. propofol.
- 4. Methohexitone.

Ans.3

- 235. Bostentan is a:
- 1. Serotonin uptake injibitor.
- 2. Endothelin receptor antagonist.
- 3. Leukotriene modifier.
- 4. Calciuim sensitizer.

Ans. 2 [Generic name: Bosentan

Manufacturer: Actelion

Drug Class: Dual endothelin receptor antagonist

Indications: Treatment of pulmonary arterial hypertension

taken from http://www.pharmacist.com/new_drug/tracleer.cfm] [Dr Bruno]

- 236. Recurrent ischemic events following thrombolysis has been patho-physiologically linked to which of the following factors :
- 1. Antivodies to thrombolytic agents
- 2. fibrinopeptide A
- 3. Lipoprotein (a) [LP(a)]
- 4. Triglycerides.

237 The middle cardiac vein is locted at the	
 Anterior interventricular sulcus. Posterior interventricular sulcus. Posterior AV groove. Anterior AV groove 	
Ans. 2	
238. Induction agent that may cause adrenal cortex suppeession is:	
 Ketamine Etomidate. propofol. Thiopentone 	
Ans.2	
239 Which of the following statements is true about the autonomic nerves system	
 The sympathetic outflow the CNS is through both the cranial nerves and the sympathetic chain The parasympathetic outflow from the CNS is through cranial nerves only The superior hypogastric plexus is located at the anterior aspect of the aortic befrucation and fifth lumbar vertebra. The superir hypogastric plexus contains sympathetic fibers only. 	
Ans.3	
240. Which of the following is pan - T laymphocyte marier?	
1. CD 2. 2. CD 3. 3. CD 19. 4. CD 25.	
Ans.1	
241. Study this formula carefully:	
True positives	
X100	
True positives +False negatives	
This denotes:	
 Sensitivity. Specificity. Positive Predctive value. Negative Predictive value. 	
Ans. 1	

242 A oisteriorly perforating ulcer in the pyloric antrum of the stomach is most likely to produce initial localized peritonitis or abscess formation the following :

- 1. Omental bursa [lesser sac].
- 2. Greater sac.
- 3. Right subphrenic space.
- 4. Hepatorenal space [pouch of Morison].

Ans 1

243 The "P" value of a randomised controlled trial comparing operation A [new procedure] & operation B [Gold standard] is 0.04. From this, we conclude that:

- 1. Type II error is small & we can accept the findings of the study.
- 2. The probability of false negative conclusion that operation A is better than operation B, when in truth it is not, is 4%.
- 3. The power of study to detect a difference between operation A&B is 96%.
- 4. the probability of a false positive conclusion that operation 'a is better that operation B, when in truth it is not, is 4%.

Ans. 4 [Question taken verbatim from sabiston surgery pretest, chapter 2 q no 22]

- 244. Which of the following statements is true for excitat0ry postsynaptic potentials [EPSP];
- 1. Are self propagating.
- 2. Show all or none response.
- 3. Are proportional to the amount of transmitter released by the presynaptic neuron.
- 4. Are inhibitory at presynaptic terminal.

Ans.3

- 245. Synaptic conduction is mostly orthodromic because:
- 1 Dendrities cannot be depolarized.
- 2. Once repolarized, an area cannot be depolarized,
- 3. The strength of antidromic impulse is less esynatic ter minal.
- 4. Chemical mediator is located only in the presynatic terminal.

Ans.4

- 246. Following are the reatures of corticospinal involvement except;
- 1. Cog-wheel rigidity.
- 2. Spasicity.
- 3. Planter extensor response.
- 4. Exaggerated deep tenedon reflexes.

- 247. A 55- year -old woman has recurrent urinary retention after a hysterectomy done for huge fibroid. The most likely cause is:
- 1. Atrophic and stenotic urethra.

- 2. Lumbar disc prolapse.
- 3. Injury to the bladder neck.
- 4. Injury to the hypogastric plexi.

Ans.?

248. The cell junctions allowing exchange of cytoplasmic molecules between the two cells are called:

- 1. Gap junctions.
- 2. Tight junctions.
- 3. Anchoring junctions.
- 4. Focal junctions.

Ans.1

249. The collagen triple helix structure is not found in :

- 1. Cytoplasm.
- 2. Golgi apparatus.
- 3. Lumen of endoplasmic reticulum.
- 4. Intracellular vesicles.

Ans 1

250. Restriction fragment length polymophism is used for:

- 1. Analysis of chromosome structure.
- 2. DNA estimation.
- 3. Synthesis of nucleic acid.
- 4. Detecting proteins in a cell.

Ans 1

- 251. Positive feedback action of estrogen for inducing lulteinizing hormone surge is associated with one of the follwing steroid hormone ratios in peripheral circulation:
- 1. High estrogen: low progesterone.
- 2. Low estrogen: high progesterone.
- 3. Low estrogen: low progesterone.
- 4. High estrogen: high progesterone.

Ans.1

252. All of the following are impulse control disorders except;

- 1. Pyromania.
- 2. Trichotillomania.
- 3. Kleptomania.
- 4. Capgras' sydrome.

Ans.4

253. A 20- year-old man has presented with increased alcohol consumption and sexual indulgence,

irritability, lack of sleep, and not feeling fatigued even on prolonged periods of activity. Activity. All these changes have beenpresent for 3 weeks. The most likely diagnosis is:

- 1. Alcohol dependence.
- 2. Schizophrenia.
- 3. Mania.
- 4. Impulsive control disorder.

Ans.3

254. An alcoholic is brought to the Emergency OPD with the complaint of irrelevant talking. He had stopped using alcohol three days back. On examination, he is found to be disoriented to time, place and person. He also has visual illusions and hallucinations. 'There is no history of head injury. The most likely diagnosis is:

- 1. Dementia praecox.
- 2. Delirium tremens.
- 3. Schizophrenia.
- 4. Korsakoff's psychosis.

Ans.2

255. A 41 year lod married female presented with headacje for the last six month . she had several consultations. All her investigatons were found to be within normal limits. She still insists that threr is something wrong in her head and seeks another consultation. The most likel diagnosis is :

- 1. Phobia.
- 2. Psychogenic headache.
- 3. Hypochondriasis Depression.
- 4. Depression

Ans.3

AIPPG ALL INDIA MD MS ENTRANCE PRE PG ANSWERS / SOLUTIONS 2003© AIPPG.com

256. Behaviour therapy to change maladaptive behaviors using reponse as reinforcer uses the principles of :

- 1. Classical conditioning
- 2. Moneling.
- 3. Social learning.
- 4. Operant conditioning.

Ans.4

257. A 15 year old boy feels that the dirt has hung onto him whenever he passes through the dirty street. This repetitive thought causes much distress and anxiety. He knows that there is actually no such thing after he has cleaned once but he is not satisfied and is compelled to think so. This has led to social withdrawal. He spends much of his time thinking about the dirt and contamination. This has affected his studies also. The most likely diagnosis is:

- 1. Obsessive compulsive disorder.
- 2. Conduct disorder.

- 3. Agoraphobia.
- 4. Adjustment disorder.

258. A 50 year old man has presented with pain in back, lack of interest in recreational activities. Low mood, lethargy, decreased sleep and appetite for two months. There was no history suggestive of delusions or hallucination. He did not suffer from any chronic medical illness. There was no family history of psychiatric illness. Routine investigations including hacmogram, renal function tests, liver function tests, electrocardiogram did not reveal any abnormality. This patient sould be treated with:

- 1.Haloparidol.
- 2. Sertraline.
- 3. Alprazolarn.
- 4. Olanzapine.

Ans.2

259. Fraying and cupping of metaphyses of long bones in an child does not occur in:

- 1. Rickets.
- 2. Lead poisoning.
- 3. Metaphyseal dysplasia.
- 4. Hypophosphatasia.

Ans.2 [Ref Stephen Chapman & Richard Nakielny Radiology Diffrential Diagnosis Page 52,3rd ed. In Lead poisoning a dense metaphyseal band is seen]

260. A classical expansive lytic lesion in the transverse process of a vertebra is seen in:

- 1. Osteosarcoma.
- 2. Aneurysmal bone cyst.
- 3. Osteoblastoma.
- 4. Metastasis.

Ans. 2 [EXPANSILE lytic lesion sen in this Ref : Das Textbook of surgery]

261. CT scan of a patient with history of head injury shows a biconvex hyperdense lesion displacing the grey-white matter interface. The most likely diagnosis is:

- 1. Subdural hematoma.
- 2. Diffuse axonal injury.
- 3. Extradural hematoma.
- 4. Hemorrhagic contusion.

Ans.4 [Since grey white matter interface is disturbed that is inside barin tissue, also infarts are pale, hemorrhages are brighter on CT within 2 weeks of injury]

- 262. Which of the following is the best choice to evaluate radiologically a posterior fossa tumor?
- 1. CT scan.

- 2. MRI.
- 3. Angiography
- 4. Myelography.

263. Most suitable radioisotope of *iodine* for treating hyperthyroidism is:

- 1. I 123
- 2. I 125
- 3. I *131*
- 4. I 132

Ans.3

264. In the presence of vasopressin the greatest fraction of filtered water is re-absorbed which part of the nephron:

- 1. Proximal tubule.
- 2. Distal tubule.
- 3. Loop of Henle.
- 4. Collecting duct.

Ans.1 [Do not get distracted by "in presence of vasopressin" as greatest fraction is always absorbed from PT; Vasopressin acts on remaining fraction of water after absorbtion from PT]

265. A one-year-old child having leucocoria was detected to be having a unilateral, large retinoblastoma filling half the globe. Current therapy would involve:

- 1. Enucleation.
- 2. Chemotherapy followed by local dyes.
- 3. Direct Laser ablation using photo dynamic cryotherapy.
- 4. Scleral radiotherapy followed by chemotherapy.

Ans.1

266. A child has got a congenital catract involving the visual axis which was detected by the parents right at birth. This child should be operated.

- 1. Immediately.
- 2. At 2 months of age.
- 3. At 1 year of age when the globe becomes normal sized.
- 4. After 4 year when entire ocular and orbital growth become normal.

Ans.?4

267. A lady wants LASIK surgery for her daughter. She asks for your opinion. All the following things are suitable for performing LASIK except:

- 1. Myopia of 4 Diopters.
- 2. Age of 15 years.
- 3. Stable refraction for 1 year.
- 4. Corneal thickness of 600 microns.

268. Fasanella Servat operation is specififcally indicated in:

- 1 Congenital ptosis.
- 2. Steroid induced ptosis.
- 3. Myasthenia gravis.
- 4. Horner's syndrome.

Ans. 1

269. The operation of plication of inferior lid retractors is indicated in:

- 1. Senile ectropion.
- 2. Senile entropion.
- 3. Cicatricial entropion.
- 4. Paralytic entropion.

Ans. 2

270. Which of the following lasers is used for treatment of bening prostatic hyperplasia as well as urinary calculi?

- 1. CO2 laser.
- 2. Excimer laser.
- 3. Ho: YAG laser.
- 4. Nd: YAG laser.

Ans. 3 Bailey Page 1247, This is Holmium YAG laser. There has been considerable interest in this device, as it seems to combine the cutting properties of the carbon dioxide laser with the coagulation properties of the neodymium: YAG laser, making it particularly appealing for many surgical applications. Recently being used as a substitute for ESWL (lithotripsy).

Prostate: Holmium Laser Resection of the Prostate (HoLRP) for BPH- Using HOLRP, the prostate can be accurately resected down to the capsule with minimal bleeding, little fluid absorption or secondary haemorrhage. Journal of Endourology, Vol. 13 Supplement 1, A98, Sep 1999

- 271. A 65-year-old male smoker presents with gross total painless hematuria. The most likely diagnosis is:
- 1. Carcinoma urinary bladder.
- 2. Benign prostatic hyperplasia.
- 3. Carcinoma prostate.
- 4. Cystolithiasis.

Ans.1

272. A 10-mm calculus in the right lower ureter associated with proximal hydrouretero-nephrosis is best treated with:

- 1. Extracorporeal shockwave lithotripsy.
- 2. Antegrade percutaneous access.
- 3. Open ureterolithotomy.

4. Ureteroscopic retrieval.

Ans.3 [Ref Das Text book of surgery]

- 273. Semen analysis of a young man who presented with primay infertility revealed low volume, fructose negative ejaculate with azoospermia. Which of the following is the most useful imaging modality to evaluate the cause of his infertility?
- 1. Colour duplex ultrasonography of the scrotum.
- 2. Transrectal ultrasonography.
- 3. Retrograde urethrography.
- 4. Spermatic venography.
- Ans.2 [For fructose negetive azoospermia causes may be Ejaculatory duct obstruction, Atresia of vas / seminal vesicle. And investigations for Obstructive pathology in seminal pathology are Transrectal USG / pelvic CT with Vasography. Choices 1,4 will be fructose +ve]
- 274. An eight-year-old boy presents with back pain and mild fever. His plain X-ray of the dorso-lumbar vertrbra with preserved disc spaces. There was no associated soft tissue shadow. The most likely diagnoisi is:
- 1. Ewing's sarcoma.
- 2. Tuberculosis.
- 3. Histiocytosis.
- 4. Metastasis.
- Ans. 4 [Maheshewari Orthopaedics textbook says that in TB spine disc spaces are narrowed which is to be compaerd with normal disc space in metastasis]
- 275. Cardiac or central nervous system toxicity may result when standard lidocaine doses are administered to patients with circulatory failure. This may be due to the following reason:
- 1. Lidocaine concentration are initially higher in relatively well perfused tisseues such as brain and heart.
- 2. Histamine receptors in brain and heart gets suddenly activated in circulatory failure.
- 3. There is a sudden out-burst of release of adreneline, noradreneline and dopamine in brain and heart.
- 4. Lidocaine is converted into a toxic metabolite due to its longer stay in liver.

Ans.1

- 276. A post-operative cardiac surgical patient developed sudden hypotension, raised central venous pressure, pulses paradoxus at the 4th post operative hour. The most probable diagnosis is .
- 1.Excessive mediastinal bleeding.
- 2. Ventricular dysfunction.
- 3. Congestive cardiac failure.
- 4. Cardiac tamponade.

Ans.4

277. A 70 year old patient with benign prostatic hyperplasia underwent transurethral resection of prostate under spinal anaesthersia. One hour later, he developed vomiting and altered sensorium. The

most probable sause is:

- 1. Over dosage of spinal anaesthetic agent.
- 2. Rupture of bladder.
- 3. Hyperkalemia.
- 4. Water intoxication

Ans. 4

- 278. Kinebock's disease is due to avascular necrosis of:
- 1. Femoral neck.
- 2. Medial cuneiform bone.
- 3. Lunate bone.
- 4. Scaphoid bone.

Ans. 3

- 279. A 50-year old male. Working as a hotel cook, has four dependent family members. He has been diagnosed with an early stage squamous cell cancer of anal canal. He has more than 60% chances of cure. The best treatment option is:
- 1. Abdomino-perineal resection.
- 2. Combined surgery and radiotherapy.
- 3. Combined chemotherapy and radiotherapy.
- 4. Chemotherapy alone.

Ans. 3

- 280. Which one of the following radio-isotopes is commonly used as a source for external beam radiotherapy in the treatment of cancer patients:
- 1. Strontium-89.
- 2. Radium-226.
- 3. Cobalt-59.
- 4. Cobalt-60.

Ans.4

- 281. All of the following statements are correct about potassium balance, except:
- 1. Most of potassium is intracellular.
- 2. Three quarter of the total body potassium is found in skeletal muscle.
- 3. Intracellular potassium is released into extra-cellular space in response to severe injury.
- 4. Acidosis leads to movement of potassium from extracellular to intracellular fluid compartment.

- 282. Hypocalcemia is characterized by all of the following features except:
- 1. Numbness and tingling of circumoral region.
- 2. Hyperactive tendon reflexes.
- 3. Shortening of Q-T interval in ECG.

4. Carpopedal spasm.

Ans.3

283. The best time for surgery of hypospadias is:

- 1. 1-4 months of age.
- 2. 6-10 months of age.
- 3. 12-18 months of age.
- 4. 2-4 years of age.

Ans. ?4[S Das surgery says 5-7 yrs]

284. Which of the following is not true about Berger's disease?

- 1. The pathologic changes are proliferative and usually confined to measangial cells:
- 2. Hematuria may be gross or microscopic.
- 3. On immunofluorescence deposits contain both IgA and IgG.
- 4. Absence of associated protyeinuria is pathognomonic.

Ans. 4

285. The organism most commonly causing genital filariasis in most parts of Bihar and Eastern U.P. is:

- 1. Wuchereria bancrofti.
- 2. Brugia malayi.
- 3. Onchocerca volvulus.
- 4. Dirofilaria.

Ans.1

286. Which one of the following statements is false with regard in Xanthogranulomatous pyelonephritis in children.

- 1. Often affects those younger than 8 years of age.
- 2. It affects the kidney focally more frequently than diffusely.
- 3. Boys are affected more frequently.
- 4. Clinical presentation in children is same as in adults.\

Ans.?

287. The Hunterian Ligature operation is performed for:

- 1. Varicose veins.
- 2. Arteriovenous fistulae.
- 3. Aneurysm.
- 4. Acute ischemiz.

Ans.3

288. Pseudoclaudication is due to the compression of:

- 1. Femoral artery.
- 2. Femoral nerve.
- 3. Cauda Equina.
- 4. Popliteal artery.

289. Sympathectomy is indicated in all the following conditions except:

- 1. Ischaemic ulcers.
- 2. Intermittent claudication.
- 3. Anhidrosis.
- 4. Acrocyanosis.

Ans. 3

290. Which one of the following statements is false with regard to pyaria in children?

- 1. Presence of more than 5 WBC/hpf (high power field) for girls and more than 3 WBC/hpf for boys.
- 2. Infection can occur without pyuria.
- 3. Pyuria may be present without Urinary tract infection.
- 4. Isolated pyuria is neither confirmatory nor diagnostic for Urinary tract infection.

Ans.2

291. Which one of the folloing is the most common cause of abdominal mass in neonates?

- 1. Neuroblastomas.
- 2. Wilms' tumour.
- 3. Distended bladder.
- 4. Multicystic dysplastic kidneys.

Ans. 4 [In neonate Abdominal mass is due to renal causes 55% of cases: Hydronephrosis in 25 % and Multicystic kidneys in 15 % of (TOTAL) cases. Non renal retroperitoneal causes including Neuroblastoma, adrenal hemorrhage, and teratoma account together for 10 % of cases. GIT & Genital causes in 15 % each] [IN CHILDREN: Neuroblastoma most common mass then Wilms tumour and hydronephrosis] Ref Stephen Chapman & Richard Nakielny Radiology Diffrential Diagnosis page 200/1 3rd ed, Ghai page 362] [Dr Bhuvnesh Kansara]

292. All of the following are risk factors for deep vein thrombosis (DVT) except:

- 1. Duration of Surgery more than thirty minutes.
- 2. Obesity.
- 3. Age less than forty years.
- 4. Use of the oestrogen-projecterone contraceptive pills.

Ans. 3?

293. A labourer involved with repair-work of sewers was admitted with fever, jaundice and renal failure. The most appropriate test to diagnose the infection in this patient is:

- 1. Weil Felix test.
- 2. Paul Bunnel test.

- 3. Microscopic agglutination test.
- 4. Micro immunofluorescence test.

294. A chest physician performs bronchoscopy in the procedure room of the out patient department. To make the instrument safe for use in the next patient waiting outside. The most appropriate method to disinfect the endoscope is by:

- 1. 70% alcohol for 5 min.
- 2. 2% gluteraldelyde for 20 min.
- 3. 2% formaldehyde for 10 min.
- 4. 1% sodium hypochlorite for 15 min.

Ans.2

295. Which of the following statements is true about rabies virun:

- 1. It is a double stranded RNA virus.
- 2. Contains a DNA dependant RNA polymerase.
- 3. RNA has a negative polarity.
- 4. Affects motor neurons

Ans. 3 [Harrison: Rabies affects sensory nerve endings pg 1149 15th]

296. Which of the following statements is true about endemic typhus.

- 1. Is caused by R. rickettsii.
- 2. Is transmitted by the bite of fleas.
- 3. Has no mammalian reservoir.
- 4. Can be cultured in chemical defined culture medium.

Ans. 2

297. A 45 year old female is having bilatertal ovarian mass, ascites and omental caking on CT scan, There is high possibility that patient is having .

- 1. Benign ovarian tumor.
- 2. Malignant epithelial ovarian tumor.
- 3. Dysgerminoma of ovary.
- 4. Lymphoma of ovary.

Ans. 2

298. The commonest cause of an obliterative stricture of the membranous urethra is:

- 1. Fall-astride injury.
- 2. Road-traffic accident with fracture pelvis and rupture urethra.
- 3. Prolonged catheterization
- 4. Gonococcal infection.

Ans.2 [Bailey 1359]

299. Which of the following is an absolute indication for surgery in cases of benign prostatic hyperplasia:

- 1. Bilateral hydroureteronephrosis.
- 2. Nocturnal frequency.
- 3. Recurrent urinary tract infection.
- 4. Voiding bladder pressures> 50 cm of water.

Ans.1

300. A 27 year old man presents with a left testicular tumor with a 10 cm retroperitoneal lymph node mass. The treatment of choice is

- 1. Radiotherapy.
- 2. Immunotherapy with interferon and interleukins.
- 3. Left high inguinal orchiectomy plus chemotherapy.
- 4. Chemotherapy alone.

Ans. 3

We acknowledge contributions recieved by us Dr Rohit Mathur [Rank 86 in AIIMS], Dr Aziz Sheikh, Dr Mohd. Hassan, Dr Bruno Mascarenhas, Dr.Ranita Sinha, Dr Ajay Kumar.m.v, Dr srikumar v, Dr J K Thomas, Dr Sweetie Sharma, Dr.Rajiv, Dr Rajendran Dr Bhuwnesh Kansara, Dr Ashok L & Dr Anand L, Dr Sweetie Sharma, Dr Aseem Khurana, Dr Sujit and many more people. These solutions will be regularly updated to include more answers and explanations.

Contribute to aippg.com by using this form (a new window will open-click here)

Visit OUR PG message Board

Visit our Question Forum to discuss questions of AIPPG 03 or other qns

Visit our PLAB forum

ALL INDIA SECTION

Unified PG Q & A Download

ANSWERS AND EXPLANATIONS © 2002-3 AIPPG.com ALL RIGHTS RESERVED WORLDWIDE

DISCLAIMER: THESE QUESTIONS WERE RELEASED BY AIIMS AUTHORITIES, WE BELIEVE THAT REPRODUCING THEM DOES NOT AMOUNT TO ANY COPYRIGHT / LEGAL VIOLATION. IN CASE THIS IS NOT TRUE MAIL AT copyright@aippg.com AND WE WILL IMMEDIATELY REMOVE THE PAPER FROM THIS SITE. THIS PAPER IS POSTED HERE AND SOLVED FOR THE BENEFIT OF PRE PG ASPIRANTS ONLY.

PLEASE ALSO READ OUR DISCLAIMER / TERMS. OF USE BEFORE CONTINUING.

ALL INDIA 2003 PG ENTRANCE EXAMINATION JANUARY 2003 pre pg exam ANSWERS/ EXPLANATIONS

ANSWERS of all india 2003 january pg entrance examination will be released here soon after all india. CONTRIBUTE ANSWERS to all india paper by this form

We will endeavour to release the answers soon after the exam, provided aims authorities release the paper. IN case aims people do not release the paper we will compile the question paper as always.

In the meantime visit other sections of site

Home AIIMS Exams All India Pre PG UNIFIED PG

DOWNLOAD Other Entrances Foreign Exam (PLAB) PG MESSAGE BOARD

Question Forum

Stuff for med-Student

Contribute to AIPPG Official Links

Disclaimer

©2003 AIPPG.com ALL RIGHTS RESERVED WORLDWIDE

AIPPG

UPDATED DEC 2002

In addition to Heirloom Quality Custom Made Furniture, we also feature Standard Furniture Items (both finished & unfinished) which are available for bulk purchase now.

Outdoor Wooden furniture:

Sofa Set: Sofa Sets, Shahi Divan, Setti, Corner Sofa Sets, Antique Sofa Sets In Polish & Deco Paint.

Dinning Table Set: Oval, Round, Rectangular, Hexagonal, Square, With Glass & Hardtop In Polish & Deco Paint.

Bed With Box: Fine Carving, Brass Inlay, Carving & Cushion Work In Polish & Deco Paint.

Chair: Garden Chair, Swimming Chair, And Easy Chair, Tripod Chair, And Dinning Chair, Bar Chair, Rocking Chair.

Tables: Center Table, Telephone Table, Dressing Table, File Table, Nest Table, Writing Table, Office Table, Computer Table, Crockery Table, Antique Chest Table, Folding Table.

Drawers: Shoe Racks, Telephone Stand With Drawer, Chest With Drawer, Magazine Stand, T.V. Stand.

Other Items: Planter, Table Lamp, Towel Stand, Coat Hanger, Umbrella Stand, Folding Stools, Large Mirror Frames, Elmira's, Corners, Consoles, Side Boards.

Wood and Iron Handicraft:

Iron Handicraft:

Chimneys, Brackets, Bird House, Tray Sets, Boxes, Candle Stand, Photo Frame, Lanterns, Beds, Sofas, Chairs, Table, Table Lamps Etc. Iron Furniture

Wooden Handicraft:

Boxes, Candle Stand, Photo Frame, Book Stand, Magazine Stand, Bracket, Temple, Pots, Table Top Accessories, Paper Cuttere, Pen Jars, Ash Trays, Dry Fruit Tray, Rahels, Coat Hangers, Bangle Stand, Table Lamp, Folding Stool, Folding Table, Octangle Table, Jharokhas, Wine Box, Cosmetic Box, Jewelry Box, Incense Burner Strips & Plates, Incense Burner Boxes, Corners, Animal Statue, Chess, Massagers, Toys & Games, Cutlery Items, File Rack, Letter Racks, Jars, Coasters, Doors Etc. wood furniture

Quality...simply unmatched

Quality is the governing force at our production unit. We have the capacity as well as commitment to produce only the best quality handcrafted items and furniture. The company has been receiving repeated orders regularly from its clients, which speaks about our reliability.

Iron chairs

Infrastructure

We have a well-equipped production unit where we allow our skilled craftsmen to work at their own pace. It enables them to constantly create innovative designs both in handicrafts and furniture. Moreover, we keep the production unit updated with the latest tools and equipment.indian furniture

Our Range Includes Armoire T.V. cabinets, Old door T.V. Cabinet, sideboard bed side cabinet chairs, dining set, tables, wine rack, drawers, side tables, telephone stands, doors, bed, Photo frames, easy chairs, temples, to name a few

wooden furniture Iron Furniture

Indian handicrafts wooden Computer table

return to AIPPG© medical site

ttp://www.aippg.net">AIPPG© medical site

AIPPG

Disclaimer and terms of use for www.aippg.com network including www.aippg.net

(visit our forums at www.aippg.net)

- 1) This site and all the material in it are provided 'as is' without any guarantees express or implied of any kind. We do not guarantee the authenticity, accuracy of questions provided on our site. Viewers are encouraged to consult standard textbooks regarding these.
- 2) The viewer must assume the entire risk of using this site. In no case shall aippg be responsible for any incidental, consequential damages or loss, including ,without limitation, lost profits or the inablity to use equipment or to access data. Whether such damage occurs due to computer crashes, virus attacks, worm infestations, negligience or any other legal theory. This website is not your physician, and is **not intended to be consumer health advice**. It is for health professionals to share information that they already know and have confirmed from other sources. Because of the various hardware and software environments into which this site may be used, no warranty of fitness for a particular purpose is offered. This is true even if AIPPG has been advised of the possiblity of such damages. Users posting at forums are NOT supposed to post illegal / copyrighted material or link to such material. If any user does so, knowingly or not he / she would be solely liable for all that action. If you feel that you have posted anything in violation to these conditions, please email aippg@aippg.com immediately
- 3)Questions on this site are obtained from memory of students who have appeared for the said exams...complete accuracy is not possible nor claimed...! (however some Q papers recently released are reproduced as such. AIPPG.com does not accept any responsibility for ant inadvertent errors inspite of our efforts.) The viewer uses this material at his/her own risk.
- 4)AIPPG.com .com does not endorse or accept any responsibility for the content of any other websites accessed through our site.
- 5) The information provided here is for the purpose of general reference only, it is not intended nor implied to be a substitute for official sites / bodies. AIPPG will not be reponsible for any damage due to any of this information. We try our best to UPDATE this information but we will not be liable for any wrong / out of date information.
- 6) The Book recommendations are of helpful and suggestive nature only. In no way shall we be responsible for any damages / loss of any kind occurring through the use of these book/ other recommendations. Any questions relating to the order, the books or copyright should be directly sent to the publisher or author. AIPPG.com has no affiliation implied or expressed with the books.
- 7)The viewer will refrain from posting useless and/or obscene messages on the message board. Questions Forum is meant only for questions and answers discussion. Viewers are not supposed to post any other messages there. The messages on the forums are of viewers only and aippg does not endorse or accept them.
- 8) Material Submitted by Users: Certain elements of The Site will contain material submitted by users. AIPPG accepts no responsibility for the content, accuracy, conformity to applicable laws of such material. We believe that all material on our site(submitted by users) is not copyrighted, mail to aippg@aippg.com for any suspected violations, we will take immediate corrective measures. People submitting material should submit only material which is not copyrighted. All material submitted to aippg [©AIPPG.com]will become non exclusive property of aippg.com and aippg.com is free to use such any material in any way aippg desires including selling such material for profit. Please do not submit any material if you do not agree to these conditions.
- 9) ALL trademarks acknowledged. USMLE© is the trademark of NBME (www.usmle.org , www.nbme.org).
- 10)About Sponsorship: Any sponsors of aippg.com are not involved in content creation / modification. Wooden furniture .net is a sponsor.
- 11) Copyright Policy: We do NOT permit linking of any part aippg.com network (including aippg.net) in a frames page. Linking to any page is acceptable as long as AIPPG.com name is properly acknowledged as the

creator. Any violations will be prosecuted to the fullest extent possible under law. No part of aippg.com may be reproduced in any form without written consent. Storing/ Printing pages single copy for personal use is however acceptable.

- 12) It is assumed that you agree to these conditions when you access this site.
- 13) Privacy policy. We may monitor your activity on aippg.com / Net network for quality purposes. We do not sell your email addresses / other information to any third party. You may however rarely recieve email / Mail from AIPPG.com as a result of your accessing the site.
- 14) Changes We reserve the right to add to or change/modify the terms of this Agreement. By using this site the user submits to have agreed to these terms and conditions.

AIPPG

PLAB section

IELTS FORUM

USMLE STEP 1 FORUM

AIPPG PLAB/ PG ENTRANCE MESSAGE BOARDS

Unified PLAB/ PG Papers Download

AIIMS ALL INDIA 2003 PG January 2003 ANWERS

www.aippg.com ©2001-3 updated June 2003

wooden furniture Wooden furniture



AIIMS November 2005 Solutions, **Explanations and Answers.** This List is under updation.

To contribute answers / explanations click here

Some answers are marked as doubtful / not answered. All contributions recieved will be fully acknowledged. Please check this page again for updates, which will also be announced in forums / site. Discuss these answers and other issues at our forums.

Last updated 1 December, 2005 10:40 PM IST (explanation to question 21 added)

- Q1. Which of the following signs is **not** suggestive of a cervical spinal cord injury?
- A) Flacidity.
- B) Increased rectal sphincter tone.
- C) Diaphragmatic breathing.
- D) Priapism.

Answer 3, As Diaphragmatic breathing is reduced significantly in cervical spinal cord injury.

In lesions of C1, C2 vital capacity is only 5-10% of normal, and cough is absent. If C3 to C6 are injured vital capacity is 20 % of normal and weak cough is present. Diaphragm is supplied by cervical spinal roots C3,4,5.

Clinical features of cervical spine injury

Features of **spinal** shock Features of Neurogenic Shock

Hypotension

Paradoxical bradycardia Flaccidity Flushed, dry, and warm Areflexia peripheral skin:

Loss of anal sphincter tone Vasodilation

Fecal incontinence

Priapism

Loss of bulbocavernosus

reflex

Autonomic dysfunction

Ileus

Urinary retention Poikilothermia

- Q2) With regard to Ketamine, all of the following are true except
- A) It is a direct myocardial depressant.
- B) Emergence phenomena are more likely if anticholinergic premedication is used.
- C) It may induce cardiac dysarrythmias in patients receiving tricyclic antidepressants.
- D) Has no effect on intracranial pressure

Answer 4, raises all iot, icranial, intra anta abdominal, (choice 1, 3 is also incorrect, but we prefer 4 also). Page number 78 Ajay Yadav.

- Q3) Placement of a double lumen tube for lung surgery is best confirmed by:
- a) EtCo2?
- b) Airway pressure measurement
- c) Clinically by auscultation
- d) Bronchoscopy?

Answer 4

Reference FRCA website (http://www.frca.co.uk/article.aspx?articleid=246) See summary below.

Tube position can be confirmed clinically by breath sounds heard on one side only but Fiberoptic bronchoscopy reveals the carina and the top edge of the blue bronchial cuff should be just visible in the intended main stem bronchus. When a right-sided tube is used, the fibrescope should be used to visualise the orifice of the right upper lobe bronchus.

Direct visualisation would obviously be a better choice than clinical sounds, and the question asks for BEST.. (Authors opinion)

But Ajay yaday 31, 46.

- 4. The most common cause of hypoxia during one lung ventilation is:
- a) Malposition of the double lumen tube.
- b) Increased shunt fraction
- c) Collapse of one lung
- d) Soiling of lung by secretions.

Answer 2?

- 5. A head injured patient, who opens eyes to painful stimulus, is confused and localizes to pain. What is his Glasgow coma Score?
- a) 7
- b) 9
- c) 11
- d) 13

Answer 3. Eye opening with pain 2, confused mentl status 4, localization of pain 5. Therefore 2+2+5=11

- 6. The outcome following resuscitation of a cardiac arrest is worsened if during resuscitation patient is given:
- a) Ringer's Lactate
- b) Colloids
- c) 5% Dextrose
- d) Whole blood transfusion

Answer 3,

5 % dextrose Ajay Yadav 188. (Glucose and calcium can be detrimental to injured neurons)

- 7. A 5 year old child is suffering from cyanotic heart disease. He is planned for corrective surgery. The induction agent of the choice would be:
- a) Thiopentone
- b) Ketamine
- c) Halothane
- d) Midazolam

Answer 2, Ajay Yaday 130. Ketamine is induction agent, relaxant of choice is pancrunium, reason we need system hypertension in cyanotic heart disease and same for pancruronium,

- 8. A 30-year-old woman with coarctation of aorta is admitted to the labour room for elective caesarean section. Which of the following is the anaesthesia technique of choice:
- a) Spinal anaesthesia
- b) Epidural anaesthesia
- c) General anaesthesia
- d) Local anaesthesia with nerve blocks.

- 9. Which of the following is not a cardiovascular monitoring technique:
- a) Transesophageal echocardiography

- b) Central venous pressure monitoring
- c) Pulmonary artery catheterization
- d) Capnography

Answer 4 Ajay Yadav page 46, Capnography is a respiratory monitoring technique.

- 10. A 6 month old child is suffering from patent ductus arteriosus (PDA) with congestive cardiac failure. Ligation of ductus arteriosus was decided for surgical management. The most appropriate inhalational anaesthetic agent of choice with minimal haemodynamic alteration for induction of anaesthesia is:
- a) Sevoflurane
- b) Isoflurane
- c) Enflurance
- d) Halothane

Answer1 / PDA is a left to right. So we need systemic hypotension and pulmonary hypertension during surgery.

In children choice is sevoflurane as it causes the same, and used as a preferred agent. Adults it would have been desflurane.

Isoflurane is agent of choice in all cardiac surgery except cardiac ischeamia. Page 62, 63, 130, 158 Ajay Yadav, Anaesthesia

- 11. A 45 year old woman, presenting with the history of diplopia and dysphagia worsening as the day progresses, can be diagnosed to have:
- a) Thyrotoxicosis
- b) Myasthenia gravis
- c) Muscular dystrophy
- d) Brain tumor

Answer 2

- 12. The most sensitive and practical technique for detection of myocardial ischemia in the **perioperative** period is:
- a) Magnetic Resonance Spectroscopy
- b) Radio labeled lactate determination
- c) Direct measurement of end diastolic pressure
- d) Regional wall motion abnormality detected with the help of 2 D transoesphagealechocardiography

Answer 4, AIIMS people have a liking for perioperative investigations!

Choice 1) Magnetic Resonance Spectroscopy is not the answer as it is impractical to do MRI while operating as MRI takes time, and MRI machine is bulky and would not fit most operation theatres..

Correct answer is Regional wall motion abnormality

The abnormalities in wall motion associated with ischemia are characterized by diminished or absent inward endocardial motion and by impaired systolic myocardial thickening. TEE is highly sensitive for the detection of acute ischemia and is therefore used extensively for real-time monitoring of regional wall motion as well as global left ventricular function.

As an example, the continuous high-quality imaging of the left ventricle afforded by TEE **during surgical procedures** makes it ideally suited for the early detection of ischemia

Reference: Beaupre, PN, Kremer, PF, Cahalan, MK, et al. Intraoperative detection of changes in left ventricular segmental wall motion by transesophageal two-dimensional echocardiography. Am Heart J 1984; 107:1021.

- 13. While introducing the Swan-ganz catheter, its placement in the pulmonary artern can be identified by the following pressure tracing:
- a) Diastolic pressure is lower in PA than in RV
- b) Diastolic pressure is higher in PA than in RV.

- c) PA pressure tracing has diacrotic notch from closure of pulmonary valve.
- d) RV pressure tracing for plateau and sharp drop in early diastole.

Answer 3?

- 14. A 63 year old man presents with a triad of angina, syncope and congestive heart failure. Which of the following valvular heart lesion can be suspected?
- a) Mitral stenosis
- b) Tricuspid regurgitation
- c) Aortic stenosis
- d) Aortic regurgitation.

Answer3

- 15. In the treatment of severe bradycardia, all of the following can be the best modality of treatment except:
- a) Atropine
- b) Pacing
- c) Isoproterenol
- d) Ditiazem

Answer 4, page number 184 Ajay Yadav

- 16. All of the following statements about the splenic artery are true except that it:
- a) Has a tortuous course
- b) Is a branch of the coelic trunk
- c) Has branches that anastomose freely within the spleen
- d) Supplies the greater curvature of stomach.

Answer 3

- 17. All of the following statement about the vagus nerve are true except that it:
- a) Supplies heart and lung
- b) Carries postganglionic parasympathetic fibers.
- c) Innervates right two third of transverse colon.
- d) Stimulates peristalsis & relaxes sphincters.

Answer 2

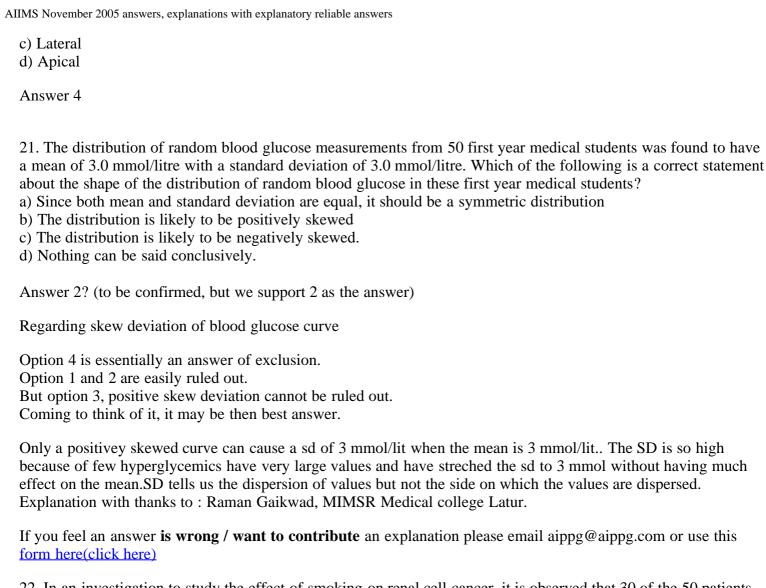
- 18. All of the following structures pass through the superior aperture of throax except:
- a) Right recurrent laryngeal nerve
- b) Left common carotid artern
- c) Left sympathetic trunk
- d) Thoracic duct

Answer 1?

- 19. The vertebal artery traverses all of the following except:
- a) Foramen magnum
- b) Subarachnoid space
- c) Intervertebral foramen
- d) Foramen transversarium

Answer 3?, passes thru upper six vertebrae's transverse foramen,

- 20. Which of the following among axillary lympth nodes is a terminal group?
- a) Pectoral
- b) Central



22. In an investigation to study the effect of smoking on renal cell cancer, it is observed that 30 of the 50 patients were smokers as compared to 10 out of 50 control subjects. The odd ratio of renal cancer associated with smoking will be:

a) 3.0

b) 0.33

c) 6.0

d) 0.16

Answer 3

23. A chest physician observed that the distribution of forced expiratory volume (FEV) in 300 smokers had a median value of 2.5 litres with the first and third quartiles being 1.5 and 4.5 litres respectively. Based on this data how many persons in the smaple are expected to have a FEV between 1.5 to 4.5 litres?

a) 75

b) 150

c) 225

d) 300

Answer 2

24. If the distribution of intra-ocular pressure (IOP) seen in 100 glaucoma patients has an average 30 mm with a SD of 10 what is the lower limit to the average IOP that can be expected 95% of times?

a) 28

b) 26

c) 32

d) 25

- 25. A diagonstic test for a particular disease has a sensitivity of 0.90 and specificity of .90. A single test is applied to each subject in the population in which the diseased population is 10%. What is the probability that a person positive to this test, has the disease?
- a) 90%
- b) 81%
- c) 50%
- d) 91%

Answer 3

- 26. Henoch-Schonlein purpura is characterized by the depositin of the following immunoglobulin around the vessels:
- a) Ig M
- b) Ig G
- c) Ig A
- d) Ig E

Answer 3

- 27. Angiod streaks in the eyes are seen in:
- a) Pseudoxanthoma elasticum
- b) Tendinous xanthoma
- c) Xanthelasma
- d) Eruptive xanthoma

Answer 1

- 28. Exclamation mark hair is a feature of:
- a) Telogen effluvium
- b) Andogenetic alopecia
- c) Alopecia areata
- d) Alpecia mucinosa

Answer 3

- 29. Pautrier's micro-abscess is a histological feature of:
- a) Sarcoidosis
- b) Tuberculosis
- c) Mycosis fungoides
- d) Pityriasis Lichenoides Chronica

Answer 3

- 30. Adenoma sebaceum is a feature of:
- a) Neurofibromatosis
- b) Tuberous sclerosis
- c) Xanthomatosis
- d) Incontinentia pigmenti

- 31. A 25 year old male presented with pigmentation of nose and pinna. After voiding, his urine becomes dark. His spine is most likely to show:
- a) Atlantoaxial subluxation
- b) Spondyloptosis
- c) Basilar invagination

d) Calcification of disc

Answer 4

- 32. A one year old child presented with multiple fractures seen in various stages of healing. The most probable diagonis in this case is:
- a) Scurvy
- b) Rickets
- c) Battered baby syndrome
- d) Sickle cell disease

Answer 3

- 33. A 50 year old man presented with multiple pathological fractures. His serum calcium was 11.5mg/dl and phosphate was 2.5 mg/dl. Alkaline phosphatase was **940 I.U.**/dl. The most probable diagnosis is:
- a) Osteoporosis
- b) Osteomalacia
- c) Multiple Myeloma
- d) Hyperparathyrodism

Answer 4

- 34. Pain and tenderness over the lateral condyle of humerous with a painful dorsi flexion of the wrist is indicative of:
- a) Golfer's Elbow
- b) Tennis Elbow
- c) Pitcher's Elbow
- d) Cricket Elbow

Answer 2

- 35. The pain around the hip with flexion adduction & internal rotation of lower limb in a young adult after a road traffic accident is suggestive of:
- a) Intracapsular fracture of the femoral neck.
- b) Extra capsular fracture of the femoral neck.
- c) Posterior disclocation of hip.
- d) Anterior dislocation of hip

Answer. 3

- 36. The inheritance pattern of familial Retinoblastomas is:
- a) Autosomal recessive
- b) Autosomal dominant
- c) X-linked dominant
- d) X-linked recessive

Answer 2

- 37. The lymphocytic and histiocytic variant of Reed-Sternberg cell is seen in:
- a) Follicular center lymphoma
- b) Lymphocyte depleted Hodgkin's disease
- c) Nodular sclerosis Hodgkin's disease
- d) Lymphocyte predominant Hodgkin's disease

- 38. A metastatic carcinoma in the brain of an adult, most often comes from a primary in the :
- a) Stomach

- b) Ovary
- c) Oral cavity
- d) Lung

- 39. Features, which are evaluated for histological grading of breast carcinoma include all of the following except:
- a) Tumour necrosis
- b) Mitotic count
- c) Tubule formation
- d) Nuclear pleomorphism

Answer 1

- 40. Internucleosomal cleavage of DNA is characteristic of:
- a) Reversible cell injury
- b) Irreversible cell injury
- c) Necrosis
- d) Apoptosis

Answer 4

- 41. Which of the following is not a common site for metastatic calcification?
- a)Gastric mucosa
- b) Kidney
- c) Parathyroid
- d) Lung

Answer 3

- 42. On electron microscopy, amyloid characteristically exhibits:
- a) B-pleated sheat
- b) Hyaline globules
- c) 7.5-10nm fibrils
- d) 20-25 nm fibrils

Answer 3

- 43. Which of the following is not compatible with a diagnosis of juvenile myelemonocytic leukemia?
- a) Peripharal blood monocytosis, more than 1x109/L
- b) Increased of bcr/abl fusion gene
- c) Presence of bcr/abl fusion gene.
- d) GM-CSF hypersensitivity of myeloid progenitors in vitro.

Answer 3

44. A 48 year old woman was admitted with a history of weakness for two months. On examination, cervical lympth nodes were found enlarged and spleen was palpable 2 cm below the costal margin. Her hemoglobin was 10.5g/dl, platelet count 237 x 109/L, which included 80% mature lymphoid cells with coarse clumped chromatin. Bone marrow revealed a nodula lymphoid infiltrate. The peripheral blood lymphoid cells were positive for CD19, CD5, CD20 and CD23 and were negative for CD79B and FMC-7.

What is the most likely diagnosis?

- a) T-cell rich B-cell lymphoma with leukemic spill over in blood.
- b) Chronic lymphocytic leukemia
- c) Mantle cell lymphoma
- d) A definite diagnosis cannot be made in this patient without lymph node biopsy.

- 45. All of the following are examples of a round cell tumor, except:
- a) Neuroblastoma
- b) Ewing's sarcoma
- c) Non Hodgkin,s Lymphoma
- d) Osteosarcoma

- 46. Which of the following surface glycoproteins is most often expressed in human hematopoietic stem cell?
- a) CD22
- b) CD40
- c) CD15
- d) CD34

Answer 4

- 47. The tumor suppressor gene p53 induces cell cycle arrest at:
- a) G2-M phase
- b) S-G2 phase
- c) G1-phase
- d) G0 phase

Answer. 3

- 48. During which phase of the cell cycle the cellular content of DNA is doubled?
- a) Mitotic phase
- b) G1 phase
- c) G2 phase
- d) S phase

Answer 4

- 49. Acute diffuse proliferative glomerulonephritis will have all of the following features, except:
- a) Microscopic haematuria
- b) Raised blood urea level
- c) Raised serum creatinine level
- d) Hypoalbuminaemia

Answer 4

- 50. All of the following are mediators of acute inflammation except:
- a) Angiotensin
- b) Prostaglandin E2
- c) Kallikrein
- d) C3a

Answer 1

- 51. A 50 year old male feels uncomfortable in using lift, being in crowded places and traveling. The most appropriate line of treatment is:
- a) Counselling
- b) Relaxation theraphy
- c) Exposure
- d) Covert sensitization

Answer 3 (exposure & response prevention is TOC)

52. A 9 year old child disturbs other people is destructive, interferes when two people are talking, does not follow

instructions and cannot wait for his turn while playing a game. He is likely to be suffering from:

- a) Emotional disorders
- b) Behavioural problems
- c) No disorders
- d) Attention deficit hyperactivity disorder

Answer 4

- 53. Which of following statements differentiates the obsessional ideal from delusions?
- a) The idea is not an conventional belief.
- b) The idea is held inspite of contrary evidence
- c) The idea is regarded as senseless by patient.
- d) The idea is held on inadequate ground

Answer. 3

- 54. Dementia of Alzheimer's type is not associated with one of the following:
- a) Depressive symptoms
- b) Delusions
- c) Apraxia and aphasia
- d) Cerebral infarcts

Answer 4

- 55. A person who laughs one minute and cries the next without any clear stimulus is said to have:
- a) Incongruent affect
- b) Euphoria
- c) Labile affect
- d) Split personality

Answer 3

- 56. The most common facial abnormality seen in Gardener's syndrome is:
- a) Ectodermal dysplasia
- b) Odontomes
- c) Multiple osteomas`
- d) Dental cysts.

Answer 3

- 57. The most common retrobulbar orbital mass in adults is:
- a) Neurofibroma
- b) Meningioma
- c) Cavernous haemangioma
- d) Schwannoma

Answer 3

- 58. The typical movement of mitra valve calcification is:
- a) Upwards and downwards
- b) Counterclock wise
- c) Side to side
- d) Circular

- 59. The most common cause of peripheral limb, ischaemia in India is:
- a) Trauma

- b) Altherosclerosis
- c) Burger's disease
- d) Takayasu's disease

- 60. Which of the following is the most common location of intracranical neurocysticercosis?
- a) Brain parenchyma
- b) Subarachnoid space
- c) Spinal cord
- d) Orbit

Answer 1

- 61. The chemotherapeutic agent, most commonly administered by continuous infusion is:
- a) Ara-C
- b) F-FU
- c) Cisplatin
- d) Etoposide

Answer 1 (Cytarabine)

- 62. Which of the following carcinoma most frequently metastasizes to brain?
- a) Small cell carcinoma lung
- b) Prostate cancer
- c) Rectal carcinoma
- d) Endometrial cancer

Answer 1

- 63. For which malignancy, Intensity Modulated Radiotherapy (IMRT) is the most suitable?
- a)` Lung
- b) Prostate
- c) Leukemias
- d) Stomach

Answer 2 CMDT Page 1604 2003 edition. (remember IMRT is also used for lung)

Intensity-modulated radiation therapy (IMRT) is an advanced mode of high-precision radiotherapy that utilizes computer-controlled x-ray accelerators to deliver precise radiation doses to a malignant tumor or specific areas within the tumor. Currently, IMRT is being used to treat cancers of the prostate, head and neck, breast, thyroid and lung, as well as in gynecologic, liver and brain tumors and lymphomas and sarcomas. IMRT is also beneficial for treating pediatric malignancies.

- 64. In treatement of Papillary Carcinoma thyroid, Radioiodine destroys the neoplastic cells predominantly by:
- a) X rays
- b) B rays
- c) Y rays
- d) a particles

Answer 2 X rays traces, beta particle for destructuve action, KD Tripathi 5th edition page 233

- 65. Which of the following chemotherapeutic drugs has selective action on hypoxic tumor cells?
- a) Mitromycin C
- b) Cisplatin
- c) Doxorubicin
- d) 5 Flurouracil

Answer 1 (All?)

- 66. The paraneoplastic syndrome associated with Hodgkin's disease is:
- a) Nephrotic syndrome
- b) Retinopathy
- c) Cerebellar degenerative disease
- d) Acanthosis nigricans

Answer 3, Hodgkin's disease causes two paraneoplastic syndromes, One is Cerebellar degenerative disease, other is guillain barre syndrome.

- 67. Platelets can be stored at:
- a) 20-24 Degree C for 5 days
- b) 20-24 Degree C for 8 days
- c) 4-8 Degree for 5 days
- d) 4-8 Degree C for 8 days

Answer 1 Ajay yaday page 15. This is why platelet transfusion has increased risk of infection.

- 68. Which of following radioactive isotopes is not used for brachytheraphy.
- a) Iodine-125
- b) Iodine-131
- c) Cobalt-60
- d) Iridium-192

Answer 1 (used for diagnosis)

- 69. All of the following soft tissue sarcomas have a propensity for lymphatic spread except:
- a) Neurofibrosacrcoma
- b) Synovial sarcoma
- c) Rhabdomyosarcoma
- d) Epitheloid sarcoma

Answer 1

- 70. The expression of the following oncogene is associated with a high incidence of Medulary carcinoma of thyroid:
- a) P 53
- b) Her 2 neu
- c) Ret proto Oncogene
- d) Rb gene

Answer 3

- 71. A 30 year old patient with history of recurrent headache was sent for fundus evaluation. He was found to be having generalized arterial attenuation with multiple cotton wool spots and flame shaped haemorrhages in both eyes. The most likely cause is:
- a) Diabetic retinopathy
- b) Hypertensive retinopathy
- c) Central retinal artery occulusion
- d) Temporal arteritis

- 72. A 55 year old female comes to the eye casualty with history of severe eye pain, redness and diminution of vision. On examination the visual acuity is 6/60, there is circumcorneal congestion, corneal oedema and a shallow anterior chamber. Which of the following is the best drug of choice?
- a) Atropine ointment

- b) I.V. Mannitol
- c) Cipofloxacin eye drops
- d) Betamethasone eye drops

- 73. A 55 year old patient complains of decreased distance vision. However, now he does not require his near glasses for near work. The most likely cause is:
- a) Posterior subcapsular cataract
- b) Zonular cataract
- c) Nuclear sclerosis
- d) Anterior subcapsular cantaract

Answer 3

- 74. Which of the following drugs is contraindicated in a patient with history of sulfa allergy presenting with an acute attack of angle closure glaucoma?
- a) Glycerol
- b) Accetazolamide
- c) Mannitol
- d) Latanoprost

Answer 2

- 75. A patient has a right homonymous hemianopia with saccadic pursuit movements and defective optokinetic nystagmus. The lesion is most likely to be in the:
- a) Frontal lobe
- b) Occipital lobe answer
- c) Parietal lobe
- d) Temporal lobe

Answer 3 (1? saccadic pursuit movements and defective optokinetic nystagmus)

- 76. A young tall, thin male with archnodactyly has ectopia lentis in both eyes. The most likely diagnosis is:
- a) Marfan's Syndrome
- b) Marchesani's Syndrome
- c) Homocystinuria
- d) Ehler's Danloss syndrome

Answer 1

- 77. The most common systemic association of scleritis is:
- a) Ehlers-Danlos syndrome
- b) Disseminated systemic sclerosis
- c) Rheumatiod arthritis
- d) Giant cell arteristis

Answer 3

- 78. The following is not a method of isolation of Chlamydia from clinical specimens.
- a) Yolk sac inoculation
- b) Enzyme immunoassay
- c) Tissue culture using irradiated McCoy cells
- d) Tissue culture using irradiated BHK cells.

Answer 2

79. According to WHO, blindness is defined as a visual acuity of the better eye, less than:

- a) 6/60
- b) 5/60
- c) 4/60
- d) 3/60 Answer

- 80. A female presented with loss of vision in both eyes and on examination has normal papillary responses and normal fundus. Her visually evoked response (VER) examination shows extinguished responses. The most likely diagonis is:
- a) Hysteria
- b) Cortical blindness
- c) Optic Neuritis
- d) Retinal Detachment

Answer 2 antons syndrom

- 81. All the following can be used to predict severe acute pancreatitis except
- a) Glasgow score 3
- b) APACHE II score 9
- c) CT severity score 6
- d) C-reactive protein < 100

Answer 4

- 82. Regarding bile duct injuries following Cholecystectomy which of the following statements is false:
- a) The incidence following open cholecystectomy which is in the range of 0.2-0.3%
- b) The incidence rate following Laparoscopic Cholecystectomy is three times higher than the rates following open cholecystectomy
- c) Untreated cases may develop secondary biliary cirrhosis
- d) Routine use of open technique of laparoscopic port insertion has resulted in a decline in the incidence of post laparoscopic cholecystectomy bile duct injuries

Answer 4

- 83. All of the following extraintestinal manifestations of ulcerative colitis respond to colectomy except:
- a) Primary scherosing cholangitis
- b) Pyoderma gangrenosum
- c) Episcleritis
- d) Peripheral arthralgia

Answer 1

If you feel an answer is wrong / want to contribute an explanation please email aippg@aippg.com or use this <u>form</u> <u>here(click here)</u>

- 84. Solitary hypoechoic lesion of the liver without sepate or debris is most likely to be:
- a) Hydatid cyst
- b) Caroli's disease
- c) Liver abscess
- d) Simple cyst ANSWER

- 85. All of the following are features of Zollinger Ellison syndrome except:
- a) Intractable peptic ulcers
- b) Severe diarrhoea
- c) Beta cell tumours of the pancreas

d) Very high acid output

Answer 3

- 86. The posterior urethra is best visualized by:
- a) Static cystogram
- b) Retrograde urethrogram
- c) Voiding cystogram
- d) CT cystogram

Answer 3

- 87. Which of the following is the most effective intravesical therapy for superficial bladder cancer?
- a) Mitomycin
- b) Adriamycin
- c) Thiotepa
- d) BCG

Answer 4

- 88. The narrowest part of the ureter is at the:
- a) Uretero-pelvic junction
- b) Iliac vessel crossing
- c) Pelvic ureter
- d) Uretero-vesical junction

Answer 4

- 89. The most common histological variant of renal cell carcinoma is:
- a) Clear cell type
- b) Chromophote type
- c) papillary type
- d) Tubular type

Answer 1

- 90. In which of the following tumors alpha fetoprotein is elevated?
- a) Choriocarcinoma
- b) Neuroblastoma
- c) Hepatocellular carcinoma
- d) Seminoma

Answer 3

- 91. The diagnosis of congenital megacolon is confirmed by:
- a) Clinical features
- b) Barium enema
- c) Rectal biops
- d) Recto-sigmoidoscopy

- 92. All of the following are the markers for malignant germ cell tumors of ovary except:
- a) CA-125
- b) Alphafetoprotein
- c) B-HCG
- d) LDH

- 93. All of the following are indications for surgery in gastric lymphoma except:
- a) Bleeding
- b) Perforation
- c) Residual disease following chemotherapy
- d) Intractable pain

Answer 4

- 94. Programmed cell death is known as:
- a) Cytolysis
- b) Apoptosis
- c) Necrosis
- d) Proptosis

Answer 2

- 95. The most definitive method of diagnosing pulmonary embolism is:
- a) Pulmonary ateriography
- b) Radiosotope perfusion pulmonary scintigraphy
- c) EKG
- d) Venography

Answer 1

If you feel an answer is wrong / want to contribute an explanation please email aippg@aippg.com or use this form here(click here)

- 96. Which is the following statements is true regarding fat embolism:
- a) Most patients with major trauma involving long bones have urinary fat globules.
- b) All patients with urinary fat globules develop fat embolism.
- c) Peak incidence of respiratory insufficiency for pulmonary fat embolism is around day 7 after injury.
- d) Heparin as an anticoagulant decrease mortality and morbidity in fat embolism syndrome.

Answer 1

- 97. Which of the following statement is true regarding subclavian steal syndrome:
- a) Reversal of blood flow in the ipsilateral vertebral artery.
- b) Reversal of blood flow in the contralateral carotid artery.
- c) Reversal of blood flow in the contralateral vertebral artery.
- d) Bilateral reversal of blood in the vertebral arteries.

Answer 1

- 98. In patients with breast cancer, chest wall involvement means involvement of any one of the following structures except:
- a) Serratus Anterior
- b) Pectoralis Major
- c) Intercostal Muscles
- d) Ribs

- 99. A 45 year old male presents with 4x4 cm mobile right solitary thyroid nodule of 5 months duration. The patients is euthyroid. The following statements about his management are true except:
- a) Cold nodule on thyroid scan is diagnostic of malignancy.
- b) FNAC is the investigation of choice

- c) The patient should undergo hemithyroidectomy if FNAC report is inconclusive
- d) Indirect laryngoscopoy should be done in the preoperative period to assess mobility of vocal cords.

Answer 1, only 20 % cold nodule malignant.

- 100. Xeroderma Pigmentosum is caused due to a group of closely related abnormalities in:
- a) The patient should be prescribed antibioctics and asked to come after a week
- b) Colour flow Doppler will be very useful in diagnosis
- c) Scrotal exploration should be done without delay if droppler is not available
- d) If left testis is not viable on exploration, patient should undergo left Orchidectomy and right orchidopexy.

Answer 1

- 101. Xeroderma Pigmentosum is caused due to a group of closely related abnormalities in:
- a) Mismatch repair
- b) Base excision repair
- c) Nucleotide excision repair
- d) SOS repair

Answer 3

- 102. To synthesize insulin on a large scale basis, the most suitable starting material obtained from the beta cells of the pancreas is:
- a) Genomic DNA
- b) Total cellular RNA
- c) cDNA of insulin
- d) mRNA of insulin

Ans 3

- 103. By which of the following anticoagulants used is estimating blood glucose, glycosis is prevented?
- a) EDTA
- b) Heparin
- c) Sodium fluoride Answer)
- d) Sodium citrate

Answer 3

- 104. Apart from occurring in nucleic acids, pyrimidines are also found in:
- a) Theophylline
- b) Theobromine
- c) Flvine mononucleotide
- d) Thiamin

Answer 4

- 105. Vitamin A is stored mainly as retinal esters in:
- a) Kidney
- b) Muscle
- c) Liver
- d) Retina

- 106. Which of the following is a component of the visual pigment rhodopsin:
- a) B-Carotene
- b) Retinal
- c) Retinol

d) Retinoic acid

Answer 2

If you feel an answer is wrong / want to contribute an explanation please email aippg@aippg.com or use this <u>form</u> <u>here(click here)</u>

- 107. Idiopathic nyctalopic is due to a hereditary:
- a) Absence of rod function
- b) Absence of cone function
- c) Absence of rod and cone function
- d) Decrease of cone function

Answer 1

- 108. The following disease have defect in DNA repair mechanism except for:
- a) Xeroderma Pigmentosa
- b) Fanconi Syndrome
- c) Huntington's disease
- d) Hereditary non polyposis colon cancer

Answer 3

- 109. The most potent stimulator of naïve T cells is:
- a) B Cell
- b) Mature dendritic cells
- c) Epithelial cells
- d) Macrophages

Answer 2

- 110. Substitution of which one of the following amino acids in place of alanine would increase the absorbance of protein at 280 nm?
- a) Leucine
- b) Arginine
- c) Tryptophan
- d) Protein

Answer 3

- 111. Which of the following situation will lead to increased viscosity of blood?
- a) Fasting state
- b) Hypoglycemia
- c) Multiple myeloma
- d) Amyloidogenesis

Answer 3

- 112. If cellular proteins do not fold into a specific conformation their functions are affected. Certain disorders arise, if specific proteins are misfolded. Which of the following disorders arises due to conformational isomerization?
- a) Familial fatal insomnia
- b) Hepatitis delta
- c) Pernicious anemia
- d) Lesch-Nyhan Syndrome

Answer 1

113. Side effects of a drug arise due to the interactions of the drug of molecules other than the target. These effects

- of a drugs can be minimized by its high:
- a) Specificity
- b) Affinity
- c) Solubility
- d) Hydrophobicity

- 114. Secretory proteins are synthesized in:
- a) Cytoplasm
- b) Endoplasmic Reticulum
- c) First in cytoplasm and then in Endoplasmic
- d) First in Endoplasmic Reticulum and then in cytoplasm

Answer 4

- 115. Tetracycline inhibits protein synthesis by:
- a) Inhibiting initiation and causing misreading of mRNA
- b) Binding to 30 S subunit and inhibits binding of aminoacyl tRNA
- c) Inhibiting peptidyl transferease activity
- d) Inhibiting translocation

Answer 2

- 116. At physiological pH, the carboxy-terminal of a peptide is:
- a) Positively charged
- b) Negatively charged
- c) Neutral
- d) Infinitely charged

Answer 2

- 117. Which of the following drugs has covalent interaction with its target?
- a) Aspirin
- b) Penicillin
- c) Nitric oxide
- d) Bosentan

Answer 1

- 118. Which of the following property of drug will enable it to be used in low concentrations?
- a) High affinity ans
- b) High specificity
- c) Low specificity
- d) High stability

Answer 1

- 119. Several studies have shown that 85% of cases of lung Cancer are due to cigarette smoking. It is a measure of:
- a) Incidence rate
- b) Relative risk
- c) Attributable risk
- d) Absolute risk

Answer 3

120. It is probable that physician have a higher index of suspicion for tuberculosis in children without BCG scar than those with BCG scar. It this is so and an association is found between Tuberculosis and not having BCG scar,

the association may be due to:

- a) Selection bias
- b) Interviewer bias ans
- c) Surveillance bias
- d) Non-response bias

Answer 2

- 121. When an intervention is applied to community to evaluate its usefulness, it is termed as a trial for:
- a) Efficacy
- b) Effectiveness
- c) Efficiency
- d) Effect modification

Answer 2

- 122. The drug of choice for treating cholera in pregnant women is:
- a) Tetracycline
- b) Doxycycline
- c) Furazolidone
- d) Cotrimoxazole

Answer 3

- 123. The most common cause of blindness in India is:
- a) Cataract
- b) Trachoma
- c) Refractive errors
- d) Vitamin A deficiency

Answer 1

A I P P G If you feel an answer is wrong / want to contribute an explanation please email aippg@aippg.com or use this form here(click here)

124. In a study 400 smokers and 600 non-smokers were followed up over a period of 10 years to find out the incidence of hypertension. The following table summarizes the data at the end of the study:

Hypertension Yes No Total

Smoking Yes 120 280 400

No 30 570 600

Total 150 850 1000

The risk ratio in this study is:

- a) 0.06
- b) 0.60
- c) 6.0
- d) 60.0

Answer 3

- 125. In the WHO recommended EPI Cluster sampling for assessing primary immunization coverage, the age group of children to be surveyed is:
- a) 0-12 months
- b) 6-12 months
- c) 9-12 months
- d) 12-23 months

126. Of the different epidemiological study designs available to test the association between risk factor and disease, the best design is of :

- a) Case-control study.
- b) Ecological study.
- c) Cohort study.
- d) Cross-sectional study.

Answer 3

- 127. If the objective of the investigatior is to assess the incidence of tuberculosis infection in a community, the most appropriate methodology would be to :
- a) Identify all individuals with positive tuberculin test.
- b) Perform sputum examination of chest symptomatics.
- c) Identify new converters to Tuberculin test.
- d) Screen all under-five children with Tuberculin test.

Answer 3

- 128. All of the following statements are true about the childhood mortality rates in India except:
- a) Almost 3/5th of infant ortality rate (IMR) occurs in neonatal period.
- b) Almost 3/4th of the under-five mortality occurs in the first year of life.
- c) About one in ten children die before they reach the age of five years.
- d) Neonatal mortality is higher among female children as compared to males.

Answer 4

- 129. Which of the following statements is true about the epidemiological determinants of measles?
- a) Measles virus survives outside the human body for 5 days
- b) Carriers are important sources of infection.
- c) Secondary attack rate is less than that of rubella.
- d) Incidence of measles is more in males than females.

Answer 4

130. Study the following table carefully and answer the question:

Disease

Present Absent

Test result +ve 40 225

- -ve 10 225
- a) 45
- b) 20
- c) 80
- d) 50

Answer 3

- 131. The usual incubation period for pertussis is :
- a) 7-14 days
- b) 305 days
- c) 21-25 days
- d) less then 3 days

- 132. Risk of the damage of fetus by maternal rubella is maximum if mother gets infected in:
- a) 6-12 weeks of pregnancy
- b) 20-24 weeks of pregnancy
- c) 24-28 weeks of pregnancy

d) 32-36 weeks of pregnancy

Answer 1

If you feel an answer is wrong / want to contribute an explanation please email aippg@aippg.com or use this <u>form</u> <u>here(click here)</u>

- 133. Deficit in weight for height in a 3 year old child indicates :
- a) Acute malnutrition.
- b) Chronic malnutrition.
- c) Concomittant acute and chronic malnutrition
- d) Under weight.

Answer 1

- 134. Under Nationa Programme for Prevention of Nutritional Blindness, a child in the age group of 6-11 months is given a mega dose of vitamin A equal to :
- a) 50,000 IU
- b) 1 Lakh IU
- c) 1.5 Lakh IU
- d) 2 Lakh IU

Answer 2

- 135. According to a joint study "Healthcare In India: The Road Ahead" done by CII and MekinSey and Company in 2002, India's execting bed population rates is:
- a) 2:1000
- b) 1.5:1000
- c) 9:1000
- d) 2.5: 1000

Answer 3

- 136. 'Vagitus uterinus' is:
- a) An infection of vagina
- b) An infection of uterus
- c) A cry of unborn baby from uterus.
- d) Infection of both vagina and uterus

Answer 3

'Vagitus uterinus' is: Crying of the fetus while still within the uterus, occurring at times when the membranes have been ruptured and air has entered the uterine cavity.

- 137. Gunshot residue on hands can be detected by :
- a) Phenolphthalein test
- b) Dermal nitrate test.
- c) Benzidine test
- d) Hydrogen activation analysis

Answer 2

- 138. 'La facies sympathique' is a condition seen in cases of :
- a) Hanging
- b) Strangulation
- c) Myocardial insufficiency
- d) Railway accidents

Answer 2, This is a french word, literal meaning of this is "The facial sympathetic nerve"

- 139. A dead body is found to have marks like branching of a tree on front of chest. The most likely cause of death could be due to :
- a) Fire-arm
- b) Lightening injury
- c) Injuries due to bomb blast
- d) Road traffic accident

- 140. A person has been brought in casualty with history of road accident. He had lost consciousness transiently and then gained consciousness but again became unconscious. Most likely, he is having brain hemorrhage of:
- a) Intracerebral
- b) Sub arachnoid
- c) Sub dural
- d) Extra dural

Answer 4

- 141. Pulmonary function abnormalities in interstitial lung disease include all of the following except:
- a) Reduced vital capacity
- b) Reduced FEV1/FVC ratio
- c) Reduced diffusion capacity
- d) Reduced total lung capacity

Answer 2

- 142. Which of the following antihypertensives is not safe in pregnancy?
- a) Clonidine
- b) ACE inhibitors
- c) a-methyldopa
- d) Amlodipine

Answer 2

- 143. Which of the following drugs is known to cause granuloma in the liver?
- a) Allopurinol
- b) Nifedipine
- c) Tetracycline
- d) Methyl testosterone

Answer 1

Sarcoidosis is the most important noninfectious cause; liver involvement occurs in about 2/3 of patients with sarcoidosis and occasionally is the dominant clinical manifestation. Various drugs can be responsible (eg, quinidine, sulfonamides, allopurinol, phenylbutazone). Hepatic granulomas can also occur in polymyalgia rheumatica and other collagen vascular diseases; in Hodgkin's disease, sometimes without other morphologic evidence of the lymphoma; and in many other systemic conditions.

From: http://www.merck.com/mrkshared/mmanual/section4/chapter45/45a.jsp (A free online textbook: The Merck Manual)

- 144. Following liver transplantation, recurrence of primary disease in the liver most likely occurs in:
- a) Wilson's disease
- b) Autoimmune hepatitis
- c) Alpha-1-antitrypsin deficiency
- d) Prmary biliary cirrhosis

- 145. A patient presented to emergency ward with massive upper gastrointestinal bleed. On examination, he has mild splenomegaly. In the absence of any other information available. Which of the following is the most appropriate therapeutic modality?
- a) Intravenous propranolol
- b) Intravenous vasopressin
- c) Intravenous pantoprazole
- d) Intravenous somatostatin

Answer 4

- 146. All of the following are modalities of therapy for herpatocellular carcinoma except:
- a) Radiofrequency ablation
- b) Transarterial catheter embolization
- c) Percutanoeus acetic acid
- d) Nd Yag laser ablation

Answer 3

- 147. Which of the following is the established biological theapy for Crohn's disease?
- a) Anti TNF a-antibody
- b) IL-1 antagonist
- c) IL-6 antagonist
- d) IL-8 antagonist

Answer 1

- 148. Which of the following is the established biological therapy for Crohn's disease?
- a) Frusemide
- b) Hydrochlorothiazide
- c) Spironolactone
- d) Demeclocyline

Answer 4

- 149. Nephrotoxicity is a side effect of one of the following immuno-suppressives :
- a) Sirolimus
- b) Tacrolims
- c) Mycophenolate mofetil
- d) Azathioprine

Answer 2, TACROLIMUS NEPHROTOXICITY Tacrolimus (FK-506) can cause all of the forms of nephrotoxicity that have been associated with cyclosporine,

Page 331 Paul G Killenberg, Pierre-Alain Clavien - Medical - 2001 - 443 pages, Harrisons 16th Table number 263-2.

While Sirolimus has little or no nephrotoxicity and cuases hyperlipedemia and thrombocytopenia.

- 150. Minimal change glomerulopathy may be seen in association with all of the following except:
- a) Hepatits B
- b) HIV
- c) Drug-induced interstitial nephrities
- d) Hodgkin's disease

Answer 1

151. All of the following poisons are dialyzable **except**:

- a) Ethylene glycol
- b) Methanol
- c) Barbituates
- d) Copper sulphate

- 152. All the following drugs may cause hyperkalemia except:
- a) Cyclosporine
- b) Amphotericin
- c) Heparin
- d) NSAISDs

Answer 2, Usually renal toxic drugs cause hyperkalemia, but Amphotericin is opposite/

- 153. Acalculous cholecystitis can be seen in all the followign conditions except:
- a) Enteric fever
- b) Dengue haemorrhagic fever
- c) Leptospirosis
- d) Malaria

Answer 4

- 154. A 30 year old lady presents with features of malabsorption and iron deficiency anaemia. Duodebnal biopsy shows complete villous atrophy. Which of the following antibodies is likely to be present?
- a) Antiendomysial antibodies]
- b) Anti-goblet cell antibodies
- c) Anti-Saccharomyces cervisae antibodies
- d) Antineutrophil cytoplasmic antibodies.

Answer 1

If you feel an answer is wrong / want to contribute an explanation please email aippg@aippg.com or use this form here(click here)

- 155. A 25 year old woman presents with recurrent abdominal pain and anemia. Peripheral blood smear shows basophilic stippling of the red blood cells. What is the most likely diagnosis?
- a) Coeliac disease
- b) Hookworm infestation
- c) Sickle cell disease
- d) Lead poisoning

Answer 4

- 156. A patient presents with lower gastrointestianal bleed. Sigmoidoscopy shows ulcers in the sigmoid. Biopsy from this area shows ulcers in the sigmoid. Biopsy from this area shows flaskshaped ulcers. Which of the following is the most appropriate treatment?
- a) Intravenous ceftriaxone
- b) Intravenous metronidazole
- c) Intravenous steroids and sulphasalazine
- d) Hydrocortisone enemas.

Answer 2

157. A 25-year old farmer presented with history of high grade fever for 7 days and altered sensorium for 2 days. On examination, he was comatosed and had conjunctival he4morrhage. Urgent investigations showed a hemoglobin of 11 gm/dl, serum bilirubin 8 mg/dl and urea 78 mg/dl. Peripheral blood smear was nagative for malarial parasite. What is the most likely diagnosis?

- a) Brucelloswis
- b) Weil's disease
- c) Acute viral hepatities
- d) Q fever

158. A 50-year old lady presented with history of pain upper abdomen, nausea and decreased appetite for 5 days. She had undergone cholecystectomy 2 years back. Her bilirubin was 10 mg/dl, SGOT 900 IU/I SGPT 700 IU/I and serum alkaline phophatase was 280 IU/I. What is the most likely diagnosis?

- a) Acute pancreatitis
- b) Acute cholagits
- c) Acute viral hepatitis
- d) Posterior penetration of peptic ulcer

Answer 3

159. A 70- year old male patient presented to the emergency department with pain in epigastrium and difficulty in breathing for 6 hours. One examination, his heart rate was 56 per minute and the blood pressure was 106/60 mm Hg. Chest examination was normal. The patient has been taking omeprazole for gastroesophageal reflux disease for last 6 months. What should be the initial investigation?

- a) An ECG Answer Inf wall MI
- b) An upper GI endoscopy
- c) Urgent ultrasound of the abdomen
- d) An x-ray chest

Answer 1

160. A 30-year old delivered a healthy baby at 37 week of gestation. She was a known case of chronic hepatitis B infection. She was positive for HBs Ag but negative for HBeAg. Which of the following is the most appropriate treatment for the baby ?

- a) Both active and passive immunization soon after birth.
- b) Passive immunization soon after birth and active immunization at 1 year of age.
- c) Only passive immunization soon after birth.
- d) Only active immunization soon after birth

Answer 1

- 161. The blood culture from a patient of febrile neutropenia has grown psuedomonas aeruginsa. When tested for antimicrobial susceptibitly, it was found to be a producer of extended spectrum beta lactamase enzyme. The best choice of antimicrobial theapy shod be :
- a) Ceftazidime+amikacin
- b) Aztreonam+amikacin
- c) Cefpirome+amikacin
- d) Imipenem+amikacin

Answer 3

- 162. A known HIV positive patient is admitted in an isolation ward after an abdominal surgery following an accident. The resident doctor who changed his dressing the next day found it to be soaked in blood. Which of the following would be the right method of choice of discarding the dressings:
- a) Pour 1% hypochlorite on the dressing material and send it for incineration in a appropriate bag.
- b) Pour 5% hypochlorite on the dressing material and send it for incineration in a appropriate bag.
- c) Put the dressing material directly in an appropriate bag and send for incinerzation
- d) Pour 2% Lysol on the dressing material and send it for incineration in a appropriate bag

- 163. A 45 yearr old fenmale complains of lower abdominal pain and vaginal discharge. On examination there is cervicitis along with a mucopurulent cervical discharge. The gram smear of the discharge shows presence of abundant pus cells but no bacteria. The best approach to isolate the possible causative agent would be:
- a) Culture on chocolate agar supplemented with Heemin
- b) Culture on McCoy cells
- c) Culture on a bilayer human blood agar
- d) Culture on vero cells lines

- 164. The sputum specimen of a 70 year old male was cultured on a 5% sheep blood agar. The culture showed the presence of a-haemolytic colonies next day. The further processing of this organism is most likely to yield:
- a) Gram positive cocci in short chains, catalase negative and bile resident.
- b) Gram positive cocci in pairs, catalase negative and bile soluble.
- c) Gram positive cocci in pairs, catalase positive and oxidase positive

Answer. 2

- 165. A major step in the pathogenesis of listeriosis is :
- a) The formation of antigen-antibody complexes with resultant complement activation and tissue damage.
- b) The release of hyaluronidase by L. monocytogenes, which contributes to its dissemimayopm from local sites.
- c) The antiphagocytic activity of the L. monocytogenes capsule.
- d) The survival and multiplication of L. monocytogenes within mononuclear phagocytes and host epithelial cells.

Answer 4

166. In HIV infected individual Gram stain of lung aspirate shows yeast like morphology.

All of the following are the most likely diagnosis except:

- a) Candida tropicalis
- b) Cryptococcus neoformans
- c) Pencillium marneffi
- d) Aspergillus fumigates

Answer 4

- 167. A patient of Acute lymphocytic leukemia with fever and neutropenia develops diarrhoea after administration of amoxicillin therapy, which of the following organism is most likely to be the causative agent ?
- a) Salmonella typhi
- b) Clostridium difficle
- c) Clostridium perfriungens
- d) Shigella flexneri

Answer 2

- 168. The following statements are true with reference to Mycoplasma except:
- a) They are the smallest prokaryotic organisms that can grow in cell free culture media.
- b) They are obligate intracellular organisms.
- c) They lack a cell wall.
- d) They are resistant to Beta-lactam drugs

- 169. Which of the following strategy has been recommended to reduce the hereditary rist for ovarian cancer in women with BRCA I & BRCA II mutations?
- a) Use of Oral Contraceptive Pills.
- b) Screening with Transvaginal Ultrasound.
- c) Screening with CA-125.
- d) Prophylactic oophorectomy.

- 170. The corneal transparency is maintained by:
- a) Keratocytes
- b) Bowman's membrane
- c) Descemet's membrane
- d) Endothelium

Answer 4

If you feel an answer is wrong / want to contribute an explanation please email aippg@aippg.com or use this <u>form</u> <u>here(click here)</u>

- 171. The most important indication for surgical repair of a Bicornuate Uterus is :
- a) Infertility
- b) Dysmenorrhoea
- c) Menorrhagia
- d) Habitual abortion

Answer 4

- 172. The one measurement of fetal maturity that is not affected by a 'bloody tap' during amniocentesis is :
- a) L/S ratio.
- b) Phosphatidyl glycerol
- c) a fetoprotein
- d) Bilirubin as measured by AOD 450

Answer 2

- 173. Which of the following test is the most sensitive for detection of iron depletion in pregnancy?
- a) Serum iron
- b) Serum transferrin
- c) Serum ferritin
- d) Serum Erythropoiethin

Answer 3

174. At what gestation does the switchover from fetal to adult hemoglobin synthesis

begin?

- a) 30 weeks
- b) 36 weeks
- c) 7 days postnatal
- d) 3 weeks postnatal

Answer 1

- 175. In which of the following conditions would maternal serum a-fetoprotein values be the highest ?
- a) Down's syndrome
- b) Omphalocele ANSWER
- c) Gastroschisis
- d) Spina bifida occulta

- 176. The drug of choice in treatment of typhoid fever in pregnancy is:
- a) Ampicillin
- b) Chloramphenicol
- c) Ciprofloxacin
- d) Ceftraixone

Answer 4 The current DOC for children and pregnant women is parenteral ceftriaxone.Reference http://www.emedicine.com/oph/topic686.htm#section~treatment

- 177. The treatment of choice for Anaplastic carcinoma of thyroid infiltrating trachea and sternum will be :
- a) Anaplastic carcinoma
- b) Follicular carcinouma
- c) Papillary carcinoma
- d) Palliative/Symptomatic treatments

Answer 3

- 178. The treatment of choice for Anaplastic carcinoma of thyroid infiltrating trachea and sternum will be:
- a) Radical excision
- b) Chemotherapy
- c) Radiotheraphy
- d) Palliative/Symptomatic treatment

Answer 3 /4 (We prefer 4 as it is broad term and encompasses pain / other care needed for a terminal patient)

- 179. A 10 year old boy developed hoarseness of voice following an attack of diphtheria. On examination, his Rt vocal cord was paralysed. The treatment of choice for paralysed vocal cord will be:
- a) Gel foam injection of right vocal cord
- b) Fat injection of right vocal cord
- c) Thyroplasty type I
- d) Wait for spontaneous recovery of vocal cord.

Answer 4

- 180. The current treatment of choice for a large Antro-choanal polyp in a 30 year old man is:
- a) Intranasal polypectomy
- b) Caldwell Luc operation
- c) E.S.S. (Endoscopic sinus surgery)
- d) Lateral Rhinotomy and excision

Answer 3

- 181. A 2 year old boy presents with fever for 3 days which responded to administration of paracetamol. Three days later he developed acute renal failure, marked acidosis and encephalopathy. His urine showed plenty of **oxalate crystals.** The blood anion gap and osmolar gap were increased. Which of the following is the most likely diagnosis?
- a) Paracetomal poisoning
- b) Diethyl glycol poisoning
- c) Severe malaria
- d) Hanta virus infection

- 182. What is the drug of choice to control supraventricular tachycardia?
- a) Adenosine
- b) Propranolol
- c) Verapamil

d) Digoxin

Answer 1

- 183. A child presents with diarrhea and peripheral circulatory failure. The arterial pH is 7.0 PCO2 15 mmHg, and PO2 76mm Hg. What will be the most appropriate theraphy?
- a) Sodium bicarbonate infusion
- b) Bolus of Ringers lactate
- c) Bolus of hydroxyethyl starch
- d) 5% Dextrose infusion

Answer 2

- 184. A 5 year old child is rushed to casualty reportedly electrocuted while playing in a park. The child is apneic and is ventilated with bag mask. There are burns on each hand. What will be the next step in the management?
- a) Check pulses
- b) Start chest compressions
- c) Intubate
- d) Check oxygen

Answer 3

- 185. Arterial blood gas of a 5 year old done at sea level gives the following results: pH 7.41, PaO2 100 mmHg and PaCO240mmHg. The child is being ventilated with 80% oxygen. What is the (A-a) PO2?
- a) 570.4 mm Hg
- b) 520.4 mm Hg
- c) 470.4 mm Hg
- d) 420.4 mm Hg

Answer 4

- 186. Recurrent respiratory tract infections may occur in all of the following except:
- a) Ventricular sepal defect
- b) Tetrology of fallot
- c) Transposition of great arteries
- d) Total anomalous venous return

Answer 2

- 187. A 6 month old boy weighting 3.2 kg presents with recurrent vomiting and polyuria Investigations show blood urea 60 mg/dL creatinine 0.7 mg/dL, calcium 12.8 mg/dL, phosphate 3 mg/dL, pH 7.45, bicarbonate 25 mEq/L and PTH 140 pg/ml (normal<60 pg/ml). Daily urinary calcium excretion is reduced. Ultrasound abdomen show bilateral nephrocalcinosis. The most likely diagnosis is:
- a) Bartter syndrome
- b) Mutation of the calcium sensing receptor.
- c) Pseudo-pseudohypoparathyroidism
- d) Parathyroid adenoma

Answer 4

- 188. A female child has recently learned to eat with spoon without spilling; to dress and undress hereself with supervision; and to understand that she is a girl. These skills are FIRST mastered between the ages of:
- a) 2 & 3 years
- b) 3 & 4 years
- c) 4 & 5 years
- d) 5 & 6 years

189. Which of the following antiepileptic agents acts on the GABAergic system to decrease the uptake of GABA into neurons and glial cells:

- a) Vigabatrin
- b) Progabide
- c) Gabapentin
- d) Tiagabine Answer

Answer 3

190. The Mu receptor of the opioids is responsible for the following clinical actions except:

- a) Analgesia
- b) Respiratory depression
- c) Sedation
- d) Diuresis

Answer 4

- 191. Which one of the following drugs does not produce central anticholinergic syndrome:
- a) Atropine sulphate
- b) Glycopyrrolate
- c) Antihistaminics
- d) Tricyclic antidep

Answer 2

- 192. Heparin is the commonly used anticoagulant in cardiac surgery. All of the following are true about heparin except:
- a) Weakest acid found in living things
- b) Most commercial preparations of heparin now utilize pig intestinal slimes
- c) Act via Antithrombin activation
- d) Produce thrombocytopenia

Answer 1

- 193. The new agent, useful in breast cancer, belongs to which of the following category of drugs?
- a) Antitumor antibiotic
- b) Alkylating agent
- c) Hormonal agent
- d) Antimetabolite

Answer 4 (pemetrexed is anti folate agent discovered for malignant mesothelioma. Only drug proven to improve malignant mesothelioma. 2003 CMDT 1611 pg.)

- 194. Bradycardia is common after injection of:
- a) Midazolam
- b) Succinyl choline
- c) Dopamine
- d) Isoprenaline

- 195. According to myogenic hypothesis of renal autoregulation, the afferent arterioles contract in response to strech induced by:
- a) No release
- b) Noradrenaline release
- c) Opening of Ca2+ channels
- d) Adenosine release

- 196. All of the following transport processes follow's aturation kinetics' except:
- a) Facilitated diffusion
- b) Na+-Ca2+ exchanger
- c) Simple diffusion
- d) Na+ coupled active transport

Answer 3

- 197. An anterolateral corodotomy relieving pain in right leg is effective because it interrupts the:
- a) Left dorsal column
- b) Left ventral spinothalmic tract
- c) Left lateral spinothalmic tract
- d) Right lateral spinothalmic tract

Answer 3

- 198. Fetal haemoglobin has all the following characteristic features except:
- a) Strong affinity for 2,3-DPG
- b) Oxygen dissociation curve is shifted to left
- c) At low fetal PO2 gives up more oxygen to tissues than adult hemoglobin.
- d) Forms 80% of haemoglobin at birth

Answer 1

- 199. Beta waveforms in electroencephalogram designate which of the following states of the patient?
- a) Deep Anaesthesia
- b) Surgical Anaesthesia
- c) Light Anaesthesia, eyes closed, relaxed
- d) Awake/alert state

Answer 4

- 200. A 24 years old primigravida wt=57 kg. Hb 11.0 gm% visits an antenatal clinic during 2nd trimester of pregnancy seeking advice on dietary intake. She should be advised:
- a) Additional intake of 300 kcal
- b) Additional intake of 500 kcal
- c) Additional intake of 650 kcal
- d) No extra kcal

Answer 1

This text is under updation, we hope to provide a better referenced and explanatory version soon. When our final version is released we will also make available a printable pdf document to reduce the number of pages. If you feel an answer is wrong / want to contribute an explanation please email aippg@aippg.com or use this form here. We are thankful to Dr Vipul Mathur for help in many References.

Embedded Secure Document

The file http://www.aippg.com/aiims%20may%2011%202003%20answers.pdf is a secure document that has been embedded in this document. Double click the pushpin to view.





AIIMS 12 May 2002 pre pg entrance question paper

contribute questions /choices /answers or explanations by using this form (click here)

Discuss PG entrance questions at our "Question Forum"

Visit our message board for any query on pre pg examinations

- 1. When the axial length of the eyeball is changed by 1 mm then the power changes by
 - a. 2 dioptres
 - b. 3 dioptres
 - c. 4 dioptres
 - d. 1 dioptres
- 2. A patient presented with a red eye with complaints of pain, photophobia, and blurring after trauma to his eye with a vegetable matter. On examination the cornea there was a dendritic ulcer. The corneal scrapings were taken and examined, microscopy showed macrophage like cells. The corneal scrapings were cultured over chocolate agar and blood agar but there was no growth. But on culturing over 5% non-nutrient agar with an overlay of E.coli there were plaque formations. The likely etiological agent is
 - a. Acanthameaba
 - b. Herpes simplex
 - c. Adeno virus
 - d. Candida
- 3. Horner's syndrome is best explained as having
 - a. Miosis and Exopthalmos
 - b. Miosis and ptosis
 - c. Mydriasis and enophthalmos
 - d. Miosis and ptosis
- 4. In a lesion in the optic radiation involving the Meyers loop causes which of the following
 - a. Homonymous heminaopia
 - b. Superior quadrantionopia
 - c. Central scotoma
 - d. Bilateral hemianopia
- 5. In a lesion in which of the following would lead to internuclear ophthalmoplegia
 - a. Lateral lemniscus
 - b. Medial longitudinal fasciculus
 - c. Parapontine reticular fibres
 - d. Occipital lobes
- 6. In a patient with multiple bilateral nasal polyps with x ray showing opacity in the Para nasal sinuses .The treatment consists of all of the following except
 - a. Antihistamines
 - b. Corticosteroids
 - c. Amphoterecin B
 - d. Epinephrine
- 7. An 18-year-old boy presented with repeated epistaxis and there was a mass arising from the lateral wall of his nose extending into the nasopharynx. It was decided to operate him. All of the following are true regarding his management except
 - a. Requires adequate amount of blood to be transfused
 - b. A lateral rhinotomy approach may be used
 - c. Transpalatal approach used
 - d. Trans maxillary approach

- 8. Which is the best rinsing solution that can be used in the extra capsular cataract extraction
 - a. Ringer lactate
 - b. Normal saline
 - c. Balanced salt solution
 - d. Balanced salt solution with glutathione
- 9. The oldest cells in a lens are present in
 - a. Anterior capsule
 - b. Posterior capsule
 - c. Nucleocortical junction
 - d. Nucleus
- 10. A patient presented with a 15 days history of proptosis in his right eye. His vision was found to be 6/12 in that eye, and he complained of pain on eye movement. There was difficulty in upward and downward gaze movements. Ultrasound and CT scans showed a cystic lesion with hyperdense opacity within it, located in the superior oblique muscle. The diagnosis is
 - a. Cysticercosis cellulosae
 - b. Orbital abscess
 - c. Hemangioma
 - d. Dermoid
- 11. Recurrent chalazion is predisposed to develop
 - a. Basal cell carcinoma
 - b. Adenocarcinoma
 - c. Squamous cell carcinoma
 - d. Epidermoid carcinoma
- 12. In a patient hoarseness of voice was found to be having pachydermis larynges .All of the following are true except
 - a. It is a hyperkeratotic lesion present within the anterior 2/3rd of the vocal cords
 - b. It is not premalignant
 - c. Diagnosed is made by biopsy
 - d. On microscopy it shows acanthosis and hyperkeratosis
- 13. In a patient presenting with well defined rash with scales over the elbows and the knees. Which of the following simple bedside test would help in coming to a diagnosis
 - a. Tzank smear
 - b. Auspitz sign
 - c. Split skin smear
 - d. Examination under KoH solution.
- 14. Treatment of pustular psoriasis is
 - a. Hydroxyurea
 - b. Retinoids
 - c. Thalidomide
 - d. Steroids
- 15. In a patient presenting with nodulocystic lesions the treatment would include
 - a. Retinoids
 - b. Antibiotics
 - c. Steroids

contribute questions /choices /answers or explanations by using this form (click here a new window will open)

- 16. A woman presented with an itchy lesion below her right breast. On examination it was found to have well formed ring scales. The diagnosis is
 - a. Candida

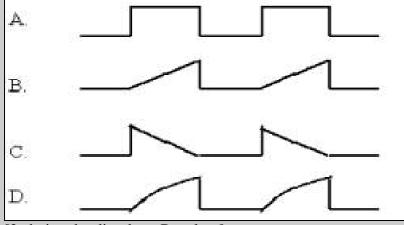
- b. Trichophyton rubrum
- c. Lichen planus
- d. Bacterial infection
- 17. Flourescein angiography is used to identify lesions in all of the following except
 - a. Retina
 - b. Iris
 - c. Lens
 - d. Optic nerve head
- 18. In a patient presenting with hemoptysis the x-ray was found to be normal. The investigation done to aid in diagnosis is.
 - a. Helical CT scan
 - b. High resolutions CT scan
 - c. Bronchoscopy
 - d. MRI
- 19. A patient suffering from HIV came with history of difficulty in breathing. The X ray showed the parahilar region to be widened. But there was no adenopathy or effusion. The likely cause of his problem is
 - a. Pneumocystis carinii pneumonia
 - b. Kaposi's sarcoma
 - c. Tuberculosis
 - d. CMV
- 20. In a patient with mitral stenosis will show all of the following findings on x-ray except
 - a. Raising up of the left bronchus
 - b. Shadow in shadow appearance
 - c. Kink in the esophagus in barium swallow studies
 - d. Obliteration of retrosternal shadow on lateral x ray
- 21. In a patient with air embolism all of the following are true except
 - a. TEE (transesophageal echo) is the most sensitive investigation
 - b. It should be measured over a continous cycle
 - c. It can calculate the volume of the air
 - d. It interferes with Doppler readings when they are used together
- 22. A 60-year man gives a 10-year history that he suspects his neighbours and he feels that whenever he passes by they sneeze and plan against behind his back. He feels that his wife has been replaced by a double and calls police for help. He is quite well groomed, alert, occasionally consumes alcohol. The likely diagnosis is
 - a. Paranoid personality
 - b. Paranoid schizophrenia
 - c. Alcoholic hallucinations
 - d. Dementia
- 23. A 66-year-old lady is brought in by her 6 children saying that she has gone senile. Six months after her husbands death she has become more religious, spiritual and gives lot money in donation. She is occupied in too many activities and sleeps less. She now believes that she has a goal to change the society. She does not like being brought to the hospital and is argumentative on being questioned on her doings. The diagnosis is
 - a. Manic excitement
 - b. Brief reaction
 - c. Dementia
 - d. Depression
- 24. A teacher complains that a 9-year-old child does not pay attention in the class, gets distracted very fast and also disturbs and distracts the other students. The diagnosis is
 - a. Autism
 - b. Attention deficit hyperkinetic disease
 - c. Conduct disorder

- 25. A patient is brought with a 6 months history of odd behaviour. There is a history of a family member having disappeared some years back. He seems to be talking to himself and sometimes muttering to himself loudly. The diagnosis
 - a. Depression
 - b. Schizophrenia
 - c. Paranoia
 - d. Mania
- 26. Regarding Temporo mandibular joint least vascularity is seen in which of the following
 - a. Anterior portion
 - b. Central part
 - c. Posterior part
 - d. Articular cartilage
- 27. Protonopia implies complete abnormality in which of the following colours
 - a. Red
 - b. Blue
 - c. Green
 - d. Yellow
- 28. When chorionic villous biopsy is done before ten weeks it causes which of the following adverse effects
 - a. Fetomaternal haemorrhage
 - b. Cardiac defects
 - c. Limb defects
 - d. Renal defects
- 29. In a patient with red degeneration all of the following are true except
 - a. It occurs as its outgrows its blood supply
 - b. It presents with pain abdomen and nausea
 - c. Surgery is required in treatment
 - d. It occurs only during pregnancy
- 30. The compliment is fixed best by which of the following immunoglobulins
 - a. IgG
 - b. IgM
 - c. IgA
 - d. IgD
- 31. Regarding the HMG CoA reductase inhibitors all of the following are true except
 - a. The CNS accumulation of drugs Simvastatin and Lovastatin is high and it is less for Provastatin and Fluvastatin
 - b. Simvastatin is extensively metabolised and Provastatin is least
 - c. Bioavailability is minimally modified when Provastatin is taken along with food
 - d. Fibrinogen levels are increased by Provastatin
- 32. All of the following have proximal myopathy except
 - a. Myotonic dystrophy
 - b. Spinomuscular atrophy
 - c. Polymyositis
 - d. Ducchene muscular dystrophy
- 33. Skeletal maturation depends most upon

- a. Growth hormone
- b. Thyroxin
- c. Testosterone and estrogen ratio
- d. Cortisol
- 34. Toxoplasmosis in the foetus can be best confirmed by
 - a. IgG antibodies against Toxoplasma in the mother
 - b. IgM antibodies against toxoplasma in the Foetus
 - c. IgG antibodies against toxoplasma in the mother
 - d. IgG antibodies against toxoplasma in the foetus
- 35. Which of the following branches of External carotid artery is arising from the medial side
 - a. Superior Thyroid
 - b. Ascending pharyngeal
 - c. Internal maxillary
 - d. Superior Lingual
- 36. In a patient with medial condyle fracture with injury to a nerve passing by leads to all of the following except
 - a. Weakness of adduction of fingers
 - b. Ulnar deviation and wrist flexion affected
 - c. Total paralysis of 4th and 5th fingers
 - d. Sensory loss over (...)
- 37. A patient rameshwar presented with weakness of hand over a past few months with atrophy of the thenar eminence on examination. Which of the following nerves is implicated
 - a. Ulnar
 - b. Median
 - c. Radial
 - d. Axillary
- 38. Mental foramen is closely related to which of the following
 - a. 2nd premolar
 - b. 1st molar
 - c. 1st molar maxillary
 - d. Canines of mandible
- 39. To give inferior alveolar nerve block the nerve is approached medial to pterygomandibular raphe between the buccinator and
 - a. Temporalis
 - b. Internal pterigoid
 - c. Superior pharyngeal constrictor
 - d. Middle pharyngeal constrictor
- 40. Blood supply to the first two cms of duodenum is from all of the following except
 - a. Supradoudenal
 - b. Gastrodoudenal
 - c. Hepatic
 - d. Superior pancreaticodoudenal
- 41. All of the following are tributaries anatomising with cavernous sinus except
 - a. Superficial middle cerebral vein
 - b. Superior petrosal
 - c. Inferior ophthalmic
 - d. Sphenoparietal veins
- 42. In a mutation if valine is replaced by which of the following would not result in any change in the amino acid
 - a. Proline

- b. Glycine
- c. Aspartic acid
- d. Leucine
- 43. A mutation in the codon, which causes a change in the amino acid being coded, is referred to as
 - a. Missense mutation
 - b. Recombination
 - c. Somatic mutation
 - d. Mitogenesis
- 44. In a patient with starvation for 72 hours which of the following would be seen
 - a. Increased ketosis due to breakdown of fats
 - b. Increased gluconeogenesis by muscle protein breakdown
 - c. Increased Glycogenolysis
 - d. Increased glycosis
- 45. Which of the following membranes would be having highest protein content
 - a. Inner mitochondrial membrane
 - b. Outer mitochondrial membrane
 - c. Plasma membrane
 - d. Myelin sheath
- 46. The presence of lone pair on the oxygen in water molecule results in
 - a. Makes water apolar solvent
 - b. Slightly positive charge
 - c. Slightly negative charge
 - d. Covalent bond in ice
- 47. Defect in folding proteins would result in a clinical disease in which of the following
 - a. Myopia
 - b. Hypothyroidism
 - c. Migraine
 - d. Kuru
- 48. When deoxyhemoglobin gets converted into oxyhemoglobin the changes seen would include
 - a. Haemoglobin becomes more acidic by accepting protons
 - b. Increased binding of 2,3 DPG
 - c. Increased binding to glutathione
 - d. Increased formation of formation of Carbamino compounds
- 49. In alkaptonuria there is increased pigmentation in all of the following except
 - a. Eves
 - b. Nose
 - c. Ear
 - d. Articular cartilage
- 50. The transfer of iron from sertoli cells to adluminal germ cells is by which of the following
 - a. Transferrin
 - b. FSH
 - c. Androgen binding protein
 - d. Sulfated glycoprotien
- 51. All of the following cross cell membrane easily except
 - a. Glucose
 - b. Glucose 6 phosphate
 - c. Nitric oxide
 - d. Carbon monoxide

- 52. Viscosity in synovial fluid depends upon
 - a. Chondoroitin sulphate
 - b. Hyaluronic acid
 - c. Keratin sulphate
- 53. All of the following are extracellular proteins except
 - a. Laminin
 - b. Integrin
 - c. Collagen
 - d. Elastin
- 54. Anomeric c-atom is seen in which of the following
 - a. Glycine
 - b. Alanine
 - c. Valine
 - d. Leucine
- 55. Homoestatic mechanisms in a body system depends upon all of the following except
 - a. Value of controlled variable is compared to the reference value
 - b. Value of controlled variable oscillates near a set point
 - c. Positive feedback stabilizes system
 - d. Values revolve around the mean
- 56. Which of the following stimulus (equal strength) is least likely to cause a nerve stimulation [action potential].



[2 choices by dinesh p, Banglore]

- 57. On ascending to a height of 6500 Mts (347 mm Hg). What is the PO2 of inspired moist air
 - a. 53
 - b. 63
 - c. 73
 - d. 83
- 58. In a study, dye ABC is used to measure cardiac output and blood volume. The dye is replaced with a new dye XYZ. A rival pharmaceutical company informs that the dye XYZ diffuses more rapidly out of the capillaries. This would affect the study by
 - a. Normal cardiac output, altered blood volume estimation
 - b. Altered cardiac output and blood volume
 - c. Normal cardiac ouput and blood volume
 - d. Altered cardiac output and normal blood volume
- 59. A substance is present in concentration of 2mg in the afferent arteries and the veins contain 0 mgs and excreted with a concentration of 2mgs in urine. True about the substance is
 - a. It is freely filtered in GFR
 - b. Secreted in cortical nephron
 - c. Impermeable in loop of henle

d. Absorbed in PCT

contribute questions /choices /answers or explanations by using this form (click herea new window will open)

- 60. In a chronic smoker with mild hemoptysis He also gave a history of hypertension and obesity. Lab data showed raised ACTH levels, which were not suppressed by dexamethazone. The cause for the Cushings syndrome in the patient is
 - a. Pituitary adenoma
 - b. Ectopic ACTH
 - c.
- 61. In a patient with BPH all of the following are used except
 - a. Flutamide
 - b. Finasteride
 - c. Testosterone
 - d. DES
- 62. Acute lung injury includes all of the following except
 - a. Aspiration
 - b. Toxic gas inhalation
 - c. Cardiopulmonary bypass with heart lung machine
 - d. Lung contusion
- 63. All of the following are seen in a patient with cystic fibrosis except
 - a. Metabolic acidosis
 - b. Steatorrhoea
 - c. Hypochloremia
 - d. Reccurent pneumonias
- 64. Which of the following is most commonly associated with uvietis
 - a. Still 's disease
 - b. Pauciarticular juvenile rheumatoid arthritis
 - c. Polyarticular juvenile rheumatoid arthritis
 - d. Rheumatoid arthritis
- 65. A lady with 2 children presented with a history of ammenorrhea and galactorrhea over the past 12 months. The likely diagnosis is
 - a. Pregnancy
 - b. Pituitary tumour
 - c. Sheehans syndrome
 - d. Hypothyroidism
- 66. The most common cause of Addison disease is
 - a. Tuberculosis
 - b. Autoimmune adrenelitis
 - c. Meningococcal septicaemia
 - d. Malignancy

Discuss PG entrance questions at our "Question Forum"

Visit our message board for any query on pre pg examination

- 67. In an accident there was rupture of the pituitary stalk. This would lead to all of the following except
 - a. Hyperprolactenimia
 - b. Diabetes Insipidus
 - c. Hypothyroidism
 - d. Diabetes Mellitus

- 68. In a patient with NIDDM which of the following is seen
 - a. Ketosis commonly occurs on stopping treatment
 - b. There are increased levels of insulin in blood
 - c. Pancreatic beta cells stop producing insulin
 - d. Hypercholestrolemia never occurs
- 69. Necrotizing papilitis is seen in all of the following except
 - a. Salicylate poisoning
 - b. Renal vascular thrombosis
 - c. PNH
 - d. Diabetes Mellitus
- 70. A chronic alcoholic presented to the casualty with altered sensorium. His blood sugar level was normal. Which of the following is the treatment to be given
 - a. IV dextrose 5%
 - b. IV dextrose 50%
 - c. Inj Vitamin B1
 - d. IV Normal saline
- 71. In the treatment of syphilis which of the following is the best mode of follow up to ensure that the patient is responding to treatment
 - a. FTA-Abs
 - b. TPHA
 - c.
- 73. To say twin discordance the difference in the two twins should be
 - a. 25% with the larger twin as index
 - b. 15% with the smaller twin as index
 - c. 25% with the smaller twin as index
 - d. 15% with the larger twin as index
- 74. If the mother is infected with hepatitis B virus and is HbsAG positive at 32 weeks of pregnancy. To prevent neonatal infection which of the following needs to be given to the newborn
 - a. Hepatitis B vaccine
 - b. Human immunoglobulins
 - c. Hepatitis B vaccine + Immunoglobulins
 - d. Immunoglobulins followed by vaccine 1 month later if HbsAG negative
- 75. A full term baby exclusively breast fed, at the end of 1 week was passing golden yellow soft stools, and was found to be having adequate hydration and with no abnormality on systemic examination. The weight of the neonate at the end of 1 week is just the same as it was at birth, the paediatrician should now advise
 - a. Start top feeds
 - b. Oral solutions along with breast-feeding
 - c. Investigate for late lactic acidosis
 - d. Reassure the mother that there is nothing abnormal
- 76. A 2-year child with Vitamin D resistant rickets was found to have the following lab data on investigation. Ca2+ 9mgs/dl, phosphate 2.4 mgs/dl, alkaline phosphate 1041 IU and immunocytochemical studies showed parathormone to be 59 units. The probable diagnosis is
 - a. Hypophosphetemic rickets
 - b. Vitamin D dependant rickets
 - c. Hyperparathyroidim
 - d. Distal renal tubular acidosis
- 77. Skeletal maturation depends most upon
 - a. Thyroxin
 - b. Growth hormone

- c. Testosterone/Estrogen ratio
- d. Cortisone
- 78. All of the following are ductus dependent congenital heart diseases except
 - a. Transposition of great vessels with intact septum
 - b. Truncus arteriosis
 - c. Obliterated aortic arch syndrome
 - d. Hypo plastic left ventricle
- 79. Transient tachypnea of new born (TTN) is commonly seen in which of the following situations
 - a. Full term requiring ceasarian section
 - b. Term requiring forceps
 - c. Term requiring venthouse
 - d. Premature with vaginal delivery
- 80. In rentrolental fibroplasias the most important association has been with
 - a. Intrauterine infection
 - b. Low birth weight
 - c. Meconium aspiration
 - d. Prolonged labour
- 81. If the mother has been exposed to Dethyl stibesterol during pregnancy. All of the following features may be seen the child after birth except
 - a. Vaginal adenosis
 - b. Malformation of the vagina and uterus
 - c. Microglandular hyperplasia
 - d. Clear cell carcinoma
- 82. In which of the following sterilization procedures is best reversible
 - a. Pomeroys technique
 - b. Irwinne's technique
 - c. Laproscopic placement of sialatic bands
 - d. Laproscopic placement of Hulka clips
- 83. A neonate with severe anaemia and hepatosplenomegaly died after birth. Which of the following is the cause for his anaemia
 - a. Alpha thallessima
 - b. Beta thallessemia
 - c. Hereditary spherocytosis
 - d. Sickle cell anaemia
- 84. Which of the following is responsible for maintaining the structure of the RBC membrane
 - a. Spectrin
 - b. Fibrin
 - c. Integrin
- 85. Pap smear would be useful in all of the following conditions except
 - a. Gonococcal infection
 - b. Human papilloma virus
 - c. Trychomoniasis
 - d. Inflammatory changes
- 86. On examination of cervix after staining with acetic acid would help to identify all the following showing stain except
 - a. Squamous metaplasia
 - b. Carcinoma in situ
 - c. Cervical dysplasia
 - d. Cervical polyp

AIIMS MD/MS ENTRANCE EXAMINATION QUESTION PAPER 12th May 2002 @aippg.com

Visit our AIIMS section (click here)

- 87. On performing per vaginal examination the fingers could feel the anterior fontanelle and the superior orbital ridges. The presentation is
 - a. Vertex
 - b. Brow
 - c. Deflexed
 - d. Extended
- 88. In excitation contraction coupling in smooth muscle true is
 - a. The presence of intracellular calcium is essential to cause contraction
 - b. Presence of troponin is essential
 - c. Phosphorylation of actin occurs
 - d. Increased calcium in sarcoplasmic reticulum causes sustained contraction
- 89. All of the following are present in mucosa of small intestine except
 - a. Paneth cells
 - b. Goblet cells
 - c. Neck mucosa cells
 - d. Stem cells
- 90. In study to measure BP 2 students Sameer and Rahul are conducting a study on a dog. Sameer measure BP using a mercury sphygmanometer on the right femoral artery and Rahul measures using a pressure transducer and pulse tracing on the left femoral artery. Both get a value of 100 mm Hg. After giving Inj of 30micrograms of epinephrine they measure the BP again. Sameer obtains a value of 130 mm Hg and rahul 120 mm Hg. Discrepancy in values is explained by
 - a. Right femoral artery is more sensitive to epinephrine
 - b. Falsely high values at low pressures in pulse tracings
 - c. Falsely low values at high pressures in pulse tracings
 - d. Diastole period is affected by the ventricular filling
- 91. In a patient CVP and Intra arterial pressure were monitored. During the monitoring the patient suddenly developed an attack of supra ventricular Tachycardia. Changes seen in the pressure readings due to the effect of Tachycardia are
 - a. Increased CVP and decreased BP
 - b. Increased CVP and BP
 - c. Decreased CVP and increased BP
 - d. Decreased CVP and BP
- 92. A cardiologist asks for measurement of electromechanical systole QS2 and left ventricular ejection time LVET, and pre-ejection period. The technician doing the study informs the cardiologist that the carotid transducer measuring pressure is not functioning. Which of the following cannot be measured
 - a. OS2
 - b. LVET and PEP
 - c. QS2 and LVET
 - d. QS2 and PEP
- 93. Which of the following is involved is in metastasis cascade of
 - a. Fibronectin
 - b. E-Cadherin
 - c. Type IV collagenase
 - d. Tyrosine kinase
- 94. Gastrointestinal stromal malignancy arises from which of the following
 - a. Smooth muscle
 - b. Interstial cells

- c. Nerve cells of cajal
- d. Vascular Endothelium
- 95. In tumour lysis syndrome all of the following are seen except
 - a. Hyperkalemia
 - b. Hypercalcemia
 - c. Hyperphosphatemia
 - d. Hypernatremia
- 96. Which of the following is true regarding vascularity of lung
 - a. Hypoxia causes vasodilatation
 - b. Distended capillaries in lower lobe
 - c. Increased perfusion of apical lobe
 - d. Pulmonary resistance is half of the systemic vascular resistance
- 97. Foreign body aspiration in supine position causes which of the following parts of the commonly to be affected
 - a. Apical lobe of right lung
 - b. Posterobasal segment of Left lung
 - c. Apical part of right lower lobe
 - d. Apical left lobe
- 98. Regarding hydatid cyst of lung which of the following is true
 - a. Always associated with cyst in the liver
 - b. Calcification is common
 - c. More common in lower lobe
 - d. Never ruptures
- 99. Myopathy is caused by all of the following except
 - a. Oral Prednisolone
 - b. IV hydrocortisone
 - c. Chloroquine
 - d. Chloramphenicol
- 100. Pancreatitis is caused by all of the following except
 - a. Methyl Dopa
 - b. Corticosteroid
 - c. Furesemide
 - d. Somatostatin
- 101. Gingival hyperplasia, hirsutism, osteomalacia is caused by which of the following drugs
 - a. Carbamazipine
 - b. Sodium Valproate
 - c. Phenytoin
 - d. Furesimide
- 102. Enantiomeric drugs are used in racemic mixtures, which have different pharmacokinetic and pharmacodynamic properties and also vary in the stereoisomeric responses to the receptors. Which of the following drugs is a racemic mixture
 - a. Verapamil
 - b. Dilantin
 - c. Lithuim
 - d. Digoxin

contribute questions /choices /answers or explanations by using this form (click here a new window will open)

- 103. All are used in acute asthma except
 - a. Ipratropium
 - b. Salbutamol
 - c. Montelukast
 - d. Hydrocortizone
- 104. Chlorodiazepoxide used in elderly patients is more likely to cause toxicity due to all of the following reasons except
 - a. Increased receptor sensitivity
 - b. Decreased plasma clearance
 - c. Decreased volume of distribution
 - d. Decreased metabolism
- 105. All of the following are true about beta blockers except
 - a. Atenolol has a longer half life then Metoprolol
 - b. Propranolol potentiates hypoglycemia in diabetics
 - c. Labetalol is a non selective Beta blocker
 - d. Carvidelol is selective Beta-1 blocker and also has vasoconstrictor activity due to alpha 1 adrenergic blocking action
- 106. All of the following are true about Metformin except
 - a. Alcohol potenties increased lactic acidosis along with it
 - b. It does not cause release of insulin
 - c. It inhibits Glycogenolysis and increases peripheral utilization of glucose
 - d. Causes severe hypoglycaemia both in diabetics and non diabetics
- 107. All of the following drugs precipitate hypertensive crisis in phaeochromocytoma except
 - a. Propranolol
 - b. Saralasin
 - c. Phenoxybenzamine
- 108. Which of the following actions are associated with action on u(mu) receptors
 - a. Miosis
 - b. Hypothermia
 - c. Bradycardia
 - d. Diuresis
- 109. Which of the following can be used safely in a carcinoma patient with intractable pain
 - a. Inj Pethidine
 - b. Oral morphine
 - c. Inj ibuprofen
 - d. Inj Ketamine
- 110. Which of the following is specifically avoided in a patient with head trauma
 - a. Diazepam
 - b. Morphine
 - c. Phenobarbitone
 - d. Inj Ketamine
- 111. Antigen presenting cells are all of the following except
 - a. Astrocytes
 - b. Endothelial cells
 - c. Epithelial cells
 - d. Langerhans cells
- 112. Child presented with fever for 2 days, altered sensorium and purpuric rash. BP was 90/60 mm Hg. Which of the following is indicated in the treatment
 - a. I/V artesunate
 - b. I/V Quinine

- c. I/V Penicillin
- d. Chloroquine
- 113. A child was suffering through nephritic syndrome and had hypoalbuminemia, All the following drugs half life is altered due to high protein binding except
 - a. Diazepam
 - b. Morphine
 - c. Tolbutamide
- 114. A patient presented with pain abdomen ataxia constipation. Peripheral blood smear examination showed basophilic stippling of RBC's. He is suffering from poisoning due to
 - a. Iron
 - b. Lead
 - c. Cadmium
 - d. Arsenic
- 115. A patient was brought with history of pyrexia contracted pupils, Hyptotension cyanosis progressing to coma is suspected to be suffering from poisoning due to
 - a. Cannabis
 - b. Dhatura
 - c. Phenobarbitone
 - d. Diphenhydramine
- 116. A bullet which fails to leave the gun on firing but is ejected out with the subsequent shot is
 - a. Dum dum bullet
 - b. Tandem bullet
 - c. Rocketed bullet
 - d. Rickochet bullet
- 117. Sexual asphyxia is associated with which of the following perversions
 - a. Voyeurism
 - b. Masochism
 - c. Sadism
 - d. Fetishism
- 118. Hysteroscopy is useful in all of the following except
 - a. Uterine didelphis
 - b. Infertility
 - c. Still births
 - d. Vaginal bleeding
- 119. All of the following are used in post coital contraception except
 - a. Danazol
 - b. Levonorgestrol
 - c. Ethinyl estradiol
 - d. Misoprostol
- 120. In the management of post partum haemorrhage all of the following can be used except
 - a. Ergometrine
 - b. Carboprost
 - c. Misoprostol
 - d. Mefiprestone
- 121. A child was found to have pauci immune crescentic glomerulonephritis. The treatment to be given in this child is
 - a. Methylprednisolone
 - b. Prednisolone + cylcophosphamide
 - c. Immunoglobulins
 - d. Cylcophosphamide

- 122. Post menopausal estrogen therapy causes increase in which of the following
 - a. Cholesterol
 - b. VLDL
 - c. LDL
 - d. Triglycerides

contribute questions /choices /answers or explanations by using this form (click herea new window will open)

- 123. FSH acts on which of the following cells primarily
 - a. Stromal cells
 - b. Theca cells
 - c. Granulosa cells
 - d. Fibrin cells
- 124. A child presents with hypotonia and hyporeflexia. During its intrauterine period it had been seen that there was polyhydramnios and there was decreased foetal movements. The probable diagnosis is
 - a. Congenital myasthenia
 - b. Spinal muscular atrophy
 - c. Muscular dystrophy
 - d. Congenital Myotonia
- 125. Most common cause of pseudohermophroditism in a female is
 - a. Ovarian dysgenesis
 - b. Congenital adrenal hyperplasia
 - c. Turners syndrome
 - d. PCOD
- 126. A newborn developed encephalitis and fever but there was no rash. Likely etiological agent is
 - a. Meningococci
 - b. Herpes type 2
 - c. Streptococcal infection
 - d. Herpes type 1 infection
- 127. Bad prognostic indicator in ALL is
 - a. Age greater then 1 year
 - b. Leukocyte count <50,000
 - c. Hypoploidy
 - d. Female sex
- 128. The most common site of admantinoma of the long bones is
 - a. Fibula
 - b. Tibia
 - c. Ulna
 - d. Femur
- 129. Which of the following sites is chondroblastoma of the femur likely to occur
 - a. Metaphysis
 - b. Epiphysis
 - c. Diaphysis
 - d. Medullary cavity
- 130. An 8-year boy presented with pain in the arm. X ray of the humerus demonstrated an expansile lesion in the metaphysis with break in the cortex. The likely diagnosis is
 - a. Chondroblastoma
 - b. Unicameral bone cyst
 - c. Aneurysmal bone cyst
 - d. Osteoclastoma

- 131. A torsional injury in the leg would most commonly cause lesion of
 - a. Meniscus
 - b. Collateral ligament
 - c. Enchondral fracture
 - d. Anterior cruciate ligament tear
- 132. Twisting force in the leg would result in injury to all of the following except
 - a. Anterior cruciate ligament
 - b. Capsular tear
 - c. Fibular collateral ligament
 - d. Meniscal tear
- 133. In RNTPC the schedule for sputum examination for category I patients is
 - a. 2,3 and 5 months
 - b. 2,4 and 6 months
 - c. 1.3 and 5 months
 - d. 2,5 and 7 months
- 134. In a plague epidemic all of the following are done except
 - a. Tetracycline prophylaxis to be given
 - b. Isolation of contacts
 - c. Susceptible to be vaccinated
 - d. Surveillance
- 135. In a study on comparison of a common drug(NSAID) and a rare drug (Dypirone) causing disease the attributable(AR) and relative risk (RR) were calculated. It will be found that the
 - a. NSAIDS will have greater AR and RR as compared to Dypirone
 - b. NSAIDS will have lesser RR but greater AR
 - c. There will be no difference between the findings
 - d. NSAIDS will have lesser AR and RR
- 136. True morbidity in a population can be calculated by
 - a. Sentinel surveillance
 - b. Active surveillance
 - c. Monitoring
 - d. Passive surveillance
- 137. Which of the following is best in evaluating the leprosy eradication programme
 - a. Detection of new cases
 - b. The ratio of the multibacillary to the paucibacillary cases
 - c. The ratio of disability as compared to the new cases
 - d. Number of cases lepromin positive
- 138. In a negatively skewed curve
 - a. The mean is less then the median
 - b. The mean is greater then the mode
 - c. The mean is equal to median
 - d. The mean and the mode are equal to 0
- 139. In a Chloroquine resistant zone the presumptive treatment of malaria to be given is
 - a. Chloroquine +primaquine 45mg
 - b. Chloroquine + pyremethamine
 - c. Sulphalene 1000mgs
 - d. Sulphadoxine + pyremethamine
- 140. The drug having most rapid action on leprosy is
 - a. Dapsone
 - b. Rifampicin

- c. Clofazamine
- d. Corticosteroids
- a i p p g . c o m aiims papers
- 141. In a school of 100 students 1 of them developed measles on jan1st. Subsequently 35 children developed measles. Three on 3rd Jan. And the others 2 weeks later. The secondary attack rate of measles is
 - a. 33.5%
 - b. 36.2
 - c. 35%
 - d. 37.5%
- 142. All of the following are associated with the use of DMPA except
 - a. Cyclic bleeding
 - b. Change in quantity and quality of breast milk
 - c. Cyclic bleeding altered
 - d. Increased reproductive tract infection
- 143. Danazol is used in the treatment of
 - a. Breast cysts
 - b. Cyclic mastalgia
 - c. Acyclyic mastalgia
 - d. Fibrous tumour
- 144. The period between primary and secondary case is known as
 - a. Generation time
 - b. Serial interval
 - c. Incubation period
 - d. Multiplying time
- 145. Regarding poliomyelitis all of the following are true except
 - a. Type I is associated with major epidemic
 - b. Type I is responsible for vaccine associated poliomyelitis
 - c. It is difficult to eradicate
 - d. Type I is given in higher quantity as compared to Type2
- 146. A patient presented with stridor, which he developed after an attack of upper respiratory tract infection. On examination he was found to have a 3mm glottic chink .All of the following are used in the management except
 - a. Tracheostomy
 - b. External arrhetenoidopexy
 - c. Teflon injection
 - d. Cordectomy
- 147. Normal anion gap metabolic acidosis is seen in which of the following conditions
 - a. Renal failure
 - b. Diabetic ketoacidosis
 - c. Diarrhoea
 - d. Lactic acidosis
- 148. A 7-year child gave history fever for which she was treated with paracetamol following which the fever subsided. Later she developed seizures and altered sensorium. The urine examination revealed oxalate crystals on microscopy. Blood anion and osmolality gap were increased .The diagnosis is
 - a. Paracetamol poisoning
 - b. Dithelene glycol
 - c. Renal tubular acidosis

- 149. Chondrocalcinosis is seen in which of the following conditions
 - a. Hypervitaminosis D
 - b. Hypoparathyroidism
 - c. Oochronosis
 - d. Rickets
- 150. Endogenous polypeptide decreasing serum calcium levels is
 - a. Calcitonin
 - b. Calcitriol
 - c. Parathormone
- 151. ST elevation is seen in all of the following conditions except
 - a. Constrictive pericarditis
 - b. Ventricular aneurysm
 - c. Coronary artery spasm
 - d. MI
- 152. Which of the following physical signs is seen in a patient with severe aortic stenosis
 - a. Holosystolic murmur
 - b. Diastolic rumble
 - c. Opening snap
 - d. Delayed upstroke of carotid
- 153. In a patient with myocardial infarction the valvular lesion commonly seen is
 - a. Mitral regurgitation
 - b. Aortic regurgitation
 - c. Aortic stenosis
 - d. Septal defect
- 154. A patient had an antero inferior myocardial infarction and was in shock. The reason for the patient being in shock is
 - a. Infarction causing septal defect
 - b. Right ventricular infarction
 - c. Decreased ejection fraction from left ventricle
 - d. Mitral regurgitation
- 155. In a patient vaccinated with Hepatitis B vaccine the serology would reveal presence of which of the following in his serum
 - a. Anti IgM HBcAg
 - b. Anti HbsAG
 - c. Anti IgG HBcAg
 - d. Anti HbeAg
- 156. In a patient with compensated liver cirrhosis presented with history of variceal bleed. The treatment of choice in this patient is
 - a. Endoscopic sclerotherapy
 - b. Liver transplantation
 - c. TIPS (Trans jugular intrahepatic portal shunt)
 - d. Propranolol
- 157. A patient presented with headache and flushing. He has a family history of his relative having died of a thyroid tumour. The investigation that would be required for this patient would be
 - a. Measurement of 5 HIAA
 - b. Measurement of catecholeamines
 - c. Intravenous pyelography
 - d. Chest x ray
- 158. A patient had undergone a renal transplantation 2 months back and now presented with difficulty

breathing. X-ray showed bilateral diffuse Interstial pneumonia. The probable etiologic agent would be

- a. CMV
- b. Herpes virus
- c. Ebstein Barr virus
- d. Varicella
- 159. In a mycetoma foot infection, there are multiple discharging sinuses. The granules in the discharge are
 - a. Pus cells
 - b. Fungal organisms
 - c. Inflammatory cells
 - d. Sulphur granules
- 160. Lateral aberrant thyroid implies
 - a. Congenital thyroid abnormality
 - b. Metastatic foci from primary in thyroid
 - c. Lingual thyroid
- 161. Parathyroid most commonly involves which of the following sites
 - a. Superior parathyroid lobe
 - b. Inferior parathyroid lobe
 - c. In the mediastinum
 - d. In the thyroid
- 162. Features to differentiate parathyroid adenoma from hyperplasia would include which of the following
 - a. Presence of excess chief cells
 - b. Infiltration of capsule
 - c. Identifying hyperplasia involving all 4 glands at surgey in parathyroid hyperplasia
 - d. High levels of parathormone
- 163. Asbestosis of the lung is associated with a all of the following except
 - a. Progression of lesion even after stopping exposure to asbestos
 - b. Nodular lesions involving upper lobe
 - c. Asbestos bodies in sputum
 - d. Mesothelioma
- 164. Actinic keratosis predisposes to which of the following lesions commonly
 - a. Basal cell carcinoma
 - b. Squamous cell carcinoma
 - c. Melanoma
 - d. Freckles
- 165. All of the following are true regarding warthins tumour except
 - a. More common in females
 - b. 10% are bilateral
 - c. Commonly involve the parotid glands
 - d. They arise from the epithelial and the lymphoid cells
- 166. Which of the following mutations in a tumour suppressor agent causes breast carcinoma
 - a. P43
 - b. P53
 - c. P73
 - d. P83
- 167. A female patient presented with a firm mass of 2*2 cms in the upper outer quadrant of the breast. She gives a family history of ovarian carcinoma .The investigation that needs to be done

to assess for mutation in

- a. BRCA2
- b. Her2/Neu gene
- c. P53
- d. C-myc gene
- 168. For comparison grading of pain the scale used is
 - a. Face's scale
 - b. Visual chart
 - c. CHEOPES
 - d. Numerical charts
- 169. Phelps sign is seen in
 - a. Glomus jugulare
 - b. Vestibular shwanoma
 - c. Menniers disease
- 170. Citelli's angle is
 - a. CP angle
 - b. Dural sinus angle
 - c. Solid angle
 - d. Part of Mac Evans triangle
- 171. A child with cervical Ependymoma receives radiotherapy for his treatment. On follow-up he has been found to gain a lot of weight. The cause for his weight gain is
 - a. Steroid induced obesity
 - b. Hypothalamic lesion
 - c. Hypothyroidism
 - d. Pan hypopitiutarism
- 172. In a DNA the coding region reads 5-CGT-3. This would code in the RNA as
 - a. 5-UAG-3
 - b. 5-ACG-3
 - c. 3-GCA-5
 - d. 3-ACG-3
- 173. A 10 year boy presented with polyuria , polydypsia Laboratory data showed (in meq) Na 154 , K 4.5 , serum osmolality 295 Bicarbonate 22 meq. Blood urea was 50 and specific gravity of urine 1.005. Diagnosis is
 - a. Diabetes Insipidus
 - b. Renal tubular acidosis
 - c. Recurrent UTI's
 - d. Barters syndrome
- 174. A lady presented with bilateral nodular lesions on shins. She was also found to have bilateral hilar lymphadenopathy on chest X-ray. Mantoux test reveals induration of 5 mms. Skin biopsy would reveal
 - a. Non caeseating Granuloma
 - b. Vasculitis
 - c. Caeseating Granuloma
 - d. Malignant cells
- 175. In a patient with ascending paralysis there is subsequently respiratory muscle involvement. CSF examination showed albuminocytological dissociation. Treatment to be given is
 - a. Oral Prednisolone
 - b. IV methyl Prednisolone
 - c. IV immunoglobulins
 - d. Cyclosporin

- 176. In a patient presenting with a swelling of the thyroid, the radionuclide scan showed a cold nodule and the ultrasound showed a non cystic solid mass. The management of this patient would be
 - a. Lobectomy
 - b. Hemithyroidectomy
 - c. Eltroxin
 - d. Radio Iodine therapy
- 177. A patient presenting with jaundice the HIDA scan would be most useful for which of the following
 - a. Biliary atresia
 - b. Bile duct carcinoma
 - c. Cholelitihiasis
 - d. Benign biliary disease
- 178. Insulinoma is most commonly located in which part of the pancreas
 - a. Head
 - b. Body
 - c. Tail
 - d. Can be located at head neck or body equally distributed
- 179. In the synthesis of fatty acids the energy is supplied by
 - a. NAD
 - b. NADPH
 - c. FAD
 - d. GTP
- 180. In a patient with frontal lobe abscess pigment released on exposure to UV rays showed red fluorescence. The organism implicated is
 - a. Bacteroids
 - b. Peptostreptococci
 - c. Streptococci
 - d. Provetella
- 181. A patient operated for thyroid surgery for a thyroid swelling later in the evening developed difficulty in breathing. There was swelling in the neck. The immediate management would be
 - a. IV calcium gluconate
 - b. Open the wound sutures in the ward
 - c. Epinephrine inj
 - d. Tracheostomy

contribute questions /choices /answers or explanations by using this form (click herea new window will open)

- 182. Which of the following mechanisms is important in staphylococcal enterotoxin causing vomiting
 - a. Increased activation of camp
 - b. Stimulation of vagal fibres
 - c. Release of IL-4 cytokine
 - d. Increased cGMP
- 183. The diagnosis of rota virus is made by
 - a. Demonstration of Antibody in stool
 - b. Demonstration of antigen in stool
 - c. Direct visualization
 - d. Stool culture
- 184. Toxoplasmosis infection in the foetus can be best diagnosed by

- a. IgM antibody against toxoplasma in foetus
- b. IgG antibodies against toxoplasma in foetus
- c. IgM antibodies in mother
- d. IgG antibodies in mother
- 185. True about V Cholera is
 - a. Pathogenecity of 0139 V.Cholera is due to the presence of the O antigen in it
 - b. One attack of V cholera gives life long immunity
 - c. Affects adults and children with equal propensity in non endemic regions
 - d. V.Cholera survives in the carriers in the inter epidemic period
- 186. Which of the following is associated with hypersensitive pneumonitis
 - a. Asbestosis
 - b. Bysinosis
 - c. Berylliosis
 - d. Silicosis
- 187. Dr. Trehan, was accidentally exposed by a needle stick injury while taking sample of a patient who was HIV positive .The prophylaxis to be given is
 - a. Zidovudine+Lamuvudine for 4 weeks
 - b. Zidovudine+Stamuvudine for 4 weeks
 - c. Ziduvudine+Lamuvudine+Nevirapine for 4 weeks
 - d. Ziduvudine +Lamuvudine +Indinavir for 4 weeks
- 188. Egg shell calcification is characteristically seen in
 - a. Silicosis
 - b. Sarcoidosis
 - c. Asbestosis
 - d. Beryliosis
- 189. A patient presenting with polyuria, pain abdomen, nausea, altered sensorium was found to have bronchogenic carcinoma. The electrolyte abnormality seen in him would be
 - a. Hypocalcemia
 - b. Hypercalcemia
 - c. Hypokalemia
 - d. Hyperkalemia
- 190. A patient presented with a swelling in his right foot with multiple discharging sinuses. The lesion did not respond to antibiotics. The likely etiological agent would be
 - a. Actino-madura
 - b. Nocardia
 - c. Sporothrix
 - d. Madurella mycetoma
- 191. In Video assisted thoracoscopic surgery for better vision the space in the operative field is created by
 - a. Co2 insufflation
 - b. Collapse of ipsilateral lung
 - c. Self retaining retractor
 - d. Rib spacing
- 192. Which of the following malignancies would spread to cervical lymph nodes more commonly
 - a. Nasopharyngeal carcinoma
 - b. Ca Base of tongue
 - c. Glottic Ca
 - d. Transglottic carcinoma
- 193. A patient presented with a 1 by 1.5 cms growth on the lateral border of the tongue. The treatment

indicated in management of this patient is

- a. Laser ablation
- b. External beam radiotherapy
- c. Interstitial Brach therapy
- d. Chemotherapy and Radiotherapy
- 194. A patient presented with a 3.5 cms size lymph node enlargement, which was hard and present in the submandibular region. Examination of the head and neck did not yield any lesion. The next investigation to be done in this patient is
 - a. Triple endoscopy
 - b. Supra vital oral mucosal staining
 - c. Chest X ray
 - d. Laryngoscopy
 - 195. A patient with solitary pulmonary nodule. The best investigation to come to a diagnosis would be
 - a. MRI
 - b. CT scan
 - c. Ultrasound
 - d. Imaging guided FNAC

contribute questions /choices /answers or explanations by using this form (click herea new window will open)

AIIMS PAPERS @aippg.com Inc 2002

Med-PG Entrance Made Easy



AIIMS MD ENTRANCE PAPER nov 18 2001

WITH SUGGESTED ANSWERS.

read our disclaimer before continuing

Last Updated 4 JAN 2002

- 1. Young patient developed painless sudden loss if vision which spontaneously improved over a period of 3 months .what is the most probable diagnosis?
- MACULAR HOLE
- CENTRAL SEROUS RETINOPATHY
- ANGLE GLAUCOMA
- RETINAL DETACHMENT

ANS B

ref: page 194 rao opthalmology selflimiting and recurrent cause allergic, stress and vasomotorinstability. [saurabh gupta]

- 2. Leucoria seen in all EXCEPT
- RETINOBLASTOMA
- CONGENITAL GLAUCOMA
- PERSISTANT HYPERPLASTIC VITREOUS
- FUNGAL ENDOPHTHALMITIS

ANS (B)

- 3. Female patient complains of blurring of vision, was prscribed -0.5D spherical lenses, retinoscopy done at 1m with a plane mirror will cause the image to move in which manner?
- IMAGE MOVES IN DIRECTION OF MIRROR
- IMAGE MOVES IN THE OPPOSITE DIRECTION
- NO MOVEMENT OF THE IMAGE
- SCISSORS REFLEX IS SEEN

ANS-(A)

- 4. What is the most common eye manifestation of allergy to tubercular bacilli?
- KOEPPES NODULES
- POSTERIOR SCLERITIS
- PHLYCTENULAR CONJUNCTIVITIS
- OPTIC NEURITIS

ANS - (C) [param,indore]

Harrison-----"Tuberculosis may cause chorioretinitis, uveitis, panophthalmitis, and painful hypersensitivity-related PHLYCTENULAR CONJUNCTIVITIS [aman jindal]

5. What is the diagnosis for ropy discharge from the eyes, along with itching, which occurs every summer?

- VERNAL CATARRH
- BACTERIAL CONJUNCTIVITIS
- TRACHOMA
- PHLYCTENULAR CONJUNCTIVITIS

ANS (A)

- 6. Which wall is most often fractured in a blow out fracture of the orbit due to fisticuff injury?
- SUPERIOR
- INFERIOR
- MEDIAL
- LATERAL

ANS (B)

- 7. Which of these is NOT useful in arriving at a diagnosis of moderate papilledema in a patient of head injury?
- IMPAIRED PUPILLARY REFLEX
- HYPEREMIA
- FILLING OF THE PHYSIOLOGICAL CUP
- BLURRING OF THE MARGINS

ANS (A)

- 8. What is represented by ETDRS in a diabetic vision chart?
- ELECTIVE TREATMENT FOR DIABETIC RETINOPATHY SCALES
- EXTENDED RX FOR DIABETES REVIEW STUDY
- EARLY TREATMENT DIABETIC RETINOPATHY STUDY
- EYE TEST DRUM REVIEW STUDY

ANS (C) [kunnal batra,jhansi; Pinaki sensarma,kolkata, Jinesh Thomas,Ernakulam, Saurabh gupta, Dr. Vaibhav Jain,Raipur and others]

The Early Treatment Diabetic Retinopathy Study (ETDRS) evaluated the effectiveness of laser treatment for the leaking phase of diabetic retinopathy. Patients with macular edema (leaking near or within the center part of the retina, that part which is used for reading, driving etc, see photo), were randomly assigned to receive either laser treatment to the leaking microaneurysms or were simply observed without treatment. The results showed that timely laser treatment reduced the risk of moderately severe visual loss by about three-fold at three years after treatment and significantly increased the likelihood of moderate visual gain. More importantly, this study provides the treating retinal specialist with a detailed guide as to when laser therapy is necessary based upon the location of leaking areas. With this knowledge, we can treat patients at the appropriate time so as to prevent vision loss and conversely, avoid unnecessary treatment for those for whom it is not beneficial. [bhavna, jaipur]

- 9. What drug can be used that will provide only mydriasis and no cycloplegia, for a fundus examination in a young adult patient?
- ATROPINE OINTMENT
- PHENYLEPRINE
- HOMATROPINE
- TROPICAMIDE

ANS (B)

10. Which of these is NOT caused by amphotericin B?

- •AZOTEMIA
- •GLOMERULONEPHRITIS
- HYPOKALEMIA
- •RENAL TUBULAR ACIDOSIS

ANS (B)

11. Ingestion of what product by the mother may cause the infant to have cleft palate, spina bifida and an (ASD doubtful)?

- •ISOTRETINOIN
- •VALPROATE
- PHENYTOIN
- •CARBAMAZEPINE

ANS (B)

12. What is the most common cardiac defect caused due to lithium?

- •EBSTEINS ANOMALY
- •HOCM
- AORTIC ANEURYSM
- •EISENMENGER SYNDROME

ANS (A)

13. A man is arrested for possession of narcotics, the culprit is found to have black tongue. What is likely to have been the substance of abuse?

- •HEROIN
- •COCAINE
- •CANNABIS
- ARSENIC

ANS (B)

14. A 25 yr old male experienced severe flushing, fall in blood pressure after intake of alcohol .The above described attack can be precipitated by the simultaneous intake of all the following drugs along with alcohol EXCEPT which?

- •CEFAMANDOLE
- •METRONIDAZOLE
- DEXAMETHASONE
- •CHLORPROPAMIDE

ANS (C)

15. A patient with H/O asthma develops respiratory tract infection .He is on theophylline, which of the following antibiotics may precipitate theophylline toxicity?

- ERYTHROMYCIN
- •SPARFLOXACIN

- •AMPICILLIN
- •COTRIMOXAZOLE

ANS (A)

16. In which condition is granulomatous vasculitis NOT seen?

- •MICROSCOPIC POLYANGIITIS
- •WEGENERS GRANULOMATOSIS
- **•GIANT CELL ARTERITIS**
- •CHURG STRAUSS SYNDROME

ANS (A)

- 17. A 30 year old suffers from nephrotic syndrome, has been on steroids for 14 years. Has bilateral difficulty in abduction and internal rotation of the hip. Attempt to flex results in abduction. What is the cause?
- •AVASCULAR NECROSIS OF FEMUR HEAD
- •SEPTIC ARTHRITIS
- •RENAL OSTEODYSTROPHY
- •HETEROTOPIC CALCIFICATION

ANS (A)

- 18. In which of these conditions in elevated HCG level NOT seen?
- •CHORIOCARCINOMA
- •POLYEMBRYOMA
- •ENDODERMAL SINUS TUMOR
- •EMBRYONAL CARCINOMA

ANS (C)

Harrison-- Endodermal sinus tumor is the malignant counterpart of the fetal yolk sac and is associated with secretion of AFP. Pure embryonal carcinoma may secrete AFP, or hCG, or both; this pattern is biochemical evidence of differentiation.[Dr Jindal]

- 19. What could be the cause of tall QRS with coarse features and hepatosplenomegaly?
- •GLYCOGEN STORAGE DISEASE TYPE II
- •MARFANS SYNDROME
- ROMANO WARD SYNDROME
- •POMPES DISEASE

ANS (D) [param,indore]

- ref. Harrison 15th pg 2288,Pompe's disease (GSD 2 are of 4 types so pompe's is specific ans.) Har 14 th 2182
- 20. What is the rx for torsades de pointes in a patient who has had a prolonged QT interval since birth?
- •MAGNESIUM SULPHATE

- •OVERDRIVE PACING
- •ISOPROTERENOL
- •METAPROLOL

ANS (D)

Har14 th 1273

- 21. Which of these is NOT a congenital myopathy?
- •CENTRAL CORE DISEASE
- •NEMALINE DYSTROPHY
- •CENTRAL NUCLEAR DYSTROPHY
- **•**Z BAND MYOPATHY

ANS (D) [sivasubramanian coimbatore, param indore]

(Har14th 2477)

- 22. In which of these conditions may CPK be raised?
- •MUSCLE DISEASE
- •LIVER CIRRHOSIS
- •BILIARY COLIC
- •AMYOTROPHIC LATERAL SCLEROSIS

ANS (A)

- 23. Which of these following does NOT require the drug dose to be reduced in a patient having hypertension, serum urea 55, serum creatinine 5.6
- •INH
- RIFAMPIN
- •PYRAZINAMIDE
- •ETHAMBUTOL

ANS (B)

- 24. What drug should be avoided in the case of an HIV patient who is receiving zalcitabine, indinavir and lamivudine?
- •INH
- RIFAMPIN
- •PZA
- •ETHAMBUTOL

ANS (B)

- 25. What is NOT true about multiple myeloma?
- •MORE IN THOSE OVER 50 YEARS
- •CLONES OF PLASMA CELLS
- •BENCE JONES PROTEINS ARE ABNORMAL WHOLE IG IN URINE
- •THERE IS A PREDISPOSITION TO AMYLOIDOSIS

Λ N	0	(0)	
AN	10 ((U)	l

26. What is the likely diagnosis in a patient who has low back ache, L3 tenderness, and the following data: proteins 8.9, a-g ratio 2.9/5.9, serum creat 5.5, TLC 4500, DLC neutrophil55, lymphocyte40, eosinophil2: Urea was 93 and serum creat was 1.2.ESR was 90 mm

- •WALDENSTROMS MACROGLOBULINEMIA
- •MULTIPLE MYELOMA
- AMYLOIDOSIS
- BONE SECONDARIES

ANS (B) [Dr Anuj ,Hubli]

- 27. Patient has target cells, nucleated RBCs, microcytic hypochromic anemia and a positive family history; what is the investigation of choice?
- •COOMBS TEST
- **•OSMOTIC FRAGILITY**
- •Hb ELECTROPHORESIS
- •SUCROSE LYSIS TEST

ANS (C)

- 28. Which of these is NOT a clinical feature of hypercarbia?
- •MIOSIS
- COLD CLAMMY EXTREMITIES
- •BRADYCARDIA
- •HYPERTENSION

ANS (B,C)

click here(new window will)

- 29. A 25 year old male has a mantoux of 14 x 17, weight loss, off and on fever, and hemoptysis for 4 months; sputum is negative for AFB, ESR is raised; what is the likely diagnosis?
- •PTB
- VIRAL PNEUMONIA
- •FUNGAL PNEUMONIA
- •BRONCHOGENIC CARCINOMA

ANS (A)

- 30. What is NOT true about prion disease?
- •10% HAVE MYOCLONUS

- CAUSED BY AN INFECTIOUS PROTEIN
- **•DEMENTIA IS UNIVERSAL**
- •BRAIN BIOPSY IS DIAGNOSTIC

ANS (C) AND (A)

- 31. What is the likely diagnosis in a 25 year old who develops hematuria after 3 days of URI?
- •IgA NEPHROPATHY
- •PSGN
- •HSP
- •HUS

ANS (A)

- 32. An individual who underwent renal transplantation one year ago is found positive for HBsAg and HCV. Rx with which of the following will give this patient maximum benefit?
- •LAMIVUDINE AND IFN
- •LAMIVUDINE ALONE
- •RIBAVARINE
- •IFN

ANS (B) [vikas, jipmer; Dr. Binit Shekhar, Jamshedpur, Jitendra Agrawal, Gwalior]

As lamivudine is beneficial for chr.hep.B(replecative phase)& here in this question there is no serum marker of replecative phase i.e. HBeAg & HBV DNA in serum or intrahepatic HBcAg.Secondly,Lamivudine has got no role in the t/t. of HCV.Whereas Interferon is effective in t/t. of both HBV & HCV.REFF.page-1698(Last para.)1699(1st.para)1700(2nd.para)1701(t/t.of chr.hcv.) Harrison,14th edition-IInd VOL.2

Ref: Harrison 1745 15th edition

- 33. In which condition should propranolol NOT be used?
- ASTHMA
- PANIC ATTACK
- •PREMATURE VENTRICULAR CONTRACTIONS
- •HYPERTROPHIC CARDIOMYOPATHY

ANS (A)

- 34. Which of these is NOT a CNS anomaly seen in HIV?
- PERIVASCULAR INFILTRATION
- •MICROGLIAL NODULES
- VASCULAR MYELOPATHY OF THE POSTERIOR COLUMN
- •TEMPORAL LOBE INVOLVEMENT

ANS (D)

35. What is NOT true regarding toxoplasmosis?

- •IgG INDICATES CONGENITAL INFECTION
- •MOST INFECTIONS ARE ANTHROPONOTIC
- •ADULT INFECTIONS ARE MAINLY SYMPTOMATIC
- •TOXO ENCEPHALITIS OCCURS IN IMMUNOCOMPETENT PERSONS

ANS (C) (corrected question)

- 36. What is NOT true regarding an adult hemophiliac who visits a dentist?
- •CRYOPRECIPITATE MAY BE NEEDED
- •DOSE OF LIDOCAINE REQIIRED IS INCREASED
- •HIV SCREENING IS REQUIRED
- •MONITORED GA CARE TO BE GIVEN

ANS (B)

aippg

- 37. What is NOT true about fibrolamellar cancer of liver?
- NOT MORE IN MALES
- **•BETTER PROGNOSIS**
- •AFP IS RAISED OVER 1000
- **•SEEN IN YOUNGER AGE G ROUP**

ANS (C)

- 38. Which of these is adult PCKD associated with?
- FUSIFORM ABDOMINAL ANEURYSM
- •BERRY ANEURYSM
- SACCULAR ANEURYSM OF ASCENDING AORTA
- •ANEURYSM OF THE ARCH OF AORTA

ANS (B)

- 39. 18 year old boy presents with massive hematemesis, spleen is evidently enlarged upto the umbilicus. He is then found to have varices on esophagoscopy. What could be the diagnosis?
- BUDD CHIARI
- •VENO OCCLUSIVE DISEASE
- NON CIRRHOTIC PORTAL FIBROSIS
- •CIRRHOSIS OF THE LIVER

ANS (C)

- 40. what is NOT true with regard to the adult polycystic kidney?
- •HEMATURIA

- •HYPERTENSION IS RARE
- •AUTOSOMAL DOMINANT TRANSMISSION
- •CYSTS ARE SEEN IN THE LIVER, SPLEEN AND PANCREAS

ANS (B)

- 41. 18 yr old presents with massive hematemesis; history of fever for the past 14 days; rx with drugs; moderate spleen present; diagnosis?
- •NSAID INDUCED DUODENAL ULCER
- **•DRUG INDUCED GASTRITIS**
- •ESOPHAGEAL VARICES
- PORTAL HYPERTENSION

ANS (C)

- 42. A 25 year old male with no previous cardiac complaints presents with arrhythmias. He gives a recent history of binge drinking. What is the pathology likely in this patient?
- ATRIAL FIBRILLATION
- SUPRAVENTRICULAR TACHYCARDIA
- •VENTRICULAR ECTOPICS
- •ATRIAL FLUTTER

ANS (A)

click here(new window will)

- 43. which condition may cause hypothalamic hypogonadism?
- •FROLICH SYNDROME
- •FOSTER KENNEDY SYNDROME
- •KALLMAN SYNDROME
- •FRAGILE X SYNDROME

ANS (C)

- 44. What is the next line of management for a 25 year old woman who develops acute pulmonary embolism?
- •THROMBOLYSIS
- **•LMW** HEPARIN
- **•ORAL ANTICOAGULANTS**
- •IVC FILTER

ANS (A)

45. A 30 yr old male patient presented with H/O dizziness, vertigo, diplopia, dysphagia, weakness on the right side of the body, along with Horners syndrome on the same side. Loss of pain and temperature sensations on the left side was noted. Patient also has loss of memory. The artery most likely to be involved in the condition described above is?

- •ANTERIOR INFERIOR CEREBELLAR
- **•POSTERIOR INFERIOR CEREBELLAR**
- •MIDDLE CEREBRAL
- SUPERIOR CEREBELLAR

ANS (B) [bhavna, shimla]

Harrison 14th This is Lateral medullary syndrome d/t involvement of any of the 5 vessels Viz: Vertebral, Posterior Inferior cerebellar, Sup/meddle or Inferir medullary arteries So the ans is B(PICA)

46. In which of the following conditions is plasmapheresis IS useful?

- •WEGENERS GRANULOMATOSIS
- •HSP
- •GOOD PASTEURS SYNDROME
- •GUILLAIN BARRE SYNDROME

ANS (C) [nidhi,shimla]

- 47. which of these does NOT feature eye manifestations in association with a sero negative arthropathy?
- •PSORIASIS
- •RHEUMATOID ARTHRITIS
- •REITERS SYNDROME
- •ANKYLOSING SPONDYLITIS

ANS (B)

a i p p g .com

- 48. Why is the sickle cell carrier state usually asymptomatic?
- •THE HbS CARRIER STATE HAS HIGHER OXYGEN AFFINITY
- •LESS THAN 50% SATURATION DOES NOT CAUSE SICKLING
- •THERE IS ALLOSTERIC BINDING OF HbA to the HbS CARRIER STATE
- •THERE IS AMPLE HbF TO MAKE UP FOR THE CARRIER STATE

ANS (B)

- 49. An HIV patient is in treatment with Didinosine ,Stavudine , Indinavir . He is dignosed to have pulmonary tuberculosis, which one of the following ATT drugs is to be avoided?
- •INH
- •RIFAMPIN
- •PZA
- •ETHAMBUTOL

ANS (B)

- 50. A lady with congenital heart disease underwent a dental extraction and developed endocarditis. Which is the organism most likely to have been involved in the pathogenesis?
- •STAPHYLOCOCCUS AUREUS
- •STREPTOCOCCUS PNEUMONIAE

ims questions 2001 november with solved and referenced answers	
•STREPTOCOCCUS SANGUIS •STAPHYLOCOCCUS EPIDERMIDIS	
ANS (C)	
51. In Rheumatic heart disease the vegetations are seen along the line of closure of the mitral valve. These vegetations are likely to get lodged in any of the following sites EXCEPT?	
•BRAIN •LUNG •SPLEEN •KIDNEY	
ANS (B)	
52. which of these is Hepatitis B infection most commonly associated with?	
•PAN •CRYOGLOBULINEMIA •SLE •POLYMYOSITIS	
ANS (A)	
53. Which of these is NOT caused by enteroviruses?	
•HERPANGINA •HEMORRHAGIC FEVER •PLEURODYNIA •ASPETIC MENINGITIS	
ANS (B)	
54. Which of these is a calicivirus?	
•HAV •HBV •HCV •HEV	
ANS (D)	

55. From which area should a biopsy be taken in the case of a viral esophageal ulcer?

ANS (A) [Sony, kerala; harsh]

•SURROUNDING MUCOSA

•INDURATED AREA

•EDGES

•BASE

"Harrison 14th: VIRAL ESOPHAGITIS Mucosal cells from a biopsy sample taken at the edge of an ulcer or from a cytologic smear show ballooning degeneration, ground-glass changes in the nuclei with eosinophilic intranuclear inclusionsMucosal cells from a biopsy sample taken at the edge of an ulcer or from a cytologic smear show ballooning degeneration, ground-glass changes in the nuclei with eosinophilic intranuclear inclusions "

56. What is the investigation for an 8 yr old boy with a lesion on the back, featuring peripheral scaling and central scarring?

- •TZANCK TEST
- **•**KOH MOUNT
- •SKIN BIOPSY
- **•PATCH TEST**

ANS (C)

This patient is suffering from lupus vulgaris, hence best diagnosed by skin biopsy.

57. What is the investigation for invasive amebiasis?

- •ELISA
- •BIOPSY
- •IHA
- •PCR

ANS (A)

58.A 30 yr old patient who had laparotomy recently, developed an intraperitoneal abscess (Peritonitis) caused by Gram -ve cocci resistant to vancomycin, bacitracin, it is hydrolyzed by 6.5%NaCl, Optochin +ve. Which is likely to be the causative organism?

- •ENTEROCOCCUS FECALIS
- •STREPTOCOCCUS PNEUMONIA
- STAPHYLOCOCCUS AUREUS
- •PEPTOSTREPTOCOCCUS

ANS (A)

enterococcus (except for them all are Gm +ve)

59. Patient has a brain abscess, the aspirated material from the same is foul smelling, and reveals red fluorescence on UV light. What organism could be implicated?

- STAPH AUREUS
- •PEPTOSTREPTOCOCCUS
- •BACTEROIDES
- ACANTHAMEBA

ANS (C)

60. Which of these does NOT feature preformed toxins?

STAPH AUREUS

- •ETEC
- **•B CEREUS**
- CLOSTRIDIUM BOTULINUM

ANS (B)

Food poisoning in 1-6 hours is due to PREFORMED TOXINS viz -Staph.aureus -Bacillus cerus CI. botulinum grows in anaerobic foods and produces toxin (24-96 hours) BUT.ETEC grows in GIT and produces Toxin so the toxin is NOT preformed But formed in BODY.

61. Which of these is a marker for recent infection? (which is diagnostic of an acute infection?)

- •IgM HBsAg
- •IgM HBcAg
- •HBeAg
- •HBsAg

ANS (B)

62. what may be seen in a case of acute hepatitis B infection?

- **•DANE PARTICLE**
- •HBsAg
- •IqM ANTI HBc
- •ANTI HBe

ANS (C)

63. If a PCR is functioning at 100% efficiency, how many particles are produced after 3 cycles?

- **•DOUBLE THE INITIAL**
- **•THRICE THE INITIAL**
- •FOUR TIMES
- •EIGHT TIMES

ANS (D)

64. For which of these is northern blotting with hybridization useful?

- **•PROTEIN ANTIGEN**
- •RNA
- •DNA
- •HISTONE

ANS (B)

65. Which of these may feature auto infection?

- ANCYLOSTOMA
- •ENTEROBIUS
- ASCARIS
- PARAGONIMUS

ANS (B)

66. What medium is used for culture in a suspected case of legionnaires disease?

- •THAYER MARTIN
- •BUFFERED CHARCOAL WITH YEAST EXTRACT
- •CHOCOLATE AGAR
- •BORDET GENGOU

ANS (B)

67. Following a bee sting, the person develops periorbital edema, laryngospasm .breathing difficulty . These reactions are mediated through which of the following?

- •CYTOTOXIC T CELL
- •IGE MEDIATED
- •IGA MEDIATED
- •IMMUNE COMPLEX REACTIONS

ANS (B)

68. CLED is preferred to McConkeys medium because?

- **•IT IS A DIFFERENTIAL MEDIUM**
- **•PREVENTS SWARMING OF PROTEUS**
- **•SUPPORTS THE GROWTH OF PSEUDOMONAS**
- •SUPPORTS GROWTH OF CANDIDA AND STAPHYLOCOCCUS

ANS (D) [rajesh,pondicherry]

CLED is preferred over MacConkey because it supports growth of Staph.Strp and Candida (ref:Mackey Mackartney Texbook of Microbiology)

69. Two farmers were brought dead, autopsy done revealed viscera that had the smell of bitter almonds. The most likely poisoning is due to that by?

- •ORGANOPHOPSPHORUS
- •HYDROCYANIC ACID
- •MORPHINE
- •ATROPINE

ANS (B)

70. A case of poisoning was brought to the causalty, a gastric lavage was done, and the lavage turned black when it was heated after being treated with silver nitrate. The poisoning is most likely to have been due to which of the following?

- •TIK-20
- •CELFOS
- •MALATHION
- PARATHION

ANS B (dr rajeev& ashish, udaipur and anuj gupta, hubli)

71. Hemodialysis is mandatory in which poisoning?

ms questions 2001 november with solved and referenced answers
•COPPER SULPHATE POISONING •ETHANOL POISONING •AMPHETAMINE POISONING •ORGANOPHOSPHORUS POISONING
ANS (B) ref HPIM 14
72. Fine leathery froth that emanates from the nostrils on chest compression is diagnostic of death due to?
•DROWNING •HANGING •MORPHINE POISONING •STRANGULATION
ANS (A)
73. Which of these ectopic pregnancies is likely to progress for the maximum period?
•ISTHMIC •AMPULLARY •INTERSTITIAL •FIMBRIAL
ANS (C)
74. What is the most likely cause for a 26 year old pregnant woman from bihar referred to a tertiary centr with hepatic encephalopathy?
•HAV •HBV •HCV •HEV
ANS (D)
75. At what time during gostation does phosphotidal glassrol appear?

- 75. At what time during gestation does phosphatidyl glycerol appear?
- •20 WEEKS
- **•28 WEEKS**
- •32 WEEKS
- •35 WEEKS

ANS (D)

.Surfectant is formed in amniotic fluid at 28 weeks but phosphatidylglycerol takes longer.

76. 22 year old nullipara presents with 1 and half months amenorrhea, abdominal pain. USG reveals empty uterine cavity and free fluid in the pouch of douglas. What is the likely diagnosis?

- **•TWISTED OVARIAN CYST**
- •THREATENED ABORTION

ins questions 2001 november with solved and referenced answers
•ECTOPIC PREGNANCY •MISSED ABORTION
ANS (C)
77. 36 year old G3P3 patient had LCB 6 years ago, no medical evaluation since then. She now complain of has excessive vaginal itching, skin pigmentation, lethargy, lack of axillary and body hair, cold intolerance, hoarseness of voice. On examination, her vagina is found to be atrophic. Which of these agents is NOT likely to improve her condition?
•INSULIN •THYROID EXTRACT •PREDNISOLONE •ESTROGEN
ANS (A)
78. what is the stage of an ovarian cancer with bilateral involvement, capsular rupture, positive ascitic fluid for malignant cells?
• • • • V
ANS (A)
This is a stage Ic ovarian cancer.
79. following an FTND, a woman develops post partum hemorrhage after 2 days. APTT is raised, factor VIII is 10% of normal value, PT and TT values are normal. What is the likely diagnosis?
•ACQUIRED FACTOR 8 DEFICIENCY •HEREDITARY FACTOR 8 DEFICIENCY •DIC •ANTIPHOSPHOLIPID SYNDROME
ANS (A)
click here(new window will)
80. which of these is NOT a clinical sign of scar rupture?
•MATERNAL BRADYCARDIA •FETAL BRADYCARDIA •HEMATURIA •BLEEDING PER VAGINUM
ANS (A)

81. what is true about a diabetic pregnancy?

- CVS ANOMALIES IS MOST COMMONLY SEEN
- •DEXAMETHASONE CONTRAINDICATED SINCE IT CAUSES HYPERGLYCEMIA
- •SCREENING FOR DOWNS SYNDROME NOT EFFECTIVE
- •BETA AGONISTS ARE CONTRAINDICATED IN PRE TERM LABOR

ANS (A)

82. what is the approximate pH of amniotic fluid?

- •6.7-6.9
- -6.9-7.0
- •7.1-7.2
- •7.4-7.5

ANS (C)

Ref-COGDT, williams PH of amniotic fluid is: 7.2 So the closest choice C that is 7.1-7.2

83. Which of the following is a normal finding in the third trimester of pregnancy?

- •APEX BEAT SHIFTED TO THE 4TH IC SPACE
- •CARDIOMEGALY
- •DIAPHRAGM IS PUSHED UP
- **•SHORT MID DIASTOLIC MURMUR**

ANS (A)

84. What could be the cause for difficulty in abduction and internal rotation in a 11 yr old 70 kg boy, having tenderness in scarpas triangle, painful hip movements, and tendency of the limb to go into abduction upon flexion of the hip?

- •PERTHES DISEASE
- SLIPPED CAPITAL FEMORAL EPIPHYSIS
- •TUBERCULOSIS OF HIP
- **•OBTURATOR HIP**

ANS (A)

85. What is the likely cause of a circumscribed osteosclerotic lesion in the tibial diaphysis in an 10 year old?

- OSTEOID OSTEOMA
- •EWINGS SARCOMA
- **•BONE SECONDARIES**
- •TUBERCULOSIS

ANS (A)

Ref- Maheshwari -ewing,s(10 - 20 yrs) and osteoid osteoma(5- 25 yrs) both occur in Diaphysis, - differentiating feature here is RADIOLOGICAL app osteoid osteoma - Zone of sclerosis Ewing,s - onion peel appearnce [DR Harsh]

86. Which of the following features the best bone appostion?

•CHONDROBLASTIC ACTIVITY IN ENDOCHONDRIUM

- OSTEOBLASTIC ACTIVITY IN MEMBRANE
- •PERIOSTEAL CHANGES
- •ENCHONDRAL OSSIFICATION

ANS (B?)

87. Which condition is NOT likely to feature the painful arc syndrome?

- •SUPRASPINATUS TENDINITIS
- **•SUBACROMIAL BURSITIS**
- •COMPLETE SUPRASPINATUS TEAR
- •FRACTURE OF GREATER TUBEROSITY HUMERUS

ANS (C)

88. What is used to correct ilio tibial tract contracture in a neonate?

- •CHARNLEY'S Test
- •OSBON' Test
- •OBER'S Test
- JONES Test

ANS (C) confirmed [Dr Viraj, Jodhpur]

Obers test: Ask the subject to lie laterally on his/her normal side. Raise and flex the side to be tested with the support of (doctors) our arm at the knee and ankle. On removing the support if illiotibial tract contracture is to be found the raised foot stays in raised position due to contracture

aippg.com

89. what is the most common type of malignant melanoma?

- •SUPERFICIAL SPREADING
- •ACRAL LENTIGINOUS
- •NODULAR
- •LENTIGO MALIGNA

ANS (A)

90. what is the most common site for a lentiginous melanoma?

- **•**SOLE OF FOOT
- •FACE
- •LEG
- •TRUNK

ANS (A)

- 91. A melanoma at which site is most likely to undergo malignant transformation?
- BLUE NEVUS
- •JUNCTIONAL
- •EPIDERMAL
- **•DEEP DERMAL**

ANS (B)

92. Which condition may feature fat laden histiocytes in the gastric mucosa?

- SIGNET RING CA
- EROSIVE GASTRITIS
- POST GASTRECTOMY STATUS
- •LYMPHOMA

ANS (C)

93. Where do call exner bodies occur?

- •GRANULOSA CELL TUMOR
- •THECA CELL TUMOR
- DYSGERMINOMA
- •BRENNERS TUMOR

ANS (A)

94. Which condition does NOT feature granulomas?

- •MYCOPLASMA PNEUMONIAE
- •MYCOBACTERIUM TUBERCULOSIS
- •MYCOBACTERIUM LEPRAE
- YERSINIA ENTEROCOLITICA

ANS (A)

95. What is NOT TRUE about apoptosis?

- **•SURROUNDING INFLAMMATION**
- •MACROPHAGES TAKE UP DEAD TISSUE
- •ACTIVATION OF CAPSASE OCCURS (??)
- •ENDONUCLEASES MEDIATE CHROMATOLYSIS

ANS (A)

96. Which of these is a feature of aging cells?

- LIPOFUSCIN ACCUMULATION
- •INCREASED OXIDATIVE PHOSPHORYLATION
- •INCREASED GLYCOGEN STORES
- •INCREASED NUCLEAR MATERIAL AND MITOCHONDRIA

ANS (A)

97. From where do dividing cancer cells derive energy?

- •GLYCOLYSIS
- •MITOCHONDRIA
- OXIDATIVE PHOSPHORYLATION

ANEROBIC METABOLISM

ANS (A)

98. Which of these is clathrin involved in?

- •RECEPTOR MEDIATED ENDOCYTOSIS
- •RECEPTOR INDEPENDENT ENDOCYTOSIS
- •RECEPTOR MEDIATED EXOCYTOSIS
- •RECEPTOR INDEPENDENT EXOCYTOSIS

ANS (A)

99. What parameter of the casts are used to assess the severity in crescentic glomerulonephritis?

- •SIZE
- SHAPE
- •NUMBER
- PATTERN OF DISTRIBUTION

ANS (C) If cresents are > 50% then it is RPGN

100. What is NOT true with regard to FAP?

- •C-MYC GENE EXPRESSION DECREASED
- •ANTIBODIES TO NORMAL MUCIN
- **•DUE TO DEFECT IN THE FAP GENE**
- PROLIFERATION OF COLONIC EPITHELIUM

ANS (A) [Dr Vishal, Jabalpur; DR RAJEEV, ASHISH, CHARAN JEET, Udaipur]

c-myc being a protooncogene will increase expression.ref robbins

101. Which of the following is the true statement regarding minimal change disease?

- •LOSS OF FOOT PROCESSES
- ANTIGEN-ANTIBODY COMPLEXES
- •LOSS OF FOOT PROCESSES ALONG WITH LOSS OF CHARGE ACROSS MEMBRANE, HENCE LEADING TO PROTEINURIA
- •DESTRUCTION OF THE GLOMERULUS, WITH MINIMAL TISSUE ONLY REMAINING INTACT

ANS (C)

102. what is the enzyme by which cancer cells become immortalised?

- •DNA POLYMERASE
- •mRNA POLYMERASE
- •TELOMERASE
- •TOPOISOMERASE

ANS (C) [Itnal]

ref; robbins 5th ed-page 32

103. Which of these features a reversible change in cell polarity?

•DYSPLASIA

- •METAPLASIA
- •ANAPLASIA
- •HYPERPLASIA

ANS (A)

104. What does diapedesis refer to?

- •ATTACHMENT OF NEUTROPHILS TO BLOOD VESSEL
- •ESCAPE OF NEUTROPHILS FROM CAPILLARIES FROM CAPILLARY ENDOTHELIUM
- •STIMULATION OF CYTOKINE SECRETION BY INFLAMMATORY CELLS
- •RESPONSE OF MEDIATOR CELLS TO CYTOKINE SECRETION

ANS (B)

105. what term is used to denote the replacement of alveolar epithelium by stratified squamous epithelium, seen on biopsy of a smokers lung?

- ANAPLASIA
- •METAPLASIA
- DYSPLASIA
- •HYPERPLASIA

ANS (B)

106. Child under 6 years, with nephrotic syndrome, responsive to steroids, biopsy done, what will be seen under the light microscope?

- NOTHING
- •LOSS OF FOOT PROCESSES
- •TUBULE ATROPHY
- •CRESCENTS

ANS (A)

107. Which of these does not regress?

- SALMON PATCH
- STRAWBERRY ANGIOMA
- **•PORTWINE STAIN**
- •LYMPHANGIOMATOSIS CIRCUMSCRIPTA

ANS (C)

108. What could be the cause of improvement in the condition of a child having a perimembranous VSD and heart failure?

- •REDUCTION IN SIZE OF THE VSD
- •PULMONARY VASCULAR CHANGES
- •INFECTIVE ENDOCARDITIS
- AORTIC REGURGITATION

ANS (B)

109. Neonate has cyanosis, pulmonary oligemia, normal cardiac shadow. What could be the diagnosis?

- •TOF
- •PULMONARY ATRESIA
- •TRANSPOSITION OF GT VESSELS
- •EBSTEINS ANOMALY

ANS (C)

110. 5 yr old child with anaemia,increased reticulocyte count,peripheral smear shows target cells ,normoblasts. The patients younger brother also suffers from the same condition. What investigation should be performed?

- •Hb ELECTROPHORESIS
- **•BONE MARROW BIOPSY**
- **•OSMOTIC FRAGILITY TEST**
- CHROMOSOMAL ANALYSIS

ANS (A)

111. what is the likely diagnosis in a 10 month old child with weakness, coarse features and a normal ECG?

- •HURLERS
- •HUNTERS
- •GLYCOGEN STORAGE DISORDER
- •PHENYLKETONURIA

ANS (B)

robbins 5th ed---the s/s are common to all mucopolysaccharadoses----

coarse facial features ,clouding of cornea ,joint stiffness ,mental retardation

he also states the diff b/n hurlers & hunters:as--hunters has a milder clinical course where as hurlers child dies of cvs complications at 6-10 yrs of age since the question asks of a normal ecg the ans should be hunters syndrome

112. A young boy has retarded physical and mental development. Xrays reveal fragmentation of epiphyses and presence of wormian bones. What is the diagnosis?

- •HYPOPITUITARISM
- •HYPOTHYROIDISM
- •HYPOGONADISM
- •SCURVY

ANS (B)

113. Injection of hypotonic saline into the carotid artery causes activation of the hypothalamus via which of the following?

- •MEDIAL NUCLEUS OF THE HYPOTHALAMUS
- **•SUPRAOPTIC NUCLEUS OF HYPOTHALAMUS**
- •PREOPTIC NUCLEUS OF THE HYPOTHALAMUS
- •PARAVENTRICULAR NUCLEUS OF THE HYPOTHALAMUS

ANS (B)

114. Respiratory physiology of a newborn is different from that of an adult by all EXCEPT which of the following?

- •INCREASED OXYGEN DEMAND OF THE NEWBORN
- •DECREASED FRC IN THE NEWBORN
- •ADULT HB HAS DECREASED AFFINITY FOR OXYGEN
- TOTAL LUNG VOLUME IS SMALL/DECREASED IN THE NEWBORN

ANS()

115. what is the mechanism by which hyperventilation may cause muscle spasm?

- DECREASED CALCIUM
- •DECREASED CARBON DIOXIDE
- •DECREASED POTASSIUM
- •DECREASED SODIUM

ANS (A) Harrison 1520>

116.true statement regarding presynaptic inhibition

a.axoaxonal synapse mediated

b.prolongs ipsp

c.prolonged by anaesthesia

d.not affected by pharmacolgical agents

e.it affects motor endplate potential

f.decreased by stychnine

g.decreased by picrotoxin

A. adf

B.b e f

C.a c f

D.a cf

ANS (C.) [madhu shankar,coimbatore] Tripathi 477.

- 117. What is NOT true with regard to semen analysis?
- •ABSTINENCE FOR 6 WEEKS PROVIDES THE BEST SAMPLE
- •SPERM MOTILITY IS A GOOD INDICATOR OF SPERM QUALITY
- •COLLECTION SHOULD BE AT THE SITE OF ANALYSIS
- •ABSENCE OF FRUCTOSE MAY INDICATE A BLOCKED EJACULATORY DUCT OR LACK OF SEMINAL VESICLES

ANS (A)

118. What is the median of these set of values 2, 5, 7, 10. 10, 15, 20. •2 •10 •15 **•**20. ANS (B) 119. What can be true regarding the coefficient of correlation between IMR and ecnonomic status? •r=+1 •r= -1 r=+0.22r = -0.8ANS (D) 120. Which is best in order to make a comparison between 2 populations? STANDARDISED MORTALITY RATE DISEASE SPECIFIC DEATH RATE PROPORTIONAL MORTALITY RATE •AGE SPECIFIC DEATH RATE ANS (A) 121. Which is the best index for burden of disease? •CASE FATALITY RATE DISABILITY ADJUSTED LIFE YEARS •DEPENDENCE RATE •MORBIDITY DATA ANS (B) 122. How much ethinyl estradiol does the new low dose oral contraceptive pill contain? (IN MICROGRAMS) •20 •25 •30 •35 ANS (A) [brand name = femilon in india, CMDT 2000 pg 747] 123. Among a 100 women with average Hb of 10 gm%, the standard deviation was 1, what is the standard error? •0.01 •0.1 •1 •10 ANS (B) 124. In a particular trial, the association of lung cancer with smoking is found to be 40% in one sample and 60% in another. What is the best test to compare the results? •CHI SQUARE TEST •FISCHER TEST

```
PAIRED T TEST

    ANOVA TEST

ANS (A)
125. How much of the sample is included in 1.95 SD?
•99%
•95%
•68%
•65%
ANS (B)
126. If the correlation of height with age is given by the equation y=a + biopsy, what would be the nature
of the graph?
•STRAIGHT LINE
•PARABOLA
•HYPERBOLA

    SIGMOID CURVE

ANS (A)
127. What is NOT true about a case control study?
•GIVES ATTRIBUTABLE RISK
•IS LESS EXPENSIVE
•INVOLVES LESS SUBJECT

    PROVIDES QUICK RESULTS

ANS (A)
128. In a town of 36,000 people, there are 1200 live births, and 60 infant deaths. What is the IMR?
•50
•25
•10
•5
ANS (A)
129. At what point in time is the population assessed for calculation of the crude death rate?
•1ST JAN
•1ST MAY
•1ST JULY
•31ST DEC
ANS (C)
130. Which of these is NOT useful in the prevention of KFD?
VACCINATION
•DEFORESTATION
•PREVENTION OF ROAMING CATTLE
•PERSONAL PROTECTION
ANS (B)
131. A study was undertaken to assess the effect of a drug in lowering serum cholesterol levels. 15
```

 $http://www.aippg.com/aippg_aiims_nov_answers.html[12/09/2011\ 18:52:00]$

aiims questions 2001 november with solved and referenced answers obese women and 10 non-obese women formed the 2 limbs of the study. Which test would be useful to correlate the results obtained? **•UNPAIRED T TEST** PAIRED T TEST •CHI SQUARE TEST •FISCHER TEST ANS (B) 132. The incidence of carcinoma cervix in women with multiple sexual partners is 5 times the incidence seen in those with a single partner. Based on this, what is the attributable risk? •20% •40% •50% •80% ANS (D) 133. What is the best determinant of the health status of a country? **•**COUPLE PROTECTION RATE •IMR •MMR CRUDE BIRTH RATE ANS (B) 134. Which of these is NOT a component of the human development index?

- •LIFE EXPECTANCY AT AGE ONE
- EDUCATIONAL LEVEL
- •PER CAPITA INCOME
- •IMR

ANS (D)

- 135. Which of these is NOT a component of the PQLI?
- •LIFE EXPECTANCY AT ONE YEAR
- •MMR
- •LITERACY RATE

ANS (C)

136. A study of BP is done on 100 healthy individuals aged 25-27 years. The result is a normal distribution with median BP of 120 mm Hg. What percentage of the subjects will have BP reading higher than 120?

- •25
- •50
- •75
- •100

ANS (B)

137. In which of these conditions is post exposure prophylaxis NOT useful?

- •MEASLES
- •RABIES
- PERTUSSIS

•HEPATITIS B

ANS (C)

- 138. Hb of less than what value is the cut off used by WHO guidenlines to label an infant under 6 months of age as being anemic?
- •100 g/L
- •105 g/L
- •110 g/L
- •115 g/L
- ANS (D) Cut off for 6 months to 6 yrs is 110 gms/L. Considering that answer could be 115 gms/L.
- 139. What are the amounts of calories and proteins received by a pregnant woman from the anganwadi worker?
- •300 CALS, 15 GM PROTEIN
- •500 CALS, 15 GM PROTEIN
- •300 CALS, 25 GM PROTEIN
- •500 CALS, 25 GM PROTEIN

ANS (D) pg 400 park

- 140. The incidence of malaria in an area is 20,20 ,50 ,56,60,5000,678,898,345,456. which of these methods is the best to calculate the average incidence?
- •ARITHMETIC MEAN
- GEOMETRIC MEAN
- •MEDIAN
- •MODE

ANS (C)

- 141. 6 yr old child, has history of birth asphyxia, does not communicate well, has slow mental and physical growth, does not mix with people, has limited interests, gets wildly agitated if disturbed: diagnosis?
- •AUTISTIC DISORDER
- HISTRIONIC PERSONALITY
- •ADHD ATTENTION DEFICIT DISORDER
- •SCHIZOPHRENIA

ANS (A)

- 142. man feels that his nose is too long; friends feel otherwise. He has consulted 3 plastic surgeons but all have refused to treat him. He suffers from what condition?
- •HYPOCHONDRIASIS
- •SOMATISATION
- •MUNCHAUSEN SYNDROME
- •DELUSIONAL DISORDER

ANS (D)

143. In a patient with no significant previous history, no history of any drug intake and a normal ECG, what is the likely cause of palpitations, sweating and feeling of impending doom, each episode lasting about 10 minutes?

- •HYSTERIA
- **•PANIC ATTACK**
- AGORAPHOBIA
- •GENERALISED ANXIETY DISORDER

ANS (B)

144. A person on treatment with lithium for mood disorder presents with seizures, increased reflexes, epileptic fits. The patient also has a H/O severe gastroenteritis. On investigating the serum lithium was found to be 1.95mEq/L. This patient is most likely to be suffering from?

- **•SEVERE DEHYDRATION**
- •LITHIUM TOXICITY
- •EPILEPSY
- MANIC EPISODE

ANS (B)

145. A 25 yr old female was brought to the casualty after she allegedly attempted suicide, her wrists are slashed. She has a past H/O difficulty in maintaining interpersonal relationships and also recurrent mood fluctuation episodes. What is the most likely diagnosis?

- •DEPRESSION
- **•BORDERLINE PERSONALITY DISORDER**
- •HISTRIONIC PERSONALITY
- •SCHIZOPHRENIA

ANS (B)

146. A 70 yr old man presents with a H/O prosopagnosia, loss of memory, 3rd person hallucinations since 1 month. On examination deep tendon reflexes are increased, mini mental state examination score is 20/30, what is the most likely diagnosis?

- •DISSOCIATED DEMENTIA
- •SCHIZOPHRENIA
- •MULTI INFARCT DEMENTIA
- •ALZHEIMERS DISEASE

ANS (C)

147. What is the investigation of choice for a parameningeal rhabdomyosarcoma?

- •CECT
- •CSF CYTOLOGY
- •MRI
- •SPECT

ANS (C) [corrected]

148. What is the investigation of choice for neuroendocrine tumors?

- ENDOSCOPIC USG
- SPECT
- RADIONUCLIDE STUDY

•MRI

ANS (C)

149. What is the investigation of choice for screening for renovascular hypertension with bilateral renal artery stenosis?

- DUPLEX DOPPLER STUDY
- •CAPTOPRIL ENHANCED RADIONUCLIDE SCAN
- •USG
- •MR ANGIOGRAPHY

ANS (A)

150. What is the next investigation to be done in a case with recurrent hemoptysis, normal CXR, production of purulent sputum?

- SPIRAL CT
- •HRCT
- •MRI
- BRONCHOSCOPY

ANS (B)

click here(new window will)

151. What is the diagnosis in a woman who has scarring alopecia, thinning of nails, hyperpigmented patches over the leg?

- **•LICHEN PLANUS**
- PSORIAISIS
- SECONDARY SYPHILIS
- •DERMATOPHYTOSIS

ANS (A)

152. Acne vulgaris involves which one of the following?

- •PILOSEBACEOUS GLANDS
- **•ECCRINE GLANDS**
- APOCRINE GLANDS
- •SEBACEOUS GLANDS

ANS (A)

153. A patient diagnosed with psoriasis was put on treatment with high dose dexamethasone for 2 weeks. The patient stopped treatment after which he develops high-grade fever and generalized pustular lesions all over his body. The most likely diagnosis is that of?

- •SEPTICAEMIA
- DRUG REACTION
- •PUSTULAR PSORIASIS
- SECONDARY BACTERIAL INFECTION

ANS (C)

154. what is the rx of choice for hyperparathyroidism?

- •REMOVAL OF THE HYPERPLASTIC GLAND
- •REMOVAL OF ALL 4 GLANDS
- •RADICAL PARATHROIDECTOMY
- •3 AND ½ PARATHYROIDECTOMY

ANS (B) Bailey 738

155. which gastric surgery will result in the least degree of bilious vomiting, dumping and diarrhea?

- •TRUNCAL VAGOTOMY AND PYLOROPLASTY
- •TV AND ANTRECTOMY
- •HSV
- GASTROJEJUNOSTOMY

ANS (C)

156. 20 year old male presents with massive hematemesis. Gives history of taking some drugs for fever for the past 2 weeks. What is the likely diagnosis?

- •ACUTE PEPTIC ULCERATION DUE TO NSAIDS
- **•**EROSIVE GASTRITIS
- **•ESOPHAGEAL EROSION**
- ESOPHAGEAL VARICES

ANS (d)

157. what is NOT true in a case of urethral injury?

- •RARE IN WOMEN
- •IMMEDIATE CATHETERISATION INDICATED
- •POSTERIOR URETHRAL INJURY OCCURS IN FRACTURE PELVIS
- •BLOOD AT URINARY MEATUS IS DIAGNOSTIC

ANS (B)

158. what is the likely source of hematuria that is persisting for the past 3 days, with red cell casts evident upon urinalysis?

- •BLADDER
- •URETHRA
- •KIDNEY
- •URETER

ANS (C)

159. Treatment of choice for pleomorphic adenoma?

- SUPERFICIAL PAROTIDECTOMY
- ENUCLEATION
- •DEEP PAROTIDECTOMY
- RADICAL PAROTIDECTOMY

ANS (A)

160. What is the most effective rx for a warthins tumor?

- SUPERFICIAL PAROTIDECTOMY
- •DEEP PAROTIDECTOMY
- ENUCLEATION
- •RADIOTHERAPY

ANS (A)

161. What is the rx for a stage I testicular tumor?

- •HIGH ORCHIDECTOMY
- •HIGH ORCHIDECTOMY PLUS RT
- •SCROTAL ORCHIDECTOMY
- •BILATERAL ORCHIDECTOMY

ANS (B)

162. Ameloblastoma of the mandible is most likely to involve which of the following locations?

- AT SYMPHYSIS MENTI
- •MOLAR REGION OF MANDIBLE
- **•IN RELATION TO UPPER 2ND MOLAR**
- **•IN RELATION TO INCISORS**

ANS (B) May involve third molar region extending into coronoid process, body and angle of mandible. Less frequently ant part of mandible is involved. Presents mostly in 4th or 5th decade, slow growing, painless unless infected, locally invasive within bone and soft tissue and should be excised with a 1 cm margin. Does not metastasize to LN but does so to lung esp after incomplete removal. They are not radiosensitive.

163. What is the most common tumor involving the mandible?

- •OSTEOSARCOMA
- •AMELOBLASTOMA
- •LYMPHOMA
- SQUAMOUS CELL CARCINOMA

ANS (B) Bailey p.598

164. What is the rx for a cancer lateral border of tongue with lower neck lymph node secondaries?

- RADICAL NECK DISSECTION
- SUPRAOMOHYOID DISSECTION
- **•SUPRAHYOID NECK DISSECTION**
- •TELETHERAPY

ANS (A)

165. What is the rx of choice for an old man who has reflux of foul smelling food?

- CRICOPHARYNGEAL MYOTOMY
- SAC REMOVAL
- •LASER EVAPORATION
- •MYOTOMY WITH SAC EXCISION

ANS (D)

166. What is the rx for a 4 x 6 mm dysgerminoma in a 12 year old girl?

- •RIGHT CYSTECTOMY
- RIGHT OOPHORECTOMY
- •TAH WITH BSO
- •BILATERAL OOPHORECTOMY

ANS (A)

167. What is NOT true about a varicocele?

- •MORE COMMON ON THE RT SIDE
- •ASSOCIATED WITH INFERTILITY
- •LEFT VARICOCELE CAN BE A LATE SIGN OF A TUMOR IN AN ELDERLY MAN
- •10% CASES ARE BILATERAL

ANS (A)

168. What is NOT true about torsion of the testes?

- •ABSENCE OF FLOW ON DOPPLER CLINCHES DIAGNOSIS
- •PRESENCE OF PYURIA ASSISTS THE DIAGNOSIS
- •THE OPPOSITE SIDE TESTES SHOULD BE FIXED
- •RAISING THE TESTES WORSENS THE PAIN

ANS (B)

169. What is NOT true about congenital PUJ obstruction?

- •DUE TO COMPRESSION BY AN ABERRANT VESSEL THAN DUE TO INTRINSIC CAUSES
- •RETROGRADE PYELOGRAPHY IS USEFUL TO FIND SITE OF OBSTRUCTION
- •WHITAKERS FORMULA IS USEFUL FOR CLASSIFICATION AND RX ASSESSMENT
- •ANTE NATAL DIAGNOSIS IS POSSIBLE

ANS (A)

In child hood congenital malformations including marked narrowing of the ureteropelvic junction, anomalous retrocaval location of the Ureter and posterior urethral valves predominate. So intrinsic cause is more common than vascular aberrations. Harrison 14 th 1574

170. What is best for the diagnosis of a firm hard mobile nodule in the right breast of a post menopausal woman?

- •FNAC
- EXCISION BIOPSY
- MAMMOGRAPHY
- NEEDLE BIOPSY

ANS (B)

FNAC alone can give false negetives, FNAC + mammography can inprove sensitivity.FNAC is use to diagnose cystic mass not hard mobile mass.

171. Which should NOT be done in a testicular tumor?

- HIGH INGUINAL ORCHIDECTOMY
- •HIGH INGUINAL ORCHIDECTOMY WITH CHEMOTHERAPY
- •HIGH INGUINAL ORCHIDECTOMY AND RT
- •TRANSCROTAL BIOPSY FOR TISSUE DIAGNOSIS

ANS (D)

172. what is NOT likely to be the cause of stridor occurring 2 hours after a thyroidectomy?

- •HYPOCALCEMIA
- •WOUND HEMATOMA
- •TRACHEOMALACIA
- •RLN INJURY BILATERALLY

ANS (A)

aippg.com

173. What is the likely cause of central cyanosis and oligemic lung fields in a neonate with a normal sized heart?

- •PULMONARY ATRESIA
- •TOF
- •TGA
- •VSD

ANS (B)>

174. A child has fever, jaundice, clay colored stools, biopsy suggests giant cell hepatitis; what is the clinical diagnosis?

- •VIRAL HEPATITIS
- •NEONATAL JAUNDICE AND EHBA
- •NEONATAL JAUNDICE AND IHBA
- **•NON CIRRHOTIC PORTAL FIBROSIS**

ANS (B)

175. What is the diagnosis in a case of 30 year old male with jaundice, unconjugated bilirubinemia, increased urine urobilinogen, urine bilirubin is negative, normal direct bilirubin, normal alk phos?

- •HEMOLYTIC JAUNDICE
- •VIRAL HEPATITIS
- •OBSTRUCTIVE JAUNDICE

ANS (A)

176. What is the diagnosis in a 65 yr old with fever, flank pain, calculi with fat densities?

- •XANTHOMATOUS PYELONEPHRITIS
- RENAL ABSCESS
- •CHRONIC PYELONEPHRITIS
- •TUBERCULOUS KIDNEY

ANS (A)

177. What is the likely diagnosis in a case with renal calcification, irregular bladder wall outline, and hematuria?

- TUBERCULOSIS
- •SCHISTOSOMIASIS
- AMYLOIDOSIS
- •HUNNERS CYSTITIS

ANS (B)

178 .In INDIA sentinel survellience is done for following diseases./conditions ,EXCEPT

- (a)Hepatitis B
- (b)Diarrhoea
- (c)Acute Flaccid Paralysis
- (d)HIV.

ANS [B]

179. what is NOT true with regard to 'triple' stones?

- •STRUVITE STONES ARE COMPOSED OF TRIPLE PHOSPHATE
- •THEY ARE CALLED STAGHORN CALCULI WHEN THEY ARE FORMED IN THE RENAL PELVIS
- •FORM IN ACIDIC URINE
- ASSOCIATED WITH UTI

ANS (C)

180. Tumor/mass lesion of the kidney with extension into the IVC, Gerotas' fascia is intact.all the following are true EXCEPT

- •IVC INVASION IS A CONTRAINDICATION FOR SURGERY
- •CHEST X-RAY TO RULE OUT PULMOARY METS
- •PRE-OP RADIOTHERAPY ISNOT INDICATED
- •PRE-OP BIOPSY IS NOT INDICATED

ANS (A)

181. Which of these is a criterion for conservative rx in a ureteric calculus?

- •INFECTION AND HYDRONEPHROSIS PRESENT
- SIZE UNDER 6 MM
- •NO MOVEMENT FOR 2 WEEKS
- •HIGHLY SYMPTOMATIC

ANS (B)

182. What is NOT true about a urinary bladder calculus?

- •PRIMARY STONES RARE IN INDIAN CHILDREN
- •TRANSURETHRAL REMOVAL IS POSSIBLE
- •MOST ARE RADIO OPAQUE
- •KUB CLINCHES THE DIAGNOSIS

ANS (A) [debashish, banglore; harsh, pune, imdad, sunil delhi]

183. What investigation should be done for a prostatic nodule in a 60 year old man?

- •EXPRESSED PROSTATIC SECRETION ANALYSIS
- •CT SCAN PELVIS
- •TRANSRECTAL USG
- •MRI

ANS (C)

184. What is NOT true about carcinoma penis?

- CIRCUMCISION ANY TIME BEFORE PUBERTY IS 100% PROTECTIVE
- •ERYTHROPLASIA OF QUEYRAT IS PREMALIGNANT
- •OCCURS IN UNHYGIENIC CONDITIONS
- •PRESENTS WITH INGUINAL NODE ENLARGEMENT IN 50% OF THE CASES

ANS (A) Circumcision done at birth offers 100% protection but not afterwards.

185. Which type of malignancy occurs in longstanding multinodular goitre?

- •PAPILLARY
- •FOLLICULAR
- •ANAPLASTIC
- •MEDULLARY

ANS (B)

186. Which condition may feature pulsatile varicose veins?

- •TRICUSPID REGURGITATION
- DEEP VEIN THROMBOSIS
- •KLIPPEL TRENAUNAY SYNDROME
- •RIGHT VENTRICULAR FAILURE

ANS (C)

187. What may cause local gigantism with varicosities?

- •AV FISTULAE
- •DEEP VEIN THROMBOSIS
- ACROMEGALY
- •OSTEOSARCOMA

ANS (A)

188. All the following are used as sclerosing agents EXCEPT

- •ALCOHOL
- •ACETIC ACID
- •CRYSOLATE
- POLYDIOCONOL

ANS (B)

189. Pelviureteric obtruction on the left side in a 33 year old male who presents with fever and infection.

All the following are correct EXCEPT

- •DISMEMBERING PYLOPLASTY IS THE TREATMENT OF CHOICE
- •ENDOSCOPIC PYLOPLASTY IS CONTRAINDICATED
- •MOST COMMMON CAUSE IS AN ABBERANT VESSEL
- •TUBERCULOSIS CAN BE A CAUSE

ANS (??)

190. 60 yr old hypertensivecomes with abdominal pain, fusiform dilatation of the abdominal aorta. What could be the most probable etiology

- •MARFANS SYNDROME
- •SYPHILIS
- ATHEROSCLEROSIS
- **•CYSTIC MEDIAL NECROSIS**

ANS (C)

191. which of these is most often secreted by a pheochromocytoma?

- •EPINEPHRINE
- •NOREPINEPHRINE
- •DOPAMINE
- SEROTONIN

ANS (B)

192. In a surgery ward WHAT the best method of prevention of post op wound infection in the patients and hence preventing their spread to other patients?

- •HAND WASHING PRIOR TO AND IN BETWEEN PATIENT EXAMINATION AND DRESSINGS
- •FUMIGATION OF THE WARD
- •CLEANING OF THE FLOOR WITH CERAMIDE
- VANCOMYCIN PROPHYLAXIS

ANS (A)

193. What is the preferred rx for a solitary thyroid nodule?

- •HEMITHYROIDECTOMY
- TOTAL THYROIDECTOMY
- •SUBTOTAL THYROIDECTOMY
- ENUCLEATION

ANS (A)

194. All of the following pass behind ischial spine except?

- •OBTURATOR NERVE
- •PUDENDAL NERVE
- •INTERNAL PUDENDAL VESSELS
- •NERVE TO OBTURATOR INTERNUS

ANS (A)

195. Injury to which nerve during a herniorrhaphy may cause paresthesia at the root of scrotum and base of penis?

- •ILIOINGUINAL
- PUDENDAL
- •GENITOFEMORAL
- •ILIOHYPOGASTRIC

ANS (A)

196. Which of these statements regarding the kidney is NOT correct?

- •RT. KIDNEY IS PREFERRED TO THE LEFT FOR TRANSPLANTATION
- •RT. KIDNEY IS AT A LOWER LEVEL THAN THE LEFT
- RT KIDNEY IS RELATED TO THE DUODENUM IN THE ANTEROMEDIAL ASPECT
- •RT RENAL VEIN IS SHORTER THAN THE LEFT

ANS (A)

197. All of the following enzyme deficiencies EXCEPT ONE may cause lens opacities and mental retardation in a child?

- •GALACTOKINASE
- •GALACTOSE UDP 1 TRANSFERASE
- •GALACTOSE 4 EPIMERASE
- •LACTASE

ANS (D)

198. Dietery fibres are degraded by colonic bacteria to form which of the following?

- •BUTYRATES
- •GLYCEROL
- •SUCROSE
- •FREE RADICALS

ANS (A)

199. what is the possible cause for gout in a patient who has a glucose-6-phosphatase deficiency?

- •INCREASED SYNTHESIS OF PENTOSES
- •INCREASED ACCUMULATION OF SORBITOL
- •INCREASED SYNTHESIS OF GLYCEROL
- •DECREASED FUNCTION OF KREBS CYCLE

ANS

200. consider a chain reaction where the sequence of events is: S1 =====>S2=====>S3=====>S4, converts to P1, converts to P2. the sequential enzymes at these 3 reactions are EA, EB and EC respectively; also consider the following information: enzyme EA has a positive feedback; enzyme EB has a negative feedback. If enzyme EC is absent.,then which of the following is true ??

- S1 ACCUMULATES
- •S2 ACCUMULATES
- P1 ACCUMULATES
- •P2 ACCUMULATES

ANS (B)

VISIT MESSAGE BOARD TO DISCUSS QUESTIONS

most authentic papers AIIMS only at www.aippg.com
send papers or questions at contribute@aippg.com
your name will be fully acknowledged.
med PG entrance made easy
with best wishes from
@AIPPG.COM Inc 2001-3
ALL RIGHTS RESERVED WORLDWIDE
AIIMS AIPPG ALL INDIA

AIIMS MAY 2001 QUESTIONS

www.aippg.com

contribute questions/answers/corrections at contribute@aippg.com https://www.aippg.com/pg/

- 1) A 65 year old female Kamala gives the history of severe unilateral headache on the right side and complains of blindness since 2 days .On examination there is a thick cord like structure on the lateral side of the head. The ESR is 80 mm/Hr in the first hour. The most likely diagnosis is
- a) Temporal arteritis b) Migraine c) cluster headache d) sinusitis

Ans (a)

- 2) A 60 year old man complaining of chest pain since 6 hrs is diagnosed as acute MI. Angiography showed the involvement of anterior descending branch of left coronary artery The most probable site of involvement is
- (a) Anterolateral b) Posterior c) Inferior d) Septal

Ans (a)

- 3) Pulmonary Kerley B lines are seen in all the following except
- (a) Pulmonary edema b) Mitral valve disease c) Interstitial fibrosis d) Broncho nb alveolar Ca

Ans (d)

- 4) Infective endocarditis is least likely to occur in
- (a) ASD b) Small VSD c) MVP d) TOF

Ans (a)

- 5)In a patient with chronic AF with a regular beat of 60/min, the most probable cause is
- a) sleep b) digitalis toxicity c) Sino nodal block d) Hypothyroidism

Ans (b)

6)An HIV positive female has an indurated ulcer over the tongue. Laboratory findings show growth in cornmeal agar at 20 Degrees, microscopy showing hyphae and growth in human serum at 37 degrees show budding yeasts. The probable cause is

a)Candida albicans b)Histoplasmosis c)Blastomycosis d) Coccidiodomycosis

Ans (a)

- 7) Kallu, a 30 year old man, presented with subcutaneous itchy nodules over the left iliac crest. On examination, they are firm, non tender and mobile .Skin snips contain microfilaria and adult worms of
- a) Loa Loa b) Onchocerca volvulus c) Brugia malayi d) Mansonella perstans

Ans (b)

8)In an ICU patient on invasive monitoring, all are causes of bacterial sepsis except

- a)Orotracheal intubation b)Intra arterial line c)Humidified air d)Central venous catheter Ans (c) 9) In Polycythemia vera, all the following are seen except a) thrombocytopenia b) increased GI bleed c) thrombosis d) Transient visual loss Ans (a) 10) A stem cell disorder affecting all the 3 cell lines - platelets, RBC's and leucocytes is a) Hemolytic anemia b) Paroxysmal cold haemoglobinuria c) PNH d) Blackfan Diamond syndrome Ans (c) 11) In beta thalassemia, there is a) increase in Beta chain, decrease in Alpha chain b) decrease in Beta chain, increase Alpha chain c) decrease in Beta chain, decrease Alpha chain d) Increase in Beta chain, increase Alpha chain Ans (d) 12) Non caseating granulomas are seen in all the following except a) Tuberculosis b) Byssinosis c) Hodgkin's Lymphoma d) Metastatic carcinoma of lung Ans (a) 13) All are paraneoplastic syndromes except a) cerebellar degeneration b) Progressive Multifocal leukoencephalopathy c) Amyotropic lateral sclerosis d) Opsoclonus myoclonus Ans (c) 14) In Burkitts lymphoma, translocation seen is a) 12-14 translocation b) 8-14 translocation c) Ans (b) 15) Ingestion of arsenic causes a) Hepatic Ca b) Hepatic adenoma c) Noncirrhotic portal fibrosis d) Hepatic cirrhosis Ans (c) 16) In malignant hypertension, hyperplastic angiitis is seen in all except a) Peripancreatic fat b) Kidney c) Heart d) Periadrenal fat Ans (c) 17) In a chronic smoker, a highly malignant, aggressive and metastatic lung carcinoma is a) Squamous cell Carcinoma b) Small cell Carcinoma c) Adenocarcinoma d) Large cell Carcinoma
- http://www.aippg.com/aiims2001.htm[12/09/2011 18:52:14]

Ans (b)

- 18) All are true about Neisseria gonorrhea except
- a) Gram positive cocci b) causes stricture urethra c) Involves seminal vesicles and spreads to epididymis d) drug of choice is Ceftriaxone

- 19) A 30 year old male, Kallu, with a history of sexual exposure comes with a painless indurated ulcer over the penis with everted margins. The diagnosis is
- a) Syphilis b) Chancroid) LGV d) Granuloma inguinale

Ans (a)

- 20) All are features of peripheral neuritis in a patient with Hansens Disease except
- a) Predominant sensory involvement b) Decreased tendon reflexes c) Mutilations d)

Ans (b)

- 21) A 32 year old male, Kallu, who recently visited a sea coast presented with an ulcer over the left leg. The probable cause is
- (a) Pasturella multocida b) Micrococcus halophilus c) Vibrio vulnificus d)

Ans (a)

- 22) An 8 year old boy, Kallu, is brought to the casualty with a history of consuming something while playing outside in a play ground. On examination, there was altered sensorium, hyperpyrexia, dilated pupils. Most probable cause is
- a) Dhatura poisoning b) Organophosphorus poisoning c) Parthenium poisoning d) Barbiturate poisoning

Ans (a)

- 23) All the following viruses cause stomach and colon cancer except
- a) H pylori b) EB virus c) HBV d) HIV

Ans (c)

- 24) Which of the following is pathognomonic of renal disease
- a) Hyaline casts b) coarse granular casts c) cystine oxalate crystals d) epithelial cells

Ans (c)

- 25) Hypoglycemia is seen in
- a) Acromegaly b) Cushings syndrome c) Hypothyroidism d) Hypopitutarism

Ans (d)

- 26) A 76 year old male comes with a history of frequent falls and difficulty in looking downwards and laterally. The diagnosis is
- a) Alzheimer's disease b) Supranuclear palsy c) Amyotropic lateral sclerosis d) Oculomotor nerve palsy

Ans (b)

- 27) The commonest side effect of cisplatin in a patient using it for esophageal carcinoma is
- a) ATN b) Thrombocytopenia c) Hepatic failure d) Cardiomyopathy

- 28) The most common late CNS complication of HIV is
- a) Dementia b) Ataxia c) Seizures d) Delirium

Ans (a)

- 29) In a patient with acute liver failure, the best prognostic indicator is
- a) Serum albumin b) Serum AFP c) Serum bilirubin d) Factor V estimation

Ans (d)

- 30) The commonest hepatotropic virus causing increased chronic carrier state is
- a) HEV b) HAV c) HBV d) HCV

Ans (d)

- 31) Regarding Addisonian pigmentation, all are true except
- a) involves moles and scars b) involves palmar creases c) does not involve oral mucosa d) involves sole pads

Ans (c)

- 32) In an HIV positive patient with tuberculosis, all are true except
- a) decreased cavitation b) increased sputum positivity c) highly variable tuberculin test d) decreased fibrosis

Ans (b)

- 33) In essential hypertension, changes seen in the heart are
- a) cardiac cell hyperplasia b) cardiac cell hypertrophy c) increase in the mitochondrial number d)

Ans (b)

- 34) In a 32 year old male presenting with the following blood chemistry: Na⁺ 135, K⁺ 5.0, HCO₃⁻ 14.0, Cl⁻ 116, PO₄ 5.0, SO₄ 5.0, Mg 2.0, Ca 8.0, the anion gap is
- a) 10 b) 15 c) 13 d) 20

Ans (a)

- 35) Pyramidal tract involvement with absent ankle jerk is seen in
- a) Frederick's ataxia b) Subacute combined degeneration of the spinal cord c) Lathyrism d) Tabes dorsalis

Ans (b)

- 36) A patient with BHP underwent TURP and developed altered sensorium. The cause is
- a) Hyponatremia b) Hypernatremia c) Hypomagnesemia d) Hypokalemia

Ans (a)

- 37) A patient of BHP underwent TURP under bupivacaine spinal anesthesia. One hour later, he developed nausea, vomiting and altered sensorium. The cause possibly is
- a) Hypernatremia b) Water intoxication c) Bupivacaine overdose d) Rupture Bladder

Ans (b)

- 38) Neuroblastoma differs from Wilm's tumor radiologically by all except
- a) same location b) intraspinal extension c) calcification d) aorta and IVC are not eroded but pushed aside

Ans (d)

- 39) A 60 year old male, Kallu, on CT scan was found to have a solid tumor involving the inferior vena cava and renal vein. The tumor was within the Gerota's fascia. All the following can be done except
- a) chest X-ray to rule out pulmonary metastasis b) pre-operative radiotherapy is not favorable c) IVC invasion is inoperable d) pre-operative biopsy is not indicated

Ans (c)

- 40) A male patient, Kamal, aged 50 years presents with gradually progressive hard scrotal swelling on the right side. All the following can be done except
- a) inguinal exploration b) chest Xray to rule out pulmonary metastasis c) CT abdomen d) biopsy through the scrotal skin

Ans (d)

- 41) Orhcidectomy is done in all the following except
- a) male breast cancer b) filarial epididymo-orchitis c) seminoma testes d) prostate cancer

Ans (b)

- 42) The treatment of choice in congenital hydrocele is
- a) Eversion of the sac b) Excision of the sac c) Herniotomy d) Lord's procedure

Ans (c)

- 43) In a patient with pheochromocytoma, all the following are seen except
- a) diarrhea b) orthostatic hypotension c) episodic hypertension d) weight gain

Ans (d)

- 44) Splenectomy is done in all the following except
- a) splenic abscess b) hereditary spherocytosis c) sickle cell anemia d) myelofibrosis

Ans (c)

- 45) A patient with recurrent attacks of cholelithiasis had, on ultrasound examination , a dilated CBD of 1 cm. The next best line in management is
- a) ERCP b) PTC c) intravenous cholangiogram d) cholecystostomy

Ans (a)

- 46) A 40 year old male, Kallu, a chronic alcoholic, diagnosed as cirrhosis presents with a lump in the right lobe of the liver. Serum AFP levels are not elevated. The diagnosis is
- a) fibrohyperplasia b) hepatocellular carcinoma c) hepatocellular adenoma d)secondary from carcinoma colon

- 47) A 60 year old male diagnosed to have carcinoma stomach had, on CT scan of the abdomen, a mass measuring 4x4 cm in the antrum with involvement of celiac nodes and right gastric nodes. The management of choice is
- a) palliative b) subtotal gastrectomy c) total gastrectomy d) chemotherapy and radiotherapy

Ans (b)

- 48) A 70 year old male, Kamal, presents with lower GI bleed for the last 6 months. On sigmoidoscopic examination, there is a hard non-obstructing mass of 4 cms about 3 cms above the anal verge. The treatment of choice is
- a) anterior resection b) abdominoperineal resection c) defunctioning anastomosis d) colostomy

Ans (b)

- 49) A 14 year old girl, Salu, a regular swimmer presents with sudden onset of pain abdomen, abdominal distension and fever of 39⁰, but without obliteration of the liver dullness. The diagnosis is
- a) ruptured typhoid ulcer b) ruptured ectopic pregnancy c) primary bacterial peritonitis d) UTI with PID

Ans (c)

- 50) Left sided pulmonary hypertension is best treated by
- a) splenectomy b) central spleno-renal shunt c) portocaval shunt d) distal lienorenal shunt

Ans (b)

- 51) A 28 year old male, Mallu, a chronic alcoholic, presents with sudden onset of epigastric pain that is radiating to the back. All the following can be seen except
- a) hypocalcemia b) increased serum amylase c) low serum lipase d) increased LDH

Ans (c)

- 52) A 28 year old male patient is brought to the casualty with severe hypotension following a car accident. On examination no external bleed or injuries are seen. The cause of hypotension is possibly
- a) intrathoracic and abdominal bleed b) fracture rib c) intracranial bleed d) neurogenic shock

Ans (a)

- 53) On prenatal ultrasound examination, the diagnostic feature of congenital diaphragmatic hernia is
- a) absence of gas bubble under the diaphragm b) mediastinal shift with normal heart axisc) peristalsis in the thoracic cavity d) a cyst behind the left atrium

Ans (c)

54) A 40 year old male, Kallu, a chronic smoker, presents with claudication and a medial leg ulcer. For the past one month, he gives a history of rest pain. All the following can be used to relieve the rest pain except

- a) Omentoplexy b) conservative amputation c) lumbar sympathectomy d) femoropopliteal bypass
- Ans (c)
- 55) A male patient aged 30 years following a road traffic accident presents with fracture of 4th to 10th ribs and respiratory distress. He is diagnosed to have flail chest and PaO₂ is < 60%. The treatment of choice is
- a) fixation of ribs b) strapping of the chest c) IPPV with oral intubation d) tracheostomy
- Ans (c)
- 56) A post-operative patient presents with duodenal leak and peritonitis with massive contamination. The appropriate management of choice is
- a) duodenostomy + feeding jejunostomy + peritoneal lavage b) total parenteral nutritionc) duodenojejunostomy
- d) four quadrant peritoneal lavage
- Ans (a)
- 57) A 52 year old male executive is seen in the casualty with hypotension, vomiting bright red blood at home and in the hospital. There is no previous suggestive history. The estimated blood loss is around 2 liters. The diagnosis is
- a) esophageal varices b) gastritis c) duodenal ulcer d) Mallory-Weiss tear
- Ans (c)
- 58) All are true about the right kidney except
- a) it is related to the duodenum b) it is lower than the left kidney c) the right renal vein is shorter than the left
- d) right kidney is preferred over the left for transplantation
- Ans (d)
- 59) Grade IV esophageal varices, on barium swallow appears as
- a) a thick band b) mucosal folds above the carina c) mucosal folds below the carina
- Ans (?)
- 60) A female patient presents with pigmentation of the lips and oral mucosa and colonic polyps. Her sister also has the same history. The diagnosis is
- a) Peutz-Jeghers' syndrome b) Carcinoid c) melanoma d) villous adenoma
- Ans (a)
- 61) The commonest site of carcinoma prostate is
- a) Transitional zone b) Central zone c) Peripheral zone d) Anterior zone
- Ans (c)
- 62) Dissociative sensory loss is seen with
- a) Tabes dorsalis b) Syringomyelia c)
- Ans (b)

- 63) In a patient with raised IgA levels, the commonest finding is
- a) proteinuria b) GI bleed c) hematuria d) hypertension

Ans (c)

- 64) In a patient with choledochal cyst, bile diversion into the small intestine is contraindicated because of risk of
- a) malignancy b) recurrent cholangitis c) pancreatitis d) increased gall stones

Ans (a)

- 65) Thyrotoxicosis differs from malignant hyperthermia by
- a) muscle rigidity b) CPK c) hypothermia d)

Ans (b)

- 66) In a female with sudden onset of severe headache, on CT, a diagnosis of subarachnoid hemorrhage was made. The most common site of subarachnoid hemorrhage is
- a) subdural venous sinuses b) middle meningeal artery c) Berry aneurysm rupture d) basilar artery

Ans (c)

- 67) Chamavati, a 30 year old female from rural Assam with a history of chronic tobacco chewing since 15 years of age, presents with difficulty in opening the mouth. On oral examination, no ulcer is seen. The diagnosis is
- a) non-ulcerative carcinoma of buccal mucosa b) submucous oral fibrosis c)Temporomandibular joint arthritis

Ans (b)

- 68) A 40 year old female patient, Chamavati, presents with a lump that is gradually increasing in the parotid region. On oral examination, the tonsil was pushed medially. On biopsy, pleomorphic adenoma was diagnosed. The appropriate treatment is
- a) Superficial parotidectomy b) Lumpectomy c) Enucleation d) Conservative total dissection

Ans (a)

- 69) A female patient, 45 years of age, with a family history of breast carcinoma showed diffuse microcalcification on mammography. On biopsy, intraductal carcinoma in situ was found. The appropriate management is
- a) simple mastectomy b) quadrantectomy c) radical mastectomy with axillary sampling d) chemotherapy with CMF regime

Ans (c)

- 70) Tram track appearance on CT scan of the head is seen in
- a) Sturge Weber syndrome b) von Hippel Lindau disease c) Tuberous sclerosis d) neurofibroma

Ans (a)

- 71) A patient presents with minimal pleural effusion on the right side. The best method to detect this would be
- a) right side chest Xray b) Left sided chest Xray c) Left lateral decubitus chest Xray d) Right lateral decubitus chest Xray

IIMS MAY 2001 QUESTIONS with answers
Ans (d)
72) A 40 year old farmer with a history of recurrent attacks of porphyria complains of itching when exposed to the sun and maculopapular rash on sun-exposed areas. His symptoms are exaggerated in the summer. The diagnosis is
a) Seborrheic dermatitis b) Contact dermatitis c) Psoriasis d) Porphyria cutanea tarda
Ans (d)
73) An 8 year old boy presents with a well defined annular lesion over the buttock with central scarring that is gradually progressing over the last 8 months. The diagnosis is
a) annular psoriasis b) lupus vulgaris c) tinea corporis d)
Ans (b)
74) In adult polycystic kidney, all are true except
 a) Cysts are seen in the liver, spleen and the pancreas b) Hematuria occurs c) Hypertension is rare d) Autosomal dominant transmission is seen Ans (c)
75) In thymoma, all are seen except
a) red cell aplasia b) hyperalbuminemia c) hypogammaglobulinemiac) Hypertension is rare d) Autosomal dominant transmission is seen
Ans (c)
75) In thymoma, all are seen except
a) red cell aplasia b) hyperalbuminemia c) hypogammaglobulinemia d) myasthenia gravis
Ans (b)
76) An adult presents with oval scaly hypopigmented macules over the chest and the back. The diagnosis is
a) Leprosy b) Lupus vulgaris c) Pityriasis versicolor d) Lichen planus
Ans (c)
77) The characteristic nail finding in lichen planus is
a) pitting b) pterygium c) Beau's lines d) Hyperpigmentation of the nails
Ans (b)
78) In an 8 day old child with no history of consanguinity in the parents, the mother reports blisters and peeling

off of the skin at the site of handling and pressure. There was a similar history in the previous child which proved

a)Bullous pemphigoid b) Congenital syphilis c) Congenital epidermolysis bullosa d)etterer-Siwe disease

79) The most common complication of hypermature sclerotic cataract is

a) dislocation of the lens b) phakomorphic glaucoma c) uveitis d)

to be fatal. The diagnosis is

Ans (b/d)

- 80) A 14 year old boy complains of pain during reading. On examination, his both eyes are normal and vision with non Snellen's reading is 6/5. He still complains of pain on occluding one eye. The diagnosis is
- a) myopia b) pseudomyopia c) hyperopia d) emmetropia

Ans (b)

- 81) A 16 year old boy complains of pain in the right eye. After refractometry, he was prescribed a + 3.5 D sphere lens. The cover test is normal. There is no heterophoria. The diagnosis is
- a) organic amblyopia b) anisometric amblyopia c) emmetropic amblyopia d) toxic amblyopia

Ans (?)

- 82) A patient complains of pain in both eyes with congestion, blurring of vision, photophobia and mucopurulent discharge since one day. Many cases have been reported from the same community. The causative agent is probably
- a) adenovirus b) enterovirus 70 c) herpes simplex d)

Ans (b)

- 83) A male patient with a history of hypermature cataract presents with a 2 day history of ciliary congestion, photophobia, blurring of vision and on examination has a deep anterior chamber in the right eye. The left eye is normal. The diagnosis is
- a) phakomorphic glaucoma b) phakolytic glaucoma c) phakotoxic glaucoma d)phakoanaphylactic uveitis

Ans (d)

- 84) A 60 year old male patient operated for cataract 6 months back now complains of floaters and sudden loss of vision. The diagnosis is
- a) vitreous hemorrhage b) retinal detachment c) central retinal artery occlusion d) cystoid macular edema

Ans (a)

- 85) A 12 year old boy presents with recurrent attacks of conjunctivitis for the last 2 years with intense itching and ropy discharge. The diagnosis is
- a) vernal conjunctivitis b) phlyctenular conjunctivitis c) trachoma d) viral conjunctivitis

Ans (a)

- 86) A 25 year old lady presents with severe sudden onset of pain, corneal congestion, photophobia and deep anterior chamber in the right eye. The left eye is normal. Xray pelvis shows sacroiliitis. The diagnosis is
- a) anterior uveitis b) posterior uveitis c) intermediate uveitis d) scleritis

Ans (a)

- 87) A 30 day old neonate was presented with a history of photophobia and excessive lacrimation. On examination, both the lacrimal duct systems are normal, but there was a large cornea and corneal haziness. The diagnosis is
- a) megalocornea b) keratoconus c) congenital glaucoma d) Hunter's syndrome

Ans (c)

- 88) In high spinal anesthesia, seen are
- a) hypotension and bradycardia b) hypotension and Tachycardia c) hypertension and bradycardia d) hypertension and tachycardia

- 89) A patient selected for surgery who was induced with thiopentone i.v through one of the antecubital veins complains of severe pain of the whole hand. The next line of management is
- a) give i.v propofol through the same needle b) give i.v ketamine through the same needle c) give i.v lignocaine through the same needle d) leave it alone

Ans (c)

- 90) A patient who was on aspirin for a long period was selected for an elective surgery. What should be done?
- a) stop aspirin for 7 days b) infusion of fresh frozen plasma c) infusion of platelet concentrate d) go ahead with the surgery maintaining adequate hemostasis

Ans (a)

- 91) A patient in the ICU was on invasive monitoring with intraarterial cannulation through the right radial artery for the last 3 days. Later, he developed swelling and discoloration of the right hand. The next line of management is
- a) stellate ganglion block b) brachial block c) radial nerve block on the same side d) application of lignocaine jelly over the site

Ans (a)

- 92) A 3 year old child with severe sensorineural deafness was prescribed hearing aids, but shows no improvement. The next line of management is
- a) cochlear implant b) fenestration surgery c) stapes mobilization d)

Ans (a)

- 93) A 4 year old girl diagnosed as having multiple juvenile papillamotosis of the larynx presents to the casualty with mild respiratory distress. The next line of management is
- a) tracheostomy b) microlaryngoscopy c) broad spectrum antibiotics d) systemic steroids

Ans (b)

- 94) A 28 year old female presents to the casualty with gradually increasing respiratory distress since 4 days. She gives history of hospitalization and mechanical ventilation with orotracheal intubation for 2 weeks. Now, she was diagnosed as having severe tracheal stenosis. The next line of management is
- a) tracheal resection and end to end anastomosis b) tracheal dilatation c) systemic steroids d)laser excision and stent insertion

Ans (d)

- 95) A 30 year old male, following excision of the 3rd molar for dental caries presents with trismus, fever of 39.5⁰ and swelling pushing the tonsil medially and spreading laterally posterior to the middle sternocleidomastoid. The diagnosis is
- a) parapharyngeal abscess b) retropharyngeal abscess c) Ludwig's angina d) submental abscess

- 96) A 20 year old male, following a road traffic accident was brought to the casualty. His right leg is shortened, internally rotated and adducted. The diagnosis is
- a) fracture neck of femur b) anterior dislocation of the hip c) posterior dislocation of the hip d) trochanteric fracture of the femur

Ans (c)

- 97) An 8 year old boy presents with a gradually progressing swelling and pain since 6 months over the upper tibia. On Xray, there is a lytic lesion with sclerotic margins in the upper tibial metaphysis. The diagnosis is
- a) Osteogenic sarcoma b) Osteoclastoma c) Brodie's abscess d) Ewing's sarcoma

Ans (c)

- 98) An 8 year old boy with a history of fall from 10 feet height complains of pain in the right ankle. Xrays taken at that time are normal without any fracture line. But after 2 years, he developed a calcaneovalgus deformity. The diagnosis is
- a) undiagnosed malunited fracture b) avascular necrosis talus c) tibial epiphyseal injury

Ans (c)

- 99) A 6 year old boy has a history of recurrent dislocation of the right shoulder. On examination, the orthopedician puts the patient in the supine position and abducts his arm to 90 degrees with the bed as the fulcrum and then externally rotates it but the boy does not allow the test to be performed. The test done by the orthopedician is
- a) apprehension test b) sulcus test c)

Ans (a)

- 100) Regarding bone remodelling, all are true except
- a) osteoclastic activity at the compression site b) osteoclastic activity at the tension site c) osteoclastic activity and osteoblastic activity are both needed for bone remodelling in cortical and cancellous bones d) osteoblasts transforms into osteocytes

Ans (?)

visit message board at www.aippg.com

PG entrance made easy

- 101) A child is spinned around by his father by holding both hands. While doing this the child started crying and does not allow his father to touch his elbow. The diagnosis is
- a) pulled elbow b) radial head dislocation c) Annular ligament tear d) Fracture olecranon process

Ans (a)

- 102) The structures piercing the clavipectoral fascia are all except:
- a) Cephalic vein b) Thoraco acromial artery c) Lateral pectoral nerve d) Lateral pectoral artery

Ans (d)

- a) Anterior cerebral artery b) Middle cerebral artery c) Posterior cerebral artery artery
 - d) Superior cerebral

Ans (c)

- 104) Erection of penis is mediated by all the following except
- a) Nervi erigentes b) Pudendal nerve c) Sacral plexus d) Hypogastric plexus

Ans (d)

- 105) Active transport of chemicals across the cell membrane is mediated by:
- a) Channel protein b) Carrier protein c) G protein d) Na+- K+ ATPase.

Ans (b)

- 106) In a patient with respiratory rate of 14/min, tidal volume of 500 ml with a vital capacity 7000ml, the alveolar ventilation/minute is
- a) 2000 ml b) 4900ml c) 7000ml d) 7700ml.

Ans (b)

- 107) During sigmoidoscopy, if the rectum is inflated with gas, increased peristalsis is seen in
- a) Whole intestine b) Distal colon c) Proximal colon d) Whole colon

Ans (?)

- 108) In an unacclimatised person suddenly exposed to cold, the physiological effect seen is
- a) Hypertension b) Tachycardia c) Shift of blood from shell to core d) Non shivering thermogenesis

Ans (?)

- 109) Spuriously high BP is noted in all the following except
- a) Obesity b) Thick calcified vessels c) Small cuff d) Auscultatory gap

Ans (a)

- 110) Cerebellar herniation presents with all the following except
- a) Loss of consciousness b) Autonomic disturbances c) Neck stiffness d) Pupil dilatation

Ans (c)

- 111) Positive feedback is seen in all the following except
- a) LH Surge b) Stimulation of the gastric secretion by histamine and gastrin c) thrombolytic activity in the coagulation cascade d) Entry of Ca into the sarcoplasmic reticulum

Ans (d)

- 112) Vitamin K is needed for the post translational modification of
- a) Carboxylation b) Methylation c) Hydroxylation d) Transketolation

```
AIIMS MAY 2001 QUESTIONS with answers
  Ans (a)
  113) Amber codon refers to
  a) Initiating codon b) Mutant codon c) Stop codon d) Codon coding for multiple amino acids
  Ans (?)
  114) At physiological pH, the most stable amino acid is
  a) Histidine b) Lysine c) Arginine d) Leucine
  Ans (a)
  115) In cystinuria, amino acids excreted are all the following except:
  a) Ornithine b) Arginine c Lysine d) Histidine
  Ans (d)
  116) Dietary triglycerides are transported by
  a) Chylomicrons b) LDL c) VLDL d) HDL
  Ans (a)
  117) In which of the following reaction, thiamine is not used
  a) Alpha ketoglutarate to succinyl CoA b) Glucose to pentose c) Oxidative decarboxylation of Alpha keto amino
  acids d) Lactate to pyruvate
  Ans (d)
  118) In chromatography, mass movement of the substances is seen in
  a) Electrophoresis b) Diffusion c) Osmosis d) Paper chromatography
  Ans (a)
  119) The type of chromatography in which proteins are bound to another substance is
  a) Hydrophobic chromatography b) Absorption (Affinity) chromatography
  Ans (b)
  120) The end-product of citric acid cycle used in detoxification of ammonia in brain is
  a) Oxaloacetate b) Alpha keto glutarate c) Succinate d) Citrate
  Ans (b)
  121) Right parietal lobe lesions cause all the following except
  a) ideomotor apraxia b) Self neglect
  Ans (?)
  122) Investigation of choice for blood grouping in old blood stain on the cloth is
  a) Precipitin test b) Benzidine test c) Acid dilution test d) Hemin crystals
```

130) Kallu, a 22 year old male suffers from decreased sleep, increased sexual activity, excitement and

131) Rathi, a 26 year old female diagnosed to be suffering from depression now for the past 2 days had suicidal

spending excessive money excessively for the past 8 days. The diagnosis is

a) Amitryptiline b) Selegiline c) Haloperidol + Chlorpromazine d) ECT

a) Acute mania b) Acute psychosis c) Schizophrenia d) Psychosexual disorder

http://www.aippg.com/aiims2001.htm[12/09/2011 18:52:14]

tendencies, thoughts and ideas. The best treatment is

Ans (a)

Ans (a)

Ans (d)

- 132) Kallu, a 22 year old single unmarried man is suffering from sudden onset of 3rd person hallucinations for the past 2 weeks. He is suspicious of his family members and had decreased sleep and appetite. The diagnosis is
- a) Schizophrenia b) Acute psychosis c) Acute mania d) Delirium

Ans (b)

- 133) A 60 year old male suffering from auditory hallucinations is says that people staying upstairs are talking about him and conspiring against him. He dropped a police complaint against them but the allegations were proved to be wrong. The diagnosis is
- a) Schizophrenia b) Depression c) Dementia d) Delusional disorder

Ans (a)

- 134) In India the commonest cause of juvenile onset of DM is
- a) MODY b) Fibrocalcific pancreatopathy c) Gall stones d) IDDM

Ans (b)

- 135) A neonate has central cyanosis and short systolic murmur on the 2nd day of birth. The diagnosis is
- a) TGV b) TOF c) VSD d) ASD

Ans (a)

- 136) An 8 year old female child following URTI developed maculopapular rash on the face spreading onto the trunk which cleared on the 3rd day without desquamation and tender post auricular and suboccipital lymphadenopathy. The diagnosis is
- a) Measles b) Rubella c) Erythema infectiosum d) Kawasaki disease(Mucocutaneous LN Syndrome)

Ans (b)

- 137) A 4 month old HIV positive child following URTI ,developed sudden onset of breathlessness. The chest Xray shows hyperinflation. The O2 saturation was greater than 90%. The treatment of choice is
- a) Nebulized acyclovir b) i.v Ganciclovir c) Ribavirin d) Cotrimoxazole

Ans (c)

- 138) All of the following are features of systemic juvenile Rheumatoid arthritis except
- a) Rash b) fever c) Hepato Splenomegaly d) Uveitis

Ans (d)

- 139)A child climbs with alternate steps, builds a tower of 8-9 cubes, tells "I" but not his name and cannot say his age and sex. The probable age is
- a) 24 Months b) 36 Months c) 30 Months d) 48 Months

Ans (c)

140) A child suffering from acute diarrhea is brought to the casualty and is diagnosed as having severe

dehydration with pH of 7.23, Serum Na -125, Serum K-3, Hco3 16. The best IV fluid of choice is

a) 3% saline b) Normal saline c) N/3 saline + 10 % dextrose d) N/3 saline + 5% dextrose

Ans (?)

- 141) A child with recent onset of URTI after 2 days presents with acute onset of breathlessness, cough and fever. All of the following can be given except
- a) Antibiotics b) Antipyretics c) O2 inhalation d) Morphine

Ans (d)

- 142)A 6 month old child having severe dehydration comes to the casualty with weak pulse and unrecordable BP. Repeated attempts in gaining IV access has failed. The next best step is
- a) Venesection b) Jugular vein catheterization c) Intraosseous IV Fluids d) Try again

Ans (c)

- 143) A 6 year old child with acute onset of fever of 104 F developed febrile seizures and was treated. To avoid future recurrence of seizure attacks what should be given
- a) IV diazepam infusion over 12 Hrs b) Paracetamol 400 mg + Phenobarbitone daily c)pararacetamol 400 mg 6th Hrly d) Oral diazepam 6th Hrly

Ans (c)

- 144) An 8 year old child suffering from recurrent attacks of polyuria since childhood presents to the paediatrics OPD. On examination, the child is short statured, vitals and BP are normal. Serum Cr 6 Mg %, HCO3 16 mEq , Na 134, K 4.2 On USG bilateral small kidneys The most likely diagnosis is
- a) Polycystic Kidney disease b) Medullary cystic Kidney disease c) Nephronophthisis d) Reflux nephropathy

Ans (c)

- 145) A 40 year old male presents with recurrent bouts of vomiting since 9 months because of pyloric obstruction. The compensatory biochemical change is
- a) Respiratory acidosis b) Respiratory alkalosis c) Metabolic acidosis d) Paradoxical aciduria with hypo natremia and hypo chloremia

Ans (d)

- 146)A diabetic female at 40 weeks of pregnancy delivered a baby by elective CS. Soon after birth the baby developed respiratory distress. The diagnosis is
- a) Hyaline membrane disease b) Transient tachypnea of the newborn c) Congenital diaphragmatic hernia d) Tracheo esophageal fistula

Ans (a)

- 147)All are prognostic indicators of PIH except
- a) Serum Uric acid b) Low platelets c) Serum Na d) Elevated liver enzymes

Ans (c)

148) In a woman on subdermal progesterone implant, the menstrual abnormality seen is

a) Estrogen b) Progesterone c) Estrogen-Progesterone d) None

a) Sperm count b) Sperm abnormality c) Fallopian tube block d) Cervical factor abnormality

157) A 48 year old female suffering from severe menhorragia (DUB) underwent hysterectomy. She wishes to take hormone replacement therapy. Physical examination and breast are normal, but x ray shows osteoporosis.

156) Post-coital test detects all of the following except

http://www.aippg.com/aiims2001.htm[12/09/2011 18:52:14]

The treatment of choice is

Ans (c)

Ans (a/c)

- 158) A pregnant female, 38 years old, had a child with Downs syndrome. How do you assess the risk of Down's asyndrome in the present pregnancy?
- a) Chorionic villus biopsy b) Maternal alpha feto protein levels c) Maternal hCG d) USG

Ans (a)

- 159) A 28 year old female with a history of 8 weeks amenorrhea complains of vaginal bleeding and lower abdominal pain. On USG examination, there is gestational sac with absent fetal parts. The diagnosis is
- (a) corpus luteum cyst b) ectopic pregnancy c) Incarcerated abortion d)Threatened abortion

Ans (c)

- 160)Kamla, a 48 year old lady underwent hysterectomy. On the seventh day, she developed fever, burning micturiton and urinary dribbling. She can also pass urine voluntarily. The diagnosis is
- a) uretero-vaginal fistula b) vesico-vaginal fistula c) Urge incontinence d) Stress incontinence

Ans (a)

- 161)A patient treated for infertility with clomiphene citrate presents with sudden onset of abdominal pain and distension with ascites. The probable cause is
- a) Hyperstimulation syndrome b) Uterine rupture c) Ectopic pregnancy rupture d) Multi fetal pregnancy

Ans (a)

- 162) A woman at 8 months of pregnancy complains of abdominal pain and slight vaginal bleed. On examination, the uterine size is above the expected date with absent fetal heart sounds. The diagnosis is
- a) Hydramnios b)Uterine rupture c) concealed hemorrhage d) active labor

Ans (c)

- 163) In a woman having a previous history of Caesarian section, all of the following are indications for trial labor except
- a) Occipito posterior position b) fetal distress c) breech presentation d) Mid pelvic contraction

Ans (b)

- 164) All are indicators for the assessment of the nutritional program except
- a) Weight and height of the preschool child b) Prevalence of low Birth weight less than 2.5 kg in community c) Nutritional assessment of the preschool child d) Prevalence of pregnant mothers having Hb < 11.5 g% in the 3rd trimester

Ans (d)

- 165) A concept directed against prevention of risk factors of CAD is
- a) Primordial prevention b) Secondary prevention c) Health education d) Primary prevention

Ans (a)

166) In a community, the specificity of ELISA is 99% and sensitivity is 99%. The prevalance of the disease is 5/1000. Then, the positive predictive value of the test is

168) A person wants to visit a malaria endemic area of low level chloroquine resistant falciparum malaria. The best chemoprophylaxis is

a) Chloroquine b) Proguanil + Chloroquine c) Sulfadoxine + pyrimethamine d) Mefloquine

Ans (d)

169) A 35 year old male suffering from sudden onset of high grade fever. On malarial slide examination, all stages of the parasite are seen with schizonts of 20 microns size with 14-20 merozoites per cell and yellow brown pigment. The diagnosis is

a) Plasmodium falciparum b) Plasmodium vivax c) Plasmodium malariae d) Plasmodium ovale

Ans (b)

- 170) A child after consuming food in a party complaints of vomiting and diarrhea within 1-5 hours. The diagnosis is
- a) Staphylococcus aureus b) Streptococcus c) Clostridium Perfringens d) Clostridium Botulinum

Ans (a)

- 171) Culex tritaenorrhyncus transmits
- a) Dengue fever b) Yellow fever c) KFD d) Japanese encephalitis

Ans (b)

- 172) For the disposal of the hospital refuse, the bag made by cadmium is not used because incineration of the bag causes poisonous toxic fumes evolution. The color of the bag is
- a) Black b) Red c) Blue d) Yellow

Ans (?)

- 173) Berkesonian bias refers to
- a) Different rates of admission to the hospital b) Interviewers bias

Ans (?)

- 174) A 10 year old boy following a road traffic accident presents to the casualty with contaminated wound over the left leg. He has received his complete primary immunization before preschool age and received a booster of DT at school entry age. All of the following can be done except
- a) Injection of TT b) Injection of human antiserum c) Broad spectrum antibiotics d) Wound debridment and cleaning

Ans (a)

175) A malarial survey is conducted in 50 villages having a population of one lakh. Out of 20,000 slides examined, 500 turned out to be malaria positive. The annual parasite index is

a) 20% b) 5/1000 Population c) 0.5% d).4%

Ans (b)

- 176) For a typhoid endemic country like India, the immunization of choice is
- a) TAB Vaccine b) typhoral 21A oral vaccine c) monovalent vaccine d)

Ans (b)

- 177) Kallu, a 22 yr old male had an outing with his friends and developed fever of 38.5 degree C, diarrhea and vomiting following eating chicken salad. 24 hours back, two of his friends developed the same symptoms. The diagnosis is
- a) Salmonella enteritis poisoning b) Bacillus cereus c) Staphylococcus aureus d) Vibrio cholera

Ans (?)

- 178) Simple randomization is done for
- a) Every person has an equal and known chance of selection

Ans (c)

- 179) In a normal distribution curve, the true statement is
- a) Mean = SD b) Median = SD c) Mean = 2 Median d) Mean = Mode

Ans (a)

- 180)On prescription of oral pills to the user, the health worker will ask about the following except
- a) Number of live children b) calf tenderness c) Headache d) Swelling of the feet

Ans (a)

- 181) A patient of paucibacillary tuberculoid leprosy completed 6 months of multidrug therapy. The response to therapy is good, but the lesion has not healed completely. According to the WHO criteria, which of the following should be done?
- a) Stop treatment and watch b) Continue the treatment for 6 more months c) Continue Dapsone for 2 more months d) Test for drug resistance

Ans (a)

- 182) General fertility rate is a better measure of fertility than the crude birth rate because the denominator includes
- a) 15-45 years of age female. b) Midyear population c) Total woman population d) Married woman population

Ans (a)

183) A patient with sputum positive pulmonary tuberculosis is on ATT for the last 5 months but the patient is still positive for AFB in the sputum. This case refers to

- a) New case b) Failure case c) Relapse case d) Drug defaulter
- Ans (a)
- 184) Under the baby friendly hospital initiative program, all of the following can be done except
- a)Breast feeding started 1-4 hours after birth b) Mother and the child are kept together for 24 hours of the day c) Feeding on demand d) Exclusive breast feeding without any other food is preferred upto 4 months
- Ans (a)
- 185) In India. all are direct causes of maternal mortality except
- a) Cardiac disease b) Eclampsia c) Hemorrhage d) Abortion
- Ans (5)
- 186) In a group of 100 children, the weight of a child is 15 Kg. The standard error is 1.5 Kg. Which one of the following is true
- a) 95% of all children weigh between 12 and 18 Kg b) 95% of all children weigh between 13.5 and 16.5 Kg
- c) 99% of all children weigh between 12 and 18 Kg d) 99% of all children weigh between 13.5 and 16.5 Kg.
- Ans (a)
- 187) Malaria incidence in a village in the year 2000 is 430, 500, 410, 160, 270, 210, 300, 350, 4000, 430, 480, 540. Which of the following is the best indicator for assessment of malaria incidence in that village by the epidemiologist?
- a) Arithmetic mean b) Geometric mean c) Median d) Mode
- Ans (a)
- 188) In which of the following are granulomas not seen
- a) Wegeners Granulomatosis b) Giant cell arteritis c) Microscopic polyangiiitis d) Chrug-Strauss vasculitis
- Ans (a)

more papers/updates at

www.aippg.com

he standard error is 1.5 Kg. Which one of the following is true

- a) 95% of all children weigh between 12 and 18 Kg b) 95% of all children weigh between 13.5 and 16.5 Kg
- c) 99% of all children weigh between 12 and 18 Kg d) 99% of all children weigh between 13.5 and 16.5 Kg.
- Ans (a)
- 187) Malaria incidence in a village in the year 2000 is 430, 500, 410, 160, 270, 210, 300, 350, 4000, 430, 480, 540. Which of the following is the best indicator for assessment of malaria incidence in that village by the epidemiologist?
- a) Arithmetic mean b) Geometric mean c) Median d) Mode
- Ans (a)
- 188) In which of the following are granulomas not seen

a) Wegeners Granulomatosis b) Giant cell arteritis c) Microscopic polyangiiitis d) Chrug-Strauss vasculitis Ans (a)

more papers/updates at

www.aippg.com

AIIMS nov 1999 questions with answers www.aippg.com

mail corrections/questions/answers at contribute@aippg.com

1.	likely pierce which renal vein	the body just above the of the following structure c.Urinary bladder	ctures	ough the anterior abdominal a.Abdominal aorta al cord	wall, it will most b.Left
Ans:	` '	ed) Also the abdomin	al aorta enlite at I A	and the spinal cord ends at	· T 1
IXCI.	Shen page 307(our	ed). This one abdomin	ai aorta spiits at L+	and the spinar cord ends at	. Б1.
2.	fossa ovalis	wing is not a boundar c.Coronay sinu	-	ingle a.Tendon of Todaro icuspid valve ring	b.Limbus
Ans:		44(25:1 1)			
Ref:	Gray's Anatomy p6	44(35th ed)			
3.	a.Methionine b.	wing aminoacids is as Homocysteine c.Orni		ased risk of Myocardial infa	arction
Ans: Ref:	` '	1348 and table 242-1			
4.	abdomen and the s Myocardial infarct disease	•	lored. He gives a pa ne probable diagnos	n. On examination there was ast history of Cerebro vascusis a.Ulcerative colities	lar accident and
Ans:	` '				
Ref:	Harrison p1652				
5.	Which of the follo a.Inversion of Twa d.Electrical al	ave b.L	least likely in a pareft axis deviation	tient with left pneumothorax c.Small R wave	
overl	Harrison p1240."Rig			as right ventricular oft pneumothorax or left	
6.	A patient presents	12 hours following a	Myocardial infarcti	on. Which of the following	enzymes will be
	elevated at this per acetate Transferase	riod [1]	a.Lactate de	_	rum Glutamate Oxalo
Ans: Ref:	(c) Davidson 18th edn p	260			
7.		Malignant pleural effu		for surgical resection in a ca t of visceral pleura c.Hilar	
Ans: Ref:		12, p312.Harrison Tab	le 90-5		
8.	hypertension. He h	-	I level which was osis a.Bilater	hemoptysis. He was having not suppressible with high oral adrenal hyperplasia b.ad ACTH producing lung cancer.	dose dexamethasone. Irenal
Ans:		o 222 5			
rei:	Harrison p2044, tabl	C 334-3			
9.		ng aminoacids are sepa st to the anodic end	-	nem on agarose gel, at pH 7, lycine b.Valine	, which one of them c.Aspartic

Ans:?d

Ref:accoding to a similar question in NMS Step!

10. While bathing a 6 month old child, his mother noted that there was a swelling in the abdomen towards the left side. On examination there was an abdominal mass, which showed calcification near the left kidney. What is the most probable diagnosis a.Lymphoma b.Leukemia

c.Neuroblastoma d.Renal cell carcinoma

Ans:(c)

Ref:

11. A G₂P₁+0+0, Diabetic mother presents at 32 weeks of pregnancy. She gives a history of full term fetal demise during her last pregnancy. Her sugar is now controlled and the child is stable. What is the best plan of action

a.Await spontaneous delivery b.Induce at 38 weeks

c.Induce at 40 weeks

d.Cesarian section at 38 weeks

Ans:(a)

Ref:DewHurst's OBG 6th edition, p205

12. Which of the following is an absolute indication for Cesarian section in pregnancy associated with heart disease a.Pulmonary stenosis b.Coarctation of Aorta c.Eisenmenger syndrome d.Ebstein's anomaly

Ans:(b)

Ref:Dutta, p298

13. Basanti, 23 year old pregnant women presents with features of dilated cardiomyopathy. Which of the following drugs you will not give to treat her a.Digoxin b.ACE Inhibitors c.Diuretics d.vasodilators

Ans:(b)

Ref: Due to the teratogenecity of the ACE inhibitors

14. The ?9 month old child of a diabetic mother presents with tachypnea and hepatomegaly. Echo cardiography of the heart showed normal cardiac morphology with asymmetric septal hypertrophy. Which of the following you will give to treat this child a.Digoxin b.Frusemide c.Propranolol d.Isoptin

Ans:(c)

Ref: Harrison p1331

15. Under the National Polio Eradication Program, a case of Acute Flaccid Paralysis is confirmed as Polio, under the following circumstances except a.If a case is lost to follow up b.If a case could not be confirmed because the patient died before that c.If a wild strain of polio virus is isolated from stool d.If a patient develops paralysis 30 days after diagnosis of AFP

Ans:(d)

Ref:Park p156

16. What is the number of FRU units per district a.01-- 03 b.04 -- 06 c.07 -- 09 d.10 -- 12

Ans:(d)

Ref: Park page 308. Its given as 6-12 in addition to the district hospital. So we feel **d** is a better choice

17. Child of Vasanthi, was weaned from breast milk on the fifth day and was given sugar cane juice. The child developed hypoglycemia and hepatomegaly. Biochemical examination showed hypophosphatemia and reducing substances in urine. The child is probably suffering from which of the following enzyme deficiencies a.Aldolase B b.Fructokinase c.Glucose 6 Phosphatase d.Beta Galactosidase

Ans:(a)

Ref:Harrison p2209, Nelson 16th edition, p407

18. Sex ratio in India according to the 1991 Census is a.929 b.972 c.934 d.1012

Ans:(a)

Ref:Park, p314

19. Calculate the median from the following values 1.9, 1.9, 1.9, 2.1, 2.4, 2.5, 2.5, 2.5, 2.9 a.1.2 b.1.9 c.2.25 d.2.5

Ans:(c)

Ref: Refer Park

20. Which of the following is not spread by Aedes mosquito a.Dengue fever b.Chickungunya c.Japanese Encephalitis d.Yellow fever

Ans:(c)

Ref:Refer any micro text book

21. Median weight of 100 children was 12kgs. The Standard Deviation was 3. Calculate the percent coefficient of variance a.25% b.35% c.45% d.55%

Ans:(a)

Ref:It is calculated as Standard Deviation/Mean. So it is 3x100/12 = 25% See p436 of Mahajan's text book of preventive medicine

22. All of the following are random sampling methods except a.Simple random b.Cluster sampling c.Stratified random d.Quota Sampling

Ans:(d)

Ref:Park p582

23. In a group of persons taking part in a controlled trial of an antihypertensive drug, the Blood Pressures were measured before and after giving the drug. Which of the following tests will you use for comparison

a.paired t test

b.F test

c.t test

d.Chi square test

Ans:(a)

Ref:Refer any statistics book, you will get the explanation

24. Widmark's formula is used for measurement of blood levels of a.Benzodiazepines b.Barbiturates c.Alcohol

Ans:(c)

Ref: Refer text book of Forensic Medicine by Reddy

25. Cherry red color in post mortem staining is a feature of poisoning with a.Nitrites b.aniline c.Phosphorus d.Carbon Monoxide

Ans:(d)

Ref: Refer text book of Forensic Medicine by Reddy

26. Elevated levels of cyanide is seen in death due to which of the following a.Cold b.Scald c.Starvation d.Thermal burns

Ans:(d)

Ref: Refer text book of Forensic Medicine by Reddy

27. Kalloo 45 years old, having a 10 year history of alcoholism, presents with complaints of confusion, ataxia, ophthalmoplegia and peripheral neuropathy. What is the most probable diagnosis a.Wernicke's encephalopathy b.Korsakoff's psychosis c.Delerium tremens d.Alcoholic hallucinations

Ans:(a)

Ref:Harrison p2455

28. Lalloo, 60 yrs of age, a known case of cirrhosis liver, presents with increased levels of Alpha feto protein, hepatomegaly 3 cm below costal margin. USG showed lesions involving the right lobe of the liver. What is the most probable diagnosis a.Focal nodular hyper plasia b.Hepato cellular carcinoma c.Hepatic adenoma d.metastasis

Ans:(b)

Ref:Harrison p579-580

29. What is the most common mode of inheritance of von Williebrand's disease

a.Autosomal dominant b. Autosomal recessive c.X linked recessive

d.Co dominant

Ans:(a)

Ref: What is the most common mode of inheritance of von Williebrand's disease a.Autosomal dominant

b.Autosomal recessive c.X linked recessive d.Co dominant

Ans:(a)

Ref: Harrison p 733

20 year old boy, presented with severe hematemesis. On examination there was no hepatomegaly, mild 30. splenomegaly present. On endoscopy esophageal varices were seen. What is the most probable a.Cirrhosis liver b.Budd Chiari syndrome diagnosis c.Non cirrhotic

portal fibrosis d. Veno occlusive disease

Ans:(c)

Ref:Harri p 1710

31. What is the most common cause for Budd Chiari syndrome a.Right ventricular failure c.valve in hepatic veins d.Nephrotic syndrome b.PNH

Ans:(b)

Ref: Harrison p1709. Worldwide the commonest cause is a membrane in the IVC(Anderson's pathology p1415,10th edition)

32. Which of the following is not seen in Paroxysmal Nocturnal Hemoglobinuria a. Hypocellular bone

c.Increased LAP score d.Pancytopenia

marrow b.Hemosiderinuria Ans:(c)

Ref:Harrison p670

33. All of the following are seen in polycythemia rubra vera except a.Increased Vit B₁₂ binding capacity (>900micromols/dL) b.decreased LAP score c.Leucocytosis d.increased platelets

Ans:(b)

Ref:Harrison p681

What is the size of the microfilter used in blood transfusion sets 34. a.50micro meters b.150 micro meters c.170 micro meters d.250 micro meters

Ans:(c)

Ref: Clinical Practice of Transfusion Medicine p323

35. All of the following are part of Manning's criteria except a. Fetal respiratory movements b.Non stress test

c.Fetal body movements d.Vibroacoustic stimulation

Ans:(d)

Ref: ObstetricsDutta p 115

A patient with choriocarcinoma, is not responding to the usual doses of methotrexate. She is having 36. jaundice. Which drug will you prefer for further treatment a. Actinomycin D

b.Cyclophosphamide c.Cisplatin d.Chlorambucil

Ans:(a)

Ref:ObstetricsDutta p 212

37. Which of the following is the most reliable indicator of Ectopic gestation gestational sac in USG b.Arias Stella reaction c.Culdo centesis showing blood in the posterior cul-de-sac d. Absence of the normal doubling of hCG levels

Ans:(a)

Ref: ObstetricsDutta p199

38. A 22 year old lady present with pain in the right iliac fossa. On examination there was tenderness and 39.

40.

41.

42.

43.

44.

guarding. Which of the following should not be done in this case a.Put patient b.give I.V.glucose c.Inj. Pethidine I.M. d.Plain X Nil orally ray abdomen Ans:(c) **Ref:**Old Bailey p839 A child presents with history of blunt injury abdomen associated with splenic trauma. On examination the child is stable. Which of the following is the treatment of choice a. Splenorrhaphy d.Arterial embolisation b.Observation c.Splenectomy **Ref:** Synopsis of Emergency pediatric Medicine p687, Nelson p1527 Which of the following is true about carcinoma colon a.Lesion on the left side of the colon presents with features of anemia b. Solitary metastasis is liver is not a contraindication for surgery c.mucinous carcinoma has a good prognosis d.Duke's A stage should receive adjuvant chemotherapy Ans:(b) **Ref:**Harrison p576 A patient with Hodgkin's lymphoma is having a single cervical lymphnode. Biopsy showed lymphocyte predominant variant. Which of the following is the treatment of choice a. Chemotherapy with Radiotherapy b.Chemotherapy only c.Radiotherapy only d.No treatment needed **Ref:**Harrison p710 Lalloo, a 55 year old chronic smoker, presents with complaints of hoarseness of voice. On examination there is a single enlarged painless lymphnode in the left supraclavicular area. What is the next step to be done a. Excision biopsy of the node b. Laryngoscopy and Chest X ray c.CT scan d.Sputum for AFB Ans:(b) **Ref:**Harrison p550 A girl presents with complaints of melena. On examination there are pigmented lesions involving her mouth and lips. Two of her sisters also had similar complaints. Which of the following is the most probable diagnosis a.Kronchite Canada syndrome b.Puetz Jegher's syndrome c.Gardner's syndrome Ans:(b) **Ref:**Old Bailey p799 30 year old Basanti presents with light brown lesions involving both her cheeks. The lesions had never been erythematous. Which of the following is the most probable diagnosis c.Air borne Contact Dermatitis d.photodermatitis b.Chloasma **Ref:**Refer any skin text book All the following malignancies are associated with HIV except a.Astrocytoma b.Non c.Gastric adenocarcinoma Hodgkin's lymhoma d.Kaposi's sarcoma

Ans:(b)

45.

Ans:()

Ref:Sorry I could not find a definite answer, it could be Astrocytoma according to a book called Cancer Medicine

Babloo, 5 years, presents with small hypopigmented scaly macules on his cheek. Some of his classmates also 46. have similar lesions. Which of the following is the most probable diagnosis a.Pityriasis alba b.Pityriasis rosea c.Pityriasis versicolor d.Indeterminate

leprosy

Ref:p258 Anderw's disease of Skin, 9th edition....a very good book

47. A 11 month old child presents with complaints of respiratory distress. On examination there is bilateral crepitations and wheezing. Which of the following is the most likely cause b.respiratory syncitial virus c.adenovirus a.pneumonia d.rhinovirus Ans:(b) Ref:Old Ghai p282 A patient presents with features suggestive of chronic pancreatitis. ERCP examination showed "chain of 48. Lakes" appearance. Which of the following is the most appropriate management for this patient a. Side to side pancreatico jejunostomy b.Distal pancreatic resection and end to side c. Whipple's resection d.sphincterotomy anastomosis. Ans:(?a) **Ref:** According to Schwartz pretest A patient presents with a pancreatic pseudocyst 5cm in size, 3 weeks duration. What is the best method to 49. a.External drainage manage this case b.USG and follow up c.cystogastrostomy d. Needle aspiration Ans:(b) **Ref:**Harrison p1746 Kalloo, 25yrs, presented with a mass in the right iliac fossa. On laprotomy it was found to be a carcinoid 50. 2.5cms in diameter. What is the next step in management a.Segmental resection b.Right hemicolectomy c.Appendicectomy d.do yearly 5-HIAA Ans:(b) Ref:New Bailey p1092 A patient presents with head ache, intermittent claudication and dizziness. Which of following may be the 51. a. Tetrology of Fallot b. Coarctaion of aorta underlying cause ductus arteriosus d.Atrial septal defect Ans:(b) Ref: Harrison p1306 A needle aspiration from the thyroid nodule of a patient with pituitary tumor and pheochromocytoma shows 52. c.Anaplastic which of the following a.Follicular carcinoma b.Medullary carcinoma carcinoma d.Papillary carcinoma Ans:() Kalloo 45 years presents with a swelling in the thyroid gland and a lymphnode in the neck. Aspiration of the 53. node shows amyloid material. What is the management of choice for this patient a. Hemithyroidectomy with neck dissection b.Total thyroidectomy c. Total thyroidectomy with neck irradiation with neck dissection d.Hemithyroidectomy Ans:(b)

Ref:Harrison p2031

A patient presents with intermittent head ache. On examination there is hypertension and a thyroid nodule. 54. Which of the following steps is to be taken next a. Urine HIAA levels

b.Urine VMA and aspiration of the thyroid nodule

Ref: It is a case of MEN 2.

55. Basanti, 40 yrs, underwent subtotal thyroidectomy. In the recovery room she developed stridor. There was some staining of the wound with blood. Which of the following is the least likely cause a.Tracheomalacia b.Bilateral recurrent nerve palsy c.Hematoma formation d.Hypocalcemia

Ans:(d)

Ref: Probable explanation Old Bailey p522. Most cases of hypocalcemia presents on days 2-5 After thyroidectomy, a patient developed a wound hematoma in the ward associated with respiratory 56. distress. Which of the following is the next best step to do a.Orotracheal intubation b.immediate opening of the wound c.observation d.Send the patient to the theatre to remove the clots Ref:Old Bailey p522 A post thyroidectomy patient presents with tingling and perioral paresthesia. Serum calcium level was 7 57. mg/dL. Which of the following is the best line of management a.Oral vitamin D₃ b.Oral vitamin D₃ with calcium c.I.V.calcium gluconate d.Observation Ans:(c) Ref: 58. Bowel does not get strangulated in which of the following a.Recto uterine pouch c. Ileo-colic recess b.Omental bursa d.Para duodenal and peritoneal recess Ans:(a) Ref:Old Bailey p823 59. Vocal cord paralysis is due to involvement of which of the following nerves b.Internal laryngeal c.Recurrent laryngeal a.External laryngeal d.Superior laryngeal Ans:(c) Ref: 60. Vasanti, 28 year old, presents with complaints of tightness of fingers. There is also history of dysphagia. Which of the following is the probable diagnosis a.Dermatomyositis b.Scleroderma c.Rheumatoid arthritis Ans:(b) **Ref:** Harrison p1892 A lady approaches a physician for contraceptive advice. On examination there were two symmetrical ulcers 61. on vulva, which were well defined with a firm base. Which of the following is the most likely cause a.Syphilis b.Chancre c.Herpes d.Malignancy Ans:(a) Ref: 62. Carcinoma endometrium with involvement of inguinal nodes belongs to which stage a.StageI b.Stage II c.Stage III d. Stage IV Ans:(d) Ref: Dewhurst's OBG p564 Cone biopsy is indicated in all the following conditions except 63. a.Micro invasive carcinoma b.indefnite diagnosis on colposcopy c.CIN III d.Cervical metaplasia Ans:(d) Ref: Harrison p609 64. Pap smear from a lady shows CIN grade III. Which of the following is the next step in management a.cone biopsy b.punch biopsy c.large loop d.colposcopy directed biopsy excision

Ans:(d) Ref:

65.	A patient is diagnosed to have CIN II. She approaches you for advice. You can definitely tell her the risk of lesion progressing to malignancy as a.5% b.15% c.60% d.30%
Ans:(Ref: ˈ	() The progress rate for CIN III is 18% by 10yrs and 36% by 20 yrs(Dew Hurst). So the answer could be 5%
66.	A child presents with multiple permeating lesions involving all the bones in body. Which of the following is the most probable diagnosis a.Neruoblastoma b.Histiocytosis X c.Metastasis from osteosarcoma d.Metastasis from Wilm's tumor
Ans:((b) Robbin's page 685
Kei.	Xobbili's page 003
67.	A 70 year old man presents with urinary retention and back pain. Which of the following investigations is needed next a.Serum acid phosphatase b.Serum alkaline phosphatase c.serum electrophoresis d.serum calcium
Ans:(Ref:	(\mathbf{a})
68.	Which of the following is not seen after trans urethral resection of prostate a.Hyponatremia b.Hypernatremia c.Transient blindness d.convulsions
Ans:(Ref:((b) Old Bailey p978
69.	A patient is having benign prostatic hyperplasia. He is having a blood pressure of 180/110mmHg and a serum Creatinine of 3.5. Which of the following drugs is not to be used to treat him a.Prazocin b.Enlapril c.Amlodipine d.Metoprolol
Ans:(Ref:	(b) Enlapril is excreted mainly by kidney and Metoprolol mainly by liver. Patient's creatinine is high
70.	A patient presents at 32 weeks of pregnancy with suspected antepartum hemorrhage. Her blood pressure is 80/60mmHg. Which of the following is the next step in management a.Immediate cesarian section b.careful observation c.blood transfusion
Ans:(Ref:	
71.	Scanty, foul smelling, painless discharge from the ear is a characteristic feature of which of the following lesions a.Acute otitis media b.otitis externa c.central perforation d.cholesteatoma
Ans:(Ref:	(d) Text book of ENT by Dingra
72.	A 70 year old man presents with complaints of tinnitus. Which of the following is the most probable diagnosis a.labrynthitis b.acoustic trauma c.ASOM d.acoustic neurinoma
Ans:(Ref:]	(d) Fext Book of ENT Scott Brown, p3/21/10
73.	A 55 year old smoker presents with complaints of hemoptysis. On bronchoscopic examination, there was a lesion in the distal trachea which was growing in to the lumen. Which of the following is the most probable diagnosis a.Squamous cell carcinoma b.adenoid cystic carcinoma c.squamous papilloma d.Muco Epidermoid carcinoma
Ans:(Ref: I	(a) Robbin's 6th Edition p744
74.	After hyperventilating for some time, holding the breath is dangerous since a.it can lead on to CO_2 narcosis b.due to the lack of stimulation by CO_2 anoxia can go into dangerous

Ref:

75.

Ref:

76.

77.

78.

c.decreased CO₂ shift the ODC to the left d. levels alkalosis can lead on to tetany Ans:(b) Blood gas measurements of a patient shows the following values pH 7.2 p CO₂ 80mmHg, pO₂ 46mmHg. Which of the following could be the most probable diagnosis a.acute b.acute exacerbation of COPD c.ARDS asthma d.severe pneumonia Ans:(b) Sulfur granules in actinomycosis are composed of a.organisms b.Neutrophils and lymphocytes c.monocytes d.eosinophils Ans:(a) **Ref:**Harrison p991 In lipoprotein lipase deficiency which of the following is increased a.VLDL b.LDL c. HDL d.Chylomicrons Ans:(d) **Ref:**Harrison p 2142 Lipid lowering agents Statins, act in all the following ways except a.decreased hepatic cholesterol synthesis b.decreased LDL receptors c.Inhibiting HMG Co-A reductase d.decreasing VLDL Ans:(b) **Ref:**Harrison p 2147 Statin induced myopathy is not exacerbated by which of the following drugs a. Nicotinic acid b. Enlapril c. Erythromycin d. Clofibrate What is the attitude of the lower limb following posterior dislocation of hip a.abduction,

79.

Ref:Harrison p 2147

80. b.adduction, flexion and internal flexion and internal rotation rotation c.abduction flexion and external rotation d.adduction flexion and external rotation

Ans:(b)

Ref:

A child falls from a height and lands on his fully outstretched hands. On examination there is pain and 81. swelling over his right elbow. The probable diagnosis is a.Fracture both bones forearm b.Supra condylar fracture of humerus c.posterior dislocation of elbow. d.Fracture olecranon

Ans:(b)

Ref:

A man was diagnosed to have myositis ossificans progressiva at the age of 20 years. He died five years later. 82. What is the most probable cause of death a starvation and chest infection b myocarditis c.hypercalcemia d.hyperphosphatemia

Ref: PostGraduate text book of Clinical Orthopedics, p61

83. A patient is having a left tibial fracture which is on POP cast for two months. Now he needs mobilization of

Ans:('Ref:	a single crutch. On which side side c.right side?c)	de will you use this d.both sides	crutch		a.Any side	b.left
84.			fever also. Wh	nat is the most	-	•
Ans:(I Ref:H	o) arrison p613					
	Histology of Ewing's sarcon following	na shows small roun a.Iron	nd cells. These b.Fat	cells are filled	d with which of the d.Glycogen	
,	arrison p613					
Ans:(l	A 50 year old patient presen the likely diagnosis b) nderson pathology p1807	ts with a lesion in t a.osteosarcoma		olving the sact a c.metastasis	rum which is sclerotic	. What is
	A child was taken to the doc His teacher says that he freq board. What is the most prob c.Presbyopia	uently squeezes his		that there is di	-	
Ans:(a Ref:	n)					
	Basanti, a 20 year old female there is ptosis and diplopia is diagnosis c.presbyopia (2b)		ections. What is palsy		bable	nination
89. Ans: (a	,	h intolerance to light b.acute post	ht. What is the erior uveitis	most probable c.epidemi		
Ref:E	xplanation-Epidemic Keratoo	conjunctivitis is bila	nteral in 90% of	f cases		
90.	Which of the following is th a.Toxocara b falciparum	e commonest infect Toxoplasma gondi		ses blind ness c.Tenia solium		odium
Ans:(l Ref:Pi	o) covided by Ophthal PGs					
91.	All the following anatomica a.small cornea d.short axial length of ey	b.flat corne		• •	re glaucoma except or chamber shallow	
Ans:(l Ref:T						
92.	In a hypertensive patient wit a.Dipivefrine	th glaucoma which b.Beta blockers	of the following	ng is not used c.alpha agonis	st d.la	ser

trabeculoplasty

Ans:(?a)

Ref:

93. A patient complains of evening halos and occasional head aches for some months. On examination anterior chamber of both the eyes are shallow and the intra ocular pressure is normal. This condition represents what stage of glaucoma a.constant instability b.prodrome c.absolute d.acute

Ans:(b)

Ref:Parson p217

94. A five year old child presents with mild proptosis and loss of vision of one eye. On examination direct pupillary reflex is absent and consensual reflex is present. What is the most probable diagnosis a.Retinoblastoma b.optic disc angioma c.optic nerve glioma d.optic sheath meningioma

Ans:(b)

Ref: Walsh and Hoyt's clinical neuroophthalmology p682

95. A 48year old lady presents with unilateral mild axial proptosis. There is no history of redness or pain.

Which of the following is the most appropriate investigation a.CT scan to rule out meningioma b.USG to rule out orbital pseudotumor c.T3 and T4 measurement to rule out thyrotoxicosis d.Thyroid scan

Ans:(?c)

Ref: Again Ophthal PGs in AIIMS

96. Ramesh 60 years, presents with generalized bone pain. On examination there is elevated ESR of 100mm, serum globulin 7, lytic lesions in the skull, serum creatinine of 3.5mg/dL and serum calcium of 11mg/dL. What is the most likely diagnosis

a.Waldenstrom'smacroglobulinemia b.Multiple myeloma c.Hyperparathyroidism

Ans:(b)

Ref:Harrison p 715

97. Blood turbulence is increased in which of the following situations a.Multiple myeloma b.lukemia c.polycythemia d.anemia

Ans:(d)

Ref:

98. Serum alkaline phosphatase in increased in which of the following diseases a.osteoporosis b.Paget's disease c.hypoparathyroidism d.Multiple myeloma

Ans:(b)

Ref: Harrison p 715 and p2267

99. 76 year old man presents with lytic lesions in the vertebra. X ray skull showed multiple punched out lesions . The most likely diagnosis a.Multiple myeloma b.hyperparathyroidism

Ans:(a)

Ref: Harrison p714

www.aippg.com

contribute questions to your free PG entrance site....

100. Basanti, an 8 year old girl, presents with recent onset of genu valgum and difficulty in walking. On X-ray examination there is metaphyseal widening and osteoporosis. Investigations showed a serum calcium of 11mg/dL, serum phosphorus of 2.5 mg/dL and Alkaline Phosphatase of 30KAU.PTH was elevated The possible cause is a.Hypophosphatemic rickets b.nutritional rickets c.primary hyperparathyroidism d.azotemic renal dystrophy

Ans:()

Ref: The features are suggestive of primary hyperparathyroidism. The points against are the age and the symptoms.

Refer Harrison p 2255 and reach a conclusion

101. Recurrent Giardiasis is associated with a.C $_1$ esterase deficiency b.Common variable immunodeficiency c.Di George syndrome deficiency

Ans:(b)

Ref: Harrison p 1789

102. Which of the following best denotes classical complement pathway activation in immuno inflammatory conditions a.C₂, C₄ and C₃ decreased b.C₂ and C₄ normal C₃ is decreased c.C₃ normal and C₂, C₄ decreased

Ans:(a)

Ref: Harrison p 1771

103. Vasanti, a 25 year old girl, presents with complaints of fever and weakness. On examination there is splenomegaly of 3cm below the costal margin. Hb is 8 mg/dL TLC is 3,000/mm³, platelet count is 80,000/mm³. Which of the following is the least likely diagnosis a.Acute lymphocytic lukemia b.Anemia of chronic disease c.Aplastic anemia d.Megaloblastic anemia

Ans:(c)

Ref:Harrison p 673

104. A child with Ventricular septal defect developed Eisenmenger syndrome. What is the correct sequence of events which leads to this change a.Left to right shunt, Right ventricular hypertrophy, Pulmonary hypertension, Right to left shunt b.Left to right shunt, Pulmonary hypertension, Right ventricular hypertrophy, Right to left shunt c.Left to right shunt, Right ventricular hypertrophy, Right to left shunt, Pulmonary hypertension d. Pulmonary hypertension, Right to left shunt, Right ventricular hypertrophy, Left to right shunt

Ans:(a)

Ref:Old Ghai p239,242

105. A child is diagnosed to have acute gastro enteritis. The doctor wants to sent a stool sample to a lab in the periphery which is 16 - 18 hrs away. Which of the following mediums should he use to sent this sample a.Charcol cotton bud b.Carry Blair medium c.sterilized jar d.A medium with high CO₂ content

Ref:

Ans:(c)

106. Laparotomy of a lady with a suspected ovarian tumor showed bilaterally enlarged ovaries with smooth surfaces. Histology showed mucin secreting cells with a signet ring appearance. What is the likely diagnosis

a.primary adenocarcinoma of ovary b.granulosa cell tumor c.Krukenberg tumor

d.Dysgerminoma

Ans:(b)

Ref: Harrison p606

107. Lalloo 54 years, who is a known diabetic patient develops cirrhosis. There is associated skin hyperpigmentation and restrictive cardiomyopathy. Which of the following is the best initial test to diagnose this case a. Total Iron Binding Capacity b. Serum ferritin c. Serum copper d. Serum ceruloplasmin

Ans:(b)

Ref:Harrison p2151

108. A child presents with complaints of oliguria, abdominal distension and diarrhea. On examination there is deep jaundice. Hepatomegaly was present measuring 4cm below the costal margin. Conjugated bilirubin in blood was 38mg/dL, and there was urine urobilinogen and bile pigments. Hemoglobin was 4mg/dL and

Ans:(case count	ine was 3 mg/dL. Which a.G-6-d.leptospiral antibody le	PD level in blood	is of least importance b.Serum cerulop	
109.	generalized ly	ing sheep, presented with imphadenopathy. There w nuloma. These are most li b.Brucella canis	vas also associated her kely due to infection	oatomegaly. Biopsy of with a.E	
Ans:(a) CMDT2000, p1	360			•
110. Ans:(diameter in th	nts with complaints of ab e renal pelvis. The next s b.pyelolitho	tep in management of		renal stone 2.5cm in
111. Ans:(Ref:	following is needed c.Dental extra their normal c	tot true under this situation b.H. action should be done only	n IV screening should l	a.Factor 8 cryoproe done for all cases	sthetic care. Which of the recipitate may be of lignocaine is same as
112. Ans:(Ref:	the distal phal tendon at the	following is true regarding lanx b.fracture of the middle phalar	he distal phalanx c.fr	a.avulsion of exten acture of the proximal	asor tendon at the base of phalanx d.avulsion of
113. Ans: (Ref: P	oxygen d)	ective way of preventing to c.antibiotics	etanus is a. d.Tetanus tox	Surgical debridement a oid	and toilet b.hyperbaric
Ans:(Hbe Ag d.H b)	ological tool for investigate (Bc Ag eference for that, but tradi	•	_	b.Anti HBc Ag c.Anti
115. Ans:(infection to the vaccine to the immunoglobu	child c.Full course of He	patitis B immunization	n to mother	b.Hepatitis B
Ref:	C)				
116.				h the uterus. Which of	camination there is a the following is the most egeneration of fibroid

c.premature placental separation

Ans:(b)



117. Fothergill's repair for prolapsed uterus will not lead to b.cervical distocia c.premature labor d.premature rupture of membrane

Ans:(a)

Ref: Shaw's textbook of Gynecology, chapter on prolapse of uterus. Fothergill can lead to second trimester abortions but not in first trimester, and the fibrosis of cervix after amputation can lead on to dystocia

118. A patient presents with post coital bleeding. On speculum examination there is a friable mass in the cervix. What is the next step in management a.punch biopsy b.coloposcopy directed biopsy c.6 monthly pap smear

Ans:(?a)

Ref:

119. A five year old child of normal intelligence presents with features of hypotonia. On examination there was tongue fasciculations and he keeps his body in a frog like position. What is the most probable diagnosis

a.Down's syndrome
b.Guillain Barre syndrome
c.Spinal muscular atrophy
d.Limb girdle atrophy

Ans:(c)

Ref: Nelson's p1887

120. Babloo, a 4 year old boy, presents with history of seizures. On examination there is hypopigmented patches on his face. There is mental retardation also. What is the most likely diagnosis a.Neurofibromatosis b.Tuberous sclerosis c.Sturge Weber syndrome d.incontinentia pigmenti

Ans:(b)

Ref:

121. ANCA is not associated with which of the following diseases a. Wegener's granulamatosis b. Henoch Schonlein purpura c.microscopic PAN d. Churg Strauss syndrome

Ans:(b)

Ref: Harrison p 1914, 1915

122. A child presents with a solitary white well defined patch of his right thigh. What is the diagnosis a.Piebaldism b.Nevus achromicus c.acral vitiligo d.albinism

Ans:(b)

Ref: Andrew's text book of Dermatology

123. What is the best prognostic indicator of multiple myeloma at the time of diagnosis anumber of myeloma cells in the marrow b.beta₂ microglobulin c.alkaline

phosphatase level d.hyper calcemia

Ans:(b)

Ref:Harrison p715

What is the line of management of a case of moderate to severe hepatic insufficiency with portal hypertension, according to the modified Pugh's classification a.sclerotherapy b.orthotopic liver transplantation c.shunt surgery d.conservative

Ans:(b)

Ref:CMDT2000 p 675

125. A five year old male child presents with complaints of fever and abdominal distension. He is having vomiting for the last five days. On examination there are 6 -- 8 pus cells/hpf in urine. WBC count shows 78% neutrophils. What is the best line of management a.send urine for culture and sensitivity and wait for results b.send for urine culture and sensitivity and start i.v.antibiotics immediately c.send urine for culture, do an USG and start choroquine



126. What is the treatment of choice in a pregnant lady having Plasmodium vivax infection a.chloroquine b.chloroquine+primaquine c.quinine d.chloroquine+pyrimethamine

Ans:(a)

Ref:

127. Which of the following is not a feature of idiopathic cholestasis associated with pregnancy a.serum bilirubin of 2 mg/dL b.serum alkaline phosphatase of 30 KAU c.SGPT of 200 units d.prolongation of prothrombin time

Ans:(?c)

Ref: Check p28 of Harrison

128. A pregnant lady presents with fulminant hepatitis. Which of the following is the most likely causative agent a.Hepatitis A b. Hepatitis B c.Hepatitis E d. Hepatitis D

Ans:(c)

Ref:

129. A lady presents with complaints of hemoptysis. Her chest X ray appears to be normal. What is the next best investigation a.bronchoscopy b.High Resolution CT c.sputum cytology

Ans:(a)

Ref: Harrison p198

В

130. A boy presents with one episode of painless gross hematuria. An excretory urogram showed a filling defect towards the lower renal infundibulum 1.5 cm in size. What is the next investigation to be done a.cystoscopy b.ultrasonography c.retrograde pyelography d.urine cytology

Ans:(?b)

Ref: Depending on a similar question from surgery pretest.

131. All are true regarding treatment with aminophylline except dose is to be decreased in smokers c.it increases the contractility of the diaphragm d.interaction with erythromycin can increase its toxicity

Ans:(b)

Ref:Harrison page 1424

What is the treatment of choice for myoclonic epilepsy in children a.phenytoin b.phenobarbitone c.sodium valproate d.ethosuximide

Ans:(b)

Ref:Harrison page 1424

133. A patient is having normal lung compliance and increased airway resistance. What is the most economical way of breathing for him

shallow

c.rapid and deep

d.rapid and shallow

Ans:(?a)

Ref:Will give you the reference soon

134. A 45 year old man presents with history frequent falls. He has difficulty in looking down also. What is the most probable diagnosis a.Normal pressure hydrocephalus b.Parkinson's disease c.Alzheimer's disease d.Progressive supranuclear palsy

Ans:(d)

Ref:Harrison p2360

135. Ans:	Impotence is a feature of which of the following b.Poliomyelitis c.Amyotropic lateral sclerosis d.Meningitis (a)
	Harrison table 376-1
136.	Non immune hydrops is not a feature of which of the following a.chromosomal abnormalities b.alpha thalassemia c.renal malformations in fetus d.fetal cardiac abnormalities
Ans: Ref:\	(c) William's obstetrics 28th edition p994
137.	A boy presents two weeks after an injury to his left eye. He complaints of bilateral pain and redness and watering from right eye. What is the probable diagnosis a.endophthalmitis b.optic neuritis c.sympathetic irritation d.sympathetic ophthalmitis
Ans: Ref:	(d)
138.	A 29 day old child presents with features of congestive cardiac failure and left ventricular hypertrophy. There was an associated short systolic murmur. Which of the following is the most likely cause a.Tetrology of Fallot b.Ventricular septal defect c.Transposition of Great arteries d.Rheumatic fever
Ans:	
Ref: 139.	The left ventricular hypertrophy could be a point against VSD A five year old child presents with left ventricular hypertrophy and central cyanosis. Which of the following is the underlying cardiac lesion drainage a.Partial anomalous pulmonary venous c.Eisenmenger syndrome d.Tetrology of Fallot
Ans:(Ref:((b)
140.	The murmur of HOCM is decreased in which of the following a supine position b standing position c.valsalva maneuver d.amyl nitrate inhalation
Ans: Ref:1	(a) Harrison p1234
141.	A young lady presents with hypertension. DTPA scan was normal. USG showed a small kidney on left side What is the next investigation a.DMSA b.Digital subtraction angiography c.CT scan abdomen d.Retrograde pyelogram
Ans: Ref:1	
142.	A breast fed child presents with hyper natremia (serum sodium >170mEq/L). His urine sodium is 70mEq/L Which of the following is the most likely cause a.Diabetes insipidus b.acute tubular necrosis c.severe dehydration d.excessive intake of sodium
Ans:	(?d) No reference till now.Please wait
143.	Which of the following values are suggestive of acute tubular necrosis a.urine osmolality >500 b.urine sodium >40 c.Blood urea nitrogen/plasma creatinine >20 d.Urine Creatinine / plasma creatinine >40
Ans:(Ref:1	•
144.	What is the management of a case of bullet injury to left side of the colon presenting at 12 hrs after the incident a.Primary closure b.proximal colostomy and bringing out the distal part as a mucus fistula c.resection and primary anastomosis d.proximal defunctioning colostomy

Ans:((b) Old Bailey p23
145.	Endoscopy of a patient having peptic ulcer disease showed features of chronic antral gastritis. Which of the following dyes will you use to stain a specimen taken from the stomach a.PAS b.gram stain c.Warthin starry stain d.Zeihl Nielson stain
Ans:(Ref:1	(c) Harrison p1599
146. Ans: (Ref:	All are done as part of radical mastoidectomy except a.closure of the Eustachian tube b.removing the cochlea c.removal of the ossicles d.exteriorisation of the mastoid (b)
147. Ans: (Ref: I	All the following can lead on to trophic ulcers in the fingers except a cervical disc prolapse combined degeneration of spinal cord c.leprosy d.syringomyelia (b) Harrison p2388, 2456
148. Ans: (Ref:	Zileuton is a.5 lipooxygenase inhibitor b.TX A ₂ inhibitor c.Leukotriene receptor antagonist (a) Tripathi
149. Ans: (Ref: I	
150. Ans: (Ref: I	than 7 days b.less than 28 days c.less than 1-4 days d.less than 1 year (d)
151. Ans: Ref: S	If the greater tuberosity of the humerus is lost which of the following movements will be affected a.adduction and flexion b.abduction and lateral rotation c.medial rotation and adduction d.flexion and medial rotation (b) Snell's text book of anatomy
152. Ans:(The prognosis of soft tissue sarcoma depends on which of the following grade b.tumor size c.histological type d.nodal metastasis (a) Harrison p1012
153. Ans: (Ref: I	
154.	Chemoprophylaxis is not indicated in which of the following a.measles b.cholera c.meningococcemia d.plague

Ref:	(a <i>)</i>	
155.	Which of the following is true regarding Nisseria meningitidis infection the sero type B is the most common cause b.all strains are uniformly sensitive to sulfonamides c.in children less than 2 years the vaccine is not effective the most common cause of meningitis in children	a.In India d.it is
Ans:(Ref:	(c) Γraditionally this is the answer. I will come up with a reference	
156.	monoxide poisoning c.cerebro vascular accident d.multiple sclerosis	b.carbon
Ans:((d) Harrison p2413 table 376-2	
157. Ans:(Ref: F	water a.all the samples should not contain coliform organisms consecutive samples of water should not contain any coliforms c.3 coliforms in a 100ml	b.3
158. Ans: (Starvation and diabetes mellitus can lead on to ketoacidosis. Which of the following features ketoacidosis due to diabetes mellitus cAMP and increased blood glucose equivalent to blood glucose equivalent to blood glucose equivalent to blood glucose (a)	o, increased Is which is
	Harrison p2071	
Ans:		cient
Ref: I	Park	
160.	A lady presents with a history of fracture radius, which was put on plaster of paris cast for 4 that she developed swelling of hands with shiny skin. What is the most likely diagnosis extensor policis longus tendon b.myositis ossificans c.reflex s dystrophy d.malunion	weeks. After a.rupture of ympathetic
Ans:((c)	
161.	In hand surgery which area is called "No man's land" a.proximal phalanx phalanx c.between distal palmar crease and proximal phalanx d.wri	b.distal st
Ref:		
162.	should be longer than the posterior flap c.stump should be long d.stump should	anterior flap d be short
	(<i>fc</i>) Old Bailey p169. For ischemic limbs the posterior flap should be long. For amputations in gen s to be more important	eral the stump
163.	For breast reconstruction which of the following is not used a.Transverse rectus abdominus	myocutaneous

c.Pectoralis major myocutaneous

flap

b.Transverse rectus abdominus free flap

flap d.Lattismus dorsi myocutaneous flap

Ans:(?c)

Ref:Provided by Surgery PGs

164. Kalloo, a 24 year old occasional alcoholic has got a change in his behavior. He has become suspicious that people are trying to conspire against him though his father states that there is no reason for his fears. He is getting hallucinations of voices commenting on his actions. What is the most probable diagnosis a.Delerium tremens b.Alcohol induced psychosis c.Schizophrenia d.Delusional disorder

Ans:(c)

Ref: He is an occasional alcoholic, which rules out alcohol induced psychosis. He is having typical third person auditory hallucinations and paranoid delusions, also his age is typical for schizophrenia.

165. Lalloo 40 years has recently started writing books. But the matter in his book could not be under stood by any body since it contained words which were not there in any dictionary and the theme was very disjoint. Now a days he has becomes very shy and self absorbed. When he addresses people he speaks about metaphilosophical ideas. What is the likely diagnosis a.Mania b.Schizophrenia c.A genius writer d.delusional disorder

Ans:(b)

Ref: This is a classical case of schizophrenia, characterized by neologisms, loosening of association, thought disorder. The point that he is shy and self absorbed rules out mania.

166. A patient was on treatment with trifluperazine for some time. He presents with complaints of hyperthermia, lethargy and sweating. What is the next step in management a.do a CT scan brain and a hemogram b.Hemogram, electrolyte levels and creatinine c.ECG, chest X ray and hemogram d.Hemogram, CPK and RFT

Ans:(d)

Ref: This is a case of malignant hyperthermia, for which d seems to be the best investigations

167. Vasanti, 45 years, was brought to casualty with abnormal movements which included persistent deviation of neck to right side. One day before she was prescribed Haloperidol 5mg three times daily from the psychiatry OPD. She also had an alternation with her husband recently. Which of the following is the most likely cause for her symptoms

a.acute drug dystonia

b.conversion reaction

c.acute

psychosis

d.cerebro vascular accident

Ans:(a)

Ref: Acute dystonias due to drugs occur withing 1-5dys after starting the drug, and the dystonic features of this lady are more in favour of a drug induced dystonia than a conversion disorder.

168. A patient presents with pain in the hip joint and the knee joint. There is defective adduction of his hip joint. Which of the following nerves is most likely involved a femoral nerve b obturator nerve c saphenous nerve d sciatic nerve.

Ans:(b)
Ref:Snell

169. A patient was undergoing abdominal surgery under local anesthesia. He suddenly developed sharp severe pain. Which of the following structures will be responsible for his pain a.parietal peritoneum b.liver parenchyma c.colon d.small intestine

Ans:(a)

Ref:

170. While doing central venous catheterization of a patient through internal jugular vein, the patient suddenly developed respiratory distress and hypoxemia. What would be the likely cause a.pneumothorax b.tamponade c.hypovolumia d.septiciemia

Ans:(a)

Ref:

IMS NO	OVEMBER 19 2K
171.	Which of the following is true regarding cortical blindness a.Direct and consensual reflex absent in both the eyes b.Direct and consensual reflexes are present in both the eyes c.Direct reflex present and consensual reflex absent on the affected side d.Direct reflex present and consensual absent on the normal side
Ans:	(\mathbf{b})
Ref:	
172.	A low lander goes to the mountains. When he reaches about 50,000 feet high, he develops dyspnea. Which of the following is the correct explanation for his symptom a.Carbon dioxide wash out b.increased blood flow to the pulmonary tissues c.CNS depression
Ange	<u>. </u>

Ans:(a) **Ref:**Ganong

173. All the following are radiological features of mitral stenosis except a straight left heart border b.oligemia of upper lung fields c.pulmonary hemo siderosis d.lifting of the left bronchus

Ans:(b)

Ref:Harrison p1314

The sodium content of the filtrate in renal medulla is very high because a.at the loop of henle and vasa recta b.increased blood flow to vasa recta c.increased there is a counter current mechanism absorption of sodium from PCT

Ans:(a) Ref:Ganong

175. Which of the following is the most common cause of late neurological deterioration in a case of cerebrovascular accident a.rebleeding b.vasospasm c.embolism d.hydrocephalus

Ans:(b)

Ref: Harrison p2345

176. Head trauma patient presents four weeks after his injury with features of irritability and altered sensorium. What is the most likely diagnosis a electrolyte imbalance b.chronic subdural hematoma

Ans:(b)

Ref:

If a patient on digitalis develops ventricular tachycardia, which of the following drugs you will not use in b.quinidine c.phenytoin a.amiodarone d.lidocain management

Ans:(b)

Ref: Tripathi

178. An 85 year old man under went Trans urethral resection of prostate. A histological examination of his specimen showed foci of adenocarcinoma. What is the next step in management a.endocrine therapy b.no furthur treatment c.radical surgery d.hormone therapy

Ans:(b)

Ref: Old Bailey p984

Skin graft survival within 48hrs of transplantation is due to a.new vessels growing from the 179. b.plasmatic imbibition

Ans:(b)

Ref: New Bailey, chapter on skin grafts and plastic surgery

Which of the following drugs is used to reverse the effect of d-tubocurarin a.atropine b.neostigmine c.physostigmine

Ans:(b) Ref: Tripathi

181. Ans: (Which of the following congenital malformations is seen in a child of a mother who is on treatment with oral anticoagulants a.craniofacial malformations b.renal agenesis c.long bone defects d)
	this choice I missed initially. This was chondrodysplasia punctata. If this was there in the choices this is the er, otherwise it is craniofacial abnormalities
Ans:(Which of the following is least likely to cause interstitial nephritis on chronic use a.methicillin b.cephalothin c.heparin d.ampicillin c)
183. Ans:(c	What is the right time in the menstrual cycle to do endometrial biopsy as a part of investigation for infertility a.35 days b.1214 days c.1719 days d.2224 days d)
184. Ans: (I	,
185. Ans: (c	Which of the following is not associated with increase in intracranial pressure a.increase in blood pressure b.respiratory depression c.tachycardia d.deterioration of consciousness c) [arrison]
Ans:(Which of the following is not a myeloproliferative disease a.polycythemia rubra vera lukemia c.chronic myeloid lukemia d.essential thrombocytosis b) Iarrsion p679
Ans:(Too much false positives in a test is due to which of the following a.high prevalence with high specificity c.tests with high sensitivity d.low prevalence c) ark p112
188. Ans: (1	
189. Ans: (I Ref: P	
190. Ans: (I	
191.	A patient suffers a decelerating injury in which the pituitary stalk was damaged. Which of the following in least likely to occur a.Diabetes insipidus b.Diabetes mellitus c.thryoid insufficiency d.adreno cortical insufficiency

Ref:

192. Which of the following is not a feature of Mullerian dysgenesis a.46XX karyotype b.absent vagina b.absent uterus d.ovarian agenesis

Ans:(d)

Ref: Harrison p2105

193. A patient gets recurrent urticaria while doing exercising and on exposure to sunlight. Which of the following is the most likely cause a.chronic idiopathic urticaria b.universal dermographism c.cholinergic urticaria

Ans:(c)

Ref: Harrison p1864

194. On complete hydrolysis of DNA we will get all the following except a.Deoxy pentose sugar b.phosphoric acid c.adenosine d.purine bases

Ans:(c)

Ref: It was a direct pick from a practice question in Lippincott's text book of Biochemistry, chapter on DNA

195. Which of the following is true about autoclaving b.presence of air is good for the killing of organisms all organisms except HIV

a.it kills by denaturation of proteins c.it is best for oils and jellys d.kills

Ans:(a)

Ref: Anantha Narayan, but there are supporters for b also

196. Which of the following methods is best for controlling an out break of Methicillin resistant staph aureus infection of wounds in a post operative ward

personnal

b.washing the hands thoroughly before and after dressing the wounds

c.thorough fumigation of the room d.pre operative vancomycin to every patients

Ans:(d)

Ref:Harrison p883

197. Transition temperature of lipid bilayers of cell membranes is increased by

a.cholesterol b.saturated fatty acids c.unsaturated fatty acids d.hydrocarbons

Ans:(b)

Ref:

198. Regarding the vessels in the umbilical cord which of the following are true
a.there are two arteries and the right vein c.there are two arteries and left vein d.there is only one artery and one vein

Ans:(c)

Ref: Obstetrics Dutta

199. What is the average protein requirement of a reference Indian man

a.50gms b.60gms c.80gms d.40gms

Ans:(b)
Ref:Park

200. A patient presents with complaints

of sciatica. On radiological

examination, there were sclerotic

lesions involving his pelvis, verte-

brae and ribs. There were also

sclerotic lesions on his skull. Which of the following markers is most likely to be elevated in this

patient a.CEA b.Prostate specific antigen

Ans:(b)

visit message board at www.aippg.com contribute at contribute@aippg.com

[1] www.aippg.com MD/MS entrance made easy.

Ask a Doctor Online Now

16 Doctors Are Online! Medical Answers Purposes. Prepare to Enter Your Today: 213.

Health.JustAnswer.com

English for Academic

University.Study English in London SchoolOfEnglish.org.uk/Acade AdChoices



"Question Forum" Information

Doctors,

You may put medical questions /answers/ explanation here For any other queries visit our "message board". This Forum is meant for medical questions, answers Explanations References and doubts asked in Pre PG examinations.

IELTS / USMLE / MRCP boards links below. Do visit our **IELTS** / **USMLE** / **MRCP** Forums.

Discuss Questions, answers & read explanations posted by other users here. Please refrain from posting general messages at question forum. Register at the forum to get full access and regular updates from AIPPG.com. (for FREE)

CLICK HERE FOR PG OUESTION ANSWER FORUM

For any other queries about examinations or pre PG entrance......what books to read when are the forms out or aything else.

Visit our 'message board' for any general questions / queries

To visit the older message board available for a few days only. (save any messages you may need)

OLD PG ENTRANCE MESSAGE BOARD

PLAB part one and two forums at

Visit our plab forum

CLICK HERE TO GO TO OUR PLAB SECTION

AIPPG UNIFIED PG /PLAB PAPERS DOWNLOAD

© www.AIPPG.com 2001-3 ALL RIGHTS RESERVED WORLDWIDE

YOUR USE OF MEDICAL MESSAGE BOARDS/FORUMS AT AIPPG.COM IS SUBJECT TO TERMS AND CONDITIONS.OUT LINED HERE **DISCLAIMER AND TERMS OF USE**

AIPPG

ALL INDIA 6th January 2002 MD/MS Entrance examination questions with suggested answers

Read our disclaimer before continuing

- 1. In a case of hypertrophic pyloric stenosis, the metabolic disturbance is
 - 1. Respiratory alkalosis
 - 2. Metabolic acidosis
 - 3. Metabolic alkalosis with paradoxical aciduria
 - 4. Metabolic alkalosis with alkaline urine Ans 3
- 2 .Sentinel lymph node biopsy is an important part of the management of which of the following conditions?
 - 1. Carcinoma prostate
 - 2. Carcinoma breast
 - 3. Carcinoma lung
 - 4. Carcinoma nasopharynx

Ans 2

- 3. In hyperthyroidism during pregnancy, which of the following is absolutely contra-indicated?
 - 1. Surgery
 - 2. Radioiodine (I 131)
 - 3. Antithyroid drugs
 - 4. Iodine

Ans 2

- 4. The most premalignant lesion among the following is
 - 1. Leukoplakia
 - 2. Erythroplakia
 - 3. Metaplasia
 - 4. Dysplasia

Ans 2

- 5. A previously healthy 45 year old construction worker develops acute low back pain, right leg pain, and weakness of dorsiflexion of the great toe. True statements regarding this case include which of the following?
 - 1. Immediate treatment should include analgesics, muscle relaxants, and back strengthening exercises.
 - 2. The appearance of foot drop would be an early indication for early surgery.
 - 3. Lumbar laminectomy and excision of any herniated nucleus pulposus should be performed if the presenting symptoms should fail to resolve in 1 week
 - 4. If the neurological signs but not the back pain resolve in 2 to 3 weeks, proper treatment would include fusion of affected lumbar vertebrae.

Ans 2

- 6. A 26 year woman presents with a palpable thyroid nodule, and needle biopsy demonstrates amyloid in the stroma of the lesion. A cervical lymph node is palpable on the same side as the lesion. The preferred treatment should be
 - 1. Removal of the involved node, the isthmus, and the enlarged lymph node
 - 2. removal of the involved lobe, the isthmus, a portion of the opposite lobe, and the enlarged lymph node
 - 3. Total thyroidectomy and modified neck dissection on the side of the enlarged lymph node
 - 4. Total thyroidectomy and irradiation of the cervical lymph nodes

Ans 3

- 7. A 75 year old woman underwent neck exploration for hyperthyroidism 5 years ago, and a parathyroid adenoma was excised. At the present time, she is recovering from a myocardial infarction 6 weeks ago, and she is in mild congestive heart failure. Her electrocardiogram shows a slow atrial fibrillation. Measurement of her serum calcium shows a level of 13.0 mg/dl and urine calcium is 300 mg/24h. Studies suggest a small mass in the paratracheal position behind the right clavicle. Appropriate management at this time is
 - 1. Observation and repeat calcium levels in two months
 - 2. Repeat neck exploration
 - 3. Treatment with technetium-99
 - 4. Ultrasound guided alcohol injection of the mass

Ans 4

- 8. A 24 year old man falls to the ground when he is struck in the right temple by a base ball. While being driven to the hospital he lapses into coma. He is unresponsive with a dilated right pupil when he reaches the emergency department. The most appropriate step in initial management is
 - 1. CT scan of the head
 - 2. Craniotomy
 - 3. Doppler ultrasound examination of the neck
 - 4. X rays of the skull and cervical spine

Ans 2

- 9. All the following are correct about radiologic evaluation of a patient with Cushing's syndrome except
 - 1. Adrenal CT scan distinguishes adrenal cortical hyperplasia from an adrenal tumor
 - 2. CT of sella tursica is diagnostic when a pituitary tumor is present
 - 3. MRI of the adrenals may distinguish adrenal adenoma from carcinoma
 - 4. Petrosal sinus sampling is the best way to distinguish tumor from an ectopic ACTH producing tumor

Ans 2

- 10. Ten days after a splenectomy for abdominal trauma, a 23 year old man complains of upper abdominal and lower chest pain exacerbated by deep breathing. He is anorectic but ambulatory and otherwise making satisfactory progress. On physical examination, his treatment is 38.2 C rectally, and he has decreased breath sounds at the left lung base. His abdominal wound appears to be healing well, bowel sounds are active, and there are no peritoneal signs. Rectal examination is negative. The white blood cell count is 12,500/mm³ with a shift to the left. Chest x-rays show plate like atelectasis of the left lung field. Abdominal x-rays show a nonspecific gas pattern in the bowel and an air fluid level in the left upper quadrant. Serum amylase is 150 Somogyi units per dl. The most likely diagnosis
 - 1. Subphrenic abscess
 - 2. Subfascial wound infection
 - 3. Pancreatitis
 - 4. Pulmonary embolism

Ans 1

- 11. A 59 year old woman had a left femoral venous thrombosis during a pregnancy 30 yrs ago. The left greater saphenous vein had been stripped at age 21. She now presents with a large non healing ulceration over medial calf, which has progressed despite bedrest, elevation and use of a support stocking. Descending phlebography of the left leg demonstrates a patent deep venous system. With free flow of dye from the groin to foot. The first profunda femoris valve is competent. Appropriate management might include which of the following?
 - 1. Division of the superficial femoral vein in the groin and transplantation of its distal end below the level of the competent profunda valve
 - 2. Saphenous venous crossover graft with anastomosis of the end of the right saphenous vein onto the side of the left common femoral vein
 - 3. Left iliofemoral venous thrombectomy with creation of a temporary arteriovenous fistula

4. Subfascial ligation of perforating veins in the left calf

Ans 1

- 12. A 16 year old girl who has nonpitting edema of recent onset affecting her right leg but no other symptoms is referred for evaluation. True statements about this patient include all the following except
 - 1. A lymphangiogram probably will show hypoplasia of the lymphatics
 - 2. Prophylactic antibiotics are indicated
 - 3. Elastic support and diuretics will restore the affected limb to normal appearance
 - 4. A variety of operations will restore the affected limb to a normal appearance

Ans 4

- 13. A 14 year old girl sustains a steam burn measuring 6 by 7 inches over the ulnar aspect of her right forearm. Blisters develop over the entire area of the burn wound, and by the time the patient is seen 6 hour after the injury, some of the blisters have ruptured spontaneously. In addition to debridement of the necrotic epithelium, all the following therapeutic regimens might be considered appropriate for this patient except
 - 1. Application of silver sulfadiazine and daily washes, but no dressing
 - 2. Application of Polyvinylpyrrolidone foam, daily washes and a light occlusive dressing changed daily
 - 3. Application of mafenide acetate cream, but no daily washes or dressing
 - 4. Heterograft application with sutures to secure in place and daily washes, but no washes

Ans 4

- 14. A man 70 kgs is transferred to a burn centre 4 weeks after sustaining a 2nd and 3rd degree burn injury to 45% of his total body surface area. Prior to accident the patient's weight was 90 kgs. The patient has not been given anything by mouth since the injury, except for antacids because of a previous ulcer history. On examination the patients burn wound are clean, but only minimal healing is evident and thick adherent eschar present. The patient's abdomen is soft and non distended and active bowel sounds are heard. His stools are trace positive for ` and he has a reducible right inguinal hernia, which appears to be easily reducible. He has poor range of motion of all involved joints and has developed early axillary and popliteal fossae flexion contractures. In managing this patient at this stage of his injury, top priority must be given to correcting
 - 1. The open, poorly healing burn wounds by surgical excision and grafting
 - 2. The inguinal hernia by surgical repair using local anesthetic
 - 3. The nutritional status by enteral supplementation or parenteral hyperalimentation
 - 4. By increasing the dose of antacids and adding cimetidine

Ans 3

- 15. On her third of hospitalization, a 70 year old woman who is being treated for acute cholecystitis develops increased pain and tenderness in the right upper quadrant with a palpable mass. Her temperature rises to 104 F and her BP falls to 80/60. Heametamesis and malena ensue and petechiae are noted. Laboratory studies reveal thrombocytopenia, prolonged PT, and decreased fibrinogen level. The most important step in the correction of this patients coagulopathy
 - 1. Administration of heparin
 - 2. administration of fresh frozen plasma
 - 3. Administration of Epsilon amino caproic acid
 - 4. Exploratory laparotomy

Ans 4

16. A 64 year old previously healthy man is admitted to a hospital because of a closed head injury and ruptured spleen following an automobile accident. During the first 4 days of hospitalization, following laparotomy and splenectomy, he receives 5% dextrose ½ normal saline solution at a rate of 125 mL/hr. Recorded daily fluid outputs include 450-600 mL of nasogastric tube drainage and 700-1000 mL of urine. The patient is

somnolent, but easily aroused until the morning of the 5th hospital day, when he is noted to be in deep coma, by the afternoon he begins having seizures. The following laboratory data are obtained.

Serum electrolytes: Na 130, K 1.9, Cl 96 and HCO₃ 19

Serum osmolality 260 mosm/L

Urine electrolytes: Na 61, K 18.

Which of the following statements about diagnosis or treatment of this patient's condition is true?

- 1. His Hypokalemia is probably secondary to metabolic acidosis
- 2. An emergency carotid arteriogram should be obtained as the first step in his management
- 3. An i.v infusion of 20 ml of 50% Magnesium Sulphate should be given over a 4 hour paired as the first step in his management
- 4. A small quantity of hypertonic saline solution should be given as the first of his management

Ans 4

- 17. An ultrasound in a 3 year old child shows a 3 cm circumscribed hypoechoic mass in the abdomen. The diagnosis is most likely to be
 - 1. Neuroblastoma
 - 2. Wilm's tumor
 - 3. Oncocytoma
 - 4. Renal cell carcinoma

Ans 2

- 18. A 6 month old child was found to have grade IV vesicoureteric reflux. The bladder wall is normal. The treatment of choice would be
 - 1. Ureteric reimplantation
 - 2. Teflon injection to ureteric orifices
 - 3. Antibiotics and observe
 - 4. Endoscopic ureteric resection

Ans 1

- 19. All are seen in thromboangiitis obliterans except
 - 1. Intermittent claudication
 - 2. Migratory superficial thrombophlebitis
 - 3. Raynaud's phenomenon
 - 4. Absent popliteal pulsation

Ans 4

- 20. A patient with external hemorrhoids develops pain while passing stools. The nerve mediating this pain is
 - 1. Hypogastric nerve
 - 2. Pudendal nerve
 - 3. Splanchnic visceral nerve
 - 4. Sympathetic plexus

Ans 2

21. A patient operated for carcinoma colon 4 months back now presents with a 2 cm solitary mass in the liver. The best line of management is

- 1. Radiotherapy
- 2. Radiofrequency ablation
- 3. Resection
- 4. CT scan

- 22. The triad as originally described by Zollinger and Ellison is
 - 1. Hypergastrinemia, raised gastric acid output, beta cell tumor
 - 2. Hypergastrinemia, raised gastric acid output, non beta cell tumor
 - 3. Hyochlorhydria, raised gastric acid output, beta cell tumor
 - 4. Tumor of papilla of Vater, hypergastrinemia, raised gastric acid output

Ans 2

- 23. The most appropriate route for the administration of significant proteins and calories to a patient comatose for a long period after an automobile accident is by
 - 1. Nasogastric tube feedings
 - 2. Gastrostomy tube feedings
 - 3. Jejunostomy tube feedings
 - 4. Total parenteral nutrition

Ans 3

- 24. A patient is admitted to the hospital with burns. The young intern doing the saphenous cut down noted that the patient developed pain and paresthesia along the dorsomedial aspect of the leg following the procedure. The nerve most likely to have been involved is
 - 1. Saphenous nerve
 - 2. Sural nerve
 - 3. Superficial peroneal nerve
 - 4. Deep peroneal Nerve

Ans 1

- 25. An edentulous patient has carcinoma of the oral cavity infiltrating into the alveolar margin. Which of the following would not be indicated in managing the case?
 - 1. Segmental mandibulectomy
 - 2. Marginal mandibulectomy with removal of the outer table
 - 3. Marginal mandibulectomy with removal of upper half of mandible
 - 4. Radiotherapy

Ans 2

- 26. A 9 month old infant presented with features of intestinal obstruction. On barium enema, the diagnosis was confirmed to be intussusception. The most likely etiology would be
 - 1. Meckel's diverticulum
 - 2. Hypertrophic Peyer's patch
 - 3. Mucosal polyp
 - 4. Lipoma

- 27. A newborn presenting with intestinal obstruction showed on abdominal Xray multiple air fluid levels. The diagnosis is not likely to be
 - 1. Pyloric obstruction
 - 2. Duodenal atresia
 - 3. Ileal atresia
 - 4. Ladd's bands

- 28. In gastric outlet obstruction in a duodenal ulcer patient, the site of obstruction is most likely to be
 - 1. Antrum
 - 2. Duodenum
 - 3. Pylorus
 - 4. Pyloric canal

Ans 1

- 29. The treatment modality of achalasia which has the maximum probability of causing a recurrence is
 - 1. Pneumatic dilatation
 - 2. Laparoscopic myotomy
 - 3. Botulinum toxin
 - 4. Open surgical myotomy

Ans 3

- 30. True adenocarcinoma of esophagus is most likely to be due to
 - 1. Achalasia
 - 2. Barret's esophagus
 - 3. Patterson Brown syndrome
 - 4. Scleroderma

Ans 2

- 31. Epithelium of Barret's mucosa is
 - 1. Ciliated columnar
 - 2. Columnar
 - 3. Stratified squamous
 - 4. Squamous

Ans 2

- 32. The least recurrence of gastric hypersecretion following surgery for peptic ulcer is seen with
 - 1. Vagotomy with gastrojejunostomy
 - 2. Antrectomy with vagotomy
 - 3. Highly selective vagotomy
 - 4. Truncal vagotomy

Ans 2

- 33. All the following indicates early gastric cancer except
 - 1. Involvement of mucosa
 - 2. Involvement of mucosa and submucosa
 - 3. Involvement of mucosa, submucosa and muscularis
 - 4. Involvement of mucosa, submucosa and adjacent lymph nodes

Ans 3

- 34. Gastric malignancy is predisposed with
 - 1. Duodenal ulcer
 - 2. Gastric hyperplasia
 - 3. Intestinal metaplasia III
 - 4. Blood group O

Ans 3

35. Thyroid storm is seen in all except

- 1. Thyrotoxicosis
- 2. Surgery for thyroiditis
- 3. Surgery on thyroid
- 4. I 131 therapy in thyrotoxicosis

- 36. In a young patient with Aplastic anemia, the treatment of choice is
 - 1. ATG
 - 2. Bone marrow transplantation
 - 3. Danazol
 - 4. G-CSF

Ans 2

- 37 .Investigation of choice for invasive amebiasis is
 - 1. Indirect hemagglutination
 - 2. ELISA
 - 3. Counter immune electrophoresis
 - 4. Microscopy

Ans 2

- 38 .Stimulation with TSH is useful for the diagnosis of
- 1. Prolactin
- 2. ACTH
- 3. Growth hormone
- 4. PTH

Ans 4

- 39 .In which of the following conditions does hyperglycemia occur
 - 1. Addison's disease
 - 2. Uremia
 - 3. Acromegaly
 - 4. Fever

Ans 3

- 40. Hypergastrinemia with hypochlorhydria is seen in
 - 1. Zollinger Ellison Syndrome
 - 2. VIPoma
 - 3. Pernicious anemia
 - 4. Glucagonoma

Ans 3

- 41. Increased anion gap in urine signifies
 - 1. Increased ammonium
 - 2. Increased H⁺
 - 3. Increased K⁺
 - 4. Increased Mg²⁺

Ans 1

42 .Raised anion gap in blood is seen in all the following except

- 1. Diabetic ketoacidosis
- 2. Renal failure
- 3. Chronic respiratory failure
- 4. Antifreeze ingestion

- 43 .In Conn's syndrome, all the following are seen except
 - 1. Hypokalemia
 - 2. Hypernatremia
 - 3. Hypertension
 - 4. Edema

Ans 4

- 44 .In pheochromocytoma all the following are seen except
 - 1. Episodic hypertension
 - 2. Orthostatic hypotension
 - 3. Wheezing
 - 4. Headache

Ans 3

- 45 .A 35 year old lady, Kamli, presenting with severe headache was found to have a thyroid nodule with ipsilateral enlarged cervical lymph nodes. She gave a history of her mother dying of thyroid cancer. Which of the following investigations should be done prior to surgery?
 - 1. Urinary metanephrine
 - 2. Hydroxy indole acetic acid in urine
 - 3. Urinary metanephrine and VMA
 - 4. T₃, T₄ and TSH

Ans 3

- 46 .A diabetic patient with blood glucose of 600 mg/dL, Na 122 mEq/L was treated with insulin. After giving insulin the blood glucose decreased to 100 mg/dL. What changes in blood Na level is expected?
 - 1. Increase in Na level
 - 2. Decrease in Na level
 - 3. No change would be expected
 - 4. Na would return to previous level spontaneously on correction of blood glucose

Ans 4

- 47 .A young lady with spontaneous abortions has a history of joint pains and fever. She currently presents with thrombosis of her leg vein. Her APTT is prolonged. The diagnosis is most likely to be
 - 1. Inherited protein C and S deficit
 - 2. Factor XII deficiency
 - 3. Antiphospholipid antibody syndrome
 - 4. Increased antithrombin III levels

Ans 3

- 48 .In antiphospholipid antibody syndrome all the following are seen except
 - 1. Recurrent fetal loss
 - 2. Neurological symptoms
 - 3. Thrombocytosis
 - 4. Prolonged APTT

- 49 .Prophylactic spinal irradiation is given in all except
 - 1. Acute lymphatic leukemia
 - 2. Non Hodgkin's lymphoma
 - 3. Hodgkin's lymphoma
 - 4. Small cell carcinoma of lung

- 50. Craniospinal irradiation is useful in which of the following conditions?
 - 1. Pilocytic astrocytoma
 - 2. Oligodendroglioma
 - 3. Medulloblastoma
 - 4. Oncocytoma

Ans 3

- 51 .Medullary cystic disease of the kidney is best diagnosed by
 - 1. Ultrasound
 - 2. Nuclear scan
 - 3. Urography
 - 4. Biopsy

Ans 4

- 52 .A patient presents with hypertension and dizziness. The X-ray shows anterior rib notching. The diagnosis is most likely to be
 - 1. Pheochromocytoma
 - 2. Coarctation of the aorta
 - 3. Neurofibromatosis
 - 4. Marfan syndrome

Ans 2

- 53 .All the following are true regarding Ramsay Hunt syndrome except
 - 1. It has a viral etiology
 - 2. VII nerve is involved
 - 3. VIII nerve may be involved
 - 4. Excellent prognosis if spontaneous recovery occurs

Ans 4

- 54 .Renal vein thrombosis is most likely in which of the following conditions?
 - 1. Membranous Glomerulonephritis
 - 2. Membranoproliferative Glomerulonephritis
 - 3. Rapidly progressive Glomerulonephritis
 - 4. Minimal Change disease

Ans 1

- 55 .Renal osteodystrophy differs from nutritional and metabolic rickets due to the presence of
 - 1. Hyperphosphatemia
 - 2. Hypercalcemia
 - 3. Hypophosphatemia
 - 4. Hypocalcemia

Ans 1

56 .A patient has presented to you with pleural effusion. The best site of aspiration of the fluid would be through the

- 1. 5th intercostal space in the midclavicular line
- 2. 2nd intercostal space close to the sternum
- 3. 7th intercostal space in mid axillary line
- 4. 10th intercostal space in paravertebral location

57 .A 10 year old child presents with anemia and recurrent fractures. The Xray shows diffuse hyperdensity of bone. The diagnosis is most likely to be

- 1. Osteogenesis imperfecta
- 2. Osteopetrosis
- 3. Osteochondroma
- 4. Hyperparathyroidism

Ans 2

- 58 .In the JVP, all the following combinations are true except
 - 1. c wave ® atrial systole
 - 2. ax descent ® atrial relaxation
 - 3. cy descent ® ventricular relaxation
 - 4. ya descent ® atrial filling

Ans 1

- 59 .All the following are correct statements regarding findings in JVP except
 - 1. Cannon wave ® Complete heart block
 - 2. Slow vy descent ® Tricuspid regurgitation
 - 3. Giant cv wave ® Tricuspid stenosis
 - 4. Increased JVP with prominent pulsations ® SVC obstruction

Ans 1

- 60 .While inserting a central venous catheter, a patient develops respiratory distress. The most likely cause is
 - 1. Hemothorax
 - 2. Pneumothorax
 - 3. Pleural effusion
 - 4. Hypovolumia

Ans 2

- 61 .The system internationale (SI) unit for blood pressure is
 - 1. Torr
 - 2. mm Hg
 - 3. K Pa
 - 4. cm H₂O

Ans 3

- 62 . Which of the following is not seen in atrial myxoma?
 - 1. Fever
 - 2. Increased ESR
 - 3. Hypertension
 - 4. Embolic phenomenon

Ans 3

63 .A patient with nephrotic syndrome with longstanding corticosteroid therapy may develop all the following except

- 1. Hyperglycemia
- 2. Hypertrophy of muscle
- 3. Neuropsychiatric symptoms
- 4. Suppression of the pituitary adrenal axis

- 64 .All the following statements about acute adrenal insufficiency are true except
 - 1. Acute adrenal insufficiency is usually secondary to exogenous glucocorticoid administration
 - 2. Hyperglycemia is usually present
 - 3. Hyperkalemia may present as an acute cardiac problem
 - 4. Hyponatremia occurs as a result of renal tubule sodium reabsorption (****)

Ans 2

- 65 .A patient who came for blood donation was screened and found to be positive for HBsAg and HBeAg. His liver transaminases were normal. The most important next step is
 - 1. Liver biopsy
 - 2. HBV DNA estimation
 - 3. Interferon therapy
 - 4. Observation and follow up

Ans 3

aipg

- 66 .Antiretroviral prophylaxis decrease the chances of transmission of HIV to fetus during pregnancy by
 - 1. 35%
 - 2. 50%
 - 3. 65%
 - 4. 75%

Ans 3

- 67 .All are true about De Quervain's thyroiditis except
 - 1. Raised ESR
 - 2. Subsides spontaneously
 - 3. Autoimmune etiology
 - 4. Pain and swelling of the thyroid occurs

Ans 3

- 68 .Rheumatoid factor in rheumatoid arthritis is important because
 - 1. RA factor is associated with bad prognosis
 - 2. Absent RA factor rules out the diagnosis of Rheumatoid arthritis
 - 3. It is very common in childhood Rheumatoid arthritis
 - 4. It correlates with disease activity

Ans 1

- 69 .Which of the following is seen in ITP?
 - 1. Thrombocytosis
 - 2. Increased Prothrombin time
 - 3. Increased Bleeding time
 - 4. Increased clotting time

Ans 3

70 .A female 35 year old patient, Radha, having children aged 5 and 6 years has history of amenorrhea and

galactorrhea. Blood examination reveals increased prolactin. The CT of head is likely to reveal

- 1. Pituitary adenoma
- 2. Craniopharyngioma
- 3. Sheehan syndrome
- 4. Pinealoma

Ans 1

- 71 .Glucose mediated release of insulin is mediated through
 - 1. ATP dependent K channels
 - 2. cAMP
 - 3. Carrier modulation
 - 4. Receptor phosphorylation

Ans 1

- 72 .All the following are found in brain dead patients except
 - 1. Decreased DTR
 - 2. Absent pupillary reflexes
 - 3. Complete apnea
 - 4. Heart rate not responding to atropine

Ans 1

- 73 .A fracture of the lateral condyle of femur underwent malunion with angulation. Which of the following deformity is likely to occur
 - 1. Genu varum
 - 2. Genu valgum
 - 3. Genu recurvatum
 - 4. Tibia vara

Ans 2

- 74 .Patellar tendon bearing POP cast is to be applied in
 - 1. Femoral fracture
 - 2. Patellar fracture
 - 3. Tibial fracture
 - 4. Medial malleolar fracture

Ans 3

- 75 .Inversion injury of foot is associated with damage to all the following except
 - 1. Lateral malleolus
 - 2. Base of 5th metatarsal bone
 - 3. Sustentaculum tali
 - 4. Extensor digitorum brevis

Ans 4

- 76 .True suproacondylar fracture is associated with all except
 - 1. Extensor variety is more common
 - 2. Uncommon in > 15 years of age
 - 3. Varus is the most common deformity
 - 4. Ulnar nerve is most commonly involved

- 77 .The nerve most commonly involved in Carpal tunnel syndrome is
 - 1. Median

- 2. Ulnar
- 3. Radial
- 4. Musculocutaneous

- 78 .Fracture of surgical neck of humerus causes damage to
 - 1. Axillary nerve
 - 2. Radial nerve
 - 3. Musculocutaneous nerve
 - 4. Ulnar nerve

Ans 1

- 79 .The position commonly seen in posterior dislocation of hip is
 - 1. Internal rotation, flexion and adduction
 - 2. Internal rotation, extension and adduction
 - 3. External rotation, flexion and adduction
 - 4. External rotation, extension and adduction

Ans 1

- 80 .A 60 year old patient, Ramesh, has on Xray, an expansile solitary tumor in the center of the metaphysis with endosteal scalloping and with presence of punctuate calcification. The likely diagnosis is
 - 1. Simple bone cyst
 - 2. Chondrosarcoma
 - 3. Osteochondroma
 - 4. Osteosarcoma

Ans 2

- 81 .A patient had an accident and sustained fracture of his femur. 48 hours later, he developed tachypnea, disorientation and conjunctival petechiae. The diagnosis is most likely to be
 - 1. Hypovolumia
 - 2. Air embolism
 - 3. Fat embolism
 - 4. Hyponatremia

Ans 3

- 82 .A child is brought with severe scoliosis. On examination, there is partial fusion of lumbar vertebrae with overlying tuft of hair along with neurological deficit. The diagnosis is most likely to be
 - 1. Caudal regression syndrome
 - 2. Tight spinal band
 - 3. Diasteatomyelia
 - 4. Coccygeal cyst

Ans 3

- 83. The gas which produces systemic toxicity without causing local irritation is
 - 1. Ammonium
 - 2. Carbon monoxide
 - 3. Hydrocyanic acid
 - 4. Sulfur dioxide

Ans 2

84 .In a patient with fixed respiratory obstruction Helium is used along with Oxygen instead of plain oxygen because

- 1. It increases the absorption of oxygen
- 2. It decreases the turbulence
- 3. It decreases the dead space
- 4. For analgesia

- 85 .Upper respiratory tract infection is a common problem in children. All the following anesthetic complications can occur in children with respiratory infections except
 - 1. Bacteremia
 - 2. Halothane granuloma
 - 3. Increased mucosal bleeding
 - 4. Laryngospasm

Ans 2

- 86 .A 2 year old child weighing 6.7 kg and with a history of diarrhea and vomiting for 2 days is brought to the hospital. On examination, the skin when pinched up took almost seconds to return to normal. Which of the following is the most likely diagnosis?
 - 1. No dehydration
 - 2. Some dehydration
 - 3. Severe dehydration
 - 4. Skin pinching is not reliable in making a diagnosis

Ans 1

- 87 .A child was brought 6 hours after a snake bite. On examination a localized edema of less than two inches edema was present at the site of the bite. There were no systemic signs and symptoms. The most correct management would be
 - 1. Incision and suction
 - 2. Inject antivenom locally
 - 3. Polyvalent antivenom should be started i.v
 - 4. Observe for progression of symptoms

Ans 4

- 88 .In a newborn with respiratory distress syndrome, all the following are true except
 - 1. Increased incidence in < 34 weeks
 - 2. More common in infants of diabetic mothers
 - 3. 100% oxygen is given in treatment
 - 4. Cyanosis is present

Ans 3

aippg

- 89 .A newborn was brought with persistent crying and was found to have rashes. On laboratory examination, it was found to have lactic acidosis. The diagnosis is likely to be
 - 1. Organic aciduria
 - 2. Urea cycle defect
 - 3. MELAS with lactic acidosis
 - 4. Aminoacidopathy

- 90 .A 12 week old child should be further evaluated for developmental delay if found to have which of the following defects?
 - 1. Failure to raise head to 90 degrees
 - 2. Fails to vocalize

- 3. Unable to make babbling noises
- 4. Does not transfer a red ring even when given in hand

- 91 .A 6 month old infant develops high grade fever which subsided after 3 days following which there was appearance of a generalized rash which too subsided after 48 hours without any residual pigmentation. Which of the following is the most likely diagnosis?
 - 1. Fifth disease
 - 2. Roseola infantum
 - 3. Measles
 - 4. Rubella

Ans 2

- 92 .All the following are seen in congenital rubella syndrome except
 - 1. Mental retardation
 - 2. Aortic stenosis
 - 3. Dearness
 - 4. Patent ductus arteriosus

Ans 2

- 93 .All are important causes of post neonatal mortality in India except
 - 1. Respiratory infections
 - 2. Diarrhea
 - 3. Malnutrition
 - 4. Tetanus

Ans 4

- 94 .An eleven month child was found to be very restless and hyperactive in the classroom making it difficult for the other students in the classroom to concentrate. He runs round the class all the day cannot sit at one place for a long time. He gets very agitated when the toy in his hand is taken away. The most probable diagnosis is
 - 1. Autism
 - 2. Conduct disorder
 - 3. Attention deficit hyperactivity disorder
 - 4. Conversion

Ans 3

- 95 .All are true regarding hallucinations except
 - 1. It represents a state of inner mind's spatial orientation
 - 2. It is independent of the observer
 - 3. It is under voluntary control
 - 4. It is the perception which occurs in the absence of stimulus

Ans 3

- 96 .A patient presents has a history of continuous headache for the past 8yrs. Repeated examinations had failed to reveal any lesion. The patient is not convinced and is convinced that he has a tumor in his brain. He is referred to a psychiatrist, who, after examination of his case comes to a conclusion. The diagnosis is most probably
 - 1. Hypochondriasis
 - 2. Somatization
 - 3. Somatoform pain disorder
 - 4. Obsessive Compulsive Disorder

- 97 .Which of the following behavioral problems would suggest an organic brain lesion?
 - 1. Formal thought disorder
 - 2. Auditory hallucinations
 - 3. Visual hallucinations
 - 4. Depression

- 98 .Delusions are seen in all the following except
 - 1. Obsessive compulsive disorder
 - 2. Depression
 - 3. Mania
 - 4. Schizophrenia

Ans 1

- 99 .A known alcoholic stops taking alcohol for 2 days. After which he develops insomnia, altered sensorium, restlessness. The diagnosis is most likely to be
 - 1. Delirium tremens
 - 2. Korsakoff's psychosis
 - 3. Conversion
 - 4. Schizophrenia

Ans 1

- 100 .A patient was brought with a history of behavioral problems. He has episodes of flailing of the arms and legs and he has no memory of these episodes. The diagnosis is most likely to be
 - 1. Acute panic disorder
 - 2. Temporal lobe seizures
 - 3. Generalized anxiety
 - 4. Hysteria and conversion disorders

Ans 2

- 101 .A young lady presents with a history of excessive food intake following which she would induce vomiting. The diagnosis is most likely to be
 - 1. Binge eating disorder
 - 2. Bulimia nervosa
 - 3. Anorexia Nervosa
 - 4. OCD

Ans 2

- 102 .Regarding cholestasis of pregnancy, all the following statements are true except
 - 1. Bilirubin more than 5 mg/dL
 - 2. SGPT/SGOT ratio less than 60 units
 - 3. Presence of severe itching
 - 4. Alkaline phosphatase is increased maximally

- 103 .A young male patient presenting with infertility underwent semen analysis. His sperm count was 15000 with motility 60% and no clot formation and his sperm count being 30000 with 40% normal cells. The interpretation of this would be
 - 1. Oligospermia
 - 2. Azoospermia
 - 3. Motility disorder
 - 4. Antisperm antibodies

- 104 .All are true about cephalhematoma except
 - 1. Occurs due to subcutaneous edema
 - 2. Seen mostly over occipital bone
 - 3. Treatment is by aspiration
 - 4. Varies in size when the child cries

Ans 4

- 105 .All are true regarding episiotomy except
 - 1. Increases the size of the birth canal
 - 2. Midline episiotomy causes less bleeding and heals early
 - 3. Involvement of rectum is classified as grade 3/4
 - 4. Higher infection rate in mediolateral episiotomy

Ans 2/4

- 106 .All are indications for cesarean section except
 - 1. Placenta previa grade 4
 - 2. Abruptio placenta
 - 3. Carcinoma cervix Stage IB
 - 4. Active herpetic lesion

Ans 2

- 107 .A patient, Shalu, presents with vaginal discharge. Examination of the discharge reveals the presence of Chlamydial infection. The treatment of choice is
 - 1. Azithromycin + contact tracing
 - 2. Doxycycline + Metronidazole
 - 3. Fluconazole + Doxycycline
 - 4. Metronidazole

Ans 1

- 108 . Which of the following is seen in infant of a diabetic mother?
 - 1. Hypercalcemia
 - 2. Hyperflycemia
 - 3. Increased blood viscosity
 - 4. Hyperkalemia

Ans 3

- 109 .A 45 year old female presents with polymenorrhea of 6 months duration. Which of the following is the next best line of management?
 - 1. Dialtation and curettage
 - 2. Oral contraceptives for 3 cycles
 - 3. Progesterone for 3 cycles
 - 4. Hysterectomy

Ans 4

- 110 .A patient presents with menorrhagia. All the following are possible treatment modalities except
 - 1. NSAIDs
 - 2. Tranexamic acid
 - 3. Progesterone
 - 4. Clomiphene

- 111 .In a patient suspected to have polycystic ovarian disease, LH and FSH should be examined in which part of the menstrual cycle?
 - 1. 1-3 days
 - 2. 8-10 days
 - 3. 13-16 days
 - 4. 24-28 days

- 112 .Endometrial carcinoma is predisposed to by all the following except
 - 1. Ethinyl estradiol
 - 2. Tamoxifen
 - 3. Oral contraceptives
 - 4. Nulliparity

Ans 3

- 113 .Complete failure of fusion of the mullerian duct leads to
 - 1. Uterus didelphys
 - 2. Arcuate uterus
 - 3. Subseptate uterus
 - 4. Unicornuate uterus

Ans 1

- 114 .A patient with infertility and PID was investigated and was found in hysterosalpingogram to have beaded fallopian tubes with clubbing of the ampullary end. The diagnosis is most likely to be
 - 1. Gonococcus
 - 2. Chlamydia
 - 3. Tuberculosis
 - 4. Ureaplasma

Ans 3

- 115 .All the following are causes of breech presentation except
 - 1. Cornual implantation
 - 2. Uterine malformation
 - 3. Fetal malformation
 - 4. Placenta accreta

Ans 4

- 116 .Which is true regarding instrumental deliveries
 - 1. The only pre-requisite is full cervical dilatation
 - 2. If venthouse fails, forceps may be used
 - 3. Forceps can be used in breech deliveries
 - 4. Venthouse cannot be used in rotational deliveries (posterior and transverse presentations)

Ans 3

- 117 .A 25 year old female, Kamla, with mitral stenosis having Class II symptoms, underwent pregnancy. All the following are done for managing this patient except
 - 1. Application of outlet forceps to cut short the 2nd stage
 - 2. After delivery of the placenta, intravenous frusemide to be given
 - 3. Methergine is to be administered after delivery of the anterior shoulder
 - 4. Antibiotic is to be given

118 .Which of the following changes occurs in the vagina during pregnancy?

- 1. pH increases
- 2. Increase in lactobacilli
- 3. Increase in anaerobic bacteria
- 4. Decrease in glycogen content

Ans 4

119 .A patient presented with sudden onset of amenorrhea, hirsutism and voice changes. Which of the following would help in diagnosis?

- 1. Testosterone
- 2. 17 hydroxy progesterone
- 3. Dihydroxy epi androsterone
- 4. LH and FSH

Ans 1

120 .The commonest content in vaginal prolapse is

- 1. Urethrocele
- 2. Cystocele
- 3. Enterocele
- 4. Rectocele

Ans 2

- 121 .For a menopausal patient having hot flushes, which of the following can be given as treatment?
 - 1. Ethinyl estradiol
 - 2. Progesterone
 - 3. Gonadotropin
 - 4. Danazol

Ans 1

- 122 .Exfoliative dermatitis is seen in all the following except
 - 1. Pityriasis Rosea
 - 2. Pityriasis Rubra pilaris
 - 3. Psoriasis
 - 4. Drug reaction

Ans 1

- 123 .In a patient, annular erythematous lesions on the trunk were seen circumscribed by collarete scales. The diagnosis is most likely to be
 - 1. Pityriasis versicolor
 - 2. Pityriasis Rosea
 - 3. Pityriasis rubra pilaris
 - 4. Lichen planus

Ans 2

- 124 .Wikham's striae are seen in
 - 1. Lichen sclerosis
 - 2. Lichen planus
 - 3. Lichen atrophicus
 - 4. Psoriasis

125 .A patient with psoriasis was started on systemic steroids. After stopping treatment, the patient developed generalized pustules all over his body. The cause is most likely to be

- 1. Drug induced reaction
- 2. Pustular psoriasis
- 3. Bacterial infections
- 4. Septicemia

Ans 2

126 .To do myringotomy, the incision is put in the posterior inferior region. This is the preferred region for all the following reasons except

- 1. It is easily accessible
- 2. Damage to chorda tympani is avoided
- 3. Damage to ossicular chain does not occur
- 4. It is the least vascular region.

Ans 4

127 .A false positive fistula test is seen in all the following except

- 1. Hypermobile ossicular chain
- 2. Labyrinthine fistula
- 3. Dead ear
- 4. Post fenestration

Ans 3

128 .Weber test is done by

- 1. Placing the tuning fork on the vertex and examined after partial occlusion of the auditory canal
- 2. Placing the tuning fork on the mastoid and assessing the side of better hearing
- 3. Placing the tuning fork on the mastoid and examined after partial occlusion of the auditory canal
- 4. Placing the tuning fork on the forehead and by assessing the side of better hearing

Ans 4

129 .An eight month old infant had stridor with respiratory difficulty which worsened on crying. On examination, it was found to have a subglottic reddish mass. All the following can be used in the management except

- 1. Tracheostomy
- 2. Laser vaporization
- 3. Corticosteroid
- 4. Radiotherapy

Ans 4

130 .A chronic smoker with history of hoarseness was found on examination to have keratosis of the larynx. All the following are possible treatment modalities except

- 1. Laser
- 2. Radiotherapy
- 3. Stripping of the vocal cord
- 4. Partial laryngectomy

Ans 4

- 131 .The treatment of choice of a glottic cancer with stage T₁N₀M₀ is
 - 1. Brachytherapy
 - 2. External beam radiotherapy
 - 3. Laryngectomy
 - 4. Chemotherapy

132 .A 2 year old child develops acute respiratory distress and was brought to the casualty. On examination, there were decreased breath sounds with wheeze on the right side. The Chest Xray showed diffuse opacity in the right hemithorax. Which of the following is the most likely diagnosis?

- 1. Pneumothorax
- 2. Foreign body aspiration
- 3. Pleural effusion
- 4. Unilateral emphysema

Ans 2

133 .A young boy, ram lal developed respiratory distress. On examination, the Chest Xray showed hyperinflation of one lung. Which of the following is the most possible diagnosis?

- 1. Congenital lobar emphysema
- 2. Foreign body aspiration
- 3. Bronchiectasis
- 4. Atelectasis

Ans 2

- 134 .A 2 year old boy presented with fever. On examination, he had a respiratory rate of 50 per minute with bilateral crepitations and no chest indrawing. Cyanosis was present. Which of the following is the most likely diagnosis?
 - 1. Pneumonia
 - 2. No pneumonia
 - 3. Severe pneumonia
 - 4. Upper respiratory tract infection

Ans 1

135 .Epiphora is

- 1. An epiphenomenon of ophthalmic allergy
- 2. Excess flow of tears due to blockade of nasolacrimal duct
- 3. Ectropion is the most common cause
- 4. Due to irritation of cornea by eyelashes

Ans 2

136 .You have been referred a case of open angle glaucoma. Which of the following would be important point in diagnosing the case?

- 1. Shallow anterior chamber
- 2. Optic disc cupping
- 3. Narrow angle
- 4. Visual acuity and refractive error

Ans 2

137 . Tonography is important in

- 1. Detecting the formation of aqueous humor
- 2. Detecting the drainage of aqueous humor
- 3. Gives continuous intraocular pressure tracings
- 4. Represents field changes

Ans 2

138 .Cone is the most sensitive cell in the retina. It picks up images from a mix of red, blue and yellow colors. Abnormality in color perception needing increased use of red color for normal perception is

- 1. Protanomaly
- 2. Deuteranomaly

3. Tritanomaly

Ans 1

139 .Which color would be best for foveal color testing?

- 1. Red and Green
- 2. Blue and Green
- 3. Yellow and Green
- 4. Red and Blue

Ans 1

140 .Omar has hypermetropia needs + 1.5 D glasses for distant vision. What would happen to his near vision when his glasses slip down his nose?

- 1. Distorted
- 2. Remains unchanged
- 3. Becomes better
- 4. Becomes worse

Ans 1

- 141 .A 12 year old child with complaints of headache and decreased vision has visual acuity of 6/36 in the right eye and 6/6 in the left eye. On Retinoscopy at 66 cms, the right eye showed correction of 1.5 D and left eye 5 D. The anterior chamber and fundus of the eye were normal. What may be the cause of decreased vision in the right eye?
 - 1. Amblyopia
 - 2. Anisometropia
 - 3. Optic neuritis
 - 4. Refractive error

Ans 1

- 142 .Oculomotor nerve paralysis causes all the following except
 - 1. Medial rectus
 - 2. Lateral rectus
 - 3. Inferior oblique
 - 4. Levator palpebrae superioris

Ans 2

- 143 .A patient with photophobia and redness of the eye, on examination, showed vertically oval and mid dilated pupil. The diagnosis is
 - 1. Acute congestive glaucoma
 - 2. Iridocyclitis
 - 3. Keratitis
 - 4. Conjunctivitis

Ans 1

- 144 .In a patient with Wernicke's presents with hemianopic pupillary response, the most likely site of involvement is
 - 1. Optic nerve
 - 2. Optic tract
 - 3. Lateral geniculate body
 - 4. Optic radiation

Ans 2

145 . You are asked to examine the peripheral field of vision of a patient. On examination you normally find

decreased field of vision

- 1. Upwards
- 2. Downwards
- 3. Looking towards right side(temporal)
- 4. Looking towards left side (Nasal)

Ans 1

146 .Which of the following is seen in Pindborg's tumor?

- 1. Sunray appearance
- 2. Onion peel appearance
- 3. Driven snow appearance
- 4. Cherry Blossom appearance

Ans 3

147 .All the following are true about loculated pleural effusion except

- 1. It makes an obtuse angle with the chest wall
- 2. The margins are diffuse when viewed end on
- 3. Not confined to any bronchopulmonary segment
- 4. Air bronchograms are seen within the opacity

Ans 1

148. The maximum penetration among the following is seen with which ray

- 1. Alpha
- 2. Beta
- 3. Gamma
- 4. Electron beam

Ans 3

aippg.com Visit our pg entrance message board

149 .In a patient having heavy dense bones, penetration is best achieved by

- 1. Increase in mA
- 2. Increase in kVp
- 3. Increased exposure time
- 4. Increased developing time

Ans 2

150 .Measurement of intravascular pressure by a pulmonary catheter should be done

- 1. At end expiration
- 2. At peak of inspiration
- 3. During mid expiration
- 4. During mid inspiration

Ans 2

151 .The cumulative pregnancy rate for Levonorgestrel Intrauterine Device (LN-IUD) for a period of 5 years is

- 1. 0.5
- 2. 1.0
- 3. 1.5
- 4. 2.0

- 152 .About direct standardization all are true except
 - 1. Age specific death rate is not needed
 - 2. A standard population is needed
 - 3. Population should be comparable
 - 4. Two populations are compared

- 153 .Active and passive immunity should be given together in all except
 - 1. Tetanus
 - 2. Rabies
 - 3. Measles
 - 4. Hepatitis B

Ans 3

- 154 . Which of the following statements is true regarding pertussis?
 - 1. Neurological complication rate of DPT is 1 in 50000
 - 2. Vaccine efficacy is more than 95%
 - 3. Erythromycin prevents spread of disease between children
 - 4. Leukocytosis correlates with the severity of cough

Ans 3

- 155 .Xavier and Yogender stay in the same hostel of the same university. Xavier develops infection with Group B meningococcus. After a few days, Yogender develops infection due to Group C meningococcus. All the following are true statements except
 - 1. Educate students about meningococcal transmission and take preventive measures
 - 2. Chemoprophylaxis against both Group B and Group C
 - 3. Vaccine prophylaxis of contacts of Xavier
 - 4. Vaccine prophylaxis of contacts of Yogender

Ans 3

- 156 .Acute flaccid paralysis is reported in a child aged
 - 1. 0-3 years
 - 2. 0-5 years
 - 3. 0-15 years
 - 4. 0-25 years

Ans 3

- 157 .The infectivity of chicken pox lasts for
 - 1. Till the last scab falls off
 - 2. 6 days after onset of rash
 - 3. 3 days after onset of rash
 - 4. Till the fever subsides

Ans 2

- 158 .All the following are sexually transmitted infections except
 - 1. Candida
 - 2. Group B streptococcus
 - 3. Hepatitis B
 - 4. Echinococcus

Ans 4

159 .Which vaccine is contraindicated in pregnancy?

- 1. Rubella
- 2. Diphtheria
- 3. Tetanus
- 4. Hepatitis B

160 .Positive Schick test indicates

- 1. Immunity to diphtheria
- 2. Susceptibility to diphtheria
- 3. Hypersensitivity to diphtheria
- 4. Infection with diphtheria

Ans 2

161 .Carriers are important in all the following except

- 1. Polio
- 2. Typhoid
- 3. Measles
- 4. Diphtheria

Ans 3

- 162 .The most important function of sentinel surveillance is
 - 1. To find total amount of disease in a population
 - 2. To plan effective control measures
 - 3. To determine the trend of disease in a population

Ans 1

163 .Iron and Folic acid supplementation forms

- 1. Health promotion
- 2. Specific protection
- 3. Primordial prevention
- 4. Primary prevention

Ans 2

164 .Serial interval is

- 1. Time gap between primary and secondary case
- 2. Time gap between index and primary case
- 3. Time taken for a person from infection to develop maximum infectivity
- 4. The time taken from infection till a person infects another person

Ans 1

165 .All the following are advantages of case control studies except

- 1. Useful in rare diseases
- 2. Relative risk can be calculated
- 3. Odds ratio can be calculated
- 4. Cost-effective and inexpensive

Ans 2

166 .For a 60 kg Indian male, the minimum daily protein requirement has been calculated to be 40 g (mean) \pm 10 (Standard deviation). The recommended daily allowance of protein would be

- 1. 60 g/day
- 2. 70 g/day
- 3. 40 g/ day

4. 50 g/day

Ans 1

- 167 .Cereals and proteins are considered complementary since
 - 1. Cereals are deficient in methionine
 - 2. Cereals are deficient in methionine and pulses are deficient in lysine
 - 3. Cereals are deficient in lysine and pulses are deficient in methionine
 - 4. Both cereals and pulses contain threonine

Ans 3

- 168 .The biological oxygen demand indicates
 - 1. Organic matter
 - 2. Bacterial content
 - 3. Anaerobic bacteria
 - 4. Chemicals

Ans 1

- 169 .A population study showed a mean glucose of 86 mg/ dL. In a sample of 100 showing normal curve distribution, what percentage of people have glucose above 86%?
 - 1. 65
 - 2. 50
 - 3. 75
 - 4. 60

Ans 2

- 170 .In a study, variation in cholesterol was seen before and after giving a drug. The test which would give its significance is
 - 1. Unpaired t test
 - 2. Paired t test
 - 3. Chi square test
 - 4. Fisher's test

Ans 2

- 171 .The correlation between variables A and B in a study was found to be 1.1. This indicates
 - 1. Very strong correlation
 - 2. Moderately strong correlation
 - 3. Weak correlation
 - 4. Computational mistake in calculating correlation

Ans 4

172 .The association between coronary artery disease and smoking was found to be as follows.

	Coronary Art Dis	No Coronary Art Dis
Smokers	30	20
Nonsmokers	20	30

The Odds ratio can be estimated as

1. 0.65

- 2. 0.8
- 3. 1.3
- 4. 2.25

www.aippg.com

173 .In a prospective study comprising 10000 subjects, 6000 subjects were put on beta carotene and 4000 were not. 3 out of the first 6000 developed lung cancer and 2 out of the second 4000 developed lung cancer. What is the interpretation of the above?

- 1. Beta carotene is protective in lung cancer
- 2. Beta carotene is not protective in lung cancer
- 3. The study design is not sufficient to draw any meaningful conclusions
- 4. Beta carotene is carcinogenic

Ans 2

- 174. The best method to show the association between height and weight of children in a class is by
 - 1. Bar chart
 - 2. Line diagram
 - 3. Scatter diagram
 - 4. Histogram

Ans 4

175 .In a low prevalence area for Hepatitis B, a double ELISA test was decided to be performed in place of a single test which used to be done. This would cause an increase in the

- 1. Specificity and positive predictive value
- 2. Sensitivity and positive predictive value
- 3. Sensitivity and negative predictive value
- 4. Specificity and negative predictive value

Ans 1

176 .Retroviruses contain

- 1. DNA polymerase
- 2. Reverse transcriptase
- 3. Segmented DNA
- 4. ds DNA

Ans 2

- 177. Ureteric constriction is seen at all the following positions except
 - 1. Ureteropelvic junction
 - 2. Ureterovesical junction
 - 3. Crossing of iliac artery
 - 4. Ischial spine

Ans 4

178 .A patient with complete transaction of the spinal cord at the C₇ level will show all the following except

- 1. Anesthesia below the level of lesion
- 2. Areflexia
- 3. Hypotension
- 4. Limited respiratory effort

- 179 .In unexplained hypotension, which part of the vertebra should be examined?
 - 1. Upper cervical
 - 2. Lumbar
 - 3. Thoracic
 - 4. Lower cervical

Ans 3

- 180 .In dividing cells, spindle is formed by
 - 1. Ubiquitin
 - 2. Tubulin
 - 3. Laminin
 - 4. Keratin

Ans 2

- 181 .The superficial external pudendal artery is a branch of
 - 1. Femoral artery
 - 2. External iliac artery
 - 3. Internal iliac artery
 - 4. Aorta

Ans 1

- 182. The weight of the upper limb is transmitted to the axial skeleton by
 - 1. Coracoclavicular ligament
 - 2. Coracoacromial ligament
 - 3. Costoclavicular ligament
 - 4. Coracohumeral ligament

Ans 1

- 183 .Which of the following muscles is supplied by mandibular nerve
 - 1. Masseter
 - 2. Buccinator
 - 3. Tensor veli palati
 - 4. Posterior belly of digastric

Ans 3

- 184 .Elastic cartilage is found in
 - 1. Auditory tube
 - 2. Nasal septum
 - 3. Articular cartilage
 - 4. Costal cartilage

Ans 1

- 185 .The sensory supply of the palate is through all the following except
 - 1. Facial nerve
 - 2. Hypoglossal nerve
 - 3. Glossopharyngeal nerve
 - 4. Maxillary division of trigeminal

Ans 2

186 .Diaphragmatic hernia can occur through all the following except

- 1. Esophageal opening
- 2. Costovertebral triangle
- 3. Costal and sternal attachment of diaphragm
- 4. Inferior vena caval opening

187 .All the following are true regarding blood supply to the kidney except

- 1. Arcuate artery is an end artery
- 2. It is a site for portal systemic anastomosis
- 3. The renal artery divides into five segmental arteries before entering the hilum

Ans 2

188 .All the following are derivatives of the neural crest except

- 1. Melanocyte
- 2. Adrenal medulla
- 3. Sympathetic ganglia
- 4. Cauda equina

Ans 4

- 189 .Which of the following is true regarding gastrulation?
 - 1. Leads to formation of the three germ layers
 - 2. Occurs at the caudal end prior to the cranial end
 - 3. Inner cell mass gives rise to the yolk sac
 - 4. Usually occurs at 4 weeks

Ans 1

190 .All the following are true about dorsal root ganglia except

- 1. Occurs in the cranial nerves
- 2. Derivative of neural crest
- 3. Contains multipolar cells
- 4. Contains lipofuscin granules

Ans 3

- 191 .Which of the following is required for the synthesis of nitric oxide?
 - 1. NADPH, NAD, FMN
 - 2. Dioxygenase
 - 3. NADH
 - 4. NADH, FAD

Ans 4

- 192 .Which of the following is true regarding hydroxyl ethyl starch?
 - 1. It is an anesthetic agent
 - 2. It is a plasma expander
 - 3. It is a crystalloid
 - 4. Used as a nutritional agent

- 193 .In a well fed state, acetyl CoA obtained form diet is least used in the synthesis of
 - 1. Palmityl CoA
 - 2. Citrate
 - 3. Acetoacetate

4. Oxalosuccinate

Ans 3

194 .Substrate level phosphorylation is seen in conversion of

- 1. Acetoacetate to alpha keto glutarate
- 2. Succinyl CoA to Succinate
- 3. Fumarate to malate
- 4. Succinate to fumarate

Ans 2

195 .Elasticity of the corneal layer of skin is due to the presence of

- 1. Histidine
- 2. Keratin
- 3. Lysine
- 4. Cysteine

Ans 4

196 .Apo B 48 and apo B 100 differ due to

- 1. RNA splicing
- 2. Apo B gene
- 3. Chromosomal loci
- 4. Gene rearrangement

Ans 1

197. "All enzymes are not proteins." This statement is justified by

- 1. All enzymes do not follow the Michaelis Menten hypothesis
- 2. RNA acts as ribozymes
- 3. Antibodies take a part in the catalysis of many reactions
- 4. Metals are involved in attachment and catalysis

Ans 2

198 .Enzymes mediating transfer of one molecule to another are

- 1. Transferases
- 2. Oxidases
- 3. Lyases
- 4. Peptidases

Ans 1

199 .In oxidative phosphorylation, the ATP production and respiratory chain are linked by

- 1. Chemical methods
- 2. Physical methods
- 3. Chemiosmotic methods
- 4. Conformational changes

Ans 3

200 .In which of the following reactions is Magnesium required?

- 1. Na-K ATPase
- 2. Transferases
- 3. Phosphatases
- 4. Aldolases

201 .Thiamine level is best monitored by

- 1. Transketolase level in blood
- 2. Thiamine level in blood
- 3. G6PD activity
- 4. Reticulocytosis

Ans 1

202 .Vitamin B_{12} and folic acid supplementation in megaloblastic anemia leads to the improvement of anemia due to

- 1. Increased DNA synthesis in bone marrow
- 2. Increased Hemoglobin production
- 3. Erythroid hyperplasia
- 4. Increased iron absorption

Ans 1

203 .Phenylalanine is the precursor of all the following except

- 1. Tyrosine
- 2. Epinephrine
- 3. Thyroxine
- 4. Melatonin

Ans 4

204 .All the following can be used to detect mutation except

- 1. Single chain polymorphism
- 2. Ligase chain reaction
- 3. Polymerase chain reaction
- 4. Genome sequence chain

Ans 2

www.aippg.com

205 .Sudden decrease in serum calcium is associated with

- 1. Increased thyroxin and PTH
- 2. Increased phosphate
- 3. Increased sensitivity of muscle and nerve
- 4. Cardiac conduction abnormality

Ans 3

206 .Ablation of the "somatosensory area 1" of the cerebral cortex leads to

- 1. Total loss of pain sensation
- 2. Total loss of touch sensation
- 3. Loss of tactile localization but not two point discrimination
- 4. Loss of tactile localization and two point discrimination

Ans 4

207 . Nonshivering thermogenesis in adults is due to

- 1. Thyroid hormone
- 2. Brown fat between the shoulders
- 3. Noradrenaline
- 4. Muscle metabolism

208 .In metabolic acidosis, which of the following changes are seen?

- 1. Increased K⁺ excretion
- 2. Increased K⁺ reabsorption from tubules
- 3. Increased Na⁺ excretion
- 4. Increased Na⁺ reabsorption

Ans 2

209 . Tropomyosin is involved in

- 1. Helps in the fusion of actin and myosin
- 2. Covers myosin and prevents attachment of actin and myosin
- 3. Slides over myosin
- 4. Causes Ca²⁺ release

Ans 2

210 .Entropy in a biological system does not increase because

- 1. It is an open system
- 2. It is a closed system
- 3. It is governed by vitalism
- 4. It is not related to thermodynamics

Ans 2

- 211 .Which of the following is true regarding a system which favors oscillatory responses?
 - 1. Proportional component
 - 2. Has a greater gain
 - 3. Has a lesser gain
 - 4. Positive feedback system

Ans 2

- 212 .The most common cause for female pseudohermaphroditism is
 - 1. Ovarian dysgenesis
 - 2. Congenital adrenal hyperplasia
 - 3. Virilising ovarian tumors
 - 4. Exogenous androgen

Ans 2

- 213 .In a chronic alcoholic all the following are seen in the liver except
 - 1. Fatty degeneration
 - 2. Chronic hepatitis
 - 3. Granuloma formation
 - 4. Cholestatic hepatitis

Ans 3

- 214 .All the following are causes for granuloma of the liver except
 - 1. Sarcoidosis
 - 2. Candidiasis
 - 3. Hepatic metastasis
 - 4. Halothane

- 215 .Corkscrew esophagus is seen in which of the following conditions?
 - 1. Carcinoma esophagus

- 2. Scleroderma
- 3. Achalasia cardia
- 4. Diffuse esophageal spasm

- 216 .In polycythemia vera, all the following are seen except
 - 1. Hyperuricemia
 - 2. Thrombosis
 - 3. Evolution into acute leukemia
 - 4. Spontaneous bacterial infection

Ans 4

- 217 .All the following are seen in paroxysmal nocturnal hemoglobinuria except
 - 1. Increased leukocyte alkaline phosphatase
 - 2. Aplastic anemia
 - 3. Thrombosis
 - 4. Iron deficiency anemia

Ans 1

- 218 .In thrombotic thrombocytopenic purpura, all the following are seen except
 - 1. Fever
 - 2. Hypertension
 - 3. Thrombocytopenia
 - 4. Anemia

Ans 2

- 219 .In Henoch-Schonlein purpura, which of the following is seen?
 - 1. Blood in stool
 - 2. Recurrent infections
 - 3. Thrombocytopenia
 - 4. Intracranial hemorrhage

Ans 1

- 220 .Increased venous thrombosis in pregnancy is due to
 - 1. Increased antithrombin III levels
 - 2. Increased hepatic production of clotting factors
 - 3. Changes in blood viscosity
 - 4. Increased progesterone

Ans 2

- 221 .An 18 year old girl, Vimla, was diagnosed to have ulcerative colitis. All the following conditions are associated with it except
 - 1. Sclerosing cholangitis
 - 2. Iritis
 - 3. Ankylosing spondylitis
 - 4. Pancreatitis

- 222 .A patient with history of wheezing, bronchospasm and hemoptysis has bilateral perihilar bronchiectatic shadows on Chest skiagram. The diagnosis is most likely to be
 - 1. Idiopathic pulmonary fibrosis
 - 2. Sarcoidosis

- 3. Allergic bronchopulmonary aspergillosis
- 4. Fibrosing alveolitis

- 223 .HLA association in Diabetes mellitus is seen in
 - 1. Type I
 - 2. Type II
 - 3. MODY
 - 4. Malnutrition associated

Ans 1

- 224 .In primary tuberculosis, all the following are seen except
 - 1. Cavitation
 - 2. Caseation
 - 3. Calcification
 - 4. Langhan giant cell

Ans 1

- 225 .The most common tumor of the salivary gland is
 - 1. Mucoepidermoid tumor
 - 2. Warthin's tumor
 - 3. Acinic cell tumor
 - 4. Pleomorphic adenoma

Ans 4

- 226 .Crescents in renal biopsy is seen in
 - 1. Membranous Glomerulonephritis
 - 2. Membranoproliferative Glomerulonephritis
 - 3. Rapidly progressive Glomerulonephritis
 - 4. Post Streptococcal Glomerulonephritis

Ans 3

- 227 . Necrotizing papillitis is seen in all except
 - 1. Sickle cell disease
 - 2. Tuberculous pyelonephritis
 - 3. Diabetes mellitus
 - 4. Analgesic nephropathy

Ans 2

- 228 .All the following are seen in asbestosis except
 - 1. Mesothelioma
 - 2. Pleural plaque
 - 3. Calcification
 - 4. Diffuse interstitial fibrosis

- 229 .A 10 year old boy, Pappu, died of acute rheumatic fever. All the following can be expected on autopsy except
 - 1. Aschoff nodules
 - 2. Rupture of chordae tendinae
 - 3. MacCallum patch
 - 4. Fibrinous pericarditis

230 .Kamli, a 50 year old lady presents episodic hypertension and gives a history of repeated episodes of flushing. All the following can be associated with this except

- 1. von Hippel Lindau's disease
- 2. Tuberous sclerosis
- 3. Marfan syndrome
- 4. von Recklinghausen's disease

Ans 3

- 231 .The intestinal biopsy findings in celiac sprue are all except
 - 1. Infiltration of lymphocytes in the lamina propria
 - 2. Crypt hyperplasia
 - 3. Mucosal thickening
 - 4. Inflammatory cells in submucosa

Ans 3

- 232 .An intestinal biopsy specimen showed macrophages with partially and completely digested bacteria. Which of the following conditions could produce such a picture?
 - 1. Whipple's disease
 - 2. Immunoproliferative Small Intestinal Disease
 - 3. Cholera
 - 4. Lymphoma

Ans 1

- 233 .All the following are true about large intestine except
 - 1. Large intestine secretes acidic mucus which helps in the formation of stools
 - 2. It is a site of mucocutaneous junction
 - 3. Its epithelium contains goblet cells in large numbers
 - 4. Absorbs salt and water

Ans 1

- 234 .Disease or infarction of neurological tissue causes it to be replaced by
 - 1. Fluid
 - 2. Neuroglia
 - 3. Proliferation of adjacent nerve cells
 - 4. Blood vessel

Ans 2

- 235 .A 2 year old child with Down syndrome was investigated. Her father was found to have a balanced 21-21 translocation. What is the chance of the next offspring to have Down syndrome?
 - 1. 0%
 - 2. 4%
 - 3. 50%
 - 4. 100%

- 236 .The tumor most commonly metastasizing to bone is
 - 1. Neuroblastoma
 - 2. Wilm's tumor
 - 3. Glioma
 - 4. Sarcoma

- 237 . Which of the following does not cause interstitial lung disease?
 - 1. Tobacco smoke
 - 2. Sulfur dioxide
 - 3. Thermophilic actinomycetes
 - 4. Coal dust

Ans 1

- 238 .The most common inheritance pattern of congenital heart disease is
 - 1. Autosomal dominant
 - 2. Autosomal recessive
 - 3. Sporadic mutations
 - 4. Multifactorial

Ans 4

- 239 .In granuloma, epithelial and giant cells are derived from
 - 1. T cells
 - 2. B cells
 - 3. Plasma cells
 - 4. Monocyte/ macrophages

Ans 4

- 240 .Gouty tophi for microscopic examination is transferred in
 - 1. Formalin
 - 2. Alcohol
 - 3. Distilled water
 - 4. Normal saline

Ans 2

- 241 .The most common genetic disorder causing liver disease in children is
 - 1. Hemochromatosis
 - 2. Alpha 1 antitrypsin deficiency
 - 3. Glycogen storage diseases
 - 4. Cystic fibrosis

Ans 2?

- 242 .Which among the following shows Autosomal dominant inheritance 'except' (given in exam!!)
 - 1. Sickle cell anemia
 - 2. Cystic fibrosis
 - 3. Hereditary spherocytosis
 - 4. Glucose 6 phosphate dehydrogenase deficiency

Ans 3 (treat as if thereis no misprint)

- 243 .All the following statements are true regarding Losartan except
 - 1. It is a competitive angiotensin receptor antagonist
 - 2. It has a long acting active metabolite
 - 3. Associated with negligible cough
 - 4. Causes hyperuricemia

Ans 4

244 .All the following are selective beta blockers except

- 1. Esmolol
- 2. Bisoprolol
- 3. Acebutolol
- 4. Celiprolol

245 .A patient on treatment for glaucoma develops blepharoconjunctivitis. The drug implicated is

- 1. Dipivefrine
- 2. Pilocarpine
- 3. Lanatoprost
- 4. Timolol

Ans 4

246 .All the following drugs cause renal failure except

- 1. Cephaloridine
- 2. Amphoterecin B
- 3. Cefoperazone
- 4. Gentamicin

Ans 3

247 .Drug A and drug B are 2 drugs to treat a skin lesion. Drug A cured 95% adults and children. Drug B cured 47% adults and 90% children. Drug A was twice as costly as drug B. Two general practitioners, Dr.Raman and Dr. Yogender use these drugs. Dr. Raman prescribes drug A to all patients. Dr. Yogender prescribes drug B at first and drug A if there is no response to drug B. Without considering indirect costs, which of the following is incorrect?

- 1. Drug A is more beneficial than B in adults
- 2. Drug B is more cost effective than drug A in children
- 3. Dr. Yogender's approach is more cost effective than Dr. Raman's for children
- 4. Dr. Raman's approach is more cost effective than Dr. Yogender's for children

Ans 4

248 .Regarding efficacy and potency of a drug, all are true except

- 1. In a clinical setup, efficacy is more important than potency
- 2. The log dose response curve, the height of the curve corresponds with efficacy
- 3. ED_{50} of the drug corresponds to efficacy
- 4. For a given pharmacological effect, different drugs should have different efficacy

Ans 4

249 .A highway truck driver has profuse rhinorrhea and sneezing. Which among the following drugs would you prescribe to him?

- 1. Pheniramine
- 2. Promethazine
- 3. Dimenhydrinate
- 4. Cetrizine

Ans 4

250 .A 60 year old man taking opium for 20 years stops suddenly and presents after 2 days. Which of the following is likely to occur in him due to withdrawal?

- 1. Rhinorrhea
- 2. Pupillary constriction
- 3. Hypotension
- 4. Drowsiness

251 .A 60 year old man taking opium for 20 years stops suddenly and presents after 2 days. Which of the following is likely to occur in him due to withdrawal?

- 1. Rhinorrhea
- 2. Pupillary constriction
- 3. Hypotension
- 4. Drowsiness

Ans 1

252 .Digoxin is contraindicated in

- 1. Supraventricular tachycardia
- 2. Atrial fibrillation
- 3. Congestive heart failure
- 4. Hypertrophic obstructive cardiomyopathy

Ans 4

253 .Gemcitabine is effective in cancers of the

- 1. Head and neck
- 2. Pancreas
- 3. Lung
- 4. Soft tissue sarcoma

Ans 2

254 .Tianeptine is an antidepressant which is very popular nowadays. It's mechanism of action is by

- 1. Selective serotonin reuptake enhancer
- 2. Selective norepinephrine reuptake inhibitor
- 3. Selective serotonin reuptake inhibitor
- 4. Norepinephrine agonist

Ans 1

255 .Which of the following is not effective in tinea versicolor?

- 1. Clotrimazole
- 2. Ketoconazole
- 3. Griseofulvin
- 4. Selenium sulfide

Ans 3

256 .Which of the following drug does not cross the placenta?

- 1. Carbimazole
- 2. Heparin
- 3. Diazepam
- 4. Phenytoin

Ans 2

257 .Which of the following undergoes hepatic metabolism before it is excreted?

- 1. Phenytoin
- 2. Diazepam
- 3. Penicillin G
- 4. Cimetidine

Ans 2

258 .The primary mechanism of action of fluoride on topical application is

- 1. Conversion of hydroxyapatite to fluoroapatite by replacing the OH ions
- 2. Inhibition of plaque bacteria
- 3. Increases anaerobic bacteria
- 4. Improves the tooth morphology

Ans 1

259 .In a patient taking oral contraceptive, the chance of pregnancy increases after taking which of the following drugs?

- 1. Phenytoin
- 2. Griseofulvin
- 3. Ciprofloxacin
- 4. Cimetidine

Ans 1/2

260 .Barbiturates are absolutely contraindicated in which of the following conditions?

- 1. Kernicterus
- 2. Epilepsy
- 3. Acute intermittent porphyria
- 4. Alcoholics

Ans 3

261 .The duration of therapy with Griseofulvin for tinea unguium is

- 1. 4 weeks
- 2. 6 weeks
- 3. 2 months
- 4. 3 months

Ans 4

262 .The renal toxicity of aminoglycosides is increased by all the following except

- 1. Prior aminoglycoside therapy
- 2. Concomitant penicillin administration
- 3. Hypokalemia
- 4. Advanced age

Ans 2

263 .Proton pump inhibitors are most effective when

- 1. Given before meals
- 2. Given with meals
- 3. Along with an H₂ blocker
- 4. Given after meals

Ans 1

264 .Hepatic granuloma is caused by which of the following?

- 1. Alcohol
- 2. Amiodarone
- 3. Cimetidine
- 4. Metronidazole

Ans 2

265 .All the following belong to the steroid receptor superfamily except

1. Vitamin D₃ receptor

- 2. Thyroid receptor
- 3. Retinoid receptor
- 4. Epinephrine receptor

Ans 4

266 .The mechanism of action of sodium nitroprusside is

- 1. Increases cAMP
- 2. Increases guanylate cyclase
- 3. Calcium channel blocker
- 4. K channel opener

Ans 2

267 .Which of the following combination is correct

- 1. Deferioxamine lead
- 2. Penicillamine Copper
- 3. Dimercaprol Iron
- 4. EDTA Arsenic

Ans 2

268 .Which of the following is the drug of choice for hypertensive uveitis?

- 1. Lanatoprost
- 2. Phosphatidyl iodine
- 3. Divinyl epinephrine
- 4. Pilocarpine

Ans 3

269 .All the following are transmitted by blood transfusion (EXCEPT: not there in exam!!)

- 1. Hepatitis G
- 2. Cytomegalovirus
- 3. Dengue
- 4. Parvovirus B 19

Ans 3

270 .In a patient, corneal scraping reveals narrow angled septate hyphae. Which of the following is the likely etiologic agent?

- 1. Mucor
- 2. Aspergillus
- 3. Histoplasma
- 4. Candida

Ans 2

271 .The most common cause of ASOM in children is

- 1. Streptococcus pneumonia
- 2. Hemophilus influenza
- 3. E. coli
- 4. Moraxella

Ans 1

272 .The most common cause of osteomyelitis is

- 1. Staphylococcus aureus
- 2. Salmonella
- 3. Streptococcus

4. Tuberculosis

Ans 1

- 273 .Genital elephantiasis is seen in
 - 1. Donovaniosis
 - 2. Lymphogranuloma venerum
 - 3. Herpes simplex
 - 4. Syphilis

Ans 2

- 274 .Bacteria acquire characteristics by all of the following except
 - 1. Through plasmids
 - 2. Incorporating part of host DNA
 - 3. Through bacteriophages
 - 4. Through conjugation

Ans 2

- 275 .An 8 year old patient presented with fever and cervical lymphadenopathy with prior history of sore throat. There was no hepatomegaly. The peripheral blood smear shows more than 20 lymphoplasmacytoid cells. The diagnosis is most likely to be
 - 1. Tuberculosis
 - 2. Infectious mononucleosis
 - 3. Acute leukemia
 - 4. Influenza

Ans 2

Aippg.com Visit our pg entrance message board

- 276 .Epstein Barr virus causes all the following except
 - 1. Infectious mononucleosis
 - 2. Measles
 - 3. Nasopharyngeal carcinoma
 - 4. Non Hodgkins lymphoma

Ans 2

- 277 .In a patient with typhoid, diagnosis after 15 days of onset of fever is best done by
 - 1. Blood culture
 - 2. Widal
 - 3. Stool culture
 - 4. Urine culture

Ans 2

- 278 .Heat stable enterotoxin causing food poisoning is caused by all the following except
 - 1. Bacillus cereus
 - 2. Yersinia enterocolitica
 - 3. Staphylococcus
 - 4. Clostridium perfringens

Ans 4

- 279 .Which of the following is transmitted by Rat urine?
 - 1. Leptospira
 - 2. Listeria

- 3. Legionella
- 4. Mycoplasma

Ans 1

280 .All the following are true about listeria except

- 1. Transmitted by contaminated cheese
- 2. Gram negative bacteria
- 3. Causes abortion in pregnancy
- 4. Causes meningitis in neonates

Ans 2

281 .A patient, Gobi, had lepromatous leprosy. Which of the following is true regarding globi in leprosy?

- 1. Consists of lipid laden macrophages
- 2. Consists of macrophages filled with bacteria
- 3. Consists of neutrophils filled with bacteria
- 4. Degenerated neural tissue

Ans 2

282 .Staphylococcus aureus differs from staphylococcus epidermidis by

- 1. Is coagulase positive
- 2. Forms white colonies
- 3. A common cause of UTI
- 4. Causes endocarditis in drug addicts

Ans 1

283 .HIV virus is a

- 1. Single stranded DNA
- 2. Single stranded RNA
- 3. Double stranded RNA
- 4. Double stranded DNA

Ans 2

284 .Regarding HIV which of the following is not true

- 1. It is a DNA retrovirus
- 2. It infects CD4 cell
- 3. It produce hypergammaglobulinemia by activation of B cells
- 4. It can infect monocytes also

Ans 1

285 .CMV retinitis in HIV occurs when the CD4 counts fall below

- 1. 50
- 2. 100
- 3. 200
- 4. 150

Ans 1

All india pre pg questions : a i p p g 2002

286 .Which of the following statements is true about Bacteroides

- 1. It is a gram positive bacilli
- 2. It is strictly aerobic
- 3. It can cause peritonitis

4. Presence in stools culture indicates need for treatment

Ans 3

287 .Which of the following is common to NK cells and Cytotoxic T cells?

- 1. Antibody production
- 2. Antiviral action
- 3. Antibody is required for cytotoxicity
- 4. HLA class II is involved

Ans 2

288 .Neonatal thymectomy leads to

- 1. Decreased size of germinal center
- 2. Decreased size of paracortical areas
- 3. Increased antibody production by B cells
- 4. Increased bone marrow production of lymphocytes

Ans 2

289 .Intestinal epithelial cells contain

- 1. T cells
- 2. B cells
- 3. Plasma cells
- 4. Macrophages

Ans 3

290 .All the following are true about acute infection except

- 1. Specific IgM antibody occurs in acute infection
- 2. Specific IgM indicates rubella immune status
- 3. Immunofluorescence indicates influenza infection
- 4. ELISA is useful in Hepatitis B infection

Ans 2?

291 .IL-1 is involved in

- 1. T lymphocyte activation
- 2. Decreased wound healing
- 3. Gain in body weight
- 4. Macrophage activation

Ans 1

292 .At autopsy, a body was found to have fine froth from the nose and mouth which increased on compression of the chest. Which of the following is the most likely cause of death?

- 1. Opioid poisoning
- 2. Hanging
- 3. Drowning
- 4. Cyanide poisoning

Ans 3

293 .A patient with myocardial infarction, after death, underwent autopsy. Microscopic examination of the cardiac tissue as part of autopsy revealed granulation tissue. The time from infarction till death is most likely to be

- 1. < 24 hours
- 2. < 2 hours
- 3. < 10 days
- 4. < 1 month

Ans 3

294 .A skull was found which had an oval nasal opening, horseshoe shaped palate, round orbits and a cephalic index greater than 80. The race to which it belongs is probably belongs is most probably

- 1. Negroes
- 2. Mongols
- 3. Caucasians
- 4. Aryans

Ans 2

295 .On firearm injury, blackish discoloration around the entry wound is due to

- 1. Flame
- 2. Smoke
- 3. Deposition of unburnt powder
- 4. Hot gases

Ans 3

296 .In cattle poisoning due to the ingestion of linseed oil, which of the following is incriminated

- 1. Aconite
- 2. Atropine
- 3. Pilocarpine
- 4. Physostigmine

Ans 1

297 .Endotracheal intubation prior to gastric lavage is done in cases of poisoning

- 1. To prevent aspiration
- 2. Due to fear of cardiac arrest
- 3. For ventilatory support
- 4. For easy passage of gastric tube

Ans 3

298 .A drug addict gives history of tactile sensations all over his body. He is likely ot have consumed

- 1. Cannabis
- 2. Cocaine
- 3. Heroin
- 4. Opium

Ans 2

299 .Tentative cuts are seen in a case of

- 1. Homicide
- 2. Suicide
- 3. Accident
- 4. Fall from height

Ans 2

300 .Tests for heavy metals are all except

- 1. Harrison and Gilfroy's test
- 2. Neutron
- 3. Atomic spectroscopy
- 4. Paraffin test

Ans 4

All India MD/MS Entrance Examination 6th January 2002

Visit our pg entrance message board

AIPPG.com 2002

AIPPG

All india 2001 MD entrance paper with suggested answers

www.AIPPG.com

1. All of following are correct about Thromboxane A2 except
a. low dose aspirin inhibit it
b.
c. secreted by WBC
d.
Ans. c
2. A lady, while driving a car mets with an accidet. She was admitted in an ICU for 6 moths. After being discharged, she often gets up in nig
and feels terrified and has fear to sit in car again. The diagnosis
a. panic disorder
b. phobia
c. conversion disorder
d. post traumatic stress disorder
Ans. d
3. true statement is about neurocystisercosis
a. usually presents with seizure resistant to anti epileptic drugs
b. albendazole is more effective than praziquantel
c. usually presents with 6th nerve palsy and hemiperesis
d.
Ans. a
4. In brain, free radicals are detoxified by
a. Supra oxide dismutase
b. MAO
c.
d.
Ans. a
5. An elderly man has abdomianl pain, found to have fusiform dilatation of the descending aorta. Likely cause is
a.
b. atherosclerosis
c. right ventricular failure
d. syphilis aortitis
Ans. b
6. A woman complains of headache associated with paresthesias of the right upper and lower limb:
a. trigeminal neuralgia
b. glossopharyngeal neuralgia
c. migraine
d. cluster haedache
Ans. c
7. a patient with B/L proptosis, heat intolerance and tolerance, unlikely diagnosis
a. hashimoto's thyroiditis
b. thyroid adenoma
c. diffuse thyroid goitre
d. reidel's thyroiditis
Ans. d
8. A patient presents with MEN II
a. Which of the following is not a feature of this:
a. pituitary adenoma
b. pheochromocytoma
c. medullary ca thyroid
d. neuromas
Ans. a
9. A pt is brought with head injury, head on collision and BP 90/60. Tachycardia present. diagnosis.
a. EDH
b. SDH

10. Primary peritonitis is more common in females because

c. Intracranial hemorrhaged. Intraabdominal bleed

- All India Pre Pg paper: MD,MS entrance exam 2001 a. ostia of Follopian tubes communicate with abdominal cavity b. peritoneum overlies the uterus c. rupture of functional ovarian cysts d. Ans. a 11 digoxin is NOT indicated in a. atrial flutter b. atrial fibrillation c. high output failure d. PSVT Ans. c 12. All of the folloing are correct regarding AV fistula except a. arterialisation of the veins b. proximal compression causes increase in heart rate c. Causes arhhythemia d. Cause Lv enlargement and LVF Ans. b 13. A country with population of 1000 million, birth rate 23, death rate 6, is in which phase? a. early expanding b. late expanding c. plateau d. declining Ans. b 14. best test to detect iron deficiency in community a. transferrin b. serum ferritin c. serum iron d. hemoglobin Ans b 15. Babu presents h/o road accident. He is hypotensive. Most likely ruptures organ is a. spleen b. mesentry c. kidney d. rectum Ans. a 16. A patient has an accident with resultant transection of the pituitary stalk: what will NOT occur a. diabetes mellitus b. diabetes insipidus c. hyperprolactinemia d. hypothyroidism
 - Ans. a
 - 17. pancreatic ca is caused by
 - a. fasciola
 - b. clonorchis
 - c. paragonimus
 - d. Ans b
 - 18. man weighs 68 kg, consumes 325 gm carbohydrate, 65 gm protein, 35 gms fat: applicable statement:
 - a. his total calorie intake is 3000
 - b. he has a equal proportion of fat/carbo/protein as with balanced diet
 - c. he has a negative nitrogen balance
 - d. he is consuming 30 % of diet as fat.
 - Ans. b
 - 19. Characteristic finding in CT of a TB case is
 - a. exudates seen in basal cistern
 - b. hydrocephalus is commonly seen
 - c. d.
 - Ans. a
 - b. Diagnosis:
 - 20. A man with fever wt loss and cough, mantoux is 17 x 19 mm induration, sputum cytology negative for AF

 - a. pulm tuberculosis
 - b. fungal infection
 - c. viral pneumonia
 - d. pneumonia
 - Ans. a
 - 21. A 30-year-old male complains of loss of erection with low testosterone and high prolactin level in bloo

All India Pre Pg paper: MD,MS entrance exam 2001 d. What is the likely diagnosis (sent in by AMIT BATLA) a) Pituitary adenoma b) Testicular failure c) Cranio pharyngioma d) Cushing's syndrome Ans. a 22. A 18 yr old presents with massive hematemesis; history of fever for the past 14 days; rx with drugs; moderate spleen present; diagnosis a. NSAID induced gastritis b. Drug induced gastritis c. Esophageal varices d. duodenal ulcer Ans. a 23. patient has tumor of the lower jaw, involvement of the alveolar margin. He is edentulous. Rx of choice a. hemimandiblectomy b. commando operation c. segmental mandiblectomy d. marginal mandibulectomy Ans c (ref CSDT) 24. Virulance of a disease is indicated by a. proportional mortality rate b. specific mortality rate c. case fatality ratio d. amount of GDP spent on the disease Ans. c 25. most common site for squamous ca esophagus a. upper third b. mid third c. lower third d. GE jn. Ans. b 26.In a 27 yr old male most common cause of a colo-vesical fistula: a. crohns b. ulcerative colitis c. TB d. Cancer Ans. a 27. ulcer developing in burns tissue a. marjolins b. rodent c. melanies d. curlings Ans. a 28. pts semen sample reveals 15 million sperms, 60 % normal morphology, 60% motile, sperm volume is 2 ml, no agglutination: diagnosis a. azoospermia b. aspermia c. oligospermia d. normospermia Ans. c 29. ca prostate commonly metastasises to the vertebrae because a. valveless communication with batsons plexus b. Drain to Sacral lymph node c. Direst Spread d. Ans. a 30. patient presents after trauma, with blood at the tip of urinary meatus. Can only pass a drop of urine. Next step: a. arrange for dialysis b. MCU c. Catheterise, drain bladder, remove foleys d. Catheterise and retain foleys. Ans. b 31. patient with pancreatitis undergoes sudden loss of vision; possibility: a. methanol toxicity b. ethanol toxicity c. methanol toxicity followed by ethanol therapy

32. what is true regarding pyloric stenosis

d. purtschers retinopathy

a. more common in girls b. hypochloremic alkalosis

Ans. d

c. hellers myotomy is the procedure d. most often manifests at birth Ans. b 33. Glycosylated Hb is used for a. identification of long term Glucose level b. identification of recent Glucose level c. d. Ans. a 34. in a population of 10,000, beta carotene was given to 6000; not given to the remainder. 3 out of the first group got lung cancer; 2 out of the other 4000 also got lung cancer; conclusion: a. beta carotene and lung cancer have no relation to one another b. the p value is not significant c. the study is not designed properly d. beta carotene is associated with lung cancer Ans a 35. patient undergoes thyroid surgery, following which he develops perioral tingling. Blood Ca is 8.9 meq, next step is a. vit D orally b. oral Ca and vit D c. intravenous calcium and serial monitoring d. wait for Ca to decrease to < 7.0Ans. c 36. Under the national TB programme, for a PHC to be called a PHI-R, requisite is a. microscopy b. microscopy plus radiology c. radiology d. Ans. b 37. male pt, 20 yrs old, from jaipur, has erythematous lesion with central crusting, on cheek; diagnosis: a. SLE b. Lupus vulgaris c. Chilblains d. Cutaneous leishmaniasis Ans. d 38. tumor associated with polycythemia vera a. sarcoma b. c. Cerebellar haemangioblastoma d. Ans. c 39. population of 10,000, birth rate 36 per 1000, 5 maternal deaths, the MMR is a. 14.5 b. 13.8 c. 20 d. 5 Ans. b 40. Correct about theophyllin is a. t1/2 is less in CHF b. t1/2 is less in smoker c. d. Ans. a 41. 10 babies are born in a hospital on same day. All weight 2.8 kg each; calculate the standard deviation. a. zero b. one c. minus one d. 0.28 42. A 45 yrs old man presents with progressive cervical lymph nodes enlargement, since 3 months, most appropriate investigation a. xray soft tissue b. FNAC c. Lymph node biopsy d. Ans. c 43. ELISA is performed on a population. What would be the result of performing double screening ELISA tests?

a. Incresed sensitivity and positive predictive value b. Incresed sensitivity and negative predictive value c. Incresed specificity and positive predictive value d. Incresed specificity and negative predictive value Ans c 44. hundred children out of whom 28 are immunise d. 2 of them get measles simultaneously. Subsequently 14 get measles. Assume the efficacy of the vaccine to be 100%. What is the sec. Attack a. 5% b. 10% c. 20% d. 21.5% Ans. c 45. male aged 60 has foul breath, regurgitates food that is eaten 3 days ago: a. zenkers diverticulum b. meckels diverticulum c. scleroderma d. achalasia cardia Ans a 46. Of 11 births, 5 babies weighed over 2.5 kg and 4 weighed less than 2.5 kg. What value does 2.5 represent a. geometric average b. arithmetic average c. median average d. mode Ans. c 47. subcentre in a hilly area caters to a. 1000 b. 2000 c. 3000 d. 5000 Ans. c 48. adenosine deaminase deficiency is seen which condition a. hypolipoproteinemia b. Hypercholestrolemia c. chronic granulomatous disease d. nezelof syndrome Ans. c 49. All of the following are true except a. E coli grows in alkaline media c. d. Ans. ? 50. True about albumin is a. low molecular weight, high conc b. high molecular weight, low conc c. low molecular weight, low conc d. high molecular weight, high conc Ans. a 51. Urinalysis shows RBC casts, likely source is a. kidney b. ureter c. bladder d. urethra Ans. a 52. FALSE about DOTS is a. continuation phase drugs are given in a multiblister pack b. medication is to be taken in presence of a health worker c. biweekly dosage d. improves compliance Ans. c 53. All of the following are correct about axillary vein thrombosis except a. cervical rib may cause b. can be treated with iv anticaogulant

c. Embolectomy done in all cases

d.

```
Ans. c
54. lacunar infarcts are caused by:
a. lipohyalinosis of penetrating arteries
b. middle carotid artery involvement
c. emboli to anterior circulation
d.
Ans. a
55. An elderly man has features of dementia, ataxia and difficulty in downward gaze: diagnosis:
a. parkinsons
b. supranuclear gaze palsy
c. alzheimers disease
d.
Ans. b
56. All of the following are correct about cortisol except
a. increase glucose, glycogen sysnthesis in liver
b. attached to membrane and then act on nucleus
c.
d.
Ans. b
57. microfilaria are seen in peripheral blood in which stage of filariasis:
a. tropical eosinophilia
b. early elephantiasis
c. early adenolymphangitis stage
Ans. ? c
58. Treatment of of kawasaki disease in children
a. oral steroids
b. iv steroids
c. iv Ig
d. mycophenolate mefentil
59. man aged 30y, has alopecia, boggy scalp swelling; hair easily pulled out; diagnostic test:
a. KOH staining
b. Culture sensitivity
c. Biopsy
d.
Ans. a
60. girl aged 19 with arthritis, alopesia, photosensitive rash on the cheek
a. SLE
b. Not SLE
c.
d.
Ans. a
61. Most useful investigation in diabetic mother to identify DM in first trimester
a. Glycosylated Hb
b.
c.
d.
Ans. a
62. disease NOT to be screened for in workers to be employed in a dye industry in gujarat?
a. anemia
b. bronchial asthma
c. bladder cancer
d. Precaancerous lesion
Ans. a
63. patient with arthritis, skin hyperpigmentation, hypogonadism, diagnosis
a. hemochromatosis
b. SLE
d.
Ans. a
64. man aged 19 gets painless penile ulcer 10 days after sexual intercourse with a professional sex worker. Diagnosis is
a. chancroid
b. herpes
c. primary chancre
```

```
d. traumatic ulcer
Ans. c
65. Which of the follwing is NOT seen in wilsons disease
a. cerebellar ataxia
b. peripheral neuropathy
c. dysphagia
d. stocking and gloving in right hand
Ans. d
66. boy aged 8 from TN has a white non anesthetic nonscaly hypopigmented macule on his face:
a. pityriasis alba
b. pityriasis versicolor
c. indeterminate leprosy
d.
Ans. c
67. child with itchy lesions over the groin and the prepuce. What will NOT to be advised
a. bathe and apply scabicidal
b. treat family
c. burn clothes
d. IV antibiotics
Ans. d
68. A man presents with mass at duodenojejunal flexor invading renal papill
a. HPE reported as lymphoma, true statement is
a. staging will not be done until bone marrow examination performed
b. II E stage
c. III E Stage
d. IV E stage
Ans. ?
69. girl aged 19 has light brown pigmentation over the malar eminences; diagnosis:
a. chloasma
b. SLE
c. photodermtitis
d.
Ans. a
70. most common organism causing tinea capitis
a. trichophyton tonsurans
b. microsporum
c. epidermophyton
d. candida albicans
71. Young patient presents with jaundice. Bilirubin is 21, direct is 9.6, alkphos 84 KA units. Diagnosis.
a. hemolytic jaundice
b. viral hepatitis
c. chronic active hepatitis
d. obstructive jaundice
Ans. d
72. fistula in ano, what is true.
a. postr fistulae have straight tracks
b. high fistulae can be operated with no fear of incontinence
c. high and low division is based on pelvic floor
d. intersphincteric is the most common
Ans. c
73. A person who is on starvation for 5 days. Glucose is given for GTT. Findings will be all except
a. GH decrease ???
b. decreased? insulin
c. increase cortisol ???
d. insulin tolerence ???
Ans.?
74. 60 yr old man with suspected bronchogenic ca; TB has been ruled out in this pt. What investigation would be chosen.
a. CT guided FNAC
b. Bronchoscopy and biopsy
c. X-ray
d. sputum examination
Ans. b
75. A patient of acute right ventricle infr. modalities of TT
a. IV fluids
```

- All India Pre Pg paper: MD, MS entrance exam 2001 b. digoxin c. diuretics Ans. a 76. Most common cause of unilateral parotid swelling in a 27 yr old male a. warthins tumor b. pleomorphic adenoma c. adenocarcinoma d. Haemangioma Ans. b 77. A destitute woman admitted with altered sensorium, dehydration; urine analysis showed mild proteinuria and no sugar; what other test would be desirable. a. fouchet b. rothera c. hays d. Ans. b 78. Reagrding HIV infection, not true is a. p24 is used for early diagnosis b. lysis of infected CD4 cells c. dendritic cells support replication d. macrophage is reservoir of virus Ans. c 79. young male presents with recurrent abdominal pain and gallbladder stone; serum bilirubin 2.5, Hb 6, urine shows urobilinogen positive; diagnosis a. hemolytic anaemia b. G6 PD deficiency c. hepatocellular jaundice d. protoporphyria Ans. a 80. All of the following are true about type I respiratory failure except a. decreased PaO2 b. decreased PaCO2 c. normal PaCO2 d. normal A-a gradient 81. dry marrow tap, peripheral smear has tear drop cells, being investigated for anemia a. leukemia b. lymphoma c. myelofibrosis d. polycythemia rubra vera Ans. c 82. person received tetanus full immunisation 10 years ago, now has clean wound without lacerations 2.5 hours ago. Next step: a. full course of tetanus toxoid b. single tetanus booster dose

 - c. tet globulin
 - d. tet glob and booster dose

Ans. b

- 83. A diabetic female on INH and rifampin for TB suffers DVT: started on warfarin: PT is not raised: next step:
- a. Long term heparin therapy
- b. increase dose of warfarin
- c. switch ethambutol for rifampin
- d. use LMW heparin

Ans. ? c/d

- 84. Chandu. A 45 yrs male has calcification on AP view Rt side of abdomen. In lateral view the calcification is seen to overlie the spine. most likely diagnosis
- a. gallstones
- b. calcified mesenteric nodes
- c. renal stones
- d. Calcifird Rib Ansc c
- 85. False statement regarding tetanus is
- a. five dose immunisation provides life long immunity
- b. TT provides no protection in the present injury
- c.
- d.

Ans. a 86. A patient on phenytoin for seizures, develops depression, rx with tricyclics, now complains of lassitude, Hb is 8; next test to do. a. chest x ray b. MCV c. d. Ans. b 87. A woman has bilateral headache worsening with emotional stress; both children doing badly in school; diagnosis a. migraine b. cluster headache c. tension headache d. Ans. c 88. Basanti, aged 30, episodic throbbing headache for past 4 yrs, nausea, vomiting: a. migraine b. cluster headache c. angle closure glaucoma d. temporal arteritis Ans. b 89. Pulm edema associated with normal PCWP. Which of the following is NOT a cause a. high altitude b. narcotics overdose c. post cardiopulm bypass d. bilateral renal artery stenosis Ans. d 90. In myasthenia gravis, correct statement regarding thymectomy is a. done in all cases b. done in cases with ocular involvement only c. not required if controlled by anticholinesterases d. most cases are associated with thymoma Ans. ? 91. A young basketball player with ht 184 cm and arm span 197 cm has a diastolic murmur. Possibility: a. AS b. Coarctation of aorta c. AR d. MS Ans. c 92. A woman has septic abortion done; vegetation on tricuspid valve is likely to go to: a. lung b. liver c. spleen d. brain Ans. a 93. A patient with engorged neck veins, BP 80/50 and pulse rate of 100 following blunt trauma to the chest: a. pneumothorax b. right ventricular failure c. cardiac tamponade d. Ans. c 94. A patient with Hb level of 6, WBC 2000, normal Different. Coutn except for having 6% blasts, platelets reduced to 20,000; moderate splenomegaly; possible diagnosis. a. Acute leukemia b. aplastic anemia c. Lymphoma d. ITP 95. A patient presents with LVH. On ECG, left axis deviation and some pulmonary complications. Most likely diagnosis si a. TOF b. tricuspid atresia c. TAPVC d. VSD Ans. b 96. All of the following are associated with HUS except

a. thrombocytopenia

b. ab

d. pain c. purpura d. Ans. a 97. In a community, increase in new cases denotes a. increase incidence rate b. increase prevalence rate c. decrease incidence rate d. decrease prevalence rate Ans. a 98. All of the following are true regarding fibrolamellar cancer of the liver, except a. more in women b. better prognosis than HCC c. increase AFP d. Ans. c 99. Following a sexual intercourse, person develops left testes pain that does not get relieved on elevation of scrotum. Diagnosis is a. epididymo-orchitis b. torsion testis c. fourniers gangrene d. tumor Ans. b 100. A man presents with non productive cough 4 weeks, grade III clubbing, apical lobe lesion on xray. Diagnosis? a. small cell ca b. non small cell ca c. fungal infection d. tuberculosis 101. Which of the following is a post blood transfusion complication: a. metab alkaosis b. metab acidosis c. resp alkalosis d. resp acidosis Ans. b 102. A patient presents with hemoptysis and cushingoid features with a lack of dexamethasone supression, likely reason a. adrenal hyperplasia b. adrenal adenoma c. ca lung d. ectopic ACTH production Ans. d 103. mitral valve vegetations do NOT embolise usually to a. brain b. liver c. spleen d. lung Ans. d 104. Kussmaul's sign is NOT seen in a. restrictive pericarditis b. constrictive pericarditis c. cardiac tamponade d. RV infarction Ans. ? 105. Most common fungal infection in febrile neutropenia a. aspergillus niger b. candida c. mucormycosis d. asper. Fumigatus Ans.b 106. Beta blocker which has less first pass metabolism and more excretion through kidney is a. propanolol b. sotalol c. bisprolol d. nadolol

107. NOT associated with thymoma

Ans. b

a. red cell aplasia b. myasthenia gravis c. hypergammaglobulinemia d. compression of the supr mediastinum Ans. c 108. All of the following are true regarding DIC except a. decreased platelets b. decreased fibrinogen c. decresaed PTT d. Ans. c 109. which of the following is NOT seen on hemoglobin electrophoresis in sickle cell anemia: a. HbA b. HbA2 c. HbF d. HbS Ans. a 110. A patient is on ventilator. His pH is 7.5 with PO2 = 85mmhg and pCO2 = 25mmHg. HCO3 = 23 mmol per litre. Most likely condition is a. resp. alklosis b. resp. acidosis c. metabolic alkalosis d. metabolic acidosis Ans. a 111. man aged 60 has testicular tumor; most likely to be: a. germ cell b. sertoli cell c. teratocarcinoma d. lymphoma Ans. d 112. Chandreash, age 61 years, complains of intermittent claudication, dizziness and headache. Most likely cardiac lesion a. TOF b. ASD c. PDA d. Coarctation of aorta 113. BP Samples from two community are best compared by a. Paired T test b. student's test c. chi squre test d. cohart Ans. a 114. secondary hyperparathyroidism due to vit D deficiency shows a. hypocalcemia b. hypercalcemia c. hyper phosphatemia d. hypo phosphatemia Ans. d 115. Congenital syphilis can be best diagnosed by a. IgM FTAabs b. IgG FTAabs c. VDRL d. TPI Ans. a 116. Dinesh, age 29 years has h/o sore throat 3 days back. Now he has complains of dysure a. On urine examination dysmorphic RBC are seen. Most likely cause is a. post strpt. GN b. Ig A nephropathy c. ATN d. 117. A patients CSF report is sugar of 40, protein of 150, chloride of 550, lymphocytosis present, diagnosis is a. fungal meningitis b. viral meningitis c. TB meningitis d. leukemia meningitis

```
Ans. c
118. A person comes in contact with other. This is called
a. locard principle
b.
c.
d.
Ans. a
119. A 45 years male presents with hypertension. He has abnormal movements in right upper and lower limbs. Mostly likely site of
haemorrahge is
b. caudate nuclei
c. pons
d. subthallmic nuclei
Ans. d
120. Impaired consciousness, visual hallucination, hyperactivity and fragmentary delusions are typically seen in
a. delirium
b. dementia
c. paranoid psychosis
d. schizophrenia
121. Which test is not useful in optic neuritis
a. ERG
b. Evoked Potential Retinogram
c.
d.
Ans. a
122. A 23 year lady presents with dizziness and chest pain. On examinations there is tachycardia and systolic ejection murmer at mitral are
a. Investigation of choice is
a. echo cardiography
b. ECG
c. Angiography
d. CT
Ans. a
123. in 2 comuunities X and Y, Y shows more false +ve cases as compared to X. The possibility is
b.
d. Y community has low prevalence
Ans. d?
124. In ASD all are seen except
a. LVH
b. RVH
c. right axis deviation
d. pul. hypertension
125. All of the following anaesthetic agents can be given in children except
a. halothene
b. ether
c. morphine
d.
Ans. c
126. Basanti, age 28 presents with 6 weeks of amenorrhe
a. She has developed pain ab
d. fluid in pouch of douglous. Most probable diag. Is
a. ovarian cyst
b. ectopic Preg.
c. red degeneration of fibroid
d.
Ans. b
127. All are true regarding inguinal canal except
a. roof is formed by conjoint tendon
b. deep inguinal ring is formed by transverse abdominus
c. superficial inguinal ring is formed by ext. obliq. Muscle
d. int. obliq muscle forms anterior and post. wall
Ans. b
```

```
128. Chandu, age 32 presents with ab
d. pain and vomiting. He also complains some psychiatric symptoms and visual hallucinatios. Most likely diagnosis is
c. Intermittent. Porphyria
b. hypothyroidism
c. hyperthyroidism
Ans. a
129. In low doses aspirin acts on
a. cyclo-oxygenase
b. thromboxane A2
c. PGI 2
d. lipoxygenase
Ans. b
130. More false positive cases in a community signifies that the disease has
a. high prevalence
b. high sensitivity
c. low prevalence
d. low sensitivity
Ans. c?
131. All of the following are false except
a. Oxytocin sensitivity is increased during delivery
b. Prosglandins should be given during II trimester
c.
d.
Ans. a
132. All of the following are true except
a. halothane is a good analgesic
b. halothane sensatise the heart for catacholamines
c. halothane
d.
Ans. a
133. Autoimmune haemolytic anemia is seen in
a. ALL
b. AML
c. CLL
d. CML
Ans. c
134. IPPV can cause
a.
b.
d. barotraumas
Ans. d
135. A neonate presents with resp. distress. On investigations, his mediastinum was shifted towards right side.
b. Diagphrmatic hernia
c.
d.
Ans. b
136. Bilateral ptosis is not seen in
b. marfan's syndrome
c. Mys. gravis
d.
137. Protein responsible for contractility of muscles
a. troponin
b. tetnoin
c.
d.
Ans. a
138. which of the following is not mediated mediated through negative feed back mechanism
a. BP
b. GH formation
```

```
c. thrombin formation
d. ACTH relase
Ans. c
139. Digoxin is indicated in all of the followings except
a. atrial flutter
b. WPW syndrome
c. atrial fibrillation
d. PSVT
Ans. b
140. True about Haemophilia A are all except
a. PTT increased
b. decreased PT
c.
d.
Ans. b
141. Ocular symptom not seen in Herpes zoster
a. se
c. glaucoma
b. viral keratitis
c. ant. uvetis
d.
Ans. a
142. Which of the following is seen in First order kinectics
a. rate depends upon plasma conc.
b. rate does not depend on plasma conc.
c. rate depends upon plasma protein binding
d.
143. Left sided lateral gaze is affected in leasion of
a. right frontal lobe
b. right occipetal lobe
c. left occipetal lobe
d. left frontal lobe
Ans. a
144. Which of the following is not seen in Huntington's disease
a. cognitive symptoms
b. cog wheel rigidity
c. corea
d.
Ans. b
145. Sampling error is .....
a. alpha error
b. beta
c. gamma
d.
Ans. Tell us!
146. Alzheimer's disease is associated with
a. down syndrome
b. marfan'syndrome
c.
d.
Ans. a
147. Anaesthetic agent of choice in renal failure
a. methoxyflurane
b. isoflurane
c. enflurane
d.
148. All of the following are false except
a.
b.
c. Cox I is inducible
d.
Ans. ?
149. A patient with pH 7.23, pCO2= 54, pO2= 66 mmHg and HCO3 = 10 mmol/L. Most likely condition is
```

- a. resp acidosis
- b. metabolic acidosis
- c. resp. acidosis with meta acidosis
- d. resp. alkalosis with met
- a. Acidosis

Ans. c

- 150. All of the following are correct except
- a. HDL is protective for IHD
- b. LDL delivers cholestrol in tissue
- c. increase cholestrol level causes increase in no. of receptors
- d. VLDL is an endogenous triglyceride transporter

Ans. c

Click here for the next part of all india entrance paper



ALL INDIA 2001 January MD/MS entrance examination

More papers at aippg.com

- 1. A woman presents with 2 months of amenorrhea, lower abdominal pain, facial pallor and shock. Diagnosis is
- a. ruptured ovarian cyst
- b. ruptured ectopic pregnancy
- c. threatned abor.
- d. septic abortion

Ans. b

- 2. (repeated) A child aged 2 years with 'a positive family history'. On peripheral blood smear target cells are seen. He has hypochromic microcytic anemia with Hb 6 gm%. Next investigation of choise is
- a. Hb electrophoresis
- b. coombs test
- c. liver function tests
- d. Osmatic fragility test

Ans. a

- 3. Consumption of uncooked pork is likely to cause infections with
- a. Tinea saginata
- b. Tinea solium
- c. Hydatid cyst
- d. Trichuris trichura

Ans. b

- 4. In a pregnant woman with red degeneration. Management is
- a. myomectomy
- b. conservative rx
- c. hysterectomy
- d. termination of pregnancy

Ans. b

- 5. Right gastroepiploic artery is a branch of the
- a. left gastric
- b. splenic
- c. celiac trunk
- d. gastroduodenal

Ans. d

- 6. A newborn has dribbling after feeds. He has respiratory distress and froths at the mouth. Diagnosis is
- a. tracheoesophageal fistula
- b. tetralogy of fallot

c.

d.

Ans. a

- 7. consequence of maternal use of cocaine is
- a. hydrops
- b. sacral agenesis
- c. cerebral infarction
- d. hyper trichosis

Ans

8. A patient has involvement of PIP joint, DIP joint and the carpo-metacarpal of base of thumb, sparing the wrist joint is seen in

- a. Rheumatoid arthritis
- b. Osteoarthritis
- c. Ankylosing spondilytis
- d. Psoriasis arthritis

Ans. b

- 9. ovarian cyst detected in a pregnant woman; mgt:
- a. immediate removal by laprotomy
- b. wait and watch
- c. second trimester surgery
- d. remove at time of cesarean section

Ans. c

- 10. Motor supply of the diaphragm
- a. thoracodorsal
- b. intercostal nerves
- c. phrenic nerve
- d. sympathetic

Ans. c

- 11. All of the following are supplied by the facial nerve except
- a. lacrimal gland
- b. submandibular gland
- c. nasal glands
- d. parotid

Ans. d

- 12. FALSE regarding hCG
- a. secreted by cytotrophoblasts
- b. acts on same receptor as LH
- c. has luteotrophic action

d.

Ans. a

- 13. In left coronary artery thrombosis, most likely involved ares is
- a. anterior wall of right ventricle
- b. anterior wall of left ventricle
- c. anterior wall of right atrium
- d. inferior surface of right ventricle

Ans. b

- 14. neonate has recurrent abdominal pain and diaphoresis on feeding, with murmur, which may lead to MI. diagnosis is
- a. asd
- b. vsd
- c. tof
- d. coronary anomalous

Ans. d

- 15. A neonate delivered at 32 weeks, on ventilator, xray shows 'white out', ABG reveals SpO2 of 75, ventilator settings are as, FiO2 70, rate 50/minute. Next step to be taken?
- a. increase rate to 60
- b. increase FiO2 to 80
- c. continue with the same
- d. weaning ventilator

Ans. ? (d)

- 16. A male pseudohermaphrodite child of 46 XY karyotype presents with BP 110/80 mmHg. Most likely enzyme deficiency is
- a. 21 hydroxylase
- b. 17 hydroxylase
- c. 11 hydroxylase
- d. 3-beta hydroxylase

Ans. ? b/d (if neonate = d)

- 17. Ramu, 8 yr old boy presents upper GI bleeding . On examination, there is splenomegaly, no ascites, no hepatomegaly; esophageal varices present on UGIE. Diagnosis is
- a. budd chiari syndrome
- b. non cirrhotic portal fibrosis
- c. cirrhosis
- d. veno occlusive disease

Ans. b

- 18. A 5 year child of is suffering from nephrotic syndrome is well responding to steroid therapy. What would be the finding on light microscopy:
- a. no finding
- b. basement membrabne thickning
- c. podocyte lesions

d.

Ans. a

- 19. A neonate presents with respiratory distress, contralateral mediastinal shift and multiple cystic air filled lesions in chest. Most likely diagnosis is
- a. congenital diaphragmatic hernia
- b. congenital lung cysts
- c. pneumonia

. P

Ans. b (ref. chapman)

- 20. A child presents with seborrheic dermatitis, lytic skull lesions, ear discharge, hepatosplenomegaly; likely diagnosis
- a. leukemia
- b. lymphoma
- c. histiocytosis X

d.

Ans. c

- 21. A neonate with jaundice and clay white stools. On liver biopsy giant cells were seen. diagnosis is
- a. physiological jaundice
- b. neonatal hepatitis with extrabiliary atresia
- c. neonatal hepatitis with physiological jaundice

d.

Ans. b

- 22. A child aged 2 years with 'a positive family history'. On peripheral blood smear target cells oare seen. He has hypochromic microcytic anemia with Hb 6 gm%. Next investigation of choise is
- a. Hb electrophoresis
- b. coombs test
- c. liver function tests
- d. Osmatic fragility test

Ans. a

- 23. Most common cause of urine obstruction in a boy:
- a. antr urethral valves

- b. posterior urethral valves
- c. stone

d.

Ans. b

- 24. Which bond is not formed between an enzyme substrate complex
- a. electrostatic
- b. covalent
- c. van der waals
- d. hydrogen

Ans. b

- 25. ground glass appearance is NOT seen in
- a. hyaline membrane disease
- b. pneumonia
- c. left to right shunt
- d. obstructive TAPVC

Ans. c

- 26. A 5 yr child present with calculus of size 2 cm. in the upper ureter. He has haematuri
- a. On USG no obs is seen. TT of choice
- a. ureterolithotomy
- b. endoscopy
- c. ESWL
- d. observation

Ans. c

- 27. potts shunt is
- a. rt subclavian artery to rt pulmonary
- b. descending aorta to left pulmonary
- c. left subclavian to left pulmonary
- d. ascending aorta to right pulmonary

Ans. b

- 28. 3 month old child presents with intermittent stridor. Most likely cause is
- a. laryngotracheobronchitis
- b. laryngomalacia
- c. respi. obstruction

d.

Ans. b

- 29. Which of the following is true regarding cretinism
- a. short limbs compared to trunk
- b. proportionate shortening
- c. short limb and short stature
- d. short limn long stature

Ans. c

- 30. A female 30 yrs old, presents with has abdominal mass with complain of sudden ab
- d. Pain. Most likely diagnosis is
- a. torsion of subserous fibroid
- b. twisted ovarian cyst
- c. rupture of ectopic preg.

d.

Ans. b

31. surfactant production in lungs starts at

39. Which of these fatty acids is found exclusively in breast milk?

b. serine and glycinec. lysine and arginie

d. Ans. c

47. cystine deficient lactose media is preferred over McConkey agar because

46. cytochrome oxidase is inhibited by

a. cyanide

c. MAO

d. Ans. a

b. carbon monoxide

- a. former prevents swarming of proteus
- b. it is a differential medium
- c. prevents pseudomonas growth
- d. promotes growth of candida

Ans.?

- 48. A baby with refusal to feed, skin lesions, seizures, organic acids in urine, lactic acidosis with normal ammoni
- a. diagnosis is
- a. organic aciduria
- b. multiple carboxylase deficiency
- c. propionic acidemia

d.

Ans.?

- 49. Which of the following RNA has abnormal purine bases
- a tRNA
- b. mRNA
- c. rRNA
- d. 16S RNA

Ans. a

- 50. All of the follwings are true about gout except
- a. due to increased metabolism of pyrimidines
- b. due to increased met
- a. Of purines

c.

d.

Ans. a

- 51. A beta hemolytic bacteria resistant to vancomycin, gentamycin and ampicillin. It shows growth in 6.5% NaCl and bile is likely to be
- a. strep agalactiae
- b. strep pneumococcus
- c. enterococcus
- d. strep bovis

Ans. c

- 52. A child presents with white patch over the tonsils and resp. distress. A throat swab was taken. It should be cultured with
- a. loeffler serus slope
- b. LJ medium
- c. Caryblair media

d.

Ans. a

- 53. Basanti, age 26, pregnant woman from bihar presents with hepatic encephalopathy. The likely diagnosis:
- a. Hep E
- b. hep B
- c. sepsis
- d. maternal alcohol toxicity

Ans. a

- 54. Toxin involved in the streptococcal toxic shock syndrome PJC
- a. pyrogenic exotoxin
- b. erythrogenic toxin
- c. hemolysin
- d. M Protien

Ans. a

- 55. A woman presnts with 6 weeks amenorrhea and lump in the RIF. Investigation of choice
- a. USG abdomen
- b. Laparoscopy
- c. CT
- d. shielded X ray

Ans. a

- 56. All of the following are correct regarding streptococcus except
- a. M protein is virulent factor
- b. mucoid colony
- c. m type is most common

d.

Ans. ?

- 57. Virus causing hemorrhagic cystitis, diarrhea and conjunctivitis:
- a. RSV
- b. Rhinovirus
- c. Adenovirus
- d. Rotavirus

Ans. c

- 58. Which of the following organism gives greenish/yellow coloured colonies
- a. staphylococcus
- b. E. Coli
- c. Pseudomonas
- d. Peptostreptococcus

Ans. c

- 59. All of the following are true regarding NK cells, except
- a. activated by IL-2
- b. variant to large lympho.
- c. CD3 and TCR receptor present

d.

Ans. c

- 60. All of the following are true regarding regarding Ureaplasma urealyticum except
- a. causes non gonococcal urethritis
- b. associated with infertility
- c. bacterial vagnosis
- d. epididymitis

Ans. b/c?

- 62. Which of the following is not a complete sterilization agent
- a. glutaraldehyde
- b. absolut alcohol
- c. hydrogen peroxide
- d. sodium hypochlorite

Ans. b

- 63 All of the following are correct regarding EHEC excpet
- a. sereny test +ve
- b. fermants sorbitol
- c. causes HUS
- d. shiga like exotoxin

Ans. a

- all india 2001 md entrance examination questions solved 64. Most common cause of meningitis in kids 6 months to 2 years of age a. pneumococcus b. staph c. H influenza d. E.coli Ans. c 65. A patient with 14 days of fever, suspected to have typhoi d. Most appropriate test is a. blood culture b. widal test c. stool culture d. urine culture Ans. b? 66. A 50 yrs old woman having post coital bleeding. She has a visible growth on PS. Next mm a. punch biopsy b. colposcopic biopsy c. pap smear d. cone biopsy Ans. a 67. Rekha, a 45 yrs woman with negative pap smear with +ve endocervical curratage. next management will be b. vaginal hysterectomy c. conisation d. Warthim hysterectomy Ans. c? 68. A girl presnts with primary amenorrhea; grade V thelarche, grade II pubarche; no axillary hair; possible diagnosis a. testicular feminisation b. mullerian agenesis c. turners d. gonadal dysgenesis Ans. a 69. Bilateral ovarian cancer with capsule breached, ascites positive for malignant cells: stage is: a. I b. II c. III d. IV Ans. b
 - 70. All of the following are indications for termination of pregnancy in APH patient except
 - a. 37 weeks
 - b. IUD
 - c. Transverse lie
 - d. continous profuse bleeding

Ans. c (ref. dutta)

- 71. Rokitansky Kuster hauser syndrome: most likely condition is
- a. ovary agenesis
- b. fallopian tubes absent
- c. vaginal atresia
- d. bicornuate uterus

Ans. c

- 72. All of the following are true regarding a patient with acid peptic disease except
- a. mesoprostol is the drug of choice in given with NSAIDS
- b. DU is preventable by the use of nighttime H2 blockers
- c. omeprazole may help ulcers refractory to H2 blockers
- d. mesoprostol is DOC in pregnant

Ans. d

- 73. A boy attempts suicide, brought to PRIVATE doctor and he is successfully cure. Doctor should
- a. inform police
- b. not required to inform
- c. report to magistrate
- d. callup girlfriend and ask her to make up

Ans. b

- 74. A case of carcinoma cervix found to be in altered sensorium and having hiccups. Cause could be
- a. septicemia
- b. uremia

c.

d.

Ans. b

- 75. patient of head injury, has no relatives, requires urgent cranial decompression; Doctor should
- a. operate without formal consent
- b. take police consent
- c. wait for relatives
- d. take

Ans. a

- 76. A pt with pneumonia for 5 days admitted to hospital. He suddenly ceases to recognize doctor and staff and think that the he is in jail. He complains of scorpions attacking him, is in altered sensorium: condition is:
- a. acute delirium
- b. acute dementia
- c. acute schizophrenia
- d. acute paranoid

Ans. a

- 77. Basanti age 27 years, female thinks her nose is ugly; her idea is fixed and not shared by anyone else. Whenever she goes out of home, she hides her face with a cloth. She visits to Surgeon. next step would be:
- a. investigate and then operate
- b. refer to psychiatrist
- c. reassure the patient
- d. immediate operation.

Ans. b

- 78. A patient having sensation of bugs crawling all over his body: this may be effect of
- a. cocaine
- b. alcohol
- c. tea
- d. benzodiazepines

Ans. a

- 79. A person missing from home, found wandering purposefully, well groomed, has some degree of amnesia
- a. dissociative fugue
- b. dissociative amnesia

- c. schizophrenia
- d. dementia

Ans. a

- 80. swelling in the neck after a thyroidectomy; what is the likely complication.
- a. resp. obstruction
- b. recurrent laryngeal nerve palsy
- c. hypo volumia

d.

Ans. a

- 81. Dinesh, age 56 years man with complaints of slowness of movements, postural instability, tremors, rigidity and memory loss. Diagnosis is
- a. multi infarct dementia
- b. Alzheimer's disease
- c. parkinsonism

d.

Ans. c

- 82. Most radiosensitive tumour of the following:
- a. ca kidney
- b. ca colon
- c. testicular terotoma
- d. ca cervix

Ans. d

- 83. Indicative of ante-mortem drowning?
- a. cutis anserina
- b. rigor mortis
- c. washerwomans feet
- d. grass and weeds grasped in the hand

Ans. d

- 84. A man with alcoholic liver failure requires general anesthesia for surgery. Anaesthetic agent of choice is
- a. ether
- b. halothane
- c. methoxyflurane
- d. isoflurane

Ans. d

- 85. All of the followings are true regarding the pudendal nerve, except
- a. sensory and motor
- b. derived from S2,3,4
- c. comes out through the lesser sciatic foramen
- d. main nerve supply of pelvic organs

Ans. c

- 86. In the fracture of middle cranial fossa, absence of tears would be due to lesion in
- a. trigeminal ganglion
- b. ciliary ganglion
- c. greater superficial petrosal nerve
- d. cervical ganglion

Ans. c

- 87. Gettlers test is done for
- a. death by drowning

- b. hanging
- c. burns
- d. phosphorus poisoning

Ans. a

- 88. All of the following are true about coronary artery except-
- a. right coronary in anterior interventricular groove
- b. usually 3 obtuse margical artery arised from left coronary artery
- c. in 85% cases posterior descending artery arises from right co. art.

d.

Ans. b

- 89 (ref. gray's) 19. Pivot test is for
- a. anterior cruciate ligament
- b. posterior cruciate ligament
- c. medial meniscus injury
- d. lateral meniscus injury

Ans. a

- 90. Babu, 19 yrs has small circumscribed sclerotic swelling over diaphysis of femur bone; diagnosis is
- a. osteoclastoma
- b. osteosarcoma
- c. ewings sarcoma
- d. osteoid osteoma

Ans. d

- 91. A patient had injury to the upper limb 3 yrs earlier, now he presents with paresthesia over the medial border of the hand and anaethesia over medial two finger. The injury is likely to have been:
- a. supracondylar fracture
- b. lateral condyle fracture humerus
- c. medial condyle fracture humerus
- d. posterior dislocation of the humerus

Ans. b

- 92. Most common site of osteosarcoma
- a. femur, upper end
- b. femur, lower end
- c. tibia, lower end
- d. fibula, lower end

Ans. b

- 93. A patient had injury on his shoulder. Following anterior dislocation of the shoulder, he develops weakness of flexion shoulder, lack of sensation over the lateral aspect forearm; nerve injured:
- a. radial
- b. musculocutaneous
- c. axillary
- d. ulnar

Ans. b

- 94. Basanti aged 61 years, falls from height. She comaplains lower limb extended, externally rotated, pain and inability to move lim
- b. Most likely diagnosis is -
- a. fracture neck femur
- b. trochanteric femur fracture
- c. posterior dislocation hip
- d. anterior dislocation of hip

Ans. b?

95. babloo, age 10 years, presents with fracture of humerus. Xray reveals a lytic lesion at the upper en d. Likely condition is a. unicameral bone cyst b. osteosarcoma c. giant cell tumour d. osteo chondroma (?) Ans. a 96. Triple arthrodesis foot involves a. calcaneocuboid, talonavicular and talocalcaneal b. tibiotalar, calcaneocuboid and talocalcaneal c. ankle joint, calcaneocuboid and talocalcaneal d. Ans. a 97. In an infertile woman, endometrial biopsy reveals proliferative changes. Which Hormone should be prefered? a. MDPA b. Desogestrol c. norethisteron Ans. c 98. patient complains of post coital bleed, no tumor seen per speculum, next step: a. colposcopy biopsy b. conisation c. repeat pap smear d. culdoscopy Ans. a 99. In a post polio case, ilio-tibial tract contracture is likely to result in a. extension at the hip and knee b. extension at the hip c. flexion at the hip and the knee d. extension at the knee Ans. ? (a/d) 100. Snow storm appearance is seen in USG a. hydatidiform mole b. c. d. Ans. a 101. A pregnant diabetic on oral sulphonyl urea is shifted to insulin. All of the followings are true regarding this, EXCEPT a) sul. urea causes PIH b) insulin does not cross placenta c) oral hypoglycaemics crosses placenta and deplete foetal insulin d) during pregnancy insulin requirement increases and cannot be provided with sulphonyl ureas Ans. a 102. All of the following are true regarding ticlopidine except

a. directly interacts with platelet membrane

c. ecconaid dependent/independent???

b. onset of action is delayed

d. Ans. ?

- all india 2001 md entrance examination questions solved 103. reason for reducing drug dosage in elderly a. body water decreased b. increased baroreceptor sensitivity c. lean and thin mass d. Ans. b 104. true regarding adenomyosis: a. more common in nullipara b. progestins are not useful c. presents with menrrhagia, dysmenorria, and enlarged uterus d. more common in multipar a. Ans. c 105. drug containing two sulfhydryl groups in a molecule a. BAL b. EDTA c. Penicillamine d. Ans. a 106. All of the following are true about apomorphine about selegiline except a. apomrphine is used in on-off phenomenon b. selegiline is a MAO-A inhibitor c. used in parkinsonism d. selegiline does not cause cheese reaction Ans. b 107. True about inverse agonists? a. attach to recetor and act in same direction b. attach to recetor and act in opp. direction c. inhibit the attachment of agonist d. Ans. b 108. Condition associated with lack of a single pelvic ala a. robert's b. naegele's c. d. Ans. b 109. Force generating proteins are a. myosin and myoglobin
 - b. dynein and kinesin
 - c. calmodelin and G protien
 - d. troponin

Ans. b

- 110. Protein involved in intercellular connections
- a. connexin
- b. integrin
- c. adhesin

d.

Ans. a

- 111. Initiation of nerve impulse occurs at the axon hillock because
- a. it has a lower threshold than the rest of the axon
- b. it is unmyelinated
- c. neuro transmitter are release at this place

d.

Ans. a

- 112. which of the following is a FALSE statement
- a. iv N.
- a. increases systolic and diasotlic BP and causes tachycardia
- b. iv Adr increases systolic, decreases diastolic BP and causes tachycardia
- c. iv isoproterenol causes no change in systolic, decreases diastolic BP and causes tachycardia
- d. dopamine decreases peripheral resistance, improves renal perfusion

Ans. a

- 113. Which is true about measurement of BP with syphgnomonmeter
- a. Less than intravascular pressure
- b. More than intravascular pressure
- c. Equal to IVP
- d. Depend upon blood flow Ans a?
- 114. All of following is correct regarding capillaries except
- a. greatest surface area

b.

- c. contains more blood than veins
- d. have single layer of cells bounding the lumen Ans c
- 115. mechanism of action of tetracycline
- a. binds to A site ribosome
- b. inhibits peptidyl transferase
- c. causes misreading of mRNA
- d. causes termination of peptide chain elongation Ans a
- 116. single most important factor in control of automatic contractility of heart
- a. end diastolic volune
- b. right atrial volume
- c. SA node pacemaker potential
- d. symps. Stimulation

Ans.?

- 117. All of the following are correct about alkylating agent except
- a. folinic acid terminates the action of methotrexate

b.

C.

d. Ans a

- 118. albumin contributes the maximum to oncotic pressure because it has
- a. high mol wt, low concentration
- b. low mol wt, low conc
- c. high mol wt, high conc
- d. low mol wt, high con
- c. Ans d
- 119. drug that is radioprotective
- a. paclitaxel
- b. vincristine c, amifostin
- d. Etoposide Ans. c

- 120. tidal volume is calculated by
- a. inspiratory capacity minus the inspiratory reserve volume
- b. total lung capacity minus the reserve volume
- c.
- d. Ans. a
- 121. metalloproteins help in jaundice by what mechanism
- a. increased glucoronyl transferase activity
- b. inhibit heme oxygenase
- c. decrease RBC lysis
- d. increase Y and Z receptors Ans. b
- 122, beta blocker that can be used in renal failure
- a. propranolol
- b. pindolol
- c. sotalol
- d. oxyprenolol Ans. c
- 123. A 0.5 litre blood loss in 30 minutes will lead to
- a. increase in HR, decrease in BP
- b. slight increase in HR, normal BP
- c. decrease in HR and BP
- d. prominent increase in HR Ans. b
- 124. A patient present with waxy flexibility, negativitism and rigidity. Diagnosis is
- a. Catatonic schizophrenia
- b. paranoid schizophrenia
- c. heb schizophrenia
- d.
- Ans. a
- 125. which of foll. NOT found in diabetic retinopathy on fundus examination
- a. microaneurysms
- b. retinal hemorrhages
- c. arteriolar dilatation
- d. neovascularisation Ans. c
- 126. with 20 permanent teeth and 8 temporary teeth, the age is likely to have been
- a. 9 yrs
- b. 10
- c. 11
- d. 12
- Ans. c
- 127. A case of bells palsy; no improvement after 2 weeks; what to do next
- a. vasodilators and ACTH
- b. physiotherapy and electrical stimulation
- c. Increase steroid dosage
- d. Electrophysiological nerve testing
- Ans. b
- 128. Vitamin B12 deficiency is likely to cause
- a. bitemporal hemianopia
- b. binasal hemianopia
- c. heteronymous hemianopia
- d. centrocecal scotoma

Ans. d

129. Woman complains of coloured haloes around lights in evening, nausea and vomiting, with normal IOP.

Diagnosis is

- a. incipient stage glaucoma open angle
- b. prodromal stage, closed angle glaucoma
- c. migraine

d.

Ans. b

- 130. Facial nerve injury following head trauma; fracture of the mastoid present; intervention:
- a. immediate decompression
- b. wait and watch
- c. facial sling

d.

Ans. a

- 131. A woman survives an road traffic accident. After she experiences intense fear while traveling; diagnosis is
- a. PSTD
- b. PTSD
- c. DTSP
- d. STD

Ans. b

- 132. Babu, age 40 years suffers sudden palpitations and apprehension. He is sweating lasting 10 minutes, with dooming of death. Diagnosis is
- a. hysteria
- b. cystic fibrosis
- c. panic attack
- d. generalized anxiety disorder

Ans. c

- 133. diabetic aged 40 has blackish nose discharge
- a. mucormycosis
- b. actinomycosis

c.

d.

Ans. a

- 134. A patient has meiotic pupil, IOP = 25,normal anterior chamber, hazy cornea with shallow anterior chamber of fellow eye. Diagnosis is
- a. acute antr uveitis
- b. acute angle closure glaucoma
- c. acute open angle glaucoma
- d. senile cataract

Ans. a

- 135. boy aged 15 has unilateral nasal blockade, mass in the cheek, epistaxis:
- a. nasopharyngeal ca
- b. angiofibroma
- c. inverted papilloma

d.

Ans. b

- 136. Most radiosensitive tumour of the following is
- a. supraglottic ca
- b. ca glottis

- c. ca nasopharynx
- d. subglottic ca

Ans. b

- 137. A 5 yrs child presents with large cornea, lacrimation and photophobi
- a. Diagnosis is
- a. megalocornea
- b. congenital glaucoma
- c. congenital cataract
- d. anterior uveitis

Ans. b

- 138. eye deviated laterally and downwards, patient unable to look up or medially, likely nerve involved
- a. trochlear
- b. trigeminal
- c. oculomotor
- d. abducens

Ans. c

- 139. FALSE regarding hyperplastic tuberculosis of GI
- a. mass RIF
- b. Barium meal shows pulled up caecum
- c. most common site is ileocecal
- d. ATT alone can be used as rx

Ans. d

- 140. elderly male with heart disease has sudden loss of vision in one eye, examination reveals a cherry red spot; diagnosis
- a. central retinal vein occlusion
- b. central retinal artery occlusion
- c. amaurosis fugax
- d. acute ischemic optic neuritis

Ans. b

- 141. Chalky white optic disc on fundus examination is seen in all except
- a. syphilis
- b. lebers hereditary optic neuropathy / post neuritic?
- c. post papilledema optic neuritis
- d. traumatic injury to the optic nerve

Ans.?

- 142. patient presents with recurrent duodenal ulcer of 2.5 cm size; procedure of choice
- a. truncal vagotomy and antrectomy
- b. TV and GJ
- c. highly selective vagotomy
- d. Laparoscopic vagotomy and GJ

Ans. a

- 143. patient has neck swelling and respiratory distress 8 hours after a thyroidectomy surgery. Next mmg
- a. open immediatly
- b. Trecheostomy
- c. wait and watch
- d. oxygen by mask Ans. a?
- 144. 56 year old woman has passed no stools for 14 days. Xray shows no air fluid levels. Probable diagnosis is
- a. paralytic ileus
- b. agangliionosis of the colon

- c. intestinal pseudo obstruction
- d. duodenal obs.

Ans. ? d/c

- 145. case of blunt trauma, in shock, not responding to IV crystalloids, next step:
- a. immediate laparotomy
- b. blood transfusion
- c. albumin transfusion
- d. abdominal compression

Ans. a

- 146. patient on same evening after thyroidectomy has swelling and difficulty breathing. Next mmg.
- a. open immediatly
- b. intubate oro tracheally
- c. wait and watch
- d. oxygen by mask

Ans. a?

- 147. long standing case of multinodular goitre develops hoarseness and sudden increase in size. likely diagnosis is
- a. follicular ca
- b. papillary ca
- c. medullary ca
- d. anaplastic ca

Ans. a

- 148. A man aged 60 yrs has h/o IHD and atherosclerosis. He presents with abdominal pain and maroon stools:
- a. acute intestinal obstruction
- b. acute mesenteric ischemia
- c. peritonitis
- d. appendicitis

Ans. b

- 149. A 45 year old woman presents with hard and mobile lump is breast. Most confirmatory investigation is
- a. FNAC
- b. USG
- c. Mammography
- d. Excision biopsy

Ans. d

- 150. A neonate suspected to have congenital syphilis, diagnostic test to be done is
- a. FTA ABS IgM
- b. FTA-ABS IgG
- c. TPI

d.

Ans. a

Return to home: aippg.com

contribute material/questions/suggetsions at contribute@aippg.com

AIPPG

PLAB Home Part 1 Part 2 Books Order Now

PLAB PART ONE BOOKS:

We have compiled this list from the experiences of many people who passed PLAB & got a good score. This includes members of TEAM AIPPG.

Page 1 Page 2 [Plab 2 Books] [Reference books(plab)]

[SHOP SECURELY AT AMAZON.Com]

The Essentials: The following books are highly recommended for PLAB examination. The AIPPG PLAB BOOK LIST

1) Oxford Handbook of Clinical Medicine: This book, as has been said by other reviews is

the Bible for Clinical Medicine. It also articulates very well with the other books, it works very well with the book on A&E Medicine. You can never imagine the amount of information a seemingly small book can hold!!

Brush up your knowledge easily with this book before the examination...882 pages (2 August, 2001)



2) Oxford Handbook of Clinical Specialties: This handbook and the "Oxford Handbook of Clinical Medicine" between them cover the span of clinical medicine. This new edition has been redesigned and all sections have been completely updated and revised in collaboration with senior clinical readers and a panel of medical students. This is a recently released edition (2003). (please buy only the 6th ed)



3) PLAB: 1000 Extended Matching Questions: (Una Coles EMQ book) [AIPPG bestseller!]



Tyagi Vidyarthi New £36.99 Best £32.00

London PLAB 2 OSCE Hand Book Hemanth Kaukuntla Best £16.50

Clinical Skills for OSCEs Neel Burton Best £15.00

The Complete PLAB
M. Afzal Mir DCH F...
New £34.19
Best £19.99

Get Though PLAB Una Coales New £20.79 Best £3.14

PLAB, MRCP, USMLE Step 1, 2, 3 Inter... New

Privacy Information

Synopsis This work prepares prospective candidates for the new PLAB test format of Extended Matching Questions (EMQs) which replaced the old exam format in July 2000. It contains 1000 extended matching questions and covers all medical areas in the PLAB test syllabus published by the General Medical Council. 282 pages (1 November, 2000)



Also recommended

4) Oxford Handbook of Accident and Emergency Medicine: This book is extremely useful in clinical life and PLAB part one emergencies section. Also useful **if you** plan to go into exciting field of accident and emergency medicine. (800 pages).(the emergencies are covered to some extent on OHCM.) Also after reading colourful OHCM this B & W book seems a bit dull. The other side: This book has detailed info.

Review: It is difficult to fault this book, if not impossible. It is certain to become the standard text for junior doctors.....and hopefully for medical students. Quite simply it doesn't get any better than this. John Scott, British Journal of General Practice, June 1999



5) Oxford Handbook of Clinical Surgery: For the motivated PLAB student wanting to score more..

The second edition of the "Oxford Handbook of Clinical Surgery" continues in the tradition of providing a succinct overview of the principles, techniques and procedures of surgery. The content has been fully revised to meet the requirements of modern surgical practice. It is written in the concise style of the handbook series, providing an accessible pocket reference for medical students, housemen, junior surgical trainees.950 pages (6 December, 2001)



Click here for more PLAB 1 BOOKS ...

All rights reserved © 2001-3 AIPPG ®.com

PLAB 1

AIPPG

PLAB Home Part 1 Part 2

Books Order Now

Recommended BOOKS for PLAB Examination Part 1

Page 1 Page 2 [Plab 2 Books] [Reference books(plab)]

See All pages of aippg plab exam book list

PLAB part one books. (click to buy securely at amazon)

1)OHCM: Oxford Handbook of Clinical Medicine.

2)OHCS: Oxford Handbook of Clinical Specialities (new 6th ed)

3) Oxford Handbook of accident and emergency Medicine. (optional)

These books are essential for any person appearing for PLAB test. They provide a quick overview of clinical subjects.

Read More About these books and PLAB PAST PAPER ANSWERS

EMQ Books for plab part 1 (Extended matching Questions).

Pastest EMQ books (2 volumes)

Medic Byte EMQ books

Fischer EMQ book

Una Coles EMO book

Read More About these EMO books

Recommended Books for PLAB Part 2 : OSCE

Hutchinson's Clinical Methods Mcleods Clinical Examination:

Pastest Part Two Books

(For Part 2 PLAB exam practice more to examine the patients, take their medical histories and perform common diagnostic and therapeutic procedures in your hospital.)

Please read our disclaimer

contact us at contribute@aippg.com

All Rights Reserved © www.AIPPG.com 2001-3

FREE UK Delivery

▶See details & conditions

Privacy information



PLAB Part 1 EMQ Pocket Book

John Buchanan, And... Best £6.87

PLAB, MRCP, USMLE Step 1, 2, 3 Inter... New

Ace the OSCE

Dr. T. Crook, Vani... Best £39.99

Clinical Skills for OSCEs Neel Burton, A.Has... Best £3.99

PI AR Dinesh Khanna New £15.55 Best £7.46

PLAB Part 1 Dr Sunil K Munshi.... New £28.43 Best £25.50

Privacy Information



PLAB TWO:

PLAB Home Part 1 Part 2

Books Order Now

Success in MRCP PACES Get the right preparation method. Succeed with the correct approach. www.e-paces.com

VT By Assessment Save time, complete your portfolio of evidence for ORE online! www.vtbyassessment.com

Study in the UK in 2011 Apply to study in the UK in 2011 Find Your Course Quickly & Easily StudyLink.com/Study-in-UK

K| >

AdChoices 🗅

Objective Structured Clinical Examination (OSCE) (PLAB PART 2)

Aim:

PLAB part 2

Centre is now only GMC centre london with a capacity of 13000 exams a year!!

The aim of the OSCE is to test your clinical and communication skills. It is designed so that an examiner can observe you putting these skills into practice.

Visit our PLAB forum Enter my Forum

BUY PLAB 2 BOOKS

PLAB EMOS

Overall nature of Exam

When you enter the examination room, you will find a series of booths, known as 'stations'. Each station requires you to undertake a particular task. Some tasks will involve talking to or examining patients, some will involve demonstrating a procedure on an anatomical model. Details of the tasks are explained below under 'Content'.

There will also be two rest stations in the circuit. Sometimes these stations will contain instructions asking you to read or write something about the station you are about to go to or the station you have just left. If there are no instructions, you should remain quietly in the booth until the bell rings signalling the end of that station.

You will be required to perform all tasks. You will be told the number of the station at which you should begin when you enter the examination room. Each task will last five minutes.

Your instructions will be posted outside the station. You should read these instructions carefully to ensure that you follow them exactly. An example might be:

'Mr McKenzie has been referred to you in a rheumatology clinic because he has joint pains. Please take a short history to establish supportive evidence for a differential diagnosis.'

A bell will ring. You may then enter the station. There will be an examiner in each station. However, unlike in the oral examination, you will not be required to have a conversation with the examiner; you should only direct your remarks to him or her if the instructions specifically ask you to do so. You should undertake the task as instructed. A bell will ring after four minutes 30 seconds to warn you that you are nearly out of time. Another bell will ring when the five minutes are up. At this point, you must stop immediately and go and wait outside the next station. If you finish before the end, you must wait inside the station but you should not speak to the examiner or to the patient during this time.

You will wait outside the next station for one minute. During this time you should read the instructions for the task in this station. After one minute a bell will ring. You should then enter the station and undertake the task as instructed.

You should continue in this way until you have completed all the tasks. You will then have finished the OSCE.

Content of the stations

Each station consists of a scenario. An examiner will be present and will observe you at work.

The scenario could be drawn from any medical specialty appropriate to a Senior House Officer (SHO).

Although the tasks you will be instructed to do will involve a number of skills, one skill will predominate.

The skills to be tested are set out below. They will not necessarily be tested in the order given here. Under each skill area you will find some examples. Please note that these are only examples; other topics will be tested.

History taking

Your candidate instructions will set the scene. You will be asked to take a history from an actor pretending to be a patient (a simulated patient). The actor will have been given all the necessary information to be able to answer your questions accurately. You should treat him or her just as you would a real patient.

Examples: abdominal pains, rectal bleeding, amenorrhoea, severe headache, pneumonia

Examination skills

You will be asked to examine a particular part of the body. You may have to examine a simulated or real patient or perform the examination on an anatomical model. Although you should talk to the patient or model as you would to a patient in real life, you should only take a history or give a diagnosis if the instructions require you to do so. You may be asked to explain your actions to the examiner as you go along.

Examples: breast examination, cardiovascular examination, examination of abdomen, hip examination, knee examination

Practical skills/use of equipment

This is to assess some of the practical skills an SHO needs. The stations concerned will normally involve anatomical models rather than patients.

Examples: IV cannulation, cervical smear, suturing, blood pressure

Emergency management

These stations will test whether you know what to do in an emergency situation. You may have to explain what you are doing to the patient or to the examiner. Your instructions will make this clear.

Examples: resuscitation, chest pain, trauma

Communication skills

There will be a communication skills element in most stations. However, in some stations this skill will be the principal skill tested. Areas tested may include interviewing (including appropriate questioning, active listening, explaining clearly, checking understanding) and building rapport (including showing empathy and respect, sensitivity to others' emotions and coping with strong emotions in others).

Examples: instructions for discharge from hospital, explaining treatment, consent for autopsy, ectopic pregnancy explanation

PLAB INFORMATION AND MESSAGE BOARD

ALL RIGHTS RESERVED WORLDWIDE 2001-3 © www.aippg.com

DISCLAIMER

Communication Courses The Ultimate Communications Course Five Day London Based Training ImpactFactory.com

A320,B737, ERJ145,EMB170 JAA / DGCA Type Ratings in Dubai fr14.900Euro incl. Free MCC www.riflightacademy.com

Increase your GPA by 5% Guaranteed or 150% of Money Back! Premium Course for Undergrads www.increasemygpa.com/cour



AdChoices ▷

AIPPG PLAB Examination Information and Guidance (PLAB test)

PLAB Home Part 1 Part 2 Books Order Now

Visit our PLAB forum

Qualifications needed to sit for the PLAB test

BUY PLAB BOOKS

Before appearing for the PLAB test

PLAB EMOS

(updated) 1) A primary medical qualification acceptable for limited registration Allowed qualifications are those listed in the World Directory of Medical Schools published by the World Health Organisation. (All MCI recognized colleges in India are in general acceptable.) For more details contact:

 \triangleright

General Medical Council 178, **Great Portland Street London** W1N 6JE

Tel: 020 7915 3481 Fax: 020 7915 3558

E-mail: firstcontact@gmc-uk.org

Web site: www.gmc-uk.org

2) IELTS International English Language Testing Service (IELTS) test 1 (academic modules) You must obtain the following **minimum scores** in the IELTS test:

Overall: 7.0 Speaking: 7.0 Listening: 6.0

Academic Reading: 6.0 Academic Writing: 6.0.

The British Council runs the IELTS test in many centres worldwide. You can obtain further information on IELTS from the IELTS website: www.ielts.org IELTS help site from AIPPG

PLAB Test.

Part 1

- 1)Part 1 of the PLAB test is in Extended Matching Question (EMQ) format. The emphasis of the test is on clinical management and includes science as applied to clinical problems.
- 2)The test is confined to core knowledge, skills and attitudes relating to conditions commonly seen by SHOs, to the generic management of life-threatening situations, and to rarer, but important problems. It will contain 200 questions, divided into a number of themes. The duration of the test will be three hours.
- 3) For each group of questions there will be a list of options. Candidates are required to select the most appropriate option for each question. One mark is awarded for each correct response, but no marks are deducted for an incorrect answer. Therefore you should attempt all questions. The examination will be answered on a special answer sheet which is marked in UK by computer.

More Details about PLAB Part 1

Part 2

Part 2 Part 2 is a 14-station Objective Structured Clinical Examination (OSCE) and tests your clinical and communication skills. You must pass Part 1 of the test before you can enter Part 2.. This is the clinical exam of PLAB and held only in UK. You have to score at least 10 'C' with no more than 1 'E' to pass. (c= marginal pass, e = severe fail)

More details about PLAB part 2

.

Fees for the plab test:

Part 1 is £145
Part 2 of the test is ~£430 (held only in UK)

Overseas centres for PLAB part 1:

Bulgaria: Sofia Egypt: Cairo

India: Chennai, Kolkata, Mumbai, New Delhi, (new centres are Hyderabad,

Bangalore) Nigeria: Lagos

Pakistan: Islamabad, Karachi

Sri Lanka:Colombo

Success in MRCP PACES

Get the right preparation method. Succeed with the correct approach.

www.e-paces.com

Visa Australia, Apply Now

One Stop for All Australian Visas Apply for A Visa Instantly Online

<u>Australian.Visas.Apply.Online.migrationex...</u>

à, â, £à, à, ‡à, "à, £à, µ à, "à, ²à, £à¹Œ à Ÿà, à, £à¹Œ à¹à, "à, Š à, §à, ‡à¹€à, ‡à, 'aà, .à. "100% Become a Doctor in the US

http://www.aippg.com/plab-uk/plab_information.htm[12/09/2011 18:55:41]

The only US modelled programme in India.

Apply to KMCIC Today.

www.AUAMed.org

✓ AdChoices ▷

Foreign candidates can give plab examination in UK subject on a plab test visa. Plab test is available in UK apart from the above overseas cities. In India PLAB test visa is generally granted the same working day after interview. (You need to show funds in your / parents account). In few countries recently British Embassy have enforced a one month wait for test visa. This visa is valid for 6 months. Renewal costs about 200 pounds (depends!)

Contact GMC for upcoming test dates and venues.

www.aippg.com

©2001-3 ALL RIGHTS RESERVED WORLDWIDE DISCLAIMER

•

AIPPG PLAB Home Part 1 Part 2 Books Order Now

PLAB test details for overseas doctors

Professional and Linguistic assessment exam (PLAB)

More Details about PLAB part 1 examination

Skills of PLAB part 1 test.

Four groups of skills will be tested in approximately equal proportions:

Visit our PLAB forum
Enter my
Forum

BUY PLAB BOOKS

PLAB EMOS

- a. Diagnosis: Given the important facts about a patient (such as age, sex, nature of presenting symptoms, duration of symptoms) you are asked to select the most likely diagnosis from a range of possibilities.
- b. Investigations: This may refer to the selection or the interpretation of diagnostic tests. Given the important facts about a patient, you will be asked to select the investigation which is most likely to provide the key to the diagnosis. Alternatively, you may be given the findings of investigations and asked to relate these to a patient's condition or to choose the most appropriate next course of action.

MRCOG & DRCOG Courses

MCQ, EMQ, SAQ and OSCE courses Exam oriented - in Birmingham www.acecourses.co.uk **IMS Health Thailand**

Download Asia's premier healthcare market intelligence data www.imshealth.com

AdChoices

- c. Management: Given the important facts about a patient's condition, you will be asked to choose from a range of possibilities the most suitable course of treatment. In the case of medical treatments you will be asked to choose the correct drug therapy and will be expected to know about side effects.
- d. Others: These may include:
- i. Explanation of disease process: The natural history of disease will be tested with reference to basic physiology and pathology.
- ii. Legal/ethical: You are expected to know the major legal and ethical principles set out in the GMC publication Duties of a Doctor.
- iii. Practice of evidence based medicine: Questions on diagnosis, investigations and management may draw upon recent evidence published in peer-reviewed journals. In addition, there may be questions on the principles and practice of evidence-based medicine.
- iv. Understanding of epidemiology: You may be tested on the principles of epidemiology, and on the prevalence of important diseases in the UK.
- v. Health promotion: The prevention of disease through health promotion and knowledge of risk factors.
- vi. Awareness of multicultural society: You may be tested on your appreciation of the impact on the practice of medicine of the health beliefs and cultural values of the major cultural groups represented in the UK population.
- vii. Application of scientific understanding to medicine

Content of part 1 of PLAB exam (new format since 2004 september)

BUY EMO BOOKS FOR PLAB PART ONE

The content to be tested is, for the most part, defined in terms of patient presentations. Where appropriate, the presentation may be either acute or chronic. Questions in Part 1 will begin with a title which specifies both the skill and the content, for example, The management of varicose veins.

You will be expected to know about conditions that are common or important in the United Kingdom for all of the systems outlined below. Examples of the cases that may be asked about are given under each heading and may appear under more than one heading.

These examples are for illustration and the list is not exhaustive. Other similar conditions might appear in the examination.

a. Accident and emergency medicine (to include trauma and burns)

Examples: Abdominal injuries, abdominal pain, back pain, bites and stings, breathlessness/wheeze, bruising and purpura, burns, chest pain, collapse, coma, convulsions, diabetes, epilepsy, eye problems, fractures, dislocations, head injury, loss of consciousness, non-accidental injury, sprains and strains, testicular pain.

b. Blood (to include coagulation defects)

Examples: Anemia's, bruising and purpura.

c. Cardiovascular system (to include heart and blood vessels and blood pressure)

Examples: Aortic aneurysm, chest pain, deep vein thrombosis (DVT), diagnosis and management of hypertension, heart failure, ischaemic limbs, myocardial infarction, myocardial ischaemic, stroke, varicose veins.

d. Dermatology, allergy, immunology and infectious diseases

Examples: Allergy, fever and rashes, influenza/pneumonia, meningitis, skin cancers.

e. ENT and eyes

Examples: Earache, hearing problems, hoarseness, difficulty in swallowing, glaucoma, 'red eyes', sudden visual loss.

f. Female reproductive system (to include obstetrics, gynecology and breast)

Examples: Abortion/sterilization, breast lump, contraception, infertility, menstrual disorders, menopausal symptoms, normal pregnancy, postnatal problems, pregnancy complications, vaginal disorders.

g. Gastrointestinal tract, liver and biliary system, and nutrition

Examples: Abdominal pain, constipation, diarrhea, difficulty in swallowing, digestive disorders, gastrointestinal bleeding, jaundice, rectal bleeding/pain, vomiting, weight problems.

h. Metabolism, endocrinology and diabetes

Examples: Diabetes mellitus, thyroid disorders, weight problems.

i. Nervous system (both medical and surgical)

Examples: Coma, convulsions, dementia, epilepsy, eye problems, headache, loss of consciousness, vertigo.

j. Orthopedics and rheumatology

Examples: Back pain, fractures, dislocations, joint pain/swelling, sprains and strains.

k. Psychiatry (to include substance abuse)

Examples: Alcohol abuse, anxiety, assessing suicidal risk, dementia, depression, drug abuse, overdoses and self harm, panic attacks, postnatal problems.

1. Renal System (to include urinary tract and genitourinary medicine)

Examples: Haematuria, renal and ureteric calculi, renal failure, sexual health, testicular pain, urinary infections.

m. Respiratory system

Examples: Asthma, breathlessness/wheeze, cough, hemoptysis, hoarseness, influenza/pneumonia.

n. Disorders of childhood (to include non-accidental injury and child sexual abuse; fetal medicine; growth and development) Examples: Abdominal pain, asthma, child development, childhood illnesses, earache, epilepsy, eye problems, fever and rashes, joint pain/swelling, loss of consciousness, meningitis, non-accidental injury, testicular pain, urinary disorders.

o. Disorders of the elderly (to include palliative care)

Examples: Breathlessness, chest pain, constipation, dementia, depression, diabetes, diarrhoea, digestive disorders, headache, hearing problems influenza/pneumonia, jaundice, joint pain/swelling, loss of consciousness, pain relief, terminal care, trauma, urinary disorders, vaginal disorders, varicose veins, vertigo, vomiting.

p. Peri-operative management

Examples: Pain relief, shock,

How to approach the extended matching question examination (part 1 plab-EMQ)

The examination paper will contain 200 questions in the extended matching and SBA (single best answer) format., divided into a number of themes.

Each theme has a heading which tells you what the questions are about, in terms both of the clinical problem area (e.g. chronic joint pain) and the skill required (e.g. diagnosis).

Within each theme there are several numbered items, usually between four and six. These are the questions the problems you have to solve. There are examples below.

Begin by reading carefully the instruction which precedes the numbered items. The instruction is very similar throughout the paper and typically reads 'For each scenario below, choose the SINGLE most discriminating investigation from the above list of options. Each option may be used once, more than once or not at all.'

Consider each of the numbered items and decide what you think the answer is. You should then look for that answer in the list of options

(each of which is identified by a letter of the alphabet). If you cannot find the answer you have thought of, you should look for the option which, in your opinion, is the best answer to the problem posed.

For each numbered item, you must choose ONE, and only one, of the options. You may feel that there are several possible answers to an item, but you must choose the one most likely from the option list. If you enter more than one answer on the answer sheet you will gain no mark for the question even though you may have given the right answer along with one or more wrong ones.

In each theme there are more options than items, so not all the options will be used as answers. This is why the instruction says that some options may not be used at all.

A given option may provide the answer to more than one item. For example, there might be two items which contain descriptions of patients, and the most likely diagnosis could be the same in both instances. In this case the option would be used more than once. You will be awarded one mark for each item answered correctly.

SBA section

From september 2004, SBA s will make 30 % of the paper. An SBA or single best answer or MCQ (multiple choice answer)

or BOF (best of five) is one and the same thing. In such questions you have to choose one single most appropriate answer

to the given question. AIPPG forums are well known for carrying the latest papers / SBA;s discussions.

Your IMG Friendly List We tell you where to apply. Custom IMG Lists. Free IMG friendly lists. www.MatchAResident.com
Success in MRCP PACES Get the right preparation method. Succeed with the correct approach. www.e-paces.com

VT By Assessment Save time, complete your portfolio of evidence for ORE online! www.vtbyassessment.com



AdChoices D

These days some questions are picture questions: common ECGs, X Rays and skin problems are commonly asked in such questions.

Marks are not deducted for incorrect answers nor for failure to answer. The total score on the paper is the number of correct answers given. You should, therefore, attempt all items in part one of PLAB examination.

(for PLAB information: Refer GMC, this information is of helpful nature only)

©www.aippg.com 2002-3. (Information --GMC PLAB SECTION)

Read our Disclaimer and terms of use

AIPPG PLAB Home Part 1 Part 2 Books Order Now

Useful Links for Overseas Doctors sitting for PLAB test / examination.

Ask a Doctor Online Now 16 Doctors Are Online! Medical Answers Today: 213. Health.JustAnswer.com

Translational Medicine University College London MSc/MRes bursaries available ucl.ac.uk/medicine/teaching/pg

Success in MRCP PACES Get the right preparation method. Succeed with the correct approach. www.e-paces.com

C >

AdChoices ▷

GMC: UK

General Medical Council Regents Place,

350 Euston Road London

NW1 3JN

E-mail: firstcontact@gmc-uk.org

Web site: www.gmc-uk.org
PLAB Test & Registration
registrationhelp@gmc-uk.org

Tel:7915 3630 7915 3532

Next available <u>Dates and Locations for PLAB</u>

If you intend to sit for plab in any of the

overseas centres at

Visit our PLAB forum

BUY PLAB BOOKS

PLAB EMOS FREE

Search Google or AIPPG.net (our forums) for

plab or other information

Google

Web aippg.net;aippg.com

Bulgaria: Sofia Egypt: Cairo

India: Chennai, Kolkata, Mumbai, New Delhi, (Hyderabad, Bangalore recent additions in 2004)

Nigeria: Lagos

Pakistan: Islamabad, Karachi

Sri Lanka:Colombo

Contact the local british council office: BRITISH COUNCIL (search for local site)

The closing date for receipt of application forms tests overseas is six weeks before the test. If you wish to enquire about availability for test dates please <a href="mailto:emailto

Part two of PLAB test is held only at GMC centre, London United Kingdom.

Apply at least 4 months before the test date to secure a seat. Plab two examination is usually held once a month.

Other bodies for PLAB candidates:

National Advice Center for overseas doctors (at the British Council): 0161 957 7218 (NACPME)

Specialist Training Authority (STA): 0171 495 1928

Conference of Postgraduate Medical Deans (COPMeD): 0171 404 2931 (speak to the business manager to find out the name of your local postgraduate dean if in UK)

For MRCP exam information

MRCP website

Useful Addresses for PLAB candidates.

National Advice Center for Postgraduate Medical Education, Central Information Service, The British Council, Bridgewater House, 58 Whitworth Street, Manchester M1 6BB

Immigration Department, Home Office, Lunar House, Wellesley Road, Croydon, Surrey CR9 2BY

Ads by Google

IELTS General Exam

PLAB MCQS

ESL 154 Exam

The Royal College of Physicians of London

11 St Andrews Place, Regents Park, London NW1 4LE

The Royal College of Surgeons of England

35-43 Lincoln's Inn Fields, London WC2A 3PN

The Royal College of Surgeons of Edinburgh

Nicolson Street, Edinburgh EH8 9DW

The Royal College of Physicians of Edinburgh

9 Queen Street, Edinburgh EH2 1JQ

The Royal College of Physicians and Surgeons of Glasgow

234-242 St Vincent Street, Glasgow G2 5RJ

The Royal College of Obstetricians and Gynaecologists

27 Sussex Place, Regents Park, London NW1 4RG

The Royal College of Psychiatrists

17 Belgrave Square, London SW1X 8PG

The Royal College of Ophthalmologists

17 Cornwall Terrace, London NW1 4QW

The Royal College of Anaesthetists

48/49 Russell Square, London WC1B 4JP

The Royal College of Pathologists

2 Carlton House Terrace, London SW1Y 5AF

The Royal College of Radiologists

38 Portland Place, London W1N 3DG

Faculty of Public Health Medicine of the Royal College of Physicians of the United Kingdom, 4 St Andrew's Place, London NW1 4LB

Commonwealth Scholarship Commission in the United Kingdom, John Foster House, 36 Gordon Square, London WC1H OPF

The Royal College of Paediatrics and Child Health

50 Hallam Street, London W1N 6DE

The Royal Collage of General Practitioners

The Royal College of Nursing

The Royal College of Surgeons in Ireland

USEFUL LINKS FOR SEARCHING MEDICAL JOBS IN UK

British Medical Journal [Most jobs come here in careers section, every friday]

MSN PLAB EXAM group

The Lancet Interactive

Heath Recruitment

Direct Medical Appointments

Jobs in Medicine

BioMedNet

Doctor Job - GTI Careerscape

PersonnelNet Health

Doctor4UK

USEFUL LINKS FOR ACCOMODATION

British Tourist Authority Web Site ****

YMCA

Royal College of Surgeons of England

LCOS (London Conference on Overseas Students).

Gainsborough Studios London Accommodation

Zebra Housing Association

Happy Homes

Westbound Educational Services

HOST

USEFUL ORGANIZATIONS

General Medical Council

General Dental Council

British Medical Association

British Dental Association

Royal Society of Medicine

Medical Protection Society

The Medical Defence Union Ltd

Medical Research Council

Medical Women's Federation

Liverpool School of tropical Medicine

USMLE Residency informatiom

For all other details contact:

Registration Directorate PLAB EXAM section

General Medical Council

178 Great Portland Street

London

W1N 6JE

Tel: 0171 580 7642 Fax: 0171 915 3595

PLAB section © <u>AIPPG.com</u> 2001-5 All rights Reserved world wide. To add your site, email aippg at the rate aippg.com

AIPPG

PREVIOUS PLAB EMQS/ STATIONS PAPERS

PLAB Home Part 1 Part 2 Books Order Now

Ads by Google

PLAB MCQS

MCQ MRCP

IELTS General Exam

Below are various plab EMQs asked in past plab exams. Save these PDF files to your computer. (**NEW PLAB JULY 2004 EMQs see below**)

PART 1 DOWNLOADS (old versions)

- 1) PLAB September 2002 Exam paper: 2002 september_plab_emqs.pdf 39 Kb
- 2) July 2002 Exam paper: 2002_july_plab_emq.pdf 301 Kb
- 3) May 2002 Exam paper: 2002 may plab emq.pdf 45 Kb
- 4) May 2003 Emq Questions (beta version) 2003 MAY EMQ (pdf file) 94.6 Kb
- 5) JULY 2003 EMQs JULY 2003 Questions Part 1 131 Kb
- 6) NOV 2003 EMQs: November 2003 Emq (pdf 108 Kb)
- 7) JAN EMQS (January 2004) Exam 90 KB Version 1.0 (pdf)

Solved EMQS (with answers) NEW! All Answered, new format

May 2004 with answers - May 2004 part 1 NEW!

PLAB JULY 2004 with answers Emq: PLAB 13th July 2004 Part 1 EMQS

- 1) April EMQS (April 2001) Exam 110 KB
- 2) January EMQS (January 2002) Exam 64 KB
- 3) January EMQS (January 2003) Exam 58 KB
- 4) January EMQS (January 2004) Exam 51 KB
- 5) July EMQS (July 2001) Exam 138 KB
- 6) July EMQS (July 2002) Exam 55 KB
- 7) July EMQS (July 2003) Exam 99 KB
- 8) March EMOS (March 2002) Exam 75 KB
- 9) March EMQS (March 2003) Exam 58 KB
- 10) March EMOS (March 2004) Exam 94 KB
- 11) May EMQS (May 2001) Exam 61 KB

AdChoices ▷ <

Success in MRCP PACES

Get the right preparation method. Succeed with the correct approach.

www.e-paces.com

Study in the UK in 2011

Apply to study in the UK in 2011 Find Your Course Quickly & Easily StudyLink.com/Study-...

A320,B737, ERJ145,EMB170

JAA / DGCA Type Ratings in Dubai fr14.900Euro incl. Free MCC

www.rjflightacademy.c...

MRCPsych preparation

Online MCQs for the MRCPsych exams Practice previous exam questions

www.mrcpsychmentor...

- 12) May EMQS (May 2002) Exam 63 KB
- 13) May EMQS (May 2003) Exam 24 KB
- 14) November EMQS (Nov. 2001) Exam 147 KB
- 15) November EMQS (Nov. 2002) Exam 53 KB
- 16) November EMQS (Nov. 2003) Exam 75 KB
- 17) September EMQS (Sep. 2001) Exam 45 KB
- 18) September EMQS (Sep. 2003) Exam 52 KB

Mock emqs exam for plab 1 (send in contributions at -contribute@aippg.com) pdf format

- 1) Mock exam part 1
- 2) Mock exam part 2
- 3) Practise themes

PLAB 2 DOWNLOADS (.pdf format) [PART TWO 2] Visit our PLAB section for more details and plab books

PLAB PART TWO	EXAMINATION SKILLS
PLAB PART TWO	HISTORY TAKING
PLAB 2	COUNSELLING
PLAB 2	MISC MATERIAL
PLAB OSCE STATIONS Complete upto Feb 2003. Beta version, unformatted	PLAB OSCE STATIONS 17 pages.(More new osce stations at www.aippg.net forums.)
Detailed candidate feedback (from forums at www.aippg.net) of PLAB OSCE till july 24th 2003 unformatted - language unchanged.	PLAB 2 Stations list (OSCE) till July 24th (pdf - 52 pages)
PLAB part 2 Stations list	Alphabetical list of PLAB 2 Stations (past osce) NEW!

Go to AIPPG PLAB EXAM HOME PAGE IELTS NEW!



BUY PLAB BOOKS

PLAB section ©Aippg.com 2001-5 All Rights reserved world wide Read our disclaimer/terms of use MRCP SECTION COMING SOON AIPPG

AIPPG® PLAB Exam / Test Preparation and Guidance

PLAB Home Part 1 Part 2 Books Order Now

We have changed to new and better forums at www.aippg.net. (FREE) Registeration at new forums is optional but it gives you the ability to send private messages to other members. You can also join the plab group while registering.

From now on please post messages at new forum only.

PLAB boards: (open in new window)

Part one forum (part one examination EMQ S themes)

Part 2 forum (osce stations and living in uk)

Free Past plab pdf files emgs/ OSCE downloads

©2001-3 All Rights reserved worldwide www.aippg.com

Your use of AIPPG® network is subject to terms and conditions.

AIPPG Karnataka PG Entrance examination paper 2001

read our disclaimer before continuing

- 1. All the following are characteristic of "Right Ventricular Infarction" Except -
- 1. Jugular Venous Distension
- 2. Basal Crepitations of lung
- 3. Tender palpable liver
- 4. Volume expansion is the treatment

Ans (2)

aippg.com's karnataka paper 2001

- 2. Aortic dissection occurs with everything except
- 1. Systemic Hypertension
- 2. Cystic Medical Necrosis
- 3. Syphilitic Aortitis
- 4. Aortic Atherosclerosis

Ans (3)

- 3. Functional residual capacity is the volume of gas in lungs at the end of -
- 1. Normal inspiration
- 2. Normal expiration
- 3. Forced inspiration
- 4. Forced expiration

Ans (2)

- 4. Pro Inflammatory Cytokines include all of the following except -
- 1. Inter leukin. 1.
- 2. Inter leukin 2
- 3. Inter leukin 6
- 4. TNF Alpha

Ans (2)

- 5. Anti Fibrallarin antibodies are met with-
- 1. Rheumatoid Arthritis
- 2. Systemic Lupus Erythematosis
- 3. Mixed Connective Tissue Disease
- 4. Systemic Sclerosis

Ans (4)

- 6. "Pathergy" Test is specific for -
- 1. Caplan's Syndrome
- 2. Sjogren's Syndrome
- 3. Behcet's Syndrome
- 4. Felty's Syndrome

Ans (3)

- 7. All are true regarding Sarcoidosis except -
- 1. Dry cough
- 2. Exertional Dyspnoea
- 3. Wheezing
- 4. Hemoptysis

- 8. "Onychodystrophy" is found in -
- 1. Rheumatic Arthritis
- 2. Rheumatoid Arthritis
- 3. Psoriatic Arthritis
- 4. Reiter's Arthritis

Ans (3)

- 9. Lithium clearance is decreased by -
- 1. Hyper Kalemia
- 2. Hypo Kalemia
- 3. Hyper Natremia
- 4. Hypo Natremia

Ans (4)

- 10.All the following drugs tend to produce "Myotonia" except-
- 1. Chloroquine
- 2. Clofibrate
- 3. Cyclosporine
- 4. Propranolol

Ans (1)

karnataka paper 2001 by aippg.com

- 11. The Morphology of RBC in disseminated intravascular coagulation is-
- 1. Microcyte
- 2. Macrocyte
- 3. Schistocyte
- 4. Eliptocyte

Ans (3)

- 12. Factor XIII deficiency is identified by -
- 1. Para coagulation test
- 2. Urea solubility test
- 3. Euglobulin Lysis test
- 4. Russell's Viper Venom test

Ans (2)

- 13. Acute Renal failure can commonly be produced by all except
- 1. Cobra bite
- 2. Copper sulfate poisoning
- 3. Antepartum hemorrhage
- 4. Puerperal sepsis

Ans (1)

- 14. All the following can produce febrile jaundice except -
- 1. Leptospirosis
- 2. Malaria
- 3. Enteric fever
- 4. Viral Hepatitis A

Ans (3)

- 15. Drug Therapy of Paget's Disease (Osteitis Deformans) include-
- 1. Alendronate
- 2. Etidronate
- 3. Calcitonin
- 4. Plicamycin

- 16. HIV associated nephropathy is characterized by all of the following except -
- 1. Membranoprolifertive GN
- 2. More common in Blacks
- 3. Severe Neprotic Syndrome
- 4. Rapid progression to end stage renal disease

Ans (1)

- 17. All of the following are rue regarding Gastrinomas except -
- 1. About 2/3 are malignant
- 2. Most common in the head of pancreas
- 3. A component of MEN-1
- 4. Most of gastrin secreted is of G 17 type

Ans (2)

- 18. "Thumb Printing" In Barium study of small intestine is a feature of -
- 1. Acute intestinal pseudo obstruction
- 2. Intermittent secondary pseudo obstruct
- 3. Acute Mesenteric ischemia
- 4. Sub acute ischemic colitis

Ans (3)

- 19. Choose the false statement regarding hepatitis G virus-
- 1. Also called GB virus
- 2. Blood borne RNA virus
- 3. Mostly infected with C virus
- 4. Responds to Lamivudine

Ans (4)

- 20. Progressive multifocal leucoencephalopathy (PML) is characterized by all of the below except-
- 1. Caused by JC virus
- 2. Late manifestation of AIDS
- 3. Cognitive impairment common
- 4. Brainstem can be involved

Ans (3)

- 21. All the following statement are true of ATYPICAL, MYCOBACTERIAL INFECTION except -
- 1. Though uncommon there has been a recent increase
- 2. More common in immuno compromised host
- 3. In-vitro resistance to ATT is not known
- 4. Dissemination is a problem in AIDS

Ans (3)

- 22. All the following are true regarding STREPTOKINASE therapy except -
- 1. May cause hypo tension
- 2. Allergic manifestations are not known
- 3. Cannot be refused again
- 4. It is cheaper than Urokinase

Ans (2)

- 23. Albendazole is effective against infection with all of the following except-
- 1. Ascariasis
- 2. Neurocysticercosis
- 3. Echinococcus granulosus
- 4. Schistosomiasis

- karnataka pg entrance solved questions with answers 2001 24. All of th following drugs are used in the management of obesity except-1. Metformin 2. Sibutramine 3. Fenfluramine 4. Cyproheptidine Ans (4)
 - 25. Regarding INTRINSIC ASTHMA which one of the following statement is TRUE -
 - 1. Commonly begins in childhood
 - 2. IgE mediated
 - 3. Family history is positive
 - 4. Can be identified by skin

Ans (3)

- 26. Wingerger sign is present in -
- 1. Rickets
- 2. Scurvy
- 3. Secondary Syphilis
- 4. Tuberculosis

Ans (2)

- 27. Best method to diagnose Bronchiectasis is -
- 1. X ray
- 2. Bronchography
- 3. M.R.I.
- 4. HRCT

Ans (4)

- 28.In the diagnosis of phaeochromocytoma one of the following radionuclide scan is useful -
- 1. MIBG Scan
- 2. MIDA Scan
- 3. DTPA Scan
- 4. DMSA Scan

Ans (1)

- 29. The most common brain tumour to undergo calcification is -
- 1. Cerebellar astrocytoma
- 2. Ependymoma
- 3. Meningioma
- 4. Oligodendroglioma

Ans (4)

- 30.'H' shaped vertebra seen in -
- 1. phenylketonuria
- 2. Sickle cell anemia
- 3. Hemangioma
- 4. Osteoporosis

Ans (2)

- 31. Metabolic Acidosis with increased anion gap is seen in -
- 1. Keto acidosis
- 2. Renal Tubular acidosis
- 3. Intestinal Fistula
- 4. Ureterocolic

Ans (4)

32. Hyper catabolic state is marked by increase in metabolic rate and protein catabolism of more than -

1. 25% 2.50% 3.75% 4. 100% Ans (1) 33. Maximum Increase in resting metabolic rate is seen in -1. Selective surgery 2. Multiple fractures 3. Peritonfractures 4. Burns Ans (4) 34. Most common metabolic complication following total parenteral nutrition is -1. Hepatic Dysfunction 2. Metabolic Acidosis 3. Hypophosphatemia 4. Essential Fatty Acid Deficiency Ans (3) 35. Gas Gangrene is caused by -1. Clostridium tetani 2. Clostridium perfringens 3. Clostridium difficile 4. Peptostreptococci Ans. b 36. Marjolin's ulcer is characterized all except-1. Development in a scar 2. Slow Growth 3. Painless nature 4. Spreads to Lymph nodes Ans (4) 37. Commonest type of Basal cell carcinoma is -1. Ulcerated 2. Cystic 3. Morphoeic 4. Pigmented Ans (1) 38. Worst prognosis in Melanoma is seen in the subtype-1. Superficial spreading 2. Nodular Melanoma 3. Lentigo Maligna Melanoma 4. Amelanotic Melanoma Ans (4) 39. Ankle Brachial pressure index value suggestive of critical ischemia is -1.1 2.0.9 3. 0.5 4.0.3 Ans (3) 40. Fat Embolism is diagnosed by -

1. Fluffy Exudates in Retina

- 2. Fat Droplets in Sputum
- 3. Fat droplets in Urine
- 4. All of the above

Ans (4)

- 41. Factors that predispose to muscle rupture in sportsmen include all of the following except -
- 1. Inadequate warm up.
- 2. Fatigue
- 3. Muscle spanning two joints
- 4. Muscle bulk

Ans (4)

- 42. Chronic paronychia is caused by -
- 1. Mycobacterium tuberculosis
- 2. Improper treatment of acute paronychia
- 3. Fungal infection
- 4. Repeated Trauma

Ans (3)

- 43. Kanavel's sign is seen in -
- 1. Flexor tendon sheath infection
- 2. Pulp space infection
- 3. Mid palmar space infection
- 4. Web space infection

Ans (1)

- 44. Causalgia in a limb can be sequel to -
- 1. Arterial spasm
- 2. Venous insufficiency
- 3. Nerve injury
- 4. All of the above

Ans (3)

a i p p g .com

- 45. Froment's sign is seen in -
- 1. Axillary nerve injury
- 2. Ulnar nerve injury
- 3. Redial nerve injury
- 4. Median nerve injury

Ans (3)

- 46. The following are all true of cleft lip except
- 1. It can be diagnosed in Utero
- 2. Most cleft lip babies do not feed well
- 3. Most of them are associated with cleft palate
- 4. Surgery is usually performed before 6 months of age

Ans (2)

- 47. The following are all features of neuroblastoma except -
- 1. It is the commonest childhood solid tumour
- 2. Metastases occur early.
- 3. It can cause diarrhoea
- 4. Older children have a better prognosis

- 48. " Lucid Interval" is associated with -
- 1. Extradural hematoma

- 2. Acute subdural hematoma
- 3. Chronic subdural hematoma
- 4. Subarachnoid hemorrhage

Ans (1)

- 49. The commonest type of lung cancer is -
- 1. Adenocarcinoma
- 2. Squamous cell carcinoma
- 3. Small cell carcinoma
- 4. Alveolar cell carcinoma

Ans (2)

- 50. The tumour more commonly found in the posterior mediastinum is-
- 1. Lymphoma
- 2. Thymoma
- 3. Germ cell tumour
- 4. Neurofibroma

Ans (4)

- 51. The antibiotic of choice in acute epiglottitis culture sensitivity report is -
- 1. Erythromycin
- 2. Rolitetracycline
- 3. Doxycycline
- 4. Ampicillin

Ans (4)

- 52. The quality of voice in a patient with gross adenoid hypertrophy is described as -
- 1. Hoarse
- 2. Rhinolalia Clausa
- 3. Rhinolalia Aperta
- 4. 'Hot Potato' Voice

Ans (2)

- 53. Treatment of choice in Nasopharyngeal Carcinoma is -
- 1. Radiotherapy
- 2. Surgical Excision followed by Radiotherapy
- 3. Laser Ablation
- 4. Anterior Skull Base Surgery

Ans (1)

- 54. Reinke's Oedema is -
- 1. Oedema of the Uvula
- 2. Oedema of the vocal cord
- 3. Oedema of the Ventricular band
- 4. Cyst of the Ventricle of the Larynx

Ans (2)

- 55. In a classical case of Meniere's disease which one of the following statements is true -
- 1. Carhart's Notch is a characteristic feature
- 2. Schwartz's sign is usually present in the Tympanic Membrane
- 3. Low frequency sensory neural deafness is often seen in pure tone audiogram
- 4. Decompression of Fallopian Canal is the treatment of choice.

Ans (3)

- 56. The pH of Vagina in reproductive age group is about-
- 1. Less than 4
- 2. 4-5

3.6-7 4. more than 7 Ans (2) 57. The following structures develop from the Mullerian Duct. except -1. Uterus 2. Vagina 3. Fallopian Tubes 4. Vulva Ans (4) 58. Strawberry Vaginitis is seen in infection with -1. Gonococcus 2. Trichomonal vaginalis 3. Hemophilus vaginalis 4. Candida ablicans Ans (4) 59. Genital Tuberculosis most commonly affects -1. Tubes 2. Ovaries 3. Cervix 4. Vulva Ans (1) 60. Which of the following is a first generation intrauterine device -1. Copper T 2. Lippes Loop 3. Multiload 4. Progestasert Ans (2) 61. The karyotype in Turner's syndrome is -1.46 Xx 2. 46 Xy 3.45 XO 4.47 XXY Ans (3) 62. One of the sites where ectopic pregnancy does not occur -1. Fallopian tube 2. Pouch of Doughlas 3. Abdominal cavity 4. Ovary Ans (2) 63. The incidence of sarcomatous -1. Less than 1% 2.5% 3. 2-3% 4. more than 5% Ans (1) 64. Feminizing Tumour of Ovary is -1. Brenner Tumour 2. Branulosa Cell Tumour

3. Arrhenoblastoma

arnataka pg entrance solved questions with answers 2001
4. Dysgerminoma Ans (2)
65. The drug of choice for Bacterial Vaginosis is - 1. Doxycycline 2. Metronidazole 3. Penicillin 4. Fluconazole Ans (2)
66. The confirmatory test for diagnosis of Carcinoma Cervix is - 1. Pap smear 2. ultra sound 3. Schillers Iodine Test 4. Biopsy Ans (4)
67. Common cause of death in Carcinoma cervix is - 1. Anemia 2. Cachexia 3. Hemorrhage 4. Uremia Ans (4)
68. The best contraceptive for a newly married couple is - 1. Intrauteine Device 2. Oral pill 3. Calendar Method

- 3. Calendar Method
- 4. Condom

Ans (2)

- 69. The most suitable contraceptive for a lactating mother with one child is -
- 1. Laparoscopic sterilization
- 2. Oral pill
- 3. Condom
- 4. Intrauterine Device

Ans (4)

- 70. Absolute evidence of ovulation is -
- 1. Cervical Mucorrhoea
- 2. Basal Body Temperature rise
- 3. Ovulation Abdominal Plan
- 4. None of the above

Ans (4)

- 71. The appropriate choice for treatment of Nulliparous Prolapse is -
- 1. Sling operation
- 2. Manchester Repair
- 3. Ward Mayo's Operation
- 4. Pessary Treatment

Ans (1)

- 72. Reteroverted fixed Uterus can be caused due to the following except-
- 1. Endomatriosis
- 2. Pelvic inflammatory Disease
- 3. Malignancy
- 4. Uterine Prolapse

Ans (4)

- 73. Which of the following risk factors is associated with Carcinoma of Endometrium -
- 1. Multiparity
- 2. Early Marriage
- 3. Nulliparity
- 4. Oral Pill use

Ans (3)

- 74. Hormone Replacement Therapy is associated with increased risk of -
- 1. Carcinoma Ovary
- 2. Carcinoma Breast
- 3. Carcinoma Cervix
- 4. Carcinoma Vulva

Ans (2)

- 75. The common complication of Fibroid Uterus in Pregnancy is -
- 1. Rupture
- 2. Torsion
- 3. Hemorrhage
- 4. Red Degeneration

Ans (4)

- 76. Which of the following cell types is commonest in Islets of Langehans of Pancreas -
- 1. Beta Cells
- 2. Alpha Cells
- 3. Delta Cells
- 4. F Cells

Ans (1)

- 77. All of the following HLA types have common association with Diabetes except -
- 1. HLA B8
- 2. HLA B15
- 3. HLA DR3
- 4. HLA DP

Ans (4)

- 78. Which of the following is the commonest cause of death in Diabetes -
- 1. Renal failure
- 2. Myocardial infarction
- 3. Cerebrovascular accidents
- 4. Infections

Ans (2)

- 79. Neuropathy and cataract in diabetic patients are believed to result from accumulation of -
- 1. Glucose
- 2. Fructose
- 3. Glycosylated hemoglobin
- 4. Sorbitol

- 80. Which of the following polyposis syndromes in intestine is most common
- 1. Gardner's Syndrome
- 2. Turcot's Syndrome
- 3. Familial Polyposis coli
- 3. Familial Polyposis coli
- 4. Peutz Jeghers Syndrome

Ans (3)

- 81. Auer rods is a morphological feature of -
- 1. Myeloblastic Leukemia
- 2. Lymphoblastic Leukemia
- 3. Monocytic Leukemia
- 4. Myelomonocytic Leukemia

Ans (1)

- 82. The exact part of the antigen that reacts with the immune system is called as -
- 1. Clone
- 2. Epitaph
- 3. Idiotype
- 4. Effector

Ans (2)

- 83. Which of the following cells is known as large granular lymphocyte (LGL) -
- 1. Plasma cells
- 2. NK cells
- 3. T cells
- 4. Autograft

Ans (2)

- 84. Transplantation of the host's -
- 1. Isograft
- 2. Allograft
- 3. Xenograft
- 4. Autograft

Ans (4)

- 85. All of the following diseases are transmitted in autosomal recessive pattern except -
- 1. Hurler's Syndrome
- 2. Hunter's Syndrome
- 3. Alkaptonuria
- 4. Gaucher's disease

Ans (2)

- 86. Which of the following is a flocculation test -
- 1. Widal test
- 2. Weil Felix test
- 3. VDRL
- 4. Paul-Bunnel test

Ans (3)

- 87. Malarial parasites are easily detected if blood films are taken and examined -
- 1. When the patient is febrile
- 2. When the patient is having chills
- 3. One hour after the height of the paroxysm
- 4. When the patient is afebrile

Ans (3)

- 88. The larval form of Taenia is referred to as -
- 1. Cysticercoid
- 2. Cysticercus
- 3. Coenurus
- 4. Echinococcus

- 89. All enveloped helical RNA viruses belong to one large group, which includes all the following except -
- 1. Influenza
- 2. Para influenza
- 3. Mumps
- 4. Herpes
- Ans (4)
- 90. The most definitive distinguishing feature of Infectious Monoucleosis from Infectious Hepatitis is -
- 1 Fever
- 2. Jaundice
- 3. Heterophile antibodies
- 4. Splenomegaly
- Ans (3)
- 91. Hemophilus ducrei is the causative agent of -
- 1. hard Chancre
- 2. Urethritis
- 3. Soft Sore
- 4. Granuloma inguinale
- Ans (3)
- 92. Which of the following is not true of Diplococcus Pneumoniae -
- 1. Bile solubility
- 2. Optochin resistance
- 3. Causes meningitis
- 4. Possess capsule

Ans (2)

- 93. Photochromogenic strain of Mycobacterium species is -
- 1. M.Kansasii
- 2. M.Scrofulacium
- 3. M.avium intracellulare
- 4. M. smegmatis

Ans (1)

- 94 The following are gram negative cocci except -
- 1. Pneucococci
- 2. Gonococci
- 3. Meningococci
- 4. Veillonella

Ans (1)

- 95 Rotaviruses are responsible for -
- 1. Acute non bacterial gastroenteritis
- 2. Infantile diarrhoea
- 3. Teratogenic effects
- 4. Respiratory tract infection

Ans (2)

- 96 Dribbling of saliva is seen in a case of -
- 1. Hanging
- 2. Strangulation
- 3. Drowning
- 4. Suffocation

Ans (1)

- 97 Legally "ABORTION" is termination of pregnancy -
- 1. Before six weeks
- 2. Before sixteen weeks
- 3. Before twenty six weeks
- 4. Before full term

Ans (4)

- 98. Dilatation of pupils is seen in poisoning by -
- 1. Dhatura
- 2. Opium
- 3. Arsenic
- 4. Sulphuric Add

Ans (1)

- 99. The cause of death in hanging is -
- 1. Asphyxia
- 2. Cerebral anoxia
- 3. Fracture/Dislocation of the Cervical vertebrae
- 4. All of the above

Ans (4)

- 100. "Hydrostatic Test" is performed in a case of -
- 1. Hanging
- 2. Drowning
- 3. Infanticide
- 4. Organo Phosphoromes compound poisoning

Ans (3)

- 101. Boerhave's Syndrome is due to -
- 1. Reflux Esophagitis
- 2. Spontaneous perforation
- 3. Corrosive ingestion
- 4. Aspiration Pneumonia

Ans (2)

- 102. Which of the following is not associated with increased incidence of Esophageal Carcinoma -
- 1. Congenital Tylosis Esophagus
- 2. Barrett's Esophagus
- 3. Achalasia Cardia
- 4. All of the above

Ans (4)

- 103. Which of the following statements is not true regarding chylous Ascites -
- 1. Can be seen in abdominal lymphoma
- 2. Can occur following abdominal surgery
- 3. Low fat diet is useful in controlling chylous Ascites
- 4. Asctic fluid contains no Lymphocytes

Ans (4)

- 104. All of the following can lead to Retro peritoneal Fibrosis except -
- 1. Retro peritoneal Hemorrhage
- 2. Beta-Adrenergic Blocking Agents
- 3. Urinary Extravasation
- 4. Immuno suppressive drugs

Ans (4)

105. Corkscrew Esophagus is seen in -

- 1. Achalasia Cardia
- 2. Diffuse Esophageal Spasm
- 3. Corrosive Stricture of Esophagus
- 4. Carcinoma Esophagus

Ans (2)

- 106. Regarding Achalasia Cardia, which of the following statements is incorrect -
- 1. Is treated by Pneumatic dilatation
- 2. Symptoms are relieved by Bethanecol
- 3. More common in men
- 4. Is associated with Dysphagia for liquids

Ans (2)

- 107. Regarding Barrett's Esophagus, which of the following statements is incorrect -
- 1. Is due to chronic Gastro esophageal Reflux
- 2. Is lined by Columnar Epithelium
- 3. Is associated with elevated lower Esophageal Sphincter pressure
- 4. Is associated with increased incidence of Adenocarcinoma of Esophagus.

Ans (3)

- 108. Hamman's sign is seen in -
- 1. Achalasia Cardia
- 2. Diffuse Esophageal Spasm
- 3. Esophageal Perforation
- 4. Carcinoma Esophagus

Ans (3)

- 109. GHJ Gastroepiploic Artery is a branch of -
- 1. Hepatic Artery
- 2. Coeliac Trunk
- 3. Gastroduodenal Artery
- 4. Splenic Artery.

Ans (3)

- 110. Electrical Pacemaker of Stomach is situated in -
- 1. Funds
- 2. Body
- 3. Incisura Angularis
- 4. Gastro Esophageal junction

Ans (1)

- 111. Congenital convex pes valgus results from -
- 1. Congenital vertical talus
- 2. Spina bifida
- 3. Poliomyelitis
- 4. Club foot over corrections

Ans (1)

- 112. Tardy Ulnar nerve palsy is seen in -
- 1. Dislocation of elbow
- 2. Cubitus varus
- 3. Cubitus Valgus
- 4. Supracondylar fracture humerus

Ans (3)

- 113. Traction injury to vertebral epiphysisis known as -
- 1. Osgood Schlatter's disease

2. Larsen disease
3. Scheurmann disease
4. Osteosarcoma
Ans (3)
114. Commonest benign bone tumour is -
1. Chondrosarcoma
2. Osteochondroma
3. Osteoid Osteoma
4. Osteosarcoma
Ans (2)
115. Commonant site for unicompared home quet is
115. Commonest site for unicameral bone cyst is -
1. Upper end of humerus
2. Lower end of tibia
3. Lower end of femur
4. Upper end of femur
Ans (1)
116. Colour coding for nitrous oxide cylinder is -
1. Black
2. Black with white shoulders
3. French blue
4. Gray
Ans (3)
117. About 90% of Carbon dioxide is carried in the blood as -
1. Dissolved CO2
2. Bicarbonate
3. Carbamino compound
4. Carboxyhemoglobin
Ans (2)
118. Full vagolytic dose of atropine ismicrograms/kg -
1. 10
2. 20
3. 30
4. 40
Ans (4)
Alls (4)
119. Thiopentone is preferred as an induction agent because of -
1. Anticonvulsant properties
2. Fast elimination by liver
3. Smoothness of induction
4. Cardiovascular stability
Ans (3)
120. Lignocaine is used as % solution for spinal anesthesia -
1. 0.5
2. 1
3. 2
3. 5
Ans (4)
121. "Vossius's ring is -
1. Impression of miotic pupil on lens
2. Impression of dilated pupil on lens

- 3. Synonymous with ring of Sommerring
- 4. Ring around optic nerve

Ans (1)

- 122. The commonest ocular manifestation of AIDS is -
- 1. Micro aneurysms
- 2. Hemorrhages
- 3. Hard exudates
- 4. Cotton wool spots

Ans (4)

- 123. The action of superior oblique muscle is -
- 1. Abduction, Elevation, Extorsion
- 2. Abduction, Elevation, Extorsion
- 3. Abduction, Depression, Intorsion
- 4. Abduction, Depression, Intorsion

Ans (3)

- 124. Commonest visual field defect seen in chiasmal defect is -
- 1. Bitemporal hemianopia
- 2. Binasal hemianopia
- 3. Homonymous hemianopis
- 4. Arcuate field defect

Ans (1)

- 125. Argon laser trabeculoplasty is useful for -
- 1. Primary open angle glaucoma
- 2. Angle Closure glaucoma
- 3. Neovascular glaucoma
- 4. Congenital glaucoma

Ans (1)

- 126. All of the following are Health promotion Strategies except -
- 1. Chlorination of water
- 2. Paring of nails
- 3. Chemo prophylaxis
- 4. Lifestyle changes

Ans (3)

- 127. The following are examples of specific protection except-
- 1. Use of Calipers for Post Polio Residual Paralysis
- 2. Use of Helmets
- 3. Vitamin A administration to children
- 4. Use of goggles by welders

Ans (1)

- 128. The severity of illness of a disease is represented by -
- 1. Attack rate
- 2. Proportional mortality rate
- 3. Case fatality rate
- 4. Cause specific mortality rate

Ans (3)

- 129. A good measure of the virulence of a disease is -
- 1. Attack rate
- 2. Secondary attack rate
- 3. Incidence rate

karnataka pg entrance solved questions with answers 2001 4. Prevalence rate Ans (2) 130. A measure of unit change of one variable to another independent variable is -1. Regression coefficient 2. Correlation coefficient 3. Standard error of mean 4. Standard deviation Ans (1) 131. The main tool for detection of "cases" of tuberculosis is -1. Sputum examination 2. Mantoux test 3. Chest X-ray 4. All of the above Ans (1) 132. The first person becoming sick in an epidemic is called -1. Primary case 2. Source of infection 3. Reservoir of infection 4. Index case Ans (1) 133. The following diseases are amenable to eradication except -1. Measles 2. Polio 3. Diphtheria 4. Tetanus Ans (4) 134. The following is true for guinea worm disease -1. Direct transmission is possible 2. It is spread by vector 3. The disease has been eradicated 4. Man is the intermediate host Ans (2) 135. The period from disease initiation to disease detection in non-infectious disease is called -1. Incubation period 2. Serial interval

- 3. Latent period
- 4. Lag time

Ans (3)

- 136. The following are true of "Communicable period", except-
- 1. It is constant for a given disease
- 2. It can be reduced for some disease by early detection
- 3. It may include the incubation period
- 4. An important measure of this period is secondary attack rate

Ans (1)

Visit message board at aippg.com to discuss pg entrance problems

- 137. The following are examples of "Reservoir of Infection" EXCEPT-
- 1. Soil
- 2. Mosquito

- 3. Dog
- 4. Water

Ans (4)

138. Investment in Health care and family Welfare during different plan periods is approximately -

- 1.2%
- 2.5%
- 3.7%
- 4. 10%

Ans (1)

- 139. Which of the following categories account for the largest proportion of health care costs -
- 1. Salaries
- 2. Drugs
- 3. Equipments
- 4. Maintenance

Ans (1)

- 140. Following are properties of a slow sand filter except -
- 1. Occupies large area
- 2. Pretreatment of raw water by coagulation is not required
- 3. Purification is by biological process
- 4. Cleaning is by backwashing

Ans (4)

- 141. In demographic parlance family size refers to the total number of -
- 1. Members in a family
- 2. Children belonging to a couple
- 3. Children borne by a woman at a point in time
- 4. Children borne by a woman during childbearing age

Ans (3)

- 142. The current Global strategy for Malaria Control is called -
- 1. Modified plan of Operation
- 2. Malaria Eradication Programme
- 3. Malaria Control programme
- 4. Roll back malaria

Ans (4)

- 143. The following are examples of "Dead end" disease except -
- 1. Rabies
- 2. Japanese encephalitis
- 3. Tetanus
- 4. Taeniasis

Ans (4)

- 144. Hospital outpatient attendance is Not a measure of incidence of disease because -
- 1. There is no reference population
- 2. All cases may not report to the hospital
- 3. Both old and new cases will attend
- 4. Attendance will depend on the services offered

Ans (1)

- 145. Two brothers with their wives, children and parents are staying under the same roof but have separate kitchen. The term which best describes this situation is -
- 1. Joint family
- 2. Three generation family

- 3. House hold
- 4. Extended family

Ans (3)

- 146. Spraying of mosquito larvicidal oil on stagnant water is useful for the control of -
- 1. Anopheles stephensi
- 2. Culex quinquefasciatus
- 3. Mansonai annulifers
- 4. All of the above

Ans (2)

- 147. Relative risk will be largest when the association between two factors is -
- 1. Spurious
- 2. Indirect
- 3. One to One
- 4. Multifactorial

Ans (3)

- 148. The "concurrent list" of the constitution of India lists the following functions except 1. Prevention of extension of communicable disease
- 2. Administration of hospital and health services
- 3. Collection and compilation of vital statistics
- 4. Labour welfare

Ans (2)

- 149. In john Snow's study of the cholera epidemic in London the following were done except -
- 1. Causation of cholera was established
- 2. Difference in death rates between water source were compared
- 3. Clustering of cases was established
- 4. Degree of contamination of water was studied

Ans (1)

- 150. The major environmental source of lead absorbed in the human blood stream is -
- 1. Air
- 2. Water
- 3. Lead based paint
- 4. Food

Ans (1)

- 151. In the postnatal period the greatest growth in the gray matter of the C.N.S. is of -
- 1. Neuron cell number
- 2. Length of Axon
- 3. Dendtritic tree
- 4. Size of perikaryon

Ans (3)

- 152. Which of the following back muscles contributes to exert lonal expiration -
- 1. Quadratus Lumborum muscle
- 2. Erector Spinae muscle
- 3. Iliacus muscle
- 4. Psoas major and minor muscles

Ans (1)

- 153. Stability to the ankle joint is provided by the following ligaments, except -
- 1. Deltoid ligament
- 2. Posterior tibiofibular ligament, except
- 3. Lateral ligament

karnataka pg entrance solved questions with answers 2001 4. Capillary endothelium Ans (4) 154. In the Neurohypophysis, secretory granules accumulate in -1. Pituicytes 2. Nerve endings 3. Intercellular spaces 4. Capillary endothelium Ans (2) 155. The epiphysis of the upper end of tibia includes the attachment of -1. Fibulo collateral Ligament 2. Tibial collateral ligament 3. Ligamentum patellae 4. Popliteus muscle Ans (3) 156. Righting reflexes in humans are integrated at the level of -1. Basal gangila 2. Midbrain 3. Pons 4. Medulla Ans (2) 157. The tidal volume in a normal man at rest is about -1. 0.5 L 2. 1.2 L 3. 2.5 L 4. 4.9 L Ans (1) 158. Bile salts are responsible for -

- 1. Protein digestion
- 2. Fat digestion
- 3. Bile secretion
- 4. Calcium reabsorption

Ans (2)

- 159. Reabsorption of glucose in kidney takes place in -
- 1. Proximal tubule
- 2. Distal tubule
- 3. Loop of Henle
- 4. Collecting duct

Ans (1)

- 160. Starling's law of heart -
- 1. Explains the increase in cardiac output by increase in after load
- 2. Explains the increase in cardiac output by increase in preload
- 3. Does not operate in the failing heart
- 4. Does not operate during exercise

Ans (2)

- 161. Urinary excretion of urobilinogen by a patient suffering from obstructive jaundice will be -
- 1. Below normal
- 2. Normal
- 3. Excessive
- 4. Nil

Ans (4)
 162. In the kidney, parathormone promotes all these activities except - 1. 1-Alpha - hydroxylase activity 2. 25-hydroxylase activity 3. Calcium reabsorption
4. Phosphate excretion Ans (2)
163. Angiotensinogen is produced by - 1. Liver 2. Kidney 3. Atrium 4. Hypothalamus Ans (1)
164. Structurally, Heparin is a - 1. Homo polysaccharide 2. Hetero polysaccharide 3. Glycoprotein 4. Mucoprotein Ans (2)
165. Taurine is formed by using the amino acid - 1. Tyrosine 2. Tryptophan 3. Cysteine 4. Histidine Ans (3)
166. Time for peak plasma concentration (Tmax) indicates - 1. The rate of elimination 2. The rate of absorption 3. The onset of effect 4. The intensity of effect Ans (2)
167. Volume of distribution (V) for Chloroquine is - 1. 5-8 L 2. 9-15 L 3. 100-650 L 4. Above 1300 L Ans (4)
168. One of the potential microsomal enzymes inhibitor drug is - 1. Phenobarbitone 2. Griseofulvin 3. Sodium valproate 4. Phenytoin Ans (3)
169. In oral poisoning with carbamate insecticides may be hazardous. 1. Pralidoxmie 2. Atropine 3. Magnesium Sulfate purgative 4. Gastric lavage with activated charcoal Ans (1)

karnataka pg entrance solved questions with answers 2001 170. Dobutamine increases -1. Heart rate 2. Cardiac output 3. Blood pressure 4. Plasma volume Ans (2) 171. Advantage of Salmeterol over -1. Shorter duration of action 2. More potency 3. Longer duration of action 4. Lesser cardiac effects Ans (3) 172. Ondanestron is a potent -1. Antiemetic 2. Anxiolytic 3. Analgesic 4. Antidepressant Ans (1) 173. Furosemide is useful in -1. Hypertension 2. Refractory oedema 3. Hypocalcemia 4. Hypokalemia Ans (2) 174. Low molecular weight heparin inhibits clotting factor -1. IIa 2. IXa 3. Xa 4. XIa Ans (3) 175. Analgesic 100 times more potent than morphine as -1. Pethidine 2. Fentanyl 3. Methadone 4. Naloxone Ans (2) 176. All of the following are curable malignancies except -1. Wilm's tumour 2. Retinoblastoma 3. Hydatidiform mole 4. Hairy cell leukemia Ans (4) 177. Relative contraindications to thrombolytic therapy include a/e -

1. Hyptotension 2. Recent surgery 3. Active peptic ulcer

4. Pregnancy Ans (1)

- 178. Which one of the following is the most characteristic Arrhythmia with digitoxicity -
- 1. Auricular fibrillation
- 2. Extra systoles
- 3. PAT with block
- 4. Auricular flutter

Ans (3)

- 179. Hyperosmolar non-ketotic diabetic coma is characterized by all of the following except -
- 1. High blood sugar levels
- 2. Occurs in type 2 DM
- 3. Insulin resistance
- 4. Focal neurological deficit

Ans (3)

- 180. ACE inhibitors are contraindicated in all of the following except -
- 1. Pregnancy
- 2. Diabetes
- 3. Bilateral renal artery stenosis
- 4. Renal failure

Ans (2)

- 181. The prime principle of growth and development include all of the following except -
- 1. Growth is a continous process
- 2. It follows the same pattern in all human beings
- 3. Growth and development go hand in hand
- 4. Development occurs in a caudocephalal fashion.

Ans (4)

- 182. Breast milk is deficient in the following vitamins -
- 1. A and D
- 2. B and C
- 3. A and K
- 4. D and K

Ans (4)

- 183. Breast milk is superior to cow's because -
- 1. It contains 70% whey protein
- 2. Saturated fat content is high
- 3. Sodium is high
- 4. Casein content is 60%

Ans (1)

- 184. Albumnio Cytological dissociation in CSF is seen in all of the following conditions except -
- 1. Lead Encephalopathy
- 2. Acute Poliomylitis
- 3. Infective Polyneurits
- 4. Tumour of the spinal cord

Ans (2)

- 185. Greenish blue urine colour occurs in -
- 1. Rmp. therapy
- 2. Naphthalene Poisoning
- 3. Phenol poisoning
- 4. Methemoglobinemia

Ans (3)

- 186. The filtration of proteins by the kidneys is restricted by -
- 1. Foot processes of the glomerular membrane
- 2. Micro pores in the membrane
- 3. Negatively charged anions
- 4. Plasma oncotic pressure

Ans (3)

- 187. HUS is characterized by a/e -
- 1. Usually follows a viral respiratory infection
- 2. Vero toxins initiated endothelial injury
- 3. Presents with ARF
- 4. P.S shows evidence of DIC

Ans (4)

- 188. An infant with hypernatremic dehydration presents with All of the following features except -
- 1. Depressed anterior fontanelle
- 2. Dry tongue
- 3. Altered consciousness
- 4. Thready feeble peripheral pulse

Ans (1)

- 189. Pertussis infection during early infancy in characterized by a/e -
- 1. Paroxysms of cough followed by whoop
- 2. Apnea
- 3. Convulsions
- 4. Cyanosis

Ans (1)

- 190. Commonest Cardiac Rhythm disturbance seen in children is -
- 1. Supra Ventricular Tachycardia
- 2. Sinus Tachycardia
- 3. Ventricular Tachycardia
- 4. Junctional Rhythm

Ans (1)

- 191. That part of mind which is working on reality principle is -
- 1. id
- 2. Ego
- 3. Superego
- 4. Ego-Ideal

Ans (2)

- 192. One of the important defense mechanisms is
- 1. Alienation
- 2. Confabulation
- 3. Repression
- 4. Suppression

Ans (3)

Aippg.com

- 193. Associated with mental retardation and fits is
- 1. Sturge-Weber's Syndrome
- 2. Epiloia (Tuberous sclerosis)
- 3. Gargoylism
- 4. Cretinism

Ans (2)

- 194. Monolism is caused by
- 1. infection
- 2. Increased maternal age
- 3. X-rays
- 4. Chromosomal anomaly

Ans (4)

- 195. The commonest disorder of perception is:
- 1. Delusion
- 2. hallucination
- 3. Passivity
- 4.Compulsion

Ans (2)

- 196. Tzanck test is used in the diagnosis of:
- 1. Epidermolysis Bullosa
- 2. Bullous Impetigo
- 3. Pemphigus Vulgaris
- 4. Tinea Corporis

Ans (3)

- 197. Pseudo-Bubo is seen in
- 1. Granuloma Venereum
- 2. Lumpho Granuloma Venereum
- 3. Chancroid
- 4. Syphilis

Ans (1)

- 198. Apple-Jelly Nodules are seen in:
- 1. Tuberculosis Verrucosa Cutis
- 2. Scrofuloderma
- 3. Tuberculous Gumma
- 4. Lupus Vulgaris
- 199. Maculae caerulae are caused by
- 1. Pubic Lice (Pediculosis pubis)
- 2. head lice
- 3. Body lice
- 4. Mites

Ans (1)

karnataka pg paper solved questions 2001

- 200. Frei Skin Test is used in the diagnosis of
- 1. Lympho-Granuloma Venereum
- 2. Sarcoidosis
- 3. Leishmaniasis
- 4. HSV infection

Ans (1)

AIPPG.com

with best wishes from www.aippg.com

- 1. infection
- 2. Increased maternal age
- 3. X-rays
- 4. Chromosomal anomaly

Ans (4)

- 195. The commonest disorder of perception is:
- 1. Delusion
- 2. hallucination
- 3. Passivity
- 4.Compulsion

Ans (2)

- 196. Tzanck test is used in the diagnosis of:
- 1. Epidermolysis Bullosa
- 2.Bullous Impetigo
- 3. Pemphigus Vulgaris
- 4. Tinea Corporis

Ans (3)

- 197. Pseudo-Bubo is seen in
- 1. Granuloma Venereum
- 2. Lumpho Granuloma Venereum
- 3. Chancroid
- 4. Syphilis

Ans (1)

- 198. Apple-Jelly Nodules are seen in:
- 1. Tuberculosis Verrucosa Cutis
- 2. Scrofuloderma
- 3. Tuberculous Gumma
- 4. Lupus Vulgaris
- 199. Maculae caerulae are caused by
- 1. Pubic Lice (Pediculosis pubis)
- 2. head lice
- 3. Body lice
- 4. Mites

Ans (1)

karnataka pg paper solved questions 2001

- 200. Frei Skin Test is used in the diagnosis of
- 1. Lympho-Granuloma Venereum
- 2. Sarcoidosis
- 3. Leishmaniasis
- 4. HSV infection

Ans (1)

AIPPG.com

with best wishes from www.aippg.com

JIPMER 2001

please read our disclaimer before continuing

www.aippg.com

contribute to aippg.com (a new window will open)

1) Vocalis Muscle is a part of
a)Thyroarytenoid
b)Cricoarytenoid
c)Transverse arytenoid
d)Posterior cricoarytenoid
2)Sumatriptan is contraindicated in
a)Asthma
b)DM
c)Coronary artery disease
d)peripheral vascular disease
3)Non granular fungal disease is
a)Cryptococcus
b)Blastomycosis
c)Candida
d)
4)All following are true of seminiferous tubules except
a)Sertoli cells
b)Leydig cells
c)spermatid
d)Spermatogonia
5)Sub-poena is a
a)Legal

c)Posterior subcapsular

d)
11)Klumpke paralysis is
a)C5,C6
B)C6,C7
C)C8,T1
D)T1,T2
12)For the treatment of a patient with after cataract which laser is used
a)LASIC
b)YAG
c)excimer
d)Argon
13)Most malignant breast tumor of the following is
a)inflammatory carcinoma
b)Mucinous carcinoma
c)Colloid carcinoma
d)Paget's` disease of breast.
14)Full thickness graft means:
a)Only epidermis
b)epidermis and superficial dermis
c)epidermis + whole dermis
d)epidermis, dermis and subcutaneous tissue
15)A 50yr old woman weighing 50kg and having almost complete burns comes to burns ward. According to Parklands formula ,the amt. of fluid for resuscitation in 24hrs.
a)5L
b)10L
c)12L

b)osteoclastoma

c)

26) solitary nodule of thyroid in a male aged 40yr from a non-endemic area would most likely have
a)MNG
b)papillary ca Thyroid
c)follicular ca
d)
27)In assessment of gestational age of a neonate the following all seen except
a)Breast bud
b)Ocular
c)Genitalia
d)scrotal skin
28)On USG, the appendix is seen, it is most likely due to
a)Retrocecal appendix
b)Acute appendicitis
d)preileal appendix
29)Vesicular lesion is seen in
a)Primary syphilis
b)secondary syphilis
c)tertiary syphilis
d)congenital syphilis
30)In villous adenoma of rectum which of the following is seen
a) Hypokalemia
b)Hyperkalemia
c)hypochloremic alkalosis
d)
31) The best view on X-ray to view pituitary fossa is

a)lateral skull X-ray
b)Towne's view
c)schuller's view
d)
32)Supratendinitis calcification is due to deposition of
a)Ca2+ pyrophosphate
b) Ca2+ hydroxyapatite
c)Ca2+ oxalate
d)
33) all the following are beta-blockers except
a)Esmolol
b)sotalol
c) celiprolol
d)bambuterol
d)bambuterol
d)bambuterol 34)Unpleasant dreams and hallucinations occur after which anesthesia
34)Unpleasant dreams and hallucinations occur after which anesthesia
34)Unpleasant dreams and hallucinations occur after which anesthesia a)Ketamine
34)Unpleasant dreams and hallucinations occur after which anesthesia a)Ketamine b)Halothane
34)Unpleasant dreams and hallucinations occur after which anesthesia a)Ketamine b)Halothane c)thiopentone
34)Unpleasant dreams and hallucinations occur after which anesthesia a)Ketamine b)Halothane c)thiopentone
34)Unpleasant dreams and hallucinations occur after which anesthesia a)Ketamine b)Halothane c)thiopentone d)
34)Unpleasant dreams and hallucinations occur after which anesthesia a)Ketamine b)Halothane c)thiopentone d) 35)Longest acting antihistamine is
34)Unpleasant dreams and hallucinations occur after which anesthesia a)Ketamine b)Halothane c)thiopentone d) 35)Longest acting antihistamine is a)Cetrizine b)Astemizole c)terfenadine
34)Unpleasant dreams and hallucinations occur after which anesthesia a)Ketamine b)Halothane c)thiopentone d) 35)Longest acting antihistamine is a)Cetrizine b)Astemizole
34)Unpleasant dreams and hallucinations occur after which anesthesia a)Ketamine b)Halothane c)thiopentone d) 35)Longest acting antihistamine is a)Cetrizine b)Astemizole c)terfenadine

a) 10 mm graffian follicles on USG**

b) progesterone > 5ng/ml
c) corpus luteum
d) Biphasic increase in temperature
43) Objective evidence of hearing loss is all except
a) pure tone audiometry
b) BAER
c) otoacoustic emission
d)
44) Vestibular anus is
a) imperforate anus
b) high anorectal
c) low anorectal
d) mid anorectal
45) Brawny swelling below the angle of mandible likely diagnosis is
a) Vincent's angina
a) Vincent's anginab) Ludwig's angina
b) Ludwig's angina
b) Ludwig's angina c) ranula
b) Ludwig's angina c) ranula
b) Ludwig's angina c) ranula d) hydrocele of neck
b) Ludwig's angina c) ranula d) hydrocele of neck 46) Apraxia is
b) Ludwig's angina c) ranula d) hydrocele of neck 46) Apraxia is a) normal sensory system, normal motor system, abnormal cerebellar system
b) Ludwig's angina c) ranula d) hydrocele of neck 46) Apraxia is a) normal sensory system, normal motor system, abnormal cerebellar system b) normal sensory system, abnormal motor system, normal cerebellar system
b) Ludwig's angina c) ranula d) hydrocele of neck 46) Apraxia is a) normal sensory system, normal motor system, abnormal cerebellar system b) normal sensory system, abnormal motor system, normal cerebellar system c) abnormal sensory system, normal motor system, normal cerebellar system
b) Ludwig's angina c) ranula d) hydrocele of neck 46) Apraxia is a) normal sensory system, normal motor system, abnormal cerebellar system b) normal sensory system, abnormal motor system, normal cerebellar system c) abnormal sensory system, normal motor system, normal cerebellar system

b) Langerhan's cell

b) acarbose

c) vecuronium

b) posterior to lateral lobe of liver

78) Gram negative antigen is injected in a rabbit after 2 weeks****question not complete****
a) schwartzmann reaction- ans
b) Schultz-dale phenomenon
c) P-K-reaction
d)
79) The most common cause of spasm of psoas in childhood is
a) trauma
b) tuberculosis psoas
c) acute appendicitis
d) pyogenic psoas abscess
80) which leucotriene is the adhesion factor for the neutrophil on the cell surface to attach endothelium
a) B4
b) C4
c)D4
d) E4
81) In the following conditions, bone matrix is reduced except
a) osteoporosis
b) osteomalacia
c) hyperparathyroidism
d) osteopetrosis
discuss tips or queries at message board(a new window will open)
82) which one is FAD dependent reaction
a) succinyl CoA fumarate
b)
c) d)
83) which of the following is formed by the intestinal mucosal cells on absorption of dietary lipids

a) cricothyroid membrane

a) diphtheria

b) gonococci

c) cortex

d) thalamus	
99) back-wash ileitis is seen in	
a) crohn's diseases	
b) ulcerative colitis	
c)	
d)	
100) leukemoid reaction type 2 in leprosy is due to	
a) type I hypersensitivity	
b) Type II hypersensitivity	
c)type III hypersensitivity	
d) type IV hypersensitivity	
101) systematic desensitization as form of therapy is done in	
a) phobia	
b) obsessive compulsive disorder	
c)	
d)	
102) morbid jealousy is seen in	
a) alcoholism	
b) persons who are isolated from society	
c)	
d)	
103) respiratory alkalosis is seen in	
a) duodenal obstruction	
b) early salicylism	
c) diarrhea	

109) Pressure necrosis which causes venous flow to stop during endotracheal intubation occurs at
a) 20 - 30 mm Hg
b) 15 - 20 mm Hg
c) 30-40 mm Hg
d) 16 -15 mm Hg
110) diagnosis of mucopolysacharridoses can be done by examination of
a) cornea
b) skin
c) bone
d) face
111) cadaveric position of vocal cords occurs in
a) recurrent laryngeal nerve palsy
b) recurrent laryngeal nerve palsy + superior laryngeal nerve palsy
c)
d)
112) most common site of pelvic abscess is in
a) ishiorectal fossa
b) perianal
c)
d)
113) most important sensory organ in the ampulla is
a) organ of corti
b) macula
c)otolithi
d) crista

114) carotid body baroreceptor is most sensitive to
a)mean blood pressure
b) diastolic blood pressure
c) systolic blood pressure
d) Pulse pressure
115) the following are derived from endoderm except
a) liver
b) kidney
c) pancreas
d)urinary bladder
116)human placenta is
a) hemochorial
b) endothen - esdothelima
c) chorio - endothelial
d)
117)In malaria acquired by transfusion, the infective form is
a) sporozoites
b) shistozoites
c) gametocytes
d) merozoites
118) inhibition of prolactin is caused by
a) dopamine
b) dobutamine
c)
d)

119) In after coming, head best forceps used for delivery is
a) piper's forceps
b) kielland's forceps
c) wrigley' forceps
d)
120) longest diameter of the skull is
a) suboccipital bregmatic
b) occipital frontal
c) bitemporal
d) biparietal
121)bishop score is used to evaluate
a) cervix status
b) uterine contraction
c) fetal well being
d)
122) the management of eclampsia includes all except
a) control of convulsion
b) prolongation of pregnancy
c) control of BP
d) delivery of fetus
123) The most common cause of vesicovaginal fistula in developing countries is
a) pressure necrosis of urethra during obstructed labor
b) forceps delivery
c)
d)

124) shoulder dystocia occurs in delivery of fetus with
a) anencephaly
b) hydrocephalus
c) fetal ascites
d)
125) benign prost hyperplasia occur in the
a) periurethral transitional zone
b) cortex
c) posterior lobe
d)
126) tetany is seen in all except
a) hypoparathyroidism
b) full strength milk given in neonate
c)
d)
127) benign intracranial hypertension is seen in all except
a) hypertvitaminosis A
b) steroid therapy
c) OCP
d)
128) the most common breech presentation in a nulliparous woman is
a) frank breech
b) complete breech
c) footling
d)
129) In supra condylar fracture, the x-ray view of which helps in the next line of management

a) baumman's angle
b) cobb's angle
c) cowen's angle
d)
discuss tips or queries at AIPPG message board(a new window will open)
130) calculate the pearl index if 6 pregnancy occurs in 1200 females practicing contraception for 1 year
a) 6
b) 12
c) 18
d) 24
131) In minilap procedure, the most common method successfully used is
a) uchida
b) pomeroy's
c)irving's
d)
132) deep transverse arrest occurs in
a) android
b) anthropoid
c) gynecoid
d) flat pelvis
133) false positive rinne's test occur in
a) unilateral conductive deafness
b) unilateral sensory neural deafness
c) bilateral conductive deafness
d) bilateral sensory neural deafness
134) A nulliparous female aged 30 years develops IInd degree UV prolapse. The operative procedure done is

b) haematoma of scrotum

c) high prostate on PR

d) blood in rectum

145) to assess the refraction state of eye, the investigation done is		
a) USG - Bscan		
b) retinoscopy		
c) binoculoscopy		
d) opthalmoscopy		
146) which of the following has the worst prognosis		
a) rolandic epilepsy		
b) versive epilepsy		
c) absence epilepsy		
d)		
Ans. Ref:		
147) which of the following has worst prognoses in carcinoma lung		
a) squamous cell carcinoma		
b) large cell carcinoma		
c) small cell carcinoma		
d)adenocarcinoma		
148) Herbert's pit is seen in		
a) vernal conjunctivitis		
b) atopic conjunctivitis		
c) gonococcal conjunctivitis		
d)chlamydial conjunctivitis		
149) the amount of rads required for treatment of oropharyngeal carcinoma is		
a) 3000 - 4000 rads		
b) 4000- 5000 rads		
c) 5000 - 6000		
d) 6000 - 7000		

150) prolonged ST segment with T wave seen in
a) hypokalemia
b) hyperkalemia
c) hypomagnesemia
d) hypocalcemia
/ VI
151) In a meconium aspirated baby following are investigations. pO2=50, pCO2=60 & blood pH=7.1. the next line of management of giving I V infusion to correct this condition is
a) NAHCO3 solution
b) ringer lactate
c) CPAP
d) endotracheal intubation & IPPV
152) which of the following hormones increase during sleep
a) insulin
b) ACTH
c) GH
d) melatonin
153) bromocriptine is used to suppress prolactin
a) acts as agonist to dopamine receptors
b)
c)
d)
154) in chronic folliculitis the treatment of choice is
a)
b)
c) cloxacillin
d) vancomycin
Ans. Ref:

165) the approximate magnitude of completed family size from demographic point view is given by

	2 2001 questionsmedical mcqs entrance exam aiims etc a) TFR
	o) GFR
(c)NRR
	166) the following should be done for prophylaxis of rabies in a 1 year old child except
•	a) wash the wound with soap & water
1	e) give HDCV in the buttock
(c) HDCV should not be given to HIV pt
(1)
	167) all the following are examples of health promotion except
•	a) stop smoking
1	o) regular exercise
(c) chemoprophylaxis
	168) one of the following helps deliver baby in a community
•	a) health assistant female
1	o) anganwadi worker
(e) health supervisor
(d) village health guide
	169) Least recurrence of peptic ulcer most commonly occurs in
•	a) selective vagotomy
1	b) TV + GJ
(e) Pure gastroenterostomy
(d) TV+ antrectomy
	170) CABG has successful outcome and prognosis if done in
	a) double vessel obstruction
1	o) left coronary artery obstruction without left ventricular dysfunction
(c) single vessel obstruction

171) anteversion of uterus is due	to following ligament
a) uterosacral ligament	
b) mackenrod's ligament	
c)	
d)	
172) osteochondroma is a diseas	e of
a)metaphysis	
b) diaphysis	
c) epiphysis	
d) periosteum	
173) the characteristic symptom suggestive of	of dysmenorrhea , menorrhagia, recurrent abdominal pain and infertility is
a) endometriosis	
b) ectopic	
c) endometritis	
d)	
174) testicular seminoma, secreto	es
a) ? -FP	
b) CEA	
c) B-HCG	
d)	
175) the concentration of HbA1c	e in blood is
a) 4-6%	
b) 6-8%	
c) 8-9%	
d)	

176) which of the following is contraindicated in early pregnancy
a) heparin
b) phenytoin
c) chlor***
d) penicillin
177) action potential is transmitted to myofibrils via
a) terminal cisterns
b) T- Tubules
c) longitudinal
d) sarcomere
178) humidification of O2 is required in
a) nasopharyngeal intubation
b) nasal prong
c) nasal catheter
d) face mask
179) meconium plug syndrome occurs in
a) meconium ileus
b) hirschsprung's disease
c) ileo-colic pouch
d)
180) the cause of endemic ascites is
a) BOAA
b) Sanguinarine
c) Pyrozzilodine alkaloids
d)

181) earliest sign of vitamin A deficiency is
a) conjunctival xerosis
b) corneal xerosis
c) bitot's spot
d)nightblindness
182) Pinta is caused by
a) T pertenue
b) T pallidum
c) T carateum
d) Borrelia burgdorferi.
183) all the following cause priapism except
a) trauma
b) Beta thalassemia
c) sickle cell disease
d) leriche syndrome
184) iridectomy is done in which type of glaucoma is
a)
c) angle closure
b)
d) open glaucoma
195) vallow favor is not present in India because of all expent
185) yellow fever is not present in India because of all except
a) the virus is absent b) the vector mesquite cular victoryi
b) the vector mosquito culex vishnui
c) atmospheric condition is suitable
186) phage typing is useful in classification of all except
1

a) staphylococcus
b) streptococcus
c) cholera
d) salmonella
187)in a patient with strikingly abnormal behavior, the most likely diagnosis is
a) paranoid schizophrenia
b) catatonic schizophrenia
c) hebephrenic schizophrenia
d)
188)the revised national TB program uses one of the following for diagnosis of TB
a) sputum AFB
b) CXR
c) clinical examination
d) PCR
189) following are true of rubella except
a) IP: 14-21days
b) rosy red spots on palate
c) encephalitis
190) Acrodynia occurs in
a) mercury poisoning
b) arsenic poisoning
c) lead poisoning
d)
191) hydrotherapy is done in
a) impotence

b) antibodies against follicular cells

c) it is self limited granulomatous thyroiditis
197)partial prothromboplastin time is prolonged in all except
a) protein C deficiency
b) protein S deficiency
c) antithrombin III deficiency
d) factor V deficiency
198) which of the following has least t1/2
a) norepinephrine
b) adrenaline
c) renin
d)
199) the treatment of primary ovarian failure is
a) FSH
b) GnRH
c)LH
d)estrogen progesterone
200)LDL cholesterol in blood recommended to prevent coronary artery disease is
a)130mg/dl
b)160mg/dl
c)100mg/dl
d)180mg/dl
discuss controversial questions at www.aippg.com message board!!

www.AIPPG.com

MED-PG ENTRANCE SITE

AIPPG

JIPMER 2000

www.aippg.com

ANATOMY

1. The aortic opening in the diaphragm is at the level of
A. T10
B. T12
C. T6
D. T8
Ans. B
2. Which of the following is not a content of the pudendal canal
A. Pudendal nerve
B. Internal pudendal artery
C. Internal pudendal vein
D. Nerve to obturator internus
Ans. D
3. All the following are general visceral efferent except
A. Nucleus ambiguous
B. Dorsal nucleus of vagus
C. Salivatory nucleus
D. Edinger Westphal nucleus

Ans. A

4. Angle formed by the shaft and the neck of the femur is degrees
A. 115
B. 125
C. 135
D. 145
Ans. B
5. Which of the following is a primary lymphoid organ
A. Spleen
B. Lymphnode
C. Bonemarrow
D. Liver
Ans. C
6. Tongue is protruded by which of the following muscle
A. Hyoglossus
B. Palatoglossus
C. Myelohyoid
D. Genioglossus
And D
Ans. D
7. All of the following are features of flat type of pelvis except
A. Narrow subpubic angle
B. Short concave sacrum
C. Divergent side walls
D. Wide sciatic notch
Ans. A

8. A lesion involving the C8 nerve root will affect
A. Extensors of fingers and wrist
B. Flexors of fingers and wrist
C. Small muscles of hand
Ans. B
9.Dorsal scapular nerve supplies
A. levator scapulae and rhomboids
B. supraspinatus and infra spinatus
C. lattismus dorsi
D. serratus anterior
Ans. A
10. With foot off the ground and knee flexed, medial rotation of tibia is brought about by
A. Popliteus
B. gastrocnemius
C. vastus medialis
D. adductor magnus
Ans.
PHYSIOLOGY
11. 90% of CO 2 in blood is transported as
A. Dissolved CO2
B. HCO3-
C. Carboxy haemoglobin
D. Carbamino haemoglobin
Ans. B

12. Hardy-Weinberg law is used to predict inheritance of which of the following type
A. autosomal dominant
B. autosomal recessive
C. x-linked dominant
D. x-linked recessive
Ans. B
13. Intercalating bridges in sarcomere are formed by
A. actin
B. myosin
C. tropomyosin
D. calmodulin
Ans. A
14. Blood flow changes are least during exercise in
A. Brain
B. Heart
C. Skin
Ans. A
15. The main fuel used during starvation by a healthy adult is
A. free fatty acids
R amino acids

http://www.aippg.com/aippgjipmer2000.htm[12/09/2011 18:58:06]

C. glucose

Ans. C?

D. ketone body

16. Which of the following sensations is not converging on hypothalamus
A. smell
B. fine touch
C. hearing
D. vision
Ans. C
17. If acid is added to a medium containing intact mitochondria which of the following is seen
A. uncoupling of phosphorylation
B. inhibition of Electron Transport Chain
C. inhibition of phosphorylation
D. generation of ATP
Ans.
18. Instrumental conditioning in learning was introduced and demonstrated by
A. Pavlov
B. Skinner
C. Freud
D. Watson
Ans. B?
19. Endothelium derived relaxation factor is supposed to be
A. Nitric oxide
Ans. A
20. The fine movements of voluntary muscles are controlled by
A. Anterior corticospinal tract
B. Lateral corticospinal tract
C. Tectospinal

D. Vestibulospinal

Ans.		
BIOCHEMISTRY		
21. Features of Vi	tamin C deficiency is due to defect of which enzyme	
A. Lysyl hydroxylas	se e	
B. Lysyl oxidase		
C. Procollagen peptida	ise	
Ans. A		
22. Okazaki pieces	are seen in	
A. DNA repair		
B. DNA replication		
C. Transcription		
D. Translation		
Ans. B		
23. Major Histocon	npatibility Complex is located on	
A. Long arm of chro	omosome 6	
B. Short arm of chro	omosome 6	
C. Long arm of chro	omosome 7	
D. Short arm of chrome	osome 7	
Ans. B		
24.Which of the fol starvation	llowing ketone bodies is commonest following prolonged	
A. Aceto acetate		
B. B-hydroxy buryra	ate	
C. acetone		

D. alpha ketoglutarate
Ans. B?
25. cAMP is degraded by
A. Phosphodiesterase
B. Phosphokinase
C. Phosphatase
D. Xanthine oxidase
Ans. A
MICROBIOLOGY
26. Bacterial adherence to epithelium is mediated through
A. pili
B. fimbriae
C. flagella
D. mesosomes
Ans. A
27. Which of the following organism is capsulated
A. Histoplasma capsulatum
B. Cryptococcus neoformans
C. Candida albicans
Ans. B
28. Ova with lateral spines is a feature of
A. Schistosoma japonicum
B. Schistosoma mansoni

C. Schistosoma haematobium
D. Schistosoma mekongi
Ans. B
29. Which of the following is an oncogenic retrovirus
A. HTLV-1
B. HPV
C. EBV
D. HBV
Ans. A
30. Which of the following activates the alternate complement pathway
A. IgA
B. IgG
C. IgM
D. IgD
Ans. A
31. Which of the following activates the classical complement pathway
A. Immune complex
B. Lipopolysaccharide
C. Exotoxin
Ans. A
32. Serum sickness is due to which type of hypersensitivity
A. Type I
B. Type II
C. Type III

D. Type IV
Ans. C
33. Most common site of infection with Cryptococcus neoformans is
A. Lung
B. Meninges
Ans. B
34. All are true about streptococcal infections except
A. throat infection more common in age group of 5-15years
B. skin infection more common in age <3yrs
C. 15-20% colonization of mucosal surfaces
D. scarlet fever more common <3yrs
Ans. D
PATHOLOGY
35. Which of the following is not a feature of anemia of chronic disease
A. increased TIBC
B. increased serum iron
C. increased serum ferritin
D. increased bone marrow iron
Ans. B
36. Which among the following does not secrete Interleukin 1 alpha
A. lymphocyte
B. fibroblast
C. macrophage
D. endothelium
Ans. A

37. Histological scoring' of chronic hepatitis does not include
A. periportal inflammation
B. portal fibrosis
C. bridging necrosis
D. cholestasis
Ans. D
38. Pulmonary surfactant is synthesized by
A. Type I pneumocytes
B. Type II pneumocytes
Ans. B
39. Regarding DIC all the following features are correct except
A. Increased fibrin degradation products
B. Decreased platelets
C. Increased fibrinogen
Ans. C
PHARMACOLOGY
THANNAGGEOGT
40. Which of the following is the most beta-1 selective antagonist
A. Acebutolol
B. Atenolol
C.Metoprolol
D.Bisoprolol
Ans. D

41. ACE inhibitors are contraindicated in all the following except

A. Bilateral renal artery stenosis
B. Elderly hypertensive
C. Diabetic microalbuminuria
D. Severe renal failure
Ans. C
42. Which of the following is a cardiotoxic anticancer drug
A. bleomycin
B. doxorubicin
C. 5 FU
Ans. B
43. Opiod induced respiratory depression can be reversed with
A. Naloxone
B. Theophylline
C. Artificial ventillation
Ans. A
44. Calcium channel blocker which is usually used in subarachnoid hemorrhage is
A. Nimodipine
B. Diltiazem
C. Verapamil
Ans. A
45. Drug induced cirrhosis is not seen with
A. alpha methyldopa
B. phenylbutazone
C. INH

R 2000	
	Ans. B
	46. Which of the following is not used in the prophylaxis of febrile seizures
	A. sodium valproate
	B. carbamazepine
	C. phenobarbitone
	D. diazepam
	Ans. B
	47. Which of the following drugs is tuberculostatic
	A. Rifampicin
	B. Ethambutol
	C. Pyrazinamide
	D. INH
	Ans. B
	Alls. D
	48. Which of the following drugs will not cause hypothyroidism
	A. Ethambutol
	B. Lithium
	C. Amiodarone
	D. Pyrazinamide
	Ans. D
	49. Dopamine inhibits secretion of
	A. Growth hormone
	B. Prolactin

Ans. B

50. Which of the following is not an analeptic agent			
A. Doxapram			
B. Nikethamide			
C. Doxacurium			
D. Propylbutamide			
Ans. C			
51. Which of the following drugs is not used for the treatment of anaerobic infections			
A. penicillin			
B. clindamycin			
C. chloramphenicol			
D. gentamycin			
Ans. D			
52. Which of the following drugs is used to treat Chlamydia infection in pregnancy			
A. Doxycyclin			
B. Erythromycin			
C. Mirepenam			
D. Tetracyclin			
A.a. D			
Ans. B			
53. Troglitazone is the drug used in the treatment of			
53. Troglitazone is the drug used in the treatment of			
53. Troglitazone is the drug used in the treatment of A. petit mal epilepsy			
53. Troglitazone is the drug used in the treatment ofA. petit mal epilepsyB. type 2 diabetes mellitus			

A. guanabenz

B. guanadrel
C. clonidine
D. alpha methyl dopa
Ans. B
55. 99% of degradation of Iodine131 occurs in
A. 26days
B. 36days
C. 46days
D. 56days
Ans. D
56. Atropine is added with diphenoxylate to
A. Increase effect
B. decrease side effects
C. decrease abuse
D. enhance absorption
Ans. C
57. Monitoring of drug level is not needed with which of the following drugs
A. Lithium
B. L-Dopa
C. Digoxin
D. Phenytoin
Ans. B
58. Which among the following have greatest affinity for pseudocholine esterase
A. Mivacurium
B. Atracurium

Ans. A	
59. Selective decrease in IgA is seen with administration of	
A. Phenytoin	
B. Diazepam	
C. Clonazepam	
D. Phenobarbitone	
Ans. A	
60. Which of the following is prothrombotic	
A. Thrombomodulin	
B. PGI2	
C. Heparin	
D. ADP	
Ans. D	
61. Carbamazepine toxicity is precipitated by	
A. Erythromycin	
B. vitaminK	
C. Theophyllin	
•	
Ans. A	
FORENSIC MEDICINE	
62. Which of the following is most useful for sex determination	
A. Skull	

B. femur		
C. pelvis		
D. tibia		
Ans. C		
63. Which of the following is di	agnostic of drowning	
A. froth in the nostrils		
B. cutis anserina		
C. water in the stomach		
D. mud in the respiratory passages		
Ans. A		
64. Green colored urine is seen	after ingestion of	
A.copper sulphate		
B.phenol		
C.organophosphorus		
D.cyanide		
Ans. B		
65. Leading questions are not p	ermitted in	
A.cross examination		
B.examination in chief		
C.questions by the judge		
Ans. B		
MEDICINE		
00 Di		
66. Diagnosis of lung sequestration	1 is by	

A.CT
B.Angiography
C.MRI
D.X-ray
Ans. B
67. Bleeding in a case of obstructive jaundice is treated with
A.Fresh Frozen Plasma
B.Cryo precipitate
C.Whole blood
D.Buffy coat extract
Ans. A
68. Dichrotic pulse is seen in
A. Cardiac tamponade
B. Aortic regurgitation
C. dilated cardiomyopathy
D. restrictive cardiomyopathy
Ans. C
69. Which of the following ECG finding is diagnostic of cardiac ischaemia in treadmill test
A. flat ST depression
B. upsloping ST depression
C. ventricular tachycardia
D. T wave inversion
Ans. A

70. A child presents with a history of scorpion sting. He is having increased sweating. What is the best next step
A.lytic cocktail
B.atropine
C.antevenom
Ans. C
71. Transudative type of pleural effusion is a feature of
A.variceal sclerotherapy
B.coronary artery bypass
C.peritoneal dialysis
D.radiation
Ans.
72. The drug of choice for type 2 lepra reaction is
A.Clofazimine
B.Chloroquin
C.Thalidomide
D.Steroids
Ans. C
73. All are true about amyotropic lateral sclerosis except
A.Bowel and bladder involvement is present
B.LMN in upper limb
C.UMN in lower limb
D.no sensory involvement
Ans. A

74. Senile plaques in brain is a feature of	
A.Multiple sclerosis	
B.Parkinsonism	
C.Alzheimer's disease	
Ans. C	
75. Primary unconjugated hyperbilirubinemia is a feature of	
A.Dubin Jhonson syndrome	
B.Rotor syndrome	
C.Gilbert's syndrome	
D.primary biliary cirrhosis	
Ans. C	
76. Most common cause of ambiguous genitalia is	
A.Congenital adrenal hyperplasia	
B.Klinefelter's syndrome	
C.Testicular feminization	
Ans. A	
77. Which of the following is not an ECG sign of hypokalemia	
A.tall T waves	
B.U waves	
C.flat ST segment	
Ans. A	

A.Multiple myeloma

78. Most common cause of myelophthisic anemia is

B.NHL
C.Lukaemia
D.multiple secondaries
Ans. D?
79. Which of the following is most efficiently transmitted by needle stick injury
A.HIV
B.Hepatitis B
C.Hepatitis C
D.CMV
Ans. B
Alls. D
80. Benzene induced hemolytic anemia is seen with all except
A.Non Hodgkin's lymphoma
B.AML
C.ALL
D.Aplastic anemia
Ans. A?
81. Which of the following is best used in the diagnosis of congenital syphilis
A.FTA-ABS
В.ТРНА
C.IgM-FTA ABS
D.TPI
Ans. C
82.Treatment with intravenous immunoglobulin is contraindicated in
A.X-linked agammaglobulinemia

B.Kawasaki's disease
C.Guillen Barrie syndrome
D.Selective IgA deficiency
Ans. D
83.Grade 1 lymphedema means
A.pitting edema up to the ankle
B.pitting edema up to the knee
C.non-pitting edema
D.edema disappearing after overnight rest
D. odoma disappearing after overnight root
Ans. D
84. Cause of diarrhea in Diabetes mellitus is
A.defective absorption
B.abnormality in gastrointestinal motility
C.primary mucosal disease.
Ans. B
85. Parenteral nutrition is best given through
A.femoral vein
B.saphenous vein
C.subclavian vein
Ans. C
86. The precursor of amyloid Transthyretin is deposited in which of the following conditions
A.Alzheimer's disease
B.senile cardiac amyloidosis
C.medullary carcinoma thyroid

D.multiple myeloma	
Ans. B	
87. Egg shell calcification in hilar lymphnodes is a feature of	
A.sarcoidosis	
B.silicosis	
C.lymphoma	
Ans. B	
88. Which of the following is not a tumor suppressor gene	
A.N myc	
B.Rb	
C.p53	
D.Mad-max	
Ans. A	
89. Which of the following is the best initial screening test for thrombocytopenia	
A.bleeding time	
B.clotting time	
C.platelet count	
Ans. A	
90. In Down's syndrome which of the following is true	
A.the language defect progresses with age	
b seen when mothers are aged between 30-39yrs in >50% of cases	
C.the severity of facial changes denotes the severity of mental retardation	
D.seizures are common	

Ans. B

91. Macula cerulea is seen in

A.Pediculosis humanis corporis

B.Pediculosis capitis

C.Phthiris pubis

Ans. C

92. Lyonization occurs usually at

A.9th day

B.16th day

C.28th day

D.36th day

Ans. B

93. Localized tetanus is due to

A.large gaping wound

B.atypical strains of bacteria

C.abnormally long incubation period

D.partial immunity

Ans. A?

94. Sphenoid wing dysplasia is seen in

A.Von Hippel Lindau's disease

B.Neurofibromatosis

C.Sturge Weber syndrome

D.Bournville's disease

Ans. B 95. CMV does not cause A.intracranial calcification B.congenital heart disease C.mental retardation D.seizures Ans. B 96. In cow's milk allergy all are seen except A.Irondeficiency anemia B.bloody diarrhea C.pulmonary hemosiderosis D.intestinal colic Ans. A 97. Foster's test is used in the diagnosis of A.spastic type of Cerbral Palsy B.hypotonic CP C.choreo athetotic CP D.Myasthenia gravis

Ans.

except
A.mental retardation
B.hypoglycemia
C.low hairline
D.micropenis
Ans.
99. Renal papillary necrosis is seen in all the following except
A.analgesic nephropathy
B.hydronephrosis
C.acute pyelonephritis
D.sickle cell disease
Ans. B
Alls. D
100. Rhinopharyngitis mutilans is not seen in
A.Yaws
B.Pinta
C.Leprosy
D.Kala azar
Ans. B
101. In acute myocardial infarction the best drug to cause thrombolysis and to start reperfusion is
A.streptokinase
B.urokinase
C.tissue plasminogen activator
D.anisoylated plasminogen streptokinase activator complex
Ans. C

102. Iliac horns are seen in
A.Nail patella syndrome
B.ankylossing spondylitis
Ans. A
103. Regarding lacunar infarcts a feature not seen is
A.multiple
B.pontine
C.severe symptoms
Ans. C
104. Diet therapy in a MI patient should start at what LDL cholesterol level
A.100mg/dl
B.130mg/dl
C.160mg/dl
D.190mg/dl
Ans. A
SURGERY
105. 'Flower vase' appearance in IVP is seen in
A.Poly cystic kidney disease
B.Horse Shoe Kidney
C.Hydronephrosis
D.Ectopic kidney
Ans. B

106. Comma shaped calcification in soft tissues is seen with

A.Armillifer	
B.Loa Loa	
C.Cysticercus cellulosae	
D.Guinea worm	
Ans. A	
107. A T2 tumor of the oral cavity near the mandible is best treated with	
A.Radiotherapy	
B.Chemotherapy	
C.Surgery	
D.Laser ablation	
Ans. C?	
108. Commonest type of hypospadias is	
A.glandular	
B.penile	
C.coronal	
D.scrotal D.scrotal	
Ans. A	
109. Which of the following is not a feature of Thrombo Angitis Obliterans	
A.it usually occurs before the age of 50 years	
B.lower limbs are affected before upper limbs	
C.there is associated phlebitis	
D.femoral artery is involved	
Ans. D	
110. A 30 year old women is accidently found to have a wide mouthed Meckel's-diverticulum	

A.Usually follows a viral infection
B.There is increased radio iodine uptake
C.Initial hyperthyroid state
D.Anti thyroids are of no use
Ans. B
115. Which of the following test is used to detect perforator incompetence in varicose veins
A. Trendelenberg test
B. Fegan's test
C. Morissey's test
D. Homan's test
Ans. B
116. Interruption of Inferior venacava is not indicated in
A.multiple septic emboli
B.multiple small peripheral emboli
C.when anticoagulation is contraindicated
D.lleo femoral thrombosis
Ans. C
117. Which of the following salivary gland tumors shows perineural spread
A.Warthin's tumor
B.adenoid cystic carcinoma
C.carcinoma in pleomorphic adenoma
D.mucoepidermoid carcinoma
Ans. B
118. Prolonged intake of refined foods leads to which of the following carcinoma

A.stomach
B.gall bladder
C.colon
D.pancreas
Ans. C
119. The X-ray finding which helps to distinguish Hirschsprung's disease from congenital mega colon is
A.Delayed evacuation of barium
B.Air fluid levels
C.Presence of a transition zone
D.Dilated bowel loops
Ans. C
120. Which of the following is not a feature of a healthy healing ulcer
A.Sloping edge
A.Sloping edge B. Undermined edge
A.Sloping edge B. Undermined edge C. Serous discharge
A.Sloping edge B. Undermined edge
A.Sloping edge B. Undermined edge C. Serous discharge D. Reddish base
A.Sloping edge B. Undermined edge C. Serous discharge
A.Sloping edge B. Undermined edge C. Serous discharge D. Reddish base
A.Sloping edge B. Undermined edge C. Serous discharge D. Reddish base
A.Sloping edge B. Undermined edge C. Serous discharge D. Reddish base Ans. B
A.Sloping edge B. Undermined edge C. Serous discharge D. Reddish base Ans. B 121 What is the management of a low, straight, 2cm long peri anal fistula
A.Sloping edge B. Undermined edge C. Serous discharge D. Reddish base Ans. B 121 What is the management of a low, straight, 2cm long peri anal fistula A. fistulectomy
A.Sloping edge B. Undermined edge C. Serous discharge D. Reddish base Ans. B 121 What is the management of a low, straight, 2cm long peri anal fistula A. fistulectomy B. seton repair
A.Sloping edge B. Undermined edge C. Serous discharge D. Reddish base Ans. B 121 What is the management of a low, straight, 2cm long peri anal fistula A. fistulectomy B. seton repair C. proximal colostomy

122. Graft us	sed in infra inguinal bypass is
A. PTFE	
B. Dacron	
C. Autologous	vein
Ans. C	
123. Best tre	eatment for external hemorrhage from an extremity is
A. elevation of	the limb
B. proximal tou	urniquet
C. direct pres	sure
D. ligation of th	ne bleeding vessel
Ans. C	
124. Investig	ation of choice for Posterior urethral valve is
A. Retrograde	e cystourethrogram
B. MCU	
C. IVP	
D. USG	
Ans. B	
125. Most viru	us associated malignancy is
A. Carcinoma	a cervix
B. Burkitt's ly	ymphoma
2.20111100	

126. Most common age group of benign cystic teratoma is

'S	
s involving head face and trunk constitutes how much percentage	
Reproductive Rate of 1 implies a Couple Protection Rate of	
Reproductive Rate of 1 implies a Couple Protection Rate of	
Reproductive Rate of 1 implies a Couple Protection Rate of	
Reproductive Rate of 1 implies a Couple Protection Rate of	
Reproductive Rate of 1 implies a Couple Protection Rate of	
Reproductive Rate of 1 implies a Couple Protection Rate of	
Reproductive Rate of 1 implies a Couple Protection Rate of	
Reproductive Rate of 1 implies a Couple Protection Rate of www.aippg.com	
www.aippg.com	
www.aippg.com discuss questions at message board at aippg.com	
www.aippg.com discuss questions at message board at aippg.com or of Japanese Encephalitis in South India is	
www.aippg.com discuss questions at message board at aippg.com or of Japanese Encephalitis in South India is itaneorhyncus	
www.aippg.com discuss questions at message board at aippg.com or of Japanese Encephalitis in South India is itaneorhyncus	
	s involving head face and trunk constitutes how much percentage

B. 0.5mg
C. 0.2 mg
D. 0.7mg
Ans. B
131. Which of the following is true about Cohort study
A.incidence can be calculated
B.it is from effect to cause
C.it is inexpensive D.shorter time than case control
D.Shorter time than case control
Ans. A
132. Which of the following diseases is not included in international health regulations
A. plague
B. yellow fever
C. cholera
D. polio
Ans. D
133. The size of sand particle in slow sand filter is
A. 0.1 -0.2 mm
B. 0.2-0.3 mm
C. 0.3-0.4 mm
D. 0.4-0.5 mm
Ana B
Ans. B
134. What is the potassium concentration in WHO ORS solution
A. 10meq

B. 20meq
C. 30meq
D. 40meq
Ans. B
135. In the surveillance for Acute Flaccid Paralysis, the age group that is included is below
A. 5yrs
B. 12yrs
C. 8yrs
D. 16yrs
Ans. B?
136. Which of the following is not monitored in malaria surveillance now
A. ABER
B. Infant parasite rate
C. Annual parasite incidence
D. Slide positivity rate
Ans. B
40 7 William
137. Which of the following is true about Botulism
A.high fever
B.brisk reflexes
C.salivation
D.sore throat
Ans. D

138. What is the BMI(body mass index) of a male with weight 45kg and height 1.5m
A.19
B.20
C.21
D.18
Ans.B
139. Which of the following is used to destroy algae in water
A. Copper sulphate
B. Pottassium permanganate
C. Hypochlorite
D. Bleaching powder
Ans. A
140 Chilymannya vima ia tuonamittad hy all the following magazitaes avent
140. Chikungunya virus is transmitted by all the following mosquitoes except A. Culex
B. Anopheles
C. Aedes
D. Mansonoides
Ans. B
141. The WHO criteria for TB control means
A.Incidence of infection in cheldren less than 5yrs is <1%
Ans. A
142. Validity of a screening test includes all except

A.sensitivity

B.specificity
C.repeatability
D.accuracy D.accuracy
Ans. C
143. Which of the following is not sexually transmitted
A. Entameba histolytica
B. Giardia lamblia
C. Trichomonas vaginalis
D. Leishmania brasiliensis
Ans. D
144. According to WHO the minimum number of antenatal visits to prevent maternal mortality is
A.3
B.6
C.9
D.12
Ans. A
145. What is the definition of blindness according to WHO
A.vision less than 3/60
Ans. A
146. Which of the following is not a priority vaccine for the first year of life
A.Hib
B.Hepatitis B
C.DPT

Ans. B
147. What is the incubation period of vaccine strain of measles virus
A. 7days
B. 10days
C. 14days
D. 18days
Ans. A
148. PQLI does not include
A.Infant Mortality rate
B.Gross national Product
C.Litreacy rate
D.Life expectancy at 1 year of age.
Ans. B
149. Which of the following rates is not only an indicator of mortality but also of the living standard of a community
A.IMR
B.PNMR
C.MMR
Ans. A
150. Which of the following is a parametric test of significance
A. U test
B. t-test

. 1.	components of Primary Health	Care except		
A.providing	essential drugs			
B.suppleme	ntary nutrition			
C.treatment	of locally endemic diseases and m	nor ailments		
D.prevention	of locally endemic diseases			
Ans. B				
	ard Normal deviate is given by th	e formula		
A.x-x/s				
B.(x-`x)2/s				
Ans. A				
153. The m	nimum period of treatment for r	aultibacillary lep	rosy is	
A. 1yr				
B. 2yrs				
C. 6months				
D. 9months				
Ans. B				
154. Relati	re risk is assessed on the basis of			
A. Strength	of association			
B. Possibili	у			
C. Dose resp	onse			
Ans. A				

155. Median incubation period means
A. Time for 50% cases to occur
B. Time between primary case and secondary case
C. Time between onset of infection and period of maximum infectivity
Ans. A
156. In census literacy rate is assessed by
A.attended literacy classes for one year
B.ability to write signature
C.ability to read and write
Ans. C
157. Ringer lactate does not contain
A. Sodium
B. Potassium
C. Chloride
D. Bicarbonate
Ans. D
150 Sielynege henefit in ESI is fon herr many dave
158. Sickness benefit in ESI is for how many days
A. 51
B. 61
C. 91
D. 71

ORTHOPEDICS

Ans. C

159. Rigid flat foot is not seen in	
A. Osteo arthritis	
B. rheumatoid arthritis	
C. peroneal spasm	
D. congenital tarsal fusion	
Ans. A	
160. What is the diagnostic radiological finding in skeletal flurosis	
A. sclerosis of sacroiliac joint	
B. interroseous membrane ossification	
C. osteosclerosis of vertebral body	
D. osssification of ligaments of knee joint	
Ans. D?	
161. Which of the following childhood disorders is a common differential diagnosis of osteomye	litis
A.chondrosarcoma	
B.Ewing's sarcoma	
C.osteosarcoma	
Ans. B	
162. A segmental compound fracture of tibia with 1 cm skin wound is classified as	
A.Type I	
B.Type II	

$http://www.aippg.com/aippgjipmer2000.htm[12/09/2011\ 18:58:06]$

C.Type IIIA

D.Type IIIB

Ans. A?

A. standing	
B. sitting	
C. lying flat	
D. lying on one side	
Ans.	
164. What is the position of lower limb in anterior dislocation of hip	
A.flexion adduction and internal rotation	
B.flexion adduction and external rotation	
C.flexion abduction and internal rotation	
D.flexion abduction and external rotation	
Ans. D	
165.Which of the following is not a complication of Colle's fracture	
A.Sudek's osteodystrophy	
B.Non Union	
C.Shoulder stiffness	
D.Malunion	
Ans. B	
Ans. B 166. Median nerve involvement is most common with	
166. Median nerve involvement is most common with	

D. olecranon fracture

Ans. B
167. Earliest bone to ossify is
A. Clavicle
B. Tibia
C. Sternum
D. Ribs
Ans. A
ENT
168.Bezold's abscess is seen at
A.petrous tip
B.Mastoid tip
C.digastric triangle
D.subdurally
Ans. B
169. Which of the following is not a feature of Rhinosporidiosis
A.Bleeding polyp
B.Russel bodies are seen
C.Oral Dapsone is useful in treatment
D.bleeding is present
Ans. B
170. In a patient with hypertrophied adenoids the voice abnormality that is seen is
A.rhinolalia clausa
B.rhinolalia aperta

PMER 2000	
	C.hotpotato voice
	Ans. A
	171. Abductor of the vocal cord is
	A.lateral cricoarytenoid
	B.cricothyroid
	C.posterior cricoarytenoid
	Ans. C
	172. Cottel's test is used to test the patency of the nares in
	A.Atrophic rhinitis
	B.Rhinosporidiosis
	C.Deviated nasal septum
	D.Hypertrophied inferior turbinate
	Ans. C
	173. Which of the following is not seen in Menier's disease
	A.vertigo
	B.tinnitus
	C.conductive deafness
	Ans. C
	174. Which of the following ECG finding is associated with congenital deafness
	A.delta wave
	B.long QT

(C.short PR interval
4	Ans. B
	175. Which among the following is not true about otosclerosis
,	A.hearing better in louder conditions
]	B.Eustachian tube is always abnormal
(C.tympanic membrane is normal
	D.bilateral progressive conductive deafness
	Ans. B
	176. For Grommet tube insertion in serous otitis media, the incision on tympanic membrane is made on
	A.anteroinferior quadrant
]	B.anterosuperior quadrant
(C.posterosuperior quadrant
ı	D.posteroinferior quadrant
	Ans. A
	177. What is the symptom of a person with unilateral abductor paralysis
	A.dyspnea on exertion
]	B.transient hoarseness
(C.husky voice
	D.inspiratory stridor
4	Ans. B
	178. Regarding acute vestibular neuronitis all are true except
	A.tinnitus and vertigo developing over 1-2 weeks
4	A.thinitus and vertigo developing over 1-2 weeks

C.spontaneous nystagmus is present
D.usually follows an upper respiratory tract infection
Ans. B
179. Most common complication of tracheostomy is
A.pneumothorax
B.surgical emphysema
C.injury to the large vessels
D.injury to esophagus
Ave. B
Ans. B
EYE
180. Cherry red spot in retina is a feature of
A.Infantile Gaucher's disease
B.Niemann Pick disease
C.Fabry's disease
Ans. B
181. Preganglionic and post ganglionic Horner's syndrome are differentiated by application of
A.Atropine
B.Pilocarpine
C.Timolol
D.Hydroxy amphetamine

Ans. D 182. Axial proptosis is caused by A. blow out fracture of the orbit B. maxillary tumor invading the orbit C. frontal mucocele D. optic glioma Ans. D 183. Which of the following is used for treatment of myopia A. Nd YAG laser B. Excimer laser C. Argon laser D. Hormium laser Ans. B 184. Sun flower cataract is seen in A.Blunt trauma **B.**Diabetes C.Chalcosis D.Argyriosis Ans. C 185. Steroid may be used in the treatment of which of the following type of herpes keratitis A. Superficial punctate keratitis B. Dendritic ulcer

C. Geographic ulcer

D.	. Disciform keratitis
Aı	ns. D
	86. Which of the following is the cause of blindness in partial retinal branch vein ecclusion
A	Cystoid macular edema
	. Macular hemorrhage
C.	. Vitreous hemorrhage
Aı	ns. A
18	87. Miotics are useful in which type of squint
A	Accomodative squint
В	. Paralytic squint
C	. Divergant squint
D.	. Congenital squint
Aı	ns. A
18	88. Extra capsular extraction of lens is not possible in
A	hypermature cataract
	. immature cataract
	. lens subluxation
D.	. developmental cataract
Aı	ns. C
18	89. KF ring in Wilson's disease is seen at the level of

A. Deschmet's membrane
B. epithelium
C. endothelium
D. stroma
Ans. A
190. Treatment of congenital dacryocystitis is
A.dacryocystectomy
B.hydrostaticmassage
C.probing and syringing with antibiotics
D.dacryocystorhinostomy
Ans. B
191.Cattle truck appearance on fundus examination is a feature of
A.CRVO
B.Incomplete CRAO
C.Incomplete CRVO
D.Hypertensive retinopathy
Ans. B
192. Whorled keratopathy is seen with the use of
A. Digoxin
B. Amiodarone
C. Ethambutol
Ans. B? PSYCHIATRY

193. Reversible dementia is a feature of
A.Alzheimer's disease
B.Pick's disease
C.Multiinfarct dementia
D.Hypothyroidism
Ans. D
194. Which of the following is not a classical symptom of depression
A.altered sleep pattern
B.weight loss
C.guilt
D.decreased apettite
Ans. C?
195. Psychomotor symptoms are associated with which type of schizophrenia
A.hebephrenic
B.catatonic
C.paranoid
D.simple
Ans. B
196. Which of the following is a first rank symptom in Schizophrenia
A.perceptional delusions
B.thought insertion
C.perceptional hallucinations
ALB B.C.
AIPPG
197. Which of the following is not seen in Korsakoff's syndrome

A.clear consciousness
B.inabiliity to learn new things
C.hallucinations
D.confabulation
Ans. C
198. Wernicke Korsakoff's syndrome is due to the deficiency of which of the following
A.Pyridoxine
B.Thiamine
C.Vitamin B12
D.Riboflavin
Ans. B
199. The type of treatment which can be used for mental retardation is
A.Psychoanalysis
B.Family therapy
C.Transaction analysis
D.Rapid emotive treatment and response
Ans.
200 da Javu phanamanan maans
200. deJavu phenomenon means A feeling that familiar things look unfamiliar
A.feeling that familiar things look unfamiliar B.individual feels that he knows the surroundings even though he is new to it
Diffusional rees that he knows the surroundings even though he is new to it
Ans. B
SKIN
201. Condyloma accuminatum is produced by which type of papilloma virus

A.HPV 6-16
B.HPV 6-11
C.HPV 16-18
D.HPV 11-18
Ans. B
202. Herald patch is seen in
A.pityriasis rosea
B.lichen planus
C.DLE
Ans. A
203. Which of the following is not a pyoderma
A.Furuncle
B.Ecthyma
C.Pyoderma gangrenosum
D.Carbuncle
Ans. C
204 Tuestment of chaice for discominated concessed infection is
204.Treatment of choice for disseminated gonococcal infection is
A.penicillin B.ceftriaxone
D.CEILIIAAUTE
Ans. B
205. Epidemic tenia capitis is caused by
A.Trichopyton mentagrophytes
B.Trichophyton rubrum
C.Microsporum audoni

Ans. C
206. Scabies in children differs from that in adults in that it affects
A.webspace
B.face
C.genitalia
D.axilla
Ans. B
207. A smear from a genital lesion shows Donovan bodies. The diagnosis is
A.Lymphogranuloma venerium
B.Chancroid
C.Granuloma inguanale
Ans. C
208. Photosensitivity is seen in all except
A. SLE
B. Xeroderma pigmentosa
C. Poephyria cutanea tarda
D. Pseudoxanthoma elasticum
Ans. D
ANAESTHESIA
209. Which of the following induction agent is used to produce a 'street-fit' person following surgery
A.midazolam
B.propofol
C.alfentanyl

D.thiopentone
Ans. B
210. Which of the following reacts with Soda lime in anaesthetic circuits
A.trichloroethylene
B.isoflurane
C.halothane
D.methoxyflurane
Ans. A
Alis. A
211. Which of the following anesthetics sensitizes the heart to catecholamines
A.Halothane
B.Isoflurane
C.Enflurane
Ans. A
Aus. A
212. Thiopentone sodium has a short duration of action because
A.it is rapidly metabolized
B.it is rapidly redistributed
Ans. B
213. In emergency caesarian section rapid induction of anesthesia is done to
A.prevent gastric aspiration
B.prevent fetal depression
C.to decrease awareness
Ans. A

PEDIATRICS
all india pre pg inc (A I P P G)
214. In meconium aspiration syndrome all of the following are true except
A.there is always respiratory distress
B.steroids are not useful
C.ECMO may be useful
Ans. A
215. What is the percentage of steroid responders in a case of Minimal Change disease
A.65%
B.75%
C.85%
D.95%
Ans. D
216. At what age a child is able to state correctly his name and sex
A.24months
B.36months
C.30months
D.42months
Ans. A?
217. Which of the following reflexes is present at birth
A.knee jerk
B.ankle jerk
C.biceps jerk
D.triceps jerk

218. Swollen cherry red lip with strawberry tongue is a feature of

A.Kawasaki disease

B.Scarlet fever

Ans. A

219. Which of the following will not lead to decrease in cell mediated immunity

A.protein energy malnutrition

B.zinc deficiency

C.selenium deficiency

D.iron deficiency

Ans. C

220. In Phenylketonuria all are true except

A.EEG abnormality in 50% of cases

B.convulsion in 25% of cases

C.Blood is drawn for testing immediately after birth

D.profuse vomiting

Ans. C

221. A 15 month old child is able to do all the following except

A.crawl upstairs

B.make a tower of 5 cubes

C.name familiar objects

D.point to familiar things

Ans. B

GYNAE & OBST.

222. Which of the following is the commonest cause of urethritis with leucorrhea
A.Chlamydia trachomatis
B.H.vaginalis
C.Trichomonas
D.Candida

Ans. A

223. A pregnant women presents with a placenta praevia of a major degree. The fetus is malformeD. Which of the following will be the best line on management

A.cesarian section

B.oxytocin drip

C.rupture of membranes

D.instillation of PG E2

Ans. A

224. Transverse lie is most likely to occur in

A.subseptate uterus

B.uterus didelphys

C.hypoplastic uterus

D.unicornuate uterus

Ans. A

www.aippg.com

225. Osiander's sign means

- A. Pulsation in the lateral vaginal fornix
- B. Bluish colour change in the vagina
- C.Softening of the cervix
- D.On bimanual palpation the fingers can be approximated as if nothing is in between

Ans. A
226. Which of the following does not cross placenta
A.heparin
B.propranolol
C.warfarin
Ans. A
227. Magnesium sulfate as an uterine relaxant is contraindicated in following except
A.premature rupture of membrane
B.intrauterine infection
C.myasthenia gravis
D.renal failure
Ans. B
228. Anti epileptic agent given in pregnancy is
A.pnenytoin
A.phenytoin B.sodium valproate
B.sodium valproate
B.sodium valproate C.carbamazepine
B.sodium valproate C.carbamazepine
B.sodium valproate C.carbamazepine D.lamotrigene
B.sodium valproate C.carbamazepine D.lamotrigene
B.sodium valproate C.carbamazepine D.lamotrigene Ans. D 229. A pregnant woman with Mitral stenosis is most likely to undergo failure in which
B.sodium valproate C.carbamazepine D.lamotrigene Ans. D 229. A pregnant woman with Mitral stenosis is most likely to undergo failure in which period
B.sodium valproate C.carbamazepine D.lamotrigene Ans. D 229. A pregnant woman with Mitral stenosis is most likely to undergo failure in which period A.16wks

Ans. D	
230. CA-125 is the tumor marker for	
A.colon	
B.ovary	
Ans. B	
231. Incidence of scar rupture in a pregnant lady with previous LSCS is	
A. 0.2	
B. 0.5	
C. 0.7	
D. 0.9	
Ans.	
OOO Kamadana af Tamada aan daana 'a	
232. Karyotype of Turner's syndrome is	
A. XO	
B. XX	
C. XXY	
D. XY	
Ans. A	
233. What is true about shoulder presentation	
r-	
A. Ccord prolapse is common	
A. Ccord prolapse is common	
A. Ccord prolapse is common B. 3rd degree perineal tear is common	
A. Ccord prolapse is commonB. 3rd degree perineal tear is commonC. Deep transverse arrest can occur	

	iable deceleration indicates
A.head c	ompression
B.cord co	ompression
C.fetal h	ypoxaemia
D.materna	al sedation
Ans. B	
235. Reg	garding monozygotic twins which of the following is not true
A. USG	is more useful in the first half of pregnancy
B. sex di	scordance can occur rarely
C. alway	s monochorionic
D. more c	common following ovulation induction
Ans. C	
236. The	e placenta is formed from
A.decidu	a basalis
B.decidu	a vera
C.chorio	n levae
D.decidua	a capsularis
Ans. A	
237. The	e level of hCG is maximum during which day of pregnancy
A.50-60	
B.60-70	
C.70-80	
D.80-90	

238. Failure rate of tubal sterilization is one in
A. 100
B. 200
C. 500
D. 1000
Ans. B
239. Which cervical fibroid is most likely to cause urinary retention
A.Anterior
B.Posterior
C.Submucous
D.Subserous
Ans. A
240. Fetal lung maturity is assessed by all the following except
A. Lecithin sphingomyelin ratio
B. Nile blue sulfate test
C. Nitrazine paper test
D. Creatinine estimation of amniotic fluid
Ans. C
Alls. C
241. If a patient comes with complaints of post dated pregnancy what is the first thing that you will do
A. USG
B. NST
C. Review the menstrual history once more
D. X-ray abdomen
Ans. C
242. First trimester USG is not indicated in

A.Hydramnios	
B.Hyper emesis gravidarum	
Ans. A	
243. Parkland formula for burns is for	
A.Ringer lactate	
B.glucose saline	
C.Normal saline	
Ans. A	
244 Donosovia millioi in gosu in	
244. Paracusis willisi is seen in	
A.stapedial fixation B.ASOM	
B.AGOIVI	
Ans. A	
245. Mesonephric duct remnant seen in anterolateral vaginal wall is	
A.Gartner's cyst	
B.endometriotic cyst	
B.endometriotic cyst C.Inclusion cyst	
C.Inclusion cyst Ans. A	
C.Inclusion cyst	
C.Inclusion cyst Ans. A RADIOLOGY	
C.Inclusion cyst Ans. A RADIOLOGY 246. Which among the following is least likely to be affected by radiation	
C.Inclusion cyst Ans. A RADIOLOGY 246. Which among the following is least likely to be affected by radiation A.skin	
C.Inclusion cyst Ans. A RADIOLOGY 246. Which among the following is least likely to be affected by radiation A.skin B.muscle	
C.Inclusion cyst Ans. A RADIOLOGY 246. Which among the following is least likely to be affected by radiation A.skin	

Ans. B
247. Bull's eye lesion in ultrasonography is seen in
A. Candidiasis
B. Aspergillosis
C. Sporotrichosis
D. Cryptococcosis
Ans. A
248. Unit of absorbed dose of radiation is
A.Becqueral
B.Gray
C.Stewart
D.Roentgen
Ans. B
249. Which of the following is a characteristic radiological finding in neonatal necrotizing enterocolitis
A. Gas in the portal system
B. Gas in the intestinal wall
2, 640 14 416 1416 54144 7414
C. Pneumoperitoneum
C. Pneumoperitoneum
C. Pneumoperitoneum
C. Pneumoperitoneum D. Air fluid levels
C. Pneumoperitoneum D. Air fluid levels
C. Pneumoperitoneum D. Air fluid levels Ans. B
C. Pneumoperitoneum D. Air fluid levels Ans. B 250. Sign of contour is seen in
C. Pneumoperitoneum D. Air fluid levels Ans. B 250. Sign of contour is seen in A. Ulcerative colitis

www.aippg.com

Med PG Entrance

Made Easy

Embedded Secure Document

The file http://www.aippg.com/pg_pdf/JIPMER2003-AIPPG.pdf is a secure document that has been embedded in this document. Double click the pushpin to view.





Recollected questions of PGI DECEMBER 2001

Beta Version, send corrections to contribute@aippg.com

Anatomy

- 1. Cystic artery is a branch of
 - a. Common hepatic
 - b. Right hepatic
 - c. Left hepatic
 - d. Gastroduodenal
 - e. Left gastric
- 2. Stomach is supplied by
 - a. Short gastric artery
 - b. Left GA
 - c. Sup pancreaticoduodenal
 - d. Right G epiploieic
 - e. Inf pancreatico duodenal
- 3. regarding pituitary gland
 - a. sphenoidal air sinus lie inf to it
 - b. supplied by ICA
 - c. sept from third ventricle by pars art
 - d. lies within the sella turcica
 - e. hangs down from 3rd ventricle
- 4. true about trachea is
 - a. lies post to oesophagus
 - b. cranine reach to T6 in deep respi
 - c. left bronchus is wide & obtuse than right
 - d. arch of aorta is anterior to trachea
 - e. supplied by branch of vagus nerve
- 5. true about female pelvis A/E
 - a. acute suprapubic angle
 - b. wide and shallow true pelvis
 - c. narrow sacrosciatic notch
 - d. gracious and lighter bone
- 6. physiological calcification is seen in
 - a. choroid plexus
 - b. pineal gland
 - c. lens
 - d. basal ganglion
- 7. tracts of post column
 - a. spino rubral
 - b. tract of gracilis
 - c. spino cerebellar
 - d. lat spinothalamic
 - e. tract of cuniatus

Physiology

- 8. BMR in a 40 kg man is
 - a. 1000 K
 - b. 1500 K

- c. 2000 K
- d. 2500 K
- e. 3000 K
- 9. True about BMR
 - a. starvation decreases BMR by 50%
 - b. starvation increases BMR
 - c. independent of hormonal influence
 - d. independent of energy expenditure
- 10. All hormones increase after trauma
 - a. Adrenaline
 - b. Insulin
 - c. ACTH
 - d. Glucagon
 - e. Aldosterone
- 11. Ca+2 metabolism organs do not take part
 - a. Skin
 - b. Lung
 - c. Spleen
 - d. GIT
 - e. Renal
- 12. thyroxin is carried by
 - a. globulin
 - b. pre albumin
 - c. transferrin
 - d. ceruloplasmin
 - e. albumin
- 13. hyperkalemia is seen in
 - a. in sec mets to bone
 - b. m.myeloma
 - c. hyper parathyroidism (primary)
 - d. thyrotoxicosis
- 14. functions of basal ganglion
 - a. co-ordination of sensory function
 - b. co-ordination of motor function
 - c. planning and motor co-ordination
 - d. short term memory
- 15. CO2 retention is seen in
 - a. Mountain climbing
 - b. CO poisoning
 - c. Respi failure
 - d. Lung failure
 - e. Drowning

Biochemistry

- 16. all are used for separating protein acc to size
 - a. iron exchange chromatograph
 - b. high performance chromatograph
 - c. affinity chromatograph
 - d. SDS poly ceramide gel electrophoresis
 - e. Electrophoresis
- 17. reducing sugar in urine found in
 - a. fanconis
 - b. lactose intolerance
 - c. galactosemia
 - d. phenylketonuria

- e. salicylate poisoning
- 18. western blot test is
 - a. for proteins using nitrocellulose
 - b. for DNA
 - c. for RNA
 - d.
- 19. Gluconeogenic key enzymes are
 - a. Pyruvate carboxylase
 - b. Fructose 1,6 biphosphate
 - c. phosphoglucomutaze
- 20. phopholipid in cell have following functions except
 - a. cell-cell recognition
 - b. signal transduction
 - c. DNA repair
- 21. iron containing enzymes
 - a. peroxidase
 - b. SOD
 - c. Glutathione peroxidase
 - d. Cytochrome
- 22. gene therapy technic used
 - a. electrofocussing
 - b. electrooperation
 - c. intranuclesr injection
- 23. Regulation of TCA Cycle is by
 - a. ATP
 - b. Acetyl coA
 - c. CoA
 - d. Citrate
 - e. NADH
- 24. True about genes coding for light & heavy chains
 - a. ****
 - b. *****
- 25. Egg shell calcification seen in
 - a. Silicosis
 - b. Sarcoidosis
 - c. Bronchogenic Carcinoma
- 26. Palindrome is
 - a. highly repetitive
 - b. local symmetry
 - c. local asymmetry
 - d. site of action of restriction endonuclease

Pathology

- 27. Nephrotic syndrome occurs in
 - a. gold
 - b. Amphotericin B
- 28. Renal vein thrombosis seen in
 - a. MCP
 - b. Membranous
 - c. Amyloid
 - d. Post streptococcal GN
 - e. HUS
- 29. pericarditis is seen in all except
 - a. amidrione
 - b. procainamide

- c. brytellium
- d. methyserzide
- e. hydralizine
- 30. all of the following pigments are seen in hepatocytes except
 - a. iron
 - b. bile pigments
 - c. lipofuschine
 - d. pseudomelanine
 - e. malaria pigments
- 31. von villibrand disease is diagnosed by
 - a. BT
 - b. APTT
 - c. APTT + BT + VIIIc: roc cofactor
 - d. Prothrombin time
 - e. CT
- 32. multiple mycloma shows
 - a. preformed increase B cell in marrow
 - b. B cell in settle in pl marrow
- 33. vegetation of RHD
 - a. along closure of values
 - b. calcification of mitral annular ring
 - c. monoclonal proliferation of B cell in matured state
 - d. monoclonal proliferation of B cell in early stage
- 34. AFP- is increased in
 - a. Ca prostate
 - b. Ca liver
 - c. Ca colon
 - d. Ca lung
 - e. Germ cell tumor
- 35. mitochondrial abnormality
 - a. oncocytomas
 - b. mitochondrial dystrophies
- 36. glycogen storage disease are
 - a. von gerkeis
 - b. fabrys
 - c. macarld's
 - d. krabbes
- 37. rib notching is seen in
 - a. marfans syndrome
 - b. coarctation of aorta
 - c. blalock Taussing shunt
 - d. Aneurysm arch of aorta
- 38. klinefelter syndrome
 - a. 47 XXY
 - b. mental retardation
 - c. hypogonadism
 - d. FSH
- 39. turner syndrome true is
 - a. XO
 - b. Cubitus valgus
 - c. Subnormal intelligence
 - d. Streek ovaries
 - e. Shield chest with ill develop breast
- 40. gene imprinting is
 - a. paternal slicing
 - b. maternal slicing

- c. prader villi syndrome
- d. angelmans syndrome
- 41. features of mesothelioma
 - a. Microvilli
 - b. Desmosomes
- 42. True about Bronchiolitis obliterans
 - a. protinaceous exudates
 - b. fibrinous exudates
- 43. Following are true of Sarcoma botyroides
 - a. c layer seen
 - b. grape like appearance
 - c. associated with DES consumption in pregnancy
- 44. Thrombotic microangiopathy most likely resembles
 - a. Diabetes
 - b. Malignant Hypertension
 - c. Acute Graft rejection

Pharmacology

- 45. cefepine
 - a. is a IVth generation cephalosporin
 - b. on O.d dose
 - c. Pro drug
 - d. Dose decreases in liver failure
 - e. Active against pseudomonas
- 46. b-blocker + CCB causes
 - a. AV block
 - b. hypotension
 - c. Ppt CCF
- 47. in acute severe asthma which can be given to induce sleep
 - a. nitrazepam
 - b. morphine
 - c. phenobarbitone
 - d. choral hydrate
 - e. all hypnotics are safe
- 48. mefiprestone is
 - a. also called RU-486
 - b. it is a non steroid 21 progestone
 - c. used as inter captive
 - d. used for menstrual regulation
- 49. teratogenic drugs are
 - a. heparin
 - b. warfarin
 - c. phenytoin
 - d. valproate
 - e. steroids
- 50. safe in pregnancy
 - a. Rmy
 - b. INH
 - c. Ethambutol
 - d. Streptomycin
 - e. pyrizinamide
- 51. K + sparing diuretics
 - a. Amiloride
 - b. Spironolactone
 - c. Triamterene
- 52. metabolic alkalosis is caused by

- a. acetazolomide
- b. spironolactone
- c. bemetemide
- 53. NO is
 - a. Vasoconstrictor
 - b. Used in pul HTN
 - c. Sympathomimetics
 - d. Decreases MAC of desoflurane
- 54. methicillin resistant staph is treatment by
 - a. vancomycin
 - b. ampicillin clavulonic acid
 - c. cephalosporins
 - d. ciprofloxacillin
 - e. naladixic acid
- 55. Drugs used in attention deficit disorder
 - a. Imipramine
 - b. Methylphenidate
 - c. Amphetamine
- 56. Drugs effective against S typhi
 - a. Tetracycline
 - b. Clotrimazole
 - c. Ciprofloxacin
- 57. Drugs causing pigmentation
 - a. Minocycline
 - b. Clofazamine
 - c. R Cin
 - d. Phenytoin
 - e. Hydroxyurea

Microbiology

- 58. young male presents with diarrhoea and pus cells, following causes
 - a. E.toxigenic coli
 - b. E.invasive coli
 - c. Shigella
 - d. V.cholera
 - e. El-tor cholera
- 59. true about anthrax
 - a. humans are relatively resistant
 - b. less no of spores sufficient for pulmonary anthrax
 - c. primarily disease of carnivorous animals
 - d. mac fadyen reactions is characteristic capsular swelling reactions
- 60. all are zoonotic except
 - a. brucellosis
 - b. leptospirosis
 - c. anthrax
 - d. typhoid
 - e. Q-fever
- 61. taxonomically this is a bacteria
 - a. chlymidia
 - b. rickettsia
 - c. bacteriophage
 - d. prion
 - e. mycoplasma
- 62. staphylocci found in stools in large number in
 - a. staph food poisoning
 - b. TSS

- c. Ischiorectal abscess
- d. Is a normal phenomenon
- e. As a commensal
- f. Pseudomembraneous colitis
- 63. culture of causative organisms from lesion can be done from
 - a. diptheria from myocarditis
 - b. meningoccus from skin lesions (pustules)
 - c. CSF in tetanus
 - d. Staph from rheumatic valve
- 64. hydatid cyst is caused by
 - a. E. granulosus
 - b. E.multilocularis
 - c. T.solium
 - d. T.saginata
- 65. larva in stool are seen in case of
 - a. A.duodenale
 - b. N.Americans
 - c. Strongyloides
 - d. Trichuris trichura
- 66. chlamydia is cultured in
 - a. Hel 2
 - b. Hela
 - c. Me Coy cell
 - d. kidney
 - e. human fibroblast
- 67. di george syndrome shows
 - a. decreased T cells in paracortial areas of lymp node
 - b. decreased t cells in red pulp
 - c. facial dymorphim
- 68. secretory IgA
 - a. by epithelial cells
 - b. by plasma cells
- 69. Media for TB Bacilli are
 - a. LJ medium
 - b. Dorset

Forensic

- 70. Pin point pupil is seen in
 - a. Morphine
 - b. OP poisoning
 - c. Dhatura poisoning
- 71. PM staining disappears on
 - a. 2-3 days
 - b. 3-4 days
 - c. 12-24 hrs
 - d. merges with putrefaction
- 72. paraphillia is
 - a. bisexuallity
 - b. bestiality
 - c. fretturism
 - d. homosexuality
 - e. sodomascohaism
- 73. strangulation shows
 - a. dribbling of saliva
 - b. froth in the nostril
 - c. ligature mark

- d. bruising and ecchymosis below the ligature mark
- e. cyanosis
- 74. hanging

Medicine

- 75. Consumption of tobacco causes
 - a. buccal cancer
 - b. lung cancer
 - c. bladder
 - d. breast
 - e. cervix
- two important test in a patient with polyuriaand polydipsia of 30 yrs excreting 6 l per day
 - a. water loading
 - b. water deprivation
 - c. urines and plasma osmality
 - d. skull x ray
- 76. gullian-barre syndrome
 - a. proximal motor weakness
 - b. distal motor weakness
 - c. involves facial n
- 77. samtire's triad
 - a. B asthma
 - b. Nasal polyps
 - c. Broncheictasis
 - d. Aspirin hypersentitively
- 78. least diff between systolic BP of both limbs that is abnormal
 - a. 5mm
 - b. 10
 - c. 20
 - d. 40
- 79. NIDDM fundoscopy is done at
 - a. At diagnosis
 - b. 5 yrs after diagnosis
 - c. 10 yrs after diagnosis
- 80. huge cardiomegaly is seen in
 - a. anemia
 - b. pericardial effusion
 - c. multiple valvular diseases
 - d. TOF
 - e. CCF
- 82. B asthma diagnosed by
 - a. Wheeze
 - b. Dypnoea
 - c. CXR
 - d. Reversible airway flow obstruction
- 83. only chemotherapy is treatment in
 - a. lymphoma
 - b. ALL
 - c. Choriocarcinoma
 - d. RCC
 - e. Nephroblastoma
- 84. barter syndrome seen in

- a. hyperkalemia
- b. hyporeninemia
- c. HTN
- d. Hypokalemia
- e. Alkalosis
- 85. In CPR organs systems supported are
 - a. Heart
 - b. Respi
 - c. CNS
 - d. GIT
 - e. Renal

Visit PG entrance message board click here

- 86. what occurs in CPR,injuries seen in all except
 - a. liver rupture
 - b. stomach rupture
 - c. DIC
 - d. Rib#
 - e. Lung rupture
- 87. in emphysema
 - a. lung compliance increased
 - b. FEV1 normal
 - c. Increased VC
 - d. Diffusion capairty decreased
- 88. severe MR is indicated by
 - a. atrial fibrillation
 - b. systemic embolism
 - c. SV3
 - d. Loud S1
 - e. Long murmurs
- 89. In MI done is
 - a. Aspirin
 - b. Heparin
 - c. Alteplase
 - d. Oral anticoagulants
 - e. ACE inhibitors
- 90. parkinsonism is caused by
 - a. bromocriptine
 - b. carbidopa
 - c. haloperidol
 - d. phenothiazines
- 91. lepromatous leprosy
 - a. > 10 lesion
 - b. bilat symmetrical
 - c. Bl + to ++
 - d. Loss of eyebows
 - e. Ear lobules infiltration
- 92. leprosy
 - a. palpable nerves
 - b. hot and moist area involved
- 93. butyomycosis is caused by
 - a. staph aureus
 - b. streptococcus
 - c. sporotrichosis
 - d. Pseudomonads
 - e. Staph epidermidis
- 94. renal failure is caused by

- a. amyloidosis
- b. HUS
- c. Interstitial nephritis
- d. Post step GN
- e. ATN
- 95. IDDM
 - a. Mostly occurs in children
 - b. Need insulin to prevent ketoacidosis
 - c. Predictable inheritance
 - d. Strong family history
- 96. celiac sprue patient can be given
 - a. rice
 - b. rye
 - c. soyabeen
 - d. corn
 - e. barley
- 97. splenectomy patient seen in
 - a. howel jowel bodies
 - b. eosinophilia
 - c. megakaryocytosis
 - d. neutrophilia
 - e. neutropenia
- 98. aplastic anemia leads to
 - a. AML
 - b. Myelodysplastic syndrome
 - c. PNH
- 99. ineffective erythropoiesis is seen in
 - a. iron def
 - b. megaloblastic anemia
 - c. aplastic anemia
 - d. myelodysplastic syndrome
 - e. all anemias
- 100. risk factors for CAD
 - a. smoking
 - b. homocystinuria
 - c. increases HDL
 - d. female is more prone than mal
 - 101. raynaud's disease seen in
 - a. systemic sclerosis
 - b. mixed connective tissue disease
 - c. behcet's syndrome
 - d. reiters syndrome
- 102. renal vein thrombosis seen in
 - a. Membranous glomerulonephritis
 - b. oc
 - c. Amyloidosis
 - d. DIC

Discuss controversial answers at our "question forum"

Paediatrics

- 103. cyanosis is seen in
 - a. TOF
 - b. Eissenmenger's

- c. Tricuspid atresia
- d. VSD
- e. PDA
- f. Coarctation of aorta
- 104. IQ of 50 child can do
 - a. Study upto 8
 - b. Can handle money
 - c. Obey simple instruction
 - d. Recognize family members
 - e. Can look after himself
- 105. post streptocococal GN
 - a. follows throat and skin infection
 - b. antibiotics prevent recurrence
 - c. lead to chronic renal damage
 - d. low compliment level
- 106. hypoglycemia in new born is seen in
 - a. erythroblastosis foetalis
 - b. IUGR
 - c. Macrosomia
 - d. Hypo thyroid
 - e. Hyperthyroid
- 107. genralised seizure can be cause by
 - a. Viral encephalitis
 - b. Hypo natraemia
 - c. Hyperkalemia
 - d. Cavernous sinus thrombosis
 - e. hypokalemia
- 108. hypothyroidism in newborn
 - a. presents as goiter
 - b. decreased level of T4
 - c. prolongation of physiological jaundice
 - d. MC in patient from endemic region
 - e. Can be diagnosed by TSH
- 109. maintained body proportion with decreased bone maturity
 - a. hypothyroidism
 - b. malnutrition
 - c. achondroplasia
 - d. Mariques
- 110. 8 week old child can do
 - a. turn head 180 deg to bright light
 - b. social smile
 - c. hold head in vertical suspension

Ophthalmology

- 111. periphery of retina is seen in
 - a. direct opthalmoscopy
 - b. in direct opthalmoscopy
 - c. + 90 diopter lens
 - d. gold man's lens
 - e. ruby lens
- 112. cornea epithelium is
 - a. str squamous keratinized
 - b. pseudo stratified
 - c. columnar
 - d. transitional
 - e. str-sq non keratinized

113. Advantage of posterior capsule preservation in ECCE

- a. cystoid macular odema
- b. endoopthalmitis
- c. endothelial damage
- d. retinal detachment

114. photoopthalmia done is

- a. saline irrigation
- b. steroids eye drops
- c. reassurance
- d. eye patching

115. cataract is caused by all except

- a. UV waves
- b. Infrared
- c. Microwave radiation
- d. Ionizing radiation
- e. MRI

116. staphylococcal blephritis causes all except

- a. vernal keratoconjunctivitis
- b. phlyctenular conjunctivitis
- c. marginal corneal ulcer
- d. follicular conjunctivitis
- e. predisposes to basal cell Ca

117. chalazion is a

- a. true retension cyst
- b. staphylococcal infection

118. fovea true is

- a. lowest light threshold
- b. highest no of cones
- c. max no of rods
- d. present over optic head
- e. max visual acquity

119. true about dendritic ulcer is

- a. caused by HSV
- b. steroid decreases the severity
- c. oral acyclovir is effective
- d. topical acyclovir is effective
- e. heals spontaneously

120. to reduce infection after cataract surgery best method is

- a. intra op antibiotic
- b. pre Op topical antibiotic
- c. sub corneal inj of antibiotic
- d. post op systemic antibiotic

Anesthesia

121. LMA-laryngeal mask airway

- a. Is used in short neck
- b. For short surgical procedure
- c. Prevent gastric aspiration
- d. Where intubation is CI
- e. Difficult airways

122. headache of dural puncture

- a. prevented by small bore needle
- b. blood patch is treatment of choice at initial stage
- c. early ambulation increases headache
- d. common in old age

- 123. anesthetic with less analgesia
 - a. thiopentone
 - b. ketamine
 - c. NO
 - d. Propofol
 - e. Methohexitone
- 124. CPR drugs used
 - a. Xylocaine
 - b. Adr
 - c. O2
 - d. Magnesium
 - e. noradrenaline

ENT

- 125. fungal sinusitis
 - a. x ray shows hazy opacity
 - b. amp-B is given iv
 - c. surgical removal of fungus
 - d. a niger is most common cause
 - e. aspergillus niger is MC
- 126. recurrent laryngeal has an abberent course
 - a. in carotid sheath
 - b. posterior to inferior thyroid A
 - c. anterior to inferior thyroid art
 - d. between the branches of inferior thyroid
 - e. passes through sternocleidomastoid
- 127. nasophayngeal Ca
 - a. MC is adeno ca
 - b. Arises in fossa of rosenmullar
 - c. RT is treatment of choice
 - d. EBV virus is causative
 - e. Secretory otitis media is a present in adults
- 128. pre cancerous lesion of larynx are
 - a. hyperplastic laryngitis
 - b. lichen planus
 - c. leucoplakia
 - d. papilloma vocal cords
- 129. DNS treatment is done in case of
 - a. Severe DNS
 - b. Severe sinusitis
 - c. With bony spur
 - d. Severe rhinorrhea
 - e. Recurrent epistaxis
- 130. structure seen in indirect laryngoscopy
 - a. pyriformis fossa
 - b. arylenoid cartilage
 - c. lingual surface of epiglottis
- 131. recurrent laryngeal nerve supplies
 - a. cricothyroid
 - b. omohyoid
 - c. vocalis
 - d. post arrytenoid
 - e. Stylopharyngeus
- 132. True about syphilis congenital from present as snuffles
 - a. involves cartilagenous part
 - b. presentation of sec syphilis

c. collapse of nasal bridge

Radiology

- 133. radium emits
 - a. n-rays
 - b. b-rays
 - c. a-rays
 - d. c-rays

PSM

- 134. all are live vaccine
 - a. measles
 - b. BCG
 - c. polio
 - d. rabies
 - e. pertussis
- 135. AIDS defining condition
 - a. Western blot +
 - b. CD4 /CD5 ratio 1
 - c. CD4 <500
 - d. CD4 <200
 - e. Opportunistic infection with TB , P.carini
- 136. Diarrhoea in AIDS is caused by
 - a. Isospora belli
 - b. Microsporidium
 - c. Cryptococcus
 - d. Giardia
 - e. Cryptosporidium
- 137. AIDS WHO defining conditions
 - a. diarrhoea fever weight loss
 - b. generalized lymphadenopathy
 - c. opportunistic infn with TB , P. carini
- 138. central tendencies
 - a. median
 - b. mean
 - c. mode
 - d. std deviation
 - e. range
- 139. blood transfusion transmits
 - a. hep A
 - b. hep B+C
 - c. CMV
 - d. Toxoplasmosis
 - e. Syphilis
- 140. chicken pox true is
 - a. infective periodic is 2 weeks
 - b. prevented by giving immuno globulins
 - c. pleomorphic rash
 - d. adult chicken pox is less severe
- 141. WHO ORS true is
 - a. 4.5 gm NaCl
 - b. 3.5 gm NaCl
 - c. 1.5 gm KCl

- d. 2.9 g in Na citrate
- 142. cholera is diagnosed by
 - a. watery stool
 - b. many cases from same locality
 - c. dysentry
 - d. abdominal pain
 - e. fever
- 143. rights of children are protected by article
 - a. 24
 - b. 28
 - c. 48
 - d. 42

OBG

- 144. Schiller Dural inclusion bodies seen in
 - a. Brumer's tumor
 - b. yolk salk tumor
 - c. choricarcinoma
 - d. granulosa cell tumor
- 145. insulin resistance is increase in pregnancy in presence of
 - a. HPL
 - b. Oestrogen
 - c. Progesterone
- 146. progesterone withdrawal bleeding indicates
 - a. adequate progesterone
 - b. adequate estrogen
 - c. ovarian failure
 - d. intact endometrium
- 147. factors initiating lactation
 - a. oxytocin
 - b. polactin
 - c. FSH
 - d. LH
- 148. all are used for treatment of DUB
 - a. danazol
 - b. GNRH
 - c. Oestrogen
 - d. Progesterone
 - e. Mifeperistone
- 149. hydatiform mole true is
 - a. more common in develop country
 - b. complete is seen in 46 XX
 - c. maternal in origin
 - d. associated with theca luteal cyst
- 150. OCP causes
 - a. Ca breast
 - b. Ca hepatic adenoma
 - c. Ca Cx
- 151. PCOD all are seen
 - a. Hirsutism
 - b. Insulin resistance
 - c. Streak ovaries
 - d. Increased FSH
- 152. polyhydroamnios are caused by
 - a. renal agenesis

- b. oesophageal atresia
- c. maternal diabetes
- d. preeclampsia
- e. hydrops
- 153. hydrocephalus seen
 - a. breech presentation
 - b. diabetic mothers
 - c. spinabifida
- 154. Ca breast is predisposed by
 - a. Family history
 - b. OCP
 - c. Multiparity
 - d. Nulliparty
 - e. First pregnancy at 30 yrs
- 155. Ca Cx is predisposing factor
 - a. Family history
 - b. Caused by HPV
 - c. OCP predisposes
 - d. Multiparity
 - e. Nulliparity
- 156. pre eclampsia seen in
 - a. HTN
 - b. Proteinuria
 - c. Convulsions
 - d. Pedal odema
- 157. antiphospholipid syndrome seen in
 - a. recurrent arterial thrombosis
 - b. recurrent abortion
 - c. rec IUD
 - d. thrombocytopenia
- 158. causes of DUB s
 - a. irregular ripening
 - b. irregular shedding
 - c. ca endometrium
 - d. granulosa cell tumour
- 159. manning scoring include
 - a. breathing 3 episodes in 30 mts
 - b. feotal movement
 - c. fetal tone

Surgery

- 160. breast conserving surgery CI in all except
 - a. poor socioeconomic
 - b. age > 40
 - c. multicentric disease
 - d. axillary LN involvement
- 161. gas under both sides of diaph seen in
 - a. peptic perforation
 - b. appendix perforation
 - c. meckel's perforation
 - d. uterine perforation
 - e. amoebic lives abscess
- 162. sphincter saving operation in Ca rectum is CI in all except
 - a. age > 50
 - b. < 4 cm from anal verge

- c. high grade tumor
- $163.\,$ 30 yr old hypotensive patient comes in shock USG shows splenic tear treatment Mn
 - a. iv fluids and blood
 - b. adv CECT
 - c. laprotomy and splenectomy
 - d. observation
 - e. diagnostic peritoneal lavage
- 164. fq .of USG (diagnostic)
 - a. 1-20 hz
 - b. 20-30 hz
 - c. 30-40 hz
 - d. 40-50 hz
- 165. reflux esophagitis is prevented by
 - a. long abd esophagus
 - b. increased abd pressure
 - c. increased thoracic pressure
 - d. right crux of diaphragm
 - e. left crux of diaphragm
- 166. x-ray lat decubitus is indicated in
 - a. dependent hydrothorax
 - b. pneumothorax
 - c. middle lobe pnemonitis
 - d. pleural effusion
- 167. gonococcal arthritis
 - a. females more severe than men
 - b. single dose of ciplox is treatment of choice
 - c. commonly leads to arthritis
- 168. trendlenberg's operation is
 - a. stripping of long saphenous vein
 - b. ligation of sapheno femoral perforation
 - c. flush ligation of sapheno femoral junction
 - d. proximal 5 cm stripping of sap vein
- 169. varicose surgical treatment is indicated if
 - a. involves superficial system
 - b. if size > 3mm
 - c. if size < 3m
 - d. if ass with DVT
 - e. is not ass with DVT
- 170. Schuller Duval inclusion bodies found in
 - a. Bremer's
 - b. yolk salk tumor
 - c. granulosa cell tumor
 - d. choriocarcinoma
- 171. long standing gastric outlet obstruction causes
 - a. hypokalemia
 - b. hyponatremia
 - c. hypochloremia
 - d. metabolic acidosis
- 172. burger's disease involves A/E
 - a. small sized arteries
 - b. median sized veins
 - c. median sized arteries
 - d. small sized veins
 - e. large sized arteries
- 173. for diagnosis of intestinal obstruction
 - a. x-ray supine abd

- b. CXR
- c. X-ray Abd erect
- d. Barium study
- e. CT scan
- 174. perforated peptic ulcer treatment includes
 - a. iv fluids +
 - b. drainage of paracolic gutters
 - c. immediate surgery
 - d. antacid
 - e. iv pentocid
- 175. immediate surgery is indicated in
 - a. DU perforation
 - b. Post op adhesions
 - c. Volvulus of sigmoid
 - d. Paralytic ileus
- 176. in traumatic transection of ent femoral A and vein
 - a. repair of A & vein
 - b. repair of A & ligation of vein
 - c. repair of A & contralateral sympathectomy
 - d. amputation below knee
- 177. premalignant lesions are
 - a. ulcerative colitis
 - b. crohns
 - c. TB
- 178. ulcerative colitis involves
 - a. circular muscles
 - b. longitudinal muscles
 - c. mucosa
 - d. submucosa
 - e. serosa
- 179. in ulcerative colitis malignancy is mostly likely in
 - a. child hood onset
 - b. present of crypt abscess with cell abnormal cytology
 - c. length of involvment
- 180. rigid esophagoscopy is C/I in
 - a. aneurysm
 - b. lung abscess
 - c. cervical spine damage
 - d. ca esophagus
- 181. CBD stone is managed by
 - a. ERCP
 - b. Stenting with T tube
 - c. Direct surgical incision
- 182. complication of gall stones
 - a. pancreatitis
 - b. ca stomach
 - c. cholecystitis
- 183. charcot's triad
 - a. fever
 - b. pruritis
 - c. jaundice
 - d. pain
- 184. in strangulated inguinal hernia investigation done is all except
 - a. USG serotum
 - b. Needle biopsy
 - c. X-ray abd

- 185. which is premalignant
 - a. FAP
 - b. Villous adenoma
 - c. Hyperplastic polyp
- 186. acalculous cholecystitis is seen in
 - a. crohn's disease
 - b. diabetes mellitus
- 187. medulary Ca of thyroid
 - a. secrete calcitonin
 - b. familial
 - c. amyloid strauma
 - d. hormone dependent

Ortho

- 188. which of the following arise in epiphysis
 - a. ewings
 - b. osteosarcoma
 - c. giant cell tumor
 - d. chondroblastoma
 - e. osteoblastoma
- 189. true about osteochondromatosis
 - a. autosomal dominant
 - b. also known as multiple endostosis
 - c. occur in diaphysis
 - d. involves long bones & skull
- 190. paraosteal osteosarcoma
 - a. x-ray diagnostic
 - b. rarely invades medullary cavity
- 191. stance muscles
 - a. quadriceps
 - b. hamstring
 - c. anterior tibial
 - d. peroneus longus
 - e. gastrocnermins
- 192. bow leg is due to
 - a. bowing of tibia
 - b. both tibias & femur
 - c. mild degree in children needs no treatment
- 193. Osgood sheller syndrome osteochondritis of
 - a. Upper tibia
 - b. Lower tibia
 - c. Femur
 - d. Patella
 - e. Scaphoid
- 194. tallipo equino varus is due to A/E
 - a. spina bifida
 - b. idiopathic
 - c. aruopyogyrosis
 - d. neurologic disorders
- 195. mallet finger is due to avulsion of extensor tendon of
 - a. proximal phalynx
 - b. middle phalynx
 - c. distal phalynx
 - d. meta carpel
 - e. any of phalynx
- 196. Cough #

- a. occurs in COPD
- b. Mid scapular line
- c. Needs strapping
- d. Associated with pain

Dermatology

- 197. pitryasis rubra pillaris
 - a. cephals caudal spread
 - b. more common in females
 - c. hyperkeratosis of palms and soles
 - d. cydosporme is effective
- 198. Morbilliform rash is seen in
 - a. scarlet fever
 - b. rubella
 - c. toxic shock syndrome

for more pg papers visit www.aippg.com

PGI 2001 december question paper (beta version)

A ippg.com Recollected questions of PGI DECEMBER 2001

send corrections to contribute@aippg.com

Anatomy

- 1. Cystic artery is a branch of
 - a. Common hepatic
 - b. Right hepatic
 - c. Left hepatic
 - d. Gastroduodenal
 - e. Left gastric
- 2. Stomach is supplied by
 - a. Short gastric artery
 - b. Left GA
 - c. Sup pancreaticoduodenal
 - d. Right G epiploieic
 - e. Inf pancreatico duodenal
- 3. regarding pituitary gland
 - a. sphenoidal air sinus lie inf to it
 - b. supplied by ICA
 - c. sept from third ventricle by pars art
 - d. lies within the sella turcica
 - e. hangs down from 3rd ventricle
- 4. true about trachea is
 - a. lies post to oesophagus
 - b. cranine reach to T6 in deep respi
 - c. left bronchus is wide & obtuse than right
 - d. arch of aorta is anterior to trachea
 - e. supplied by branch of vagus nerve
- 5. true about female pelvis A/E
 - a. acute suprapubic angle
 - b. wide and shallow true pelvis
 - c. narrow sacrosciatic notch
 - d. gracious and lighter bone
- 6. physiological calcification is seen in
 - a. choroid plexus
 - b. pineal gland
 - c. lens
 - d. basal ganglion
- 7. tracts of post column
 - a. spino rubral
 - b. tract of gracilis
 - c. spino cerebellar
 - d. lat spinothalamic
 - e. tract of cuniatus

Physiology

- 8. BMR in a 40 kg man is
 - a. 1000 K
 - b. 1500 K
 - c. 2000 K
 - d. 2500 K
 - e. 3000 K
- 9. True about BMR
 - a. starvation decreases BMR by 50%
 - b. starvation increases BMR
 - c. independent of hormonal influence
 - d. independent of energy expenditure
- 10. All hormones increase after trauma
 - a. Adrenaline
 - b. Insulin
 - c. ACTH
 - d. Glucagon
 - e. Aldosterone
- 11. Ca+2 metabolism organs do not take part
 - a. Skin
 - b. Lung
 - c. Spleen
 - d. GIT
 - e. Renal
- 12. thyroxin is carried by
 - a. globulin
 - b. pre albumin
 - c. transferrin
 - d. ceruloplasmin
 - e. albumin
- 13. hyperkalemia is seen in
 - a. in sec mets to bone
 - b. m.myeloma
 - c. hyper parathyroidism (primary)
 - d. thyrotoxicosis
- 14. functions of basal ganglion
 - a. co-ordination of sensory function
 - b. co-ordination of motor function
 - c. planning and motor co-ordination
 - d. short term memory
- 15. CO2 retention is seen in
 - a. Mountain climbing
 - b. CO poisoning
 - c. Respi failure
 - d. Lung failure
 - e. Drowning

Biochemistry

- 16. all are used for separating protein acc to size
 - a. iron exchange chromatograph
 - b. high performance chromatograph
 - c. affinity chromatograph
 - d. SDS poly ceramide gel electrophoresis

Log on to http://www.aippg.com/ for more Pre PG entrance papers.

- e. Electrophoresis
- 17. reducing sugar in urine found in
 - a. fanconis
 - b. lactose intolerance
 - c. galactosemia
 - d. phenylketonuria
 - e. salicylate poisoning
- 18. western blot test is
 - a. for proteins using nitrocellulose
 - b. for DNA
 - c. for RNA
 - d.
- 19. Gluconeogenic key enzymes are
 - a. Pyruvate carboxylase
 - b. Fructose 1,6 biphosphate
 - c. phosphoglucomutaze
- 20. phopholipid in cell have following functions except
 - a. cell-cell recognition
 - b. signal transduction
 - c. DNA repair
- 21. iron containing enzymes
 - a. peroxidase
 - b. SOD
 - c. Glutathione peroxidase
 - d. Cytochrome
- 22. gene therapy technic used
 - a. electrofocussing
 - b. electrooperation
 - c. intranuclesr injection
- 23. Regulation of TCA Cycle is by
 - a. ATP
 - b. Acetyl coA
 - c. CoA
 - d. Citrate
 - e. NADH
- 24. True about genes coding for light & heavy chains
 - a. ****
 - b. *****
- 25. Egg shell calcification seen in
 - a. Silicosis
 - b. Sarcoidosis
 - c. Bronchogenic Carcinoma
- 26. Palindrome is
 - a. highly repetitive
 - b. local symmetry
 - c. local asymmetry
 - d. site of action of restriction endonuclease

- 27. Nephrotic syndrome occurs in
 - a. gold
 - b. Amphotericin B
- 28. Renal vein thrombosis seen in
 - a. MCP
 - b. Membranous
 - c. Amyloid
 - d. Post streptococcal GN
 - e. HUS
- 29. pericarditis is seen in all except
 - a. amidrione
 - b. procainamide
 - c. brytellium
 - d. methyserzide
 - e. hydralizine
- 30. all of the following pigments are seen in hepatocytes except
 - a. iron
 - b. bile pigments
 - c. lipofuschine
 - d. pseudomelanine
 - e. malaria pigments
- 31. von villibrand disease is diagnosed by
 - a. BT
 - b. APTT
 - c. APTT + BT + VIIIc: roc cofactor
 - d. Prothrombin time
 - e. CT
- 32. multiple mycloma shows
 - a. preformed increase B cell in marrow
 - b. B cell in settle in pl marrow
- 33. vegetation of RHD
 - a. along closure of values
 - b. calcification of mitral annular ring
 - c. monoclonal proliferation of B cell in matured state
 - d. monoclonal proliferation of B cell in early stage
- 34. AFP- is increased in
 - a. Ca prostate
 - b. Ca liver
 - c. Ca colon
 - d. Ca lung
 - e. Germ cell tumor
- 35. mitochondrial abnormality
 - a. oncocytomas
 - b. mitochondrial dystrophies
- 36. glycogen storage disease are
 - a. von gerkeis
 - b. fabrys
 - c. macarld's
 - d. krabbes
- 37. rib notching is seen in
 - a. marfans syndrome
 - b. coarctation of aorta
 - c. blalock Taussing shunt

Pathology

- d. Aneurysm arch of aorta
- 38. klinefelter syndrome
 - a. 47 XXY
 - b. mental retardation
 - c. hypogonadism
 - d. ↑FSH
- 39. turner syndrome true is
 - a. XO
 - b. Cubitus valgus
 - c. Subnormal intelligence
 - d. Streek ovaries
 - e. Shield chest with ill develop breast
- 40. gene imprinting is
 - a. paternal slicing
 - b. maternal slicing
 - c. prader villi syndrome
 - d. angelmans syndrome
- 41. features of mesothelioma
 - a. Microvilli
 - b. Desmosomes
- 42. True about Bronchiolitis obliterans
 - a. protinaceous exudates
 - b. fibrinous exudates
- 43. Following are true of Sarcoma botyroides
 - a. c layer seen
 - b. grape like appearance
 - c. associated with DES consumption in pregnancy
- 44. Thrombotic microangiopathy most likely resembles
 - a. Diabetes
 - b. Malignant Hypertension
 - c. Acute Graft rejection

Pharmacology

- 45. cefepine
 - a. is a IVth generation cephalosporin
 - b. on O.d dose
 - c. Pro drug
 - d. Dose decreases in liver failure
 - e. Active against pseudomonas
- 46. β-blocker + CCB causes
 - a. AV block
 - b. hypotension
 - c. Ppt CCF
- 47. in acute severe asthma which can be given to induce sleep
 - a. nitrazepam
 - b. morphine
 - c. phenobarbitone
 - d. choral hydrate
 - e. all hypnotics are safe
- 48. mefiprestone is
 - a. also called RU-486

- b. it is a non steroid 21 progestone
- c. used as inter captive
- d. used for menstrual regulation
- 49. teratogenic drugs are
 - a. heparin
 - b. warfarin
 - c. phenytoin
 - d. valproate
 - e. steroids
- 50. safe in pregnancy
 - a. Rmy
 - b. INH
 - c. Ethambutol
 - d. Streptomycin
 - e. pyrizinamide
- 51. K + sparing diuretics
 - a. Amiloride
 - b. Spironolactone
 - c. Triamterene
- 52. metabolic alkalosis is caused by
 - a. acetazolomide
 - b. spironolactone
 - c. bemetemide
- 53. NO is
 - a. Vasoconstrictor
 - b. Used in pul HTN
 - c. Sympathomimetics
 - d. Decreases MAC of desoflurane
- 54. methicillin resistant staph is treatment by
 - a. vancomycin
 - b. ampicillin clavulonic acid
 - c. cephalosporins
 - d. ciprofloxacillin
 - e. naladixic acid
- 55. Drugs used in attention deficit disorder
 - a. Imipramine
 - b. Methylphenidate
 - c. Amphetamine
- 56. Drugs effective against S typhi
 - a. Tetracycline
 - b. Clotrimazole
 - c. Ciprofloxacin
- 57. Drugs causing pigmentation
 - a. Minocycline
 - b. Clofazamine
 - c. R Cin
 - d. Phenytoin
 - e. Hydroxyurea

Microbiology

- 58. young male presents with diarrhoea and pus cells, following causes
 - a. E.toxigenic coli
 - b. E.invasive coli
 - c. Shigella

Log on to http://www.aippg.com/for more Pre PG entrance papers.

- d. V.cholera
- e. El-tor cholera
- 59. true about anthrax
 - a. humans are relatively resistant
 - b. less no of spores sufficient for pulmonary anthrax
 - c. primarily disease of carnivorous animals
 - d. mac fadyen reactions is characteristic capsular swelling reactions
- 60. all are zoonotic except
 - a. brucellosis
 - b. leptospirosis
 - c. anthrax
 - d. typhoid
 - e. Q-fever
- 61. taxonomically this is a bacteria
 - a. chlymidia
 - b. rickettsia
 - c. bacteriophage
 - d. prion
 - e. mycoplasma
- 62. staphylocci found in stools in large number in
 - a. staph food poisoning
 - b. TSS
 - c. Ischiorectal abscess
 - d. Is a normal phenomenon
 - e. As a commensal
 - f. Pseudomembraneous colitis
- 63. culture of causative organisms from lesion can be done from
 - a. diptheria from myocarditis
 - b. meningoccus from skin lesions (pustules)
 - c. CSF in tetanus
 - d. Staph from rheumatic valve
- 64. hydatid cyst is caused by
 - a. E. granulosus
 - b. E.multilocularis
 - c. T.solium
 - d. T.saginata
- 65. larva in stool are seen in case of
 - a. A.duodenale
 - b. N.Americans
 - c. Strongyloides
 - d. Trichuris trichura
- 66. chlamydia is cultured in
 - a. Hel 2
 - b. Hela
 - c. Me Coy cell
 - d. kidney
 - e. human fibroblast
- 67. di george syndrome shows
 - a. decreased T cells in paracortial areas of lymp node
 - b. decreased t cells in red pulp
 - c. facial dymorphim

- 68. secretory IgA
 - a. by epithelial cells
 - b. by plasma cells
- 69. Media for TB Bacilli are
 - a. LJ medium
 - b. Dorset

Forensic

- 70. Pin point pupil is seen in
 - a. Morphine
 - b. OP poisoning
 - c. Dhatura poisoning
- 71. PM staining disappears on
 - a. 2-3 days
 - b. 3-4 days
 - c. 12-24 hrs
 - d. merges with putrefaction
- 72. paraphillia is
 - a. bisexuallity
 - b. bestiality
 - c. fretturism
 - d. homosexuality
 - e. sodomascohaism
- 73. strangulation shows
 - a. dribbling of saliva
 - b. froth in the nostril
 - c. ligature mark
 - d. bruising and ecchymosis below the ligature mark
 - e. cyanosis
- 74. hanging

Medicine

- 75. Consumption of tobacco causes
 - a. buccal cancer
 - b. lung cancer
 - c. bladder
 - d. breast
 - e. cervix
- two important test in a patient with polyuriaand polydipsia
 - of 30 yrs excreting 6 I per day
 - a. water loading
 - b. water deprivation
 - c. urines and plasma osmality
 - d. skull x ray
- 77. gullian-barre syndrome
 - a. proximal motor weakness
 - b. distal motor weakness
 - c. involves facial n
- 78. samtire's triad

Log on to http://www.aippg.com/for more Pre PG entrance papers.

Contribute papers, answers to contribute@aippg.com

- a. B asthma
- b. Nasal polyps
- c. Broncheictasisd. Aspirin hypersentitively
- 79. least diff between systolic BP of both limbs that is abnormal
 - a. 5mm
 - b. 10
 - c. 20
 - d. 40
- 80. NIDDM fundoscopy is done at
 - a. At diagnosis
 - b. 5 yrs after diagnosis
 - c. 10 yrs after diagnosis
- 81. huge cardiomegaly is seen in
 - a. anemia
 - b. pericardial effusion
 - c. multiple valvular diseases
 - d. TOF
 - e. CCF
- 82. B asthma diagnosed by
 - a. Wheeze
 - b. Dypnoea
 - c. CXR
 - d. Reversible airway flow obstruction
- 83. only chemotherapy is treatment in
 - a. lymphoma
 - b. ALL
 - c. Choriocarcinoma
 - d. RCC
 - e. Nephroblastoma
- 84. barter syndrome seen in
 - a. hyperkalemia
 - b. hyporeninemia
 - c. HTN
 - d. Hypokalemia
 - e. Alkalosis
- 85. In CPR organs systems supported are
 - a. Heart
 - b. Respi
 - c. CNS
 - d. GIT
 - e. Renal
- 86. what occurs in CPR, injuries seen in all except
 - a. liver rupture
 - b. stomach rupture
 - c. DIC
 - d. Rib#
 - e. Lung rupture
- 87. in emphysema
 - a. lung compliance increased
 - b. FEV1 normal
 - c. Increased VC
 - d. Diffusion capairty decreased
- 88. severe MR is indicated by
 - a. atrial fibrillation

- b. systemic embolism
- c. SV3
- d. Loud S1
- e. Long murmurs
- 89. In MI done is
 - a. Aspirin
 - b. Heparin
 - c. Alteplase
 - d. Oral anticoagulants
 - e. ACE inhibitors
- 90. parkinsonism is caused by
 - a. bromocriptine
 - b. carbidopa
 - c. haloperidol
 - d. phenothiazines
- 91. lepromatous leprosy
 - a. > 10 lesion
 - b. bilat symmetrical
 - c. BI + to ++
 - d. Loss of eyebows
 - e. Ear lobules infiltration
- 92. leprosy
 - a. palpable nerves
 - b. hot and moist area involved
- 93. butyomycosis is caused by
 - a. staph aureus
 - b. streptococcus
 - c. sporotrichosis
 - d. Pseudomonads
 - e. Staph epidermidis
- 94. renal failure is caused by
 - a. amyloidosis
 - b. HUS
 - c. Interstitial nephritis
 - d. Post step GN
 - e. ATN
- 95. IDDM
 - a. Mostly occurs in children
 - b. Need insulin to prevent ketoacidosis
 - c. Predictable inheritance
 - d. Strong family history
- 96. celiac sprue patient can be given
 - a. rice
 - b. rye
 - c. soyabeen
 - d. corn
 - e. barley
- 97. splenectomy patient seen in
 - a. howel jowel bodies
 - b. eosinophilia
 - c. megakaryocytosis
 - d. neutrophilia
 - e. neutropenia
- 98. aplastic anemia leads to
 - a. AML
 - b. Myelodysplastic syndrome
 - C.

Log on to http://www.aippg.com/for more Pre PG entrance papers.

99. in	effec	tive erythropoiesis is seen in			Hyperkalemia
	a.	iron def		d.	Cavernous sinus thrombosis
	b.	megaloblastic anemia		e.	hypokalemia
	C.	aplastic anemia	108.		hypothyroidism in newborn
	d.	myelodysplastic syndrome		a.	presents as goiter
	e.	all anemias		b.	decreased level of T4
100.		risk factors for CAD		C.	prolongation of physiological jaundice
	a.	smoking		d.	MC in patient from endemic region
	b.	homocystinuria		e.	Can be diagnosed by TSH
	C.	increases HDL	109.		maintained body proportion with
	d.	female is more prone than mal	ded	crea	sed bone maturity
				a.	hypothyroidism
101.		raynaud's disease seen in		b.	malnutrition
-		,		C.	achondroplasia
	2	systemic sclerosis		d.	Mariques
		mixed connective tissue disease	110.		8 week old child can do
		behcet's syndrome		a.	turn head 180 deg to bright light
	d.	reiters syndrome		b.	social smile
	u.	reiters syndrome		C.	hold head in vertical suspension
400					·
102.		renal vein thrombosis seen in	Onbthal	lmo	logy
	a.	J ,	Ophthal	IIIIU	ology
	b.	OC Association			
	C.	Amyloidosis	111.		periphery of retina is seen in
	d.	DIC		a.	direct opthalmoscopy
				b.	in direct opthalmoscopy
				C.	+ 90 diopter lens
				d.	gold man's lens
Paed	iat	rics		e.	ruby lens
1 400	140		112.		cornea epithelium is
400		average to according		a.	•
103.		cyanosis is seen in		b.	pseudo stratified
		TOF		C.	columnar
	b.	Eissenmenger's		d.	transitional
	C.	Tricuspid atresia		e.	str-sq non keratinized
			113.		Advantage of posterior capsule
	e. f.	PDA	pre		vation in ECCE
104	1.	Coarctation of aorta			cystoid macular odema
104.	_	IQ of 50 child can do			endoopthalmitis
	a.	Study upto 8		C.	endothelial damage
	b.	Can handle money	444	d.	retinal detachment
	C.	Obey simple instruction	114.		photoopthalmia done is
		Recognize family members		a.	saline irrigation
105	e.			b.	steroids eye drops
105.	_	post streptocococal GN		C.	reassurance
		follows throat and skin infection		a.	eye patching
	b.	•	115.		cataract is caused by all except
	C.	lead to chronic renal damage		a.	
100	d.	low compliment level		b.	Infrared
106.	_	hypoglycemia in new born is seen in		C.	Microwave radiation
	a.	erythroblastosis foetalis		d.	Ionizing radiation
	b.	IUGR		e.	MRI
	C.	Macrosomia	116.		staphylococcal blephritis causes all
	d.	Hypo thyroid	exc	cept	
407	e.	Hyperthyroid		a.	•
107.		genralised seizure can be cause by		b.	phlyctenular conjunctivitis
		Viral encephalitis		C.	marginal corneal ulcer
	b.	Hypo natraemia			

Log on to http://www.aippg.com/ for more Pre PG entrance papers.

Contribute papers, answers to contribute@aippg.com

d. follicular conjunctivitis a. x ray shows hazy opacity e. predisposes to basal cell Ca b. amp-B is given iv c. surgical removal of fungus 117. chalazion is a a. true retension cyst a niger is most common cause b. staphylococcal infection e. aspergillus niger is MC 126. recurrent laryngeal has an abberent 118. fovea true is a. lowest light threshold course a. in carotid sheath b. highest no of cones c. max no of rods posterior to inferior thyroid A d. present over optic head anterior to inferior thyroid art d. between the branches of inferior e. max visual acquity 119. true about dendritic ulcer is thyroid a. caused by HSV e. passes through sternocleidomastoid b. steroid decreases the 127. nasophayngeal Ca severity c. oral acyclovir is effective MC is adeno ca d. topical acyclovir is effective Arises in fossa of rosenmullar e. heals spontaneously c. RT is treatment of choice d. EBV virus is causative e. Secretory otitis media is a present in 120. to reduce infection after cataract adults surgery best method is 128. pre cancerous lesion of larynx are a. intra op antibiotic a. hyperplastic laryngitis b. pre Op topical antibiotic lichen planus c. sub corneal inj of antibiotic leucoplakia C. d. post op systemic antibiotic d. papilloma vocal cords 129. DNS treatment is done in case of Anesthesia a. Severe DNS b. Severe sinusitis 121. LMA-laryngeal mask airway c. With bony spur a. Is used in short neck d. Severe rhinorrhea b. For short surgical procedure e. Recurrent epistaxis 130. structure seen in indirect laryngoscopy c. Prevent gastric aspiration d. Where intubation is CI pyriformis fossa b. arylenoid cartilage e. Difficult airways c. lingual surface of epiglottis 122. headache of dural puncture a. prevented by small bore needle 131. recurrent laryngeal nerve supplies cricothyroid b. blood patch is treatment of choice at a. omohyoid initial stage b. vocalis c. early ambulation increases headache C. d. post arrytenoid d. common in old age e. Stylopharyngeus 123. anesthetic with less analgesia 132. True about syphilis congenital from a. thiopentone b. ketamine present as snuffles a. involves cartilagenous part c. NO b. presentation of sec syphilis d. Propofol e. Methohexitone c. collapse of nasal bridge 124. CPR drugs used a. Xylocaine Radiology b. Adr c. O2 133. radium emits d. Magnesium a. v-rays e. noradrenaline b. β-rays c. α-rays **ENT** d. χ-rays

125. fungal sinusitis

AIPPG.COM Med PG Entrance Made easy **SPM** b. 28 c. 48 134. all are live vaccine **d**. 42 a. measles b. BCG **OBG** c. polio d. rabies e. pertussis 144. Schiller Dural inclusion bodies seen in 135. AIDS defining condition a. Brumer's tumor a. Western blot + b. volk salk tumor b. CD4 /CD5 ratio 1 c. choricarcinoma c. CD4 <500 d. granulosa cell tumor d. CD4 <200 145. insulin resistance is increase in e. Opportunistic infection with TB, pregnancy in presence of P.carini a. HPL 136. Diarrhoea in AIDS is caused by b. Oestrogen a. Isospora belli c. Progesterone b. Microsporidium 146. progesterone withdrawal bleeding c. Cryptococcus indicates d. Giardia a. adequate progesterone e. Cryptosporidium b. adequate estrogen 137. AIDS WHO defining conditions c. ovarian failure a. diarrhoea fever weight loss d. intact endometrium b. generalized lymphadenopathy 147. factors initiating lactation c. opportunistic infn with TB, P. carini a. oxytocin b. polactin 138. central tendencies FSH C. a. median d. LH b. mean c. mode 148. all are used for treatment of DUB d. std deviation a. danazol e. range b. GNRH 139. blood transfusion transmits Oestrogen C. a. hep A Progesterone b. hep B+C Mifeperistone c. CMV 149. hydatiform mole true is d. Toxoplasmosis a. more common in develop country e. Syphilis b. complete is seen in 46 XX 140. chicken pox true is c. maternal in origin a. infective periodic is 2 weeks d. associated with theca luteal cyst b. prevented by giving immuno globulins 150. **OCP** causes c. pleomorphic rash a. Ca breast d. adult chicken pox is less severe b. Ca hepatic adenoma 141. WHO ORS true is c. Ca Cx a. 4.5 gm NaCl 151. PCOD all are seen b. 3.5 gm NaCl a. Hirsutism c. 1.5 gm KCI b. Insulin resistance d. 2.9 g in Na citrate Streak ovaries cholera is diagnosed by 142. d. Increased FSH a. watery stool 152. polyhydroamnios are caused by b. many cases from same locality renal agenesis c. dysentry b. oesophageal atresia d. abdominal pain maternal diabetes fever preeclampsia d.

e. hydrops

hydrocephalus seen

153.

143.

article

rights of children are protected by

AIDDG COM Mad DG Entranca Mada aggy

		AIPPG.COM Med PG Entra	ance Ma	ade e	easy
	a.	breech presentation	163.		30 yr old hypotensive patient comes in
		diabetic mothers	sh	ock	USG shows splenic tear treatment Mn
		spinabifida			iv fluids and blood
154.		Ca breast is predisposed by			adv CECT
	a.	Family history		C.	laprotomy and splenectomy
	b.	OCP		d.	
	C.	Multiparity		-	diagnostic peritoneal lavage
	d.	Nulliparty	164.	О.	fq .of USG (diagnostic)
		First pregnancy at 30 yrs	101.	a.	1-20 hz
155.	О.	Ca Cx is predisposing factor		b.	20-30 hz
100.	a.	Family history		C.	30-40 hz
		Caused by HPV			40-50 hz
		OCP predisposes	165.	u.	reflux esophagitis is prevented by
	c. d.	Multiparity	105.	a.	long abd esophagus
		Nulliparity		a. b.	increased abd pressure
156.	e.			_	
130.	_	pre eclampsia seen in		C.	increased thoracic pressure
		HTN		d.	right crux of diaphragm
		Proteinuria	400	e.	left crux of diaphragm
	C.	Convulsions	166.		x-ray lat decubitus is indicated in
4.53	a.	Pedal odema		а.	dependent hydrothorax
157.		antiphospholipid syndrome seen in		b.	pneumothorax
		recurrent arterial thrombosis		C.	middle lobe pnemonitis
		recurrent abortion		d.	pleural effusion
		rec IUD	167.		gonococcal arthritis
	d.	thrombocytopenia		a.	females more severe than men
				b.	single dose of ciplox is treatment of
158.		causes of DUB s			choice
	a.	irregular ripening		C.	commonly leads to arthritis
		irregular shedding			
		ca endometrium	168.		trendlenberg's operation is
	d.	granulosa cell tumour		a.	stripping of long saphenous vein
159.		manning scoring include		b.	ligation of sapheno femoral perforation
	a.	breathing 3 episodes in30 mts		C.	flush ligation of sapheno femoral
		feotal movement			junction
	C.	fetal tone		d.	proximal 5 cm stripping of sap vein
	٠.		169.	٠.	varicose surgical treatment is indicated
C			if		ranocco cargical a calmont to malcatca
Surger	'y			а	involves superficial system
					if size > 3mm
160.		breast conserving surgery CI in all		C.	
	except			d.	if ass with DVT
		poor socioeconomic			is not ass with DVT
		age > 40	170.	€.	Schuller Duval inclusion bodies found
		multicentric disease	in		Ochanci Davai inclusion bodies found
		axillary LN involvement	111	2	Bremer's
161.		gas under both sides of diaph seen in			yolk salk tumor
	а	peptic perforation			granulosa cell tumor
		appendix perforation			
		meckel's perforation	171.	u.	choriocarcinoma
		uterine perforation			long standing gastric outlet obstruction
		amoebic lives abscess	ca	uses	
162.	G.	sphincter saving operation in Ca rectum		a.	71
	e Clin	all except			hyponatremia
IS		age > 50			hypochloremia
		< 4 cm from anal verge	470	a.	metabolic acidosis
		high grade tumor	172.	_	burger's disease involves A/E
	C.	night grade turnor			small sized arteries
				D.	median sized veins

AIPPG.COM Med PG Entrance Made easy

	_		Difficultee IVI		5
	C.	median sized arteries	400	C.	cholecystitis
	d.		183.		charcot's triad
	e.	- 3		a.	fever
173.		for diagnosis of intestinal obstruction		b.	pruritis
	a.	x-ray supine abd		C.	jaundice
	b.	CXR		d.	pain
	C.	X-ray Abd erect	184.		in strangulated inguinal hernia
	d.	Barium study		/estic	gation done is all except
	-	CT scan			USG serotum
174.	О.	perforated peptic ulcer treatment			Needle biopsy
	clude				
IIIC			405	C.	X-ray abd
		iv fluids +	185.		which is premalignant
		drainage of paracolic gutters			FAP
	C.	immediate surgery		b.	Villous adenoma
	d.	antacid		C.	Hyperplastic polyp
	e.	iv pentocid	186.		acalculous cholecystitis is seen in
175.		immediate surgery is indicated in		a.	crohn's disease
	а	DU perforation			diabetes mellitus
		Post op adhesions	187.	٥.	medulary Ca of thyroid
			107.	_	
		Volvulus of sigmoid		a.	
	a.	Paralytic ileus		D.	familial
176.		in traumatic transection of ent femoral		C.	•
Αa	and י	vein		d.	hormone dependent
	a.	repair of A & vein			
	b.	repair of A & ligation of vein	Outho		
		repair of A & contralateral	Ortho		
	-	sympathectomy			
	d.		188.		which of the following arise in epiphysis
177	u.			а	ewings
177.		premalignant lesions are			osteosarcoma
	a.				
	b.	crohns			giant cell tumor
	C.	TB			chondroblastoma
178.		ulcerative colitis involves		e.	osteoblastoma
	_	circular muscles	189.		true about osteochondromatosis
	a.				
	_	longitudinal muscles		a.	autosomal dominant
	b.	longitudinal muscles			autosomal dominant also known as multiple endostosis
	b. c.	mucosa		b.	also known as multiple endostosis
	b. c. d.	mucosa submucosa		b. C.	also known as multiple endostosis occur in diaphysis
	b. c.	mucosa		b.	also known as multiple endostosis occur in diaphysis involves long bones & skull
	b. c. d.	mucosa submucosa	190.	b. c. d.	also known as multiple endostosis occur in diaphysis involves long bones & skull paraosteal osteosarcoma
179.	b. c. d.	mucosa submucosa serosa		b. c. d.	also known as multiple endostosis occur in diaphysis involves long bones & skull paraosteal osteosarcoma x-ray diagnostic
	b. c. d. e.	mucosa submucosa serosa in ulcerative colitis malignancy is mostly	190.	b. c. d.	also known as multiple endostosis occur in diaphysis involves long bones & skull paraosteal osteosarcoma x-ray diagnostic rarely invades medullary cavity
	b. c. d. e.	mucosa submucosa serosa in ulcerative colitis malignancy is mostly		b. c. d.	also known as multiple endostosis occur in diaphysis involves long bones & skull paraosteal osteosarcoma x-ray diagnostic
	b. c. d. e. ely ir a.	mucosa submucosa serosa in ulcerative colitis malignancy is mostly child hood onset	190.	b. c. d. a. b.	also known as multiple endostosis occur in diaphysis involves long bones & skull paraosteal osteosarcoma x-ray diagnostic rarely invades medullary cavity
	b. c. d. e. ely ir a.	mucosa submucosa serosa in ulcerative colitis malignancy is mostly child hood onset present of crypt abscess with cell	190.	b. c. d. a. b.	also known as multiple endostosis occur in diaphysis involves long bones & skull paraosteal osteosarcoma x-ray diagnostic rarely invades medullary cavity stance muscles quadriceps
	b. c. d. e. ely ir a. b.	mucosa submucosa serosa in ulcerative colitis malignancy is mostly child hood onset present of crypt abscess with cell abnormal cytology	190.	b. c. d. a. b.	also known as multiple endostosis occur in diaphysis involves long bones & skull paraosteal osteosarcoma x-ray diagnostic rarely invades medullary cavity stance muscles quadriceps hamstring
like	b. c. d. e. ely ir a.	mucosa submucosa serosa in ulcerative colitis malignancy is mostly child hood onset present of crypt abscess with cell abnormal cytology length of involvment	190.	b. c. d. a. b. c.	also known as multiple endostosis occur in diaphysis involves long bones & skull paraosteal osteosarcoma x-ray diagnostic rarely invades medullary cavity stance muscles quadriceps hamstring anterior tibial
	b. c. d. e. ely ir a. b.	mucosa submucosa serosa in ulcerative colitis malignancy is mostly child hood onset present of crypt abscess with cell abnormal cytology	190.	b. c. d. a. b. c. d.	also known as multiple endostosis occur in diaphysis involves long bones & skull paraosteal osteosarcoma x-ray diagnostic rarely invades medullary cavity stance muscles quadriceps hamstring anterior tibial peroneus longus
like	b. c. d. e. ely ir a. b.	mucosa submucosa serosa in ulcerative colitis malignancy is mostly child hood onset present of crypt abscess with cell abnormal cytology length of involvment rigid esophagoscopy is C/I in	190. 191.	b. c. d. a. b. c. d.	also known as multiple endostosis occur in diaphysis involves long bones & skull paraosteal osteosarcoma x-ray diagnostic rarely invades medullary cavity stance muscles quadriceps hamstring anterior tibial peroneus longus gastrocnermins
like	b. c. d. e. ely ir a. b.	mucosa submucosa serosa in ulcerative colitis malignancy is mostly child hood onset present of crypt abscess with cell abnormal cytology length of involvment rigid esophagoscopy is C/I in aneurysm	190.	b. c. d. a. b. c. d. e.	also known as multiple endostosis occur in diaphysis involves long bones & skull paraosteal osteosarcoma x-ray diagnostic rarely invades medullary cavity stance muscles quadriceps hamstring anterior tibial peroneus longus gastrocnermins bow leg is due to
like	b. c. d. e. ely ir a. b.	mucosa submucosa serosa in ulcerative colitis malignancy is mostly child hood onset present of crypt abscess with cell abnormal cytology length of involvment rigid esophagoscopy is C/I in aneurysm lung abscess	190. 191.	b. c. d. a. b. c. d.	also known as multiple endostosis occur in diaphysis involves long bones & skull paraosteal osteosarcoma x-ray diagnostic rarely invades medullary cavity stance muscles quadriceps hamstring anterior tibial peroneus longus gastrocnermins bow leg is due to bowing of tibia
like	b. c. d. e. ely irr a. b. c. a. b. c.	mucosa submucosa serosa in ulcerative colitis malignancy is mostly child hood onset present of crypt abscess with cell abnormal cytology length of involvment rigid esophagoscopy is C/I in aneurysm lung abscess cervical spine damage	190. 191.	b. c. d. a. b. c. d. e.	also known as multiple endostosis occur in diaphysis involves long bones & skull paraosteal osteosarcoma x-ray diagnostic rarely invades medullary cavity stance muscles quadriceps hamstring anterior tibial peroneus longus gastrocnermins bow leg is due to bowing of tibia
liko 180.	b. c. d. e. ely irr a. b. c. a. b. c.	mucosa submucosa serosa in ulcerative colitis malignancy is mostly child hood onset present of crypt abscess with cell abnormal cytology length of involvment rigid esophagoscopy is C/I in aneurysm lung abscess cervical spine damage ca esophagus	190. 191.	b. c. d. a. b. c. d. e. a.	also known as multiple endostosis occur in diaphysis involves long bones & skull paraosteal osteosarcoma x-ray diagnostic rarely invades medullary cavity stance muscles quadriceps hamstring anterior tibial peroneus longus gastrocnermins bow leg is due to bowing of tibia both tibias & femur
like	b. c. d. ely ir a. b. c. d. c. d.	mucosa submucosa serosa in ulcerative colitis malignancy is mostly child hood onset present of crypt abscess with cell abnormal cytology length of involvment rigid esophagoscopy is C/I in aneurysm lung abscess cervical spine damage ca esophagus CBD stone is managed by	190. 191.	b. c. d. a. b. c. d. e. a. b.	also known as multiple endostosis occur in diaphysis involves long bones & skull paraosteal osteosarcoma x-ray diagnostic rarely invades medullary cavity stance muscles quadriceps hamstring anterior tibial peroneus longus gastrocnermins bow leg is due to bowing of tibia both tibias & femur mild degree in children needs no
liko 180.	b. c. d. ely ir a. b. c. d. c. d. a. a.	mucosa submucosa serosa in ulcerative colitis malignancy is mostly child hood onset present of crypt abscess with cell abnormal cytology length of involvment rigid esophagoscopy is C/I in aneurysm lung abscess cervical spine damage ca esophagus CBD stone is managed by ERCP	190. 191. 192.	b. c. d. a. b. c. d. e. a. b.	also known as multiple endostosis occur in diaphysis involves long bones & skull paraosteal osteosarcoma x-ray diagnostic rarely invades medullary cavity stance muscles quadriceps hamstring anterior tibial peroneus longus gastrocnermins bow leg is due to bowing of tibia both tibias & femur mild degree in children needs no treatment
liko 180.	b. c. d. ely ir a. b. c. d. d. d. d. d. d. d. d. d.	mucosa submucosa serosa in ulcerative colitis malignancy is mostly child hood onset present of crypt abscess with cell abnormal cytology length of involvment rigid esophagoscopy is C/I in aneurysm lung abscess cervical spine damage ca esophagus CBD stone is managed by ERCP Stenting with T tube	190. 191. 192.	b. c. d. a. b. c. d. e. a. b. c. c.	also known as multiple endostosis occur in diaphysis involves long bones & skull paraosteal osteosarcoma x-ray diagnostic rarely invades medullary cavity stance muscles quadriceps hamstring anterior tibial peroneus longus gastrocnermins bow leg is due to bowing of tibia both tibias & femur mild degree in children needs no treatment Osgood sheller syndrome
180. 181.	b. c. d. ely ir a. b. c. d. d. d. d. d. d. d. d. d.	mucosa submucosa serosa in ulcerative colitis malignancy is mostly child hood onset present of crypt abscess with cell abnormal cytology length of involvment rigid esophagoscopy is C/I in aneurysm lung abscess cervical spine damage ca esophagus CBD stone is managed by ERCP Stenting with T tube Direct surgical incision	190. 191. 192.	b. c. d. a. b. c. d. e. a. b. c. teoc	also known as multiple endostosis occur in diaphysis involves long bones & skull paraosteal osteosarcoma x-ray diagnostic rarely invades medullary cavity stance muscles quadriceps hamstring anterior tibial peroneus longus gastrocnermins bow leg is due to bowing of tibia both tibias & femur mild degree in children needs no treatment Osgood sheller syndrome hondritis of
liko 180.	b. c. d. ely ir a. b. c. d. d. a. b. c. c.	mucosa submucosa serosa in ulcerative colitis malignancy is mostly child hood onset present of crypt abscess with cell abnormal cytology length of involvment rigid esophagoscopy is C/I in aneurysm lung abscess cervical spine damage ca esophagus CBD stone is managed by ERCP Stenting with T tube Direct surgical incision complication of gall stones	190. 191. 192.	b. c. d. a. b. c. d. e. a. b. c. c. teoc. a.	also known as multiple endostosis occur in diaphysis involves long bones & skull paraosteal osteosarcoma x-ray diagnostic rarely invades medullary cavity stance muscles quadriceps hamstring anterior tibial peroneus longus gastrocnermins bow leg is due to bowing of tibia both tibias & femur mild degree in children needs no treatment Osgood sheller syndrome hondritis of Upper tibia
180. 181.	b. c. d. ely ir a. b. c. d. d. a. b. c. c.	mucosa submucosa serosa in ulcerative colitis malignancy is mostly child hood onset present of crypt abscess with cell abnormal cytology length of involvment rigid esophagoscopy is C/I in aneurysm lung abscess cervical spine damage ca esophagus CBD stone is managed by ERCP Stenting with T tube Direct surgical incision	190. 191. 192.	b. c. d. a. b. c. d. e. a. b. c. c. tteocia. b.	also known as multiple endostosis occur in diaphysis involves long bones & skull paraosteal osteosarcoma x-ray diagnostic rarely invades medullary cavity stance muscles quadriceps hamstring anterior tibial peroneus longus gastrocnermins bow leg is due to bowing of tibia both tibias & femur mild degree in children needs no treatment Osgood sheller syndrome hondritis of Upper tibia Lower tibia
180. 181.	b. c. d. ely ir a. b. c. d. d. a. b. c. c.	mucosa submucosa serosa in ulcerative colitis malignancy is mostly child hood onset present of crypt abscess with cell abnormal cytology length of involvment rigid esophagoscopy is C/I in aneurysm lung abscess cervical spine damage ca esophagus CBD stone is managed by ERCP Stenting with T tube Direct surgical incision complication of gall stones	190. 191. 192.	b. c. d. a. b. c. d. e. a. b. c. c. tteocia. b.	also known as multiple endostosis occur in diaphysis involves long bones & skull paraosteal osteosarcoma x-ray diagnostic rarely invades medullary cavity stance muscles quadriceps hamstring anterior tibial peroneus longus gastrocnermins bow leg is due to bowing of tibia both tibias & femur mild degree in children needs no treatment Osgood sheller syndrome hondritis of Upper tibia

Log on to http://www.aippg.com/ for more Pre PG entrance papers. Contribute papers, answers to contribute@aippg.com

AIPPG.COM Med PG Entrance Made easy

- d. Patella
- e. Scaphoid
- 194. tallipo equino varus is due to A/E
 - a. spina bifida
 - b. idiopathic
 - c. aruopyogyrosis
 - d. neurologic disorders
- 195. mallet finger is due to avulsion of

extensor tendon of

- a. proximal phalynx
- b. middle phalynx
- c. distal phalynx
- d. meta carpel
- e. any of phalynx
- 196. Cough #
 - - a. occurs in COPD
 - b. Mid scapular line
 - c. Needs strapping
 - d. Associated with pain

Dermatology

- 197. pitryasis rubra pillaris
 - a. cephals caudal spread
 - b. more common in females
 - c. hyperkeratosis of palms and soles
 - d. cydosporme is effective
- 198. Morbilliform rash is seen in
 - a. scarlet fever
 - b. rubella
 - c. toxic shock syndrome

PGI MCQ Questions June 12 2002

AIPPG

Recollected Medical questions from MD/MS entrance exams. For More authentic papers visit www.Aippg.com

(pgi - pgimer)Post Graduate Institute, Chandigarh June 12 2002 Recollected Questions

- 1. ALL is predisposed to by
 - a. Blooms syndrome
 - b. Fanconi's syndrome
 - c. Ataxic telengectasia
 - d. Turners syndrome
 - e. Diamond blackfan syndrome
- 2. Klinefelters syndrome is associated with
 - a. XXY
 - b. Male phenotype
 - c. Infertility
 - d. Azoospermia
 - e. Bar body absent
- 3. True about testicular feminization is/are
 - a. Testes present
 - b. Female phenotype
 - c. XY
 - d. Secondary amennorhea
 - e. Uterus present
- 4. The activity of the following enzymes is decreased in starvation
 - a. Acy carnitine tranferase
 - b. Lipoprotien lipase
 - c. Citrate cleavage enzyme
 - d. Fatty acid synthase
 - e. Phosphoglucomutase
- 5. Regarding laryngomalacia true is/are
 - a. Most common cause of stridor in newborn
 - b. Sigma shaped epiglottis
 - c. Inspiratory stridor
 - d. Most require surgery
 - e. Stridor worsens on lying in prone position
- 6. When acute appendicitis is suspected it can be confirmed by
 - a. Clinical examination
 - b. Ultrasound
 - c. CT scan
 - d. TLC and DLC
 - e. Upper GI endoscopy
- 7. A female presenting with history of rash and polyarthritis. It is associated with
 - a. Antinuclear antibody
 - b. RA factor is positive
 - c. Bad obstetric history
 - d. Increased PTT
 - e. HLA B 27
- 8. All of the following are blood buffers except
 - a. Phosphates
 - b. Plasma proteins
 - c. Bicarbonates

- d. Oxygen
- e. Heamoglobin
- 9. Supine hypotension is seen in
 - a. Obesity
 - b. Ascites
 - c. Abdominal tumors
 - d. Pregnancy
 - e. Bradycardia
- 10. Lipid lowering drugs act on
 - a. HMG coA synthetase
 - b. HMG coA reductase
 - c. Mevalonate kinase
 - d. Lipase
 - e. Acyl coA transferase
- 11. Sterilizing agents include
 - a. Cyclohexidene
 - b. Ethelyne oxide
 - c. Diethyl ether
 - d. Gallamine
- 12. A patient presenting with a fasting blood sugar of 180 and post prandial sugar of 260. The management in his case include
 - a. Glibenclamide
 - b. Diet therapy + exercise
 - c. Diet therapy + exercise + metphormin
 - d. Insulin
 - e. Chlorpropamide
- 13. IgE is secreted by
 - a. Mast cells
 - b. Eosinophils
 - c. Plasma cells
 - d. Basophils
 - e. Neutrophils
- 14. Classical complement pathway is activated by
 - a. IgG
 - b. IgA
 - c. IgM
 - d. IgE
 - e. IgD
- 15. 3rd nerve palsy is caused by
 - a. Posterior communicating artery aneurysm
 - b. Mid brain infarct
 - c. Lateral medullary lesions
 - d. Pons infarct
 - e. Cerebellar tumors
- 16. Bilateral enlarged kidneys are seen in
 - a. Chronic glomerulonephritis
 - b. Pyelonephritis
 - c. Benign nephrosclerosis
 - d. Polycystic kidneys
 - e. Amylodosis
- 17. Trophic ulcers are caused by
 - a. Leprosy
 - b. Deep vien thrombosis
 - c. Burgers disease
 - d. Secondary syphilis
- 18. Burgers disease is associated with
 - a. Smoking

- b. Poor nutrition
- c. Alcoholic
- d. Prolonged standing
- e. Superficial thrombophlebitis
- 19. Hormones secreted by adrenal medulla are
 - a. Glucagon
 - b. Epinephrine
 - c. Cortisol
 - d. Insulin
 - e. Thyroxine
- 20. Hemithorax opacity with contralateral shift of mediastinum is
 - a. Massive pleural effusion
 - b. Consolidation
 - c. Collapse of lung
 - d. Large mass
 - e. Pneumothorax
- 21. Substrate level phosphorylation is seen in association with
 - a. Succinate dehydrgenase
 - b. Alpha ketogluterate dehydrogenase
 - c. Succinate thiokinase
 - d. Malanate dehydrogenase
 - e. Cis-aconitase
- 22. Alkylating agents include
 - a. Doxorubicin
 - b. Chlorambucil
 - c. Vincristine
 - d. Nitrogen mustard
 - e. Busulphan
- 23. Submucous glands are present in
 - a. Oesophagus
 - b. Doudenum
 - c. Stomach
 - d. Ascending colon
 - e. Ileum
- 24. True regarding Pendreds syndrome is
 - a. Consistently associated with deafness
 - b. Hypothyroidism
 - c. Mutation in the connexion coding region
 - d. Mutation in chromosome 21 causing receptor defect
- 25. True about carotid body tumor is
 - a. Non chromaffin paraganglioma
 - b. Good prognosis
 - c. Rarely metastasize
 - d. Is similar to mixed parotid tumor
- 26. Burkits lymphoma is associated with
 - a. B cell lymphoma
 - 6-14 translocation
 - b. Can present with abdominal mass
 - c. Raditherapy is used in treatment
- 27. Hepatic infarcts are seen in
 - a. Preeclampsia
 - b. Chronic venous congestion
 - c. Budd chiarri syndrome
 - d. Sepsis
 - e. Extrahepatic biliary atresia
- 28. Anti psychotics used in treatment of shizophrenia are

- a. Halopredol
- b. Chlorpromozine
- c. Immipramine
- d. Olanzapine
- e. Resperidone
- 29. Interventricular septum is developed from
 - a. Conus septum
 - b. Endocardial cushion defect
 - c. Left horn of sinus venosus
 - d. Ostium septum
 - e. Truncus septum
- 30. Physiological changes in pregnancy are
 - a. Insulin level is increased
 - b. There is increased BMR
 - c. Hypothyroidism
 - d. Growth hormone levels are decreased
- 31. High hepatic extraction ration is seen
 - a. Propranolol
 - b. Lidocaine
 - c. Diazepam
 - d. Phenytoin
 - e. Theophylline
- 32. The amino acid which is associated with atherosclerosis
 - a. Arginine
 - b. Homocysteine
 - c. Cysteine
 - d. Tryptophan
 - e. Alanine
- 33. Varicose viens are seen in
 - a. Deep vein thrombosis
 - b. Superficial venous thrombosis
 - c. AV fistula
 - d. Prolonged standing
 - e. Hypertension
- 34. Superficial perineal muscles include
 - a. Superficial transverse peroneii
 - b. Bulbospongiosis
 - c. Ischiocavernosis
 - d. Iliococcygeous
 - e. Pubococcygeous
- 35. The visual pathway consists of all of the following except
 - a. Optic tract
 - b. Geniculocalcerine fissure
 - c. Lateral geniculate body
 - d. Inferior colliculous
 - e. Pretectal region
- 36. Plantar flexion is brought about by which of the following muscles
 - a. Plantaris
 - b. Flexor hallucis longus
 - c. Tibialis anterior
 - d. Peroneus brevis
 - e. Soleus
- 37. Adductors of the vocal cords include
 - a. Posterior cricoaretenoids
 - b. Cricothyroid

- c. Anterior cricoaretenoids
- d. Aretenoepiglottis
- e. Transverse cricoaretenoids
- 38. Branches of anterior internal iliac arteries include
 - a. Posterior gluteal
 - b. Uterine
 - c. Obturator
 - d. Pudendal
 - e. Iliolumbar
- 39. In a CT scan cut section at the level of the celiac trunk, which of the following structures can be identified
 - a. Pancreas
 - b. Gall bladder
 - c. Inferior vena cava
 - d. Duodenum
 - e. Portal vien
- 40. In oculomotor nerve palsy, which of the following causes can be implicated
 - a. Posterior communicating artery aneurysm
 - b. Tolosa Hunt syndrome
 - c. Midbrain infarct
 - d. Pons Infarct
 - e. Lateral medullary lesions
- 41. Branches of the basilar artery include
 - a. Posterior inferior cerebral artery
 - b. Posterior cerebral artery
 - c. Middle cerebral artery
 - d. Posterior communicating artery
 - e. Anterior cerebral artery
- 42. Regarding acid secretion in the stomach
 - a. Increased gastrin secretion increases secretion
 - b. Secretin decreases secretion
 - c. Fractional test meal is the best screening index
 - d. H₂ receptor blockers block acid secretion
 - e. Total acid secretion reflects on the functional parietal cell mass
- 43. In a patient with transplanted heart which of the following are reasons for increased cardiac output in him during exercise
 - a. Reinnevation of the heart by the vagus
 - b. Intrinsic mechanisms
 - c. Increased epinephrine released from medulla
 - d. Bainbridge reflex
 - e. Due to Starlings effect
- 44. Regarding the renal excretion
 - a. Sodium reabsorption occurs in the DCT
 - b. Pottassium is both excreted and reabsorbed in the tubules
 - c. Heamoglobin is not excerted in the glomerulus as it is a large molecule
 - d. Glucose is reabsorbed in the DCT
 - e. Amino acids are reabsorbed in the collecting ducts
- 45. The histopathological features of Shock include
 - a. Acute tubular necrosis
 - b. Lung infarcts
 - c. Depletion of lipids in adrenal medulla
 - d. Periportal hepatic necrosis
 - e. Depletion of lymphocytes
- 46. In a patient which of the following would cause rhabdomyolisis and myoglobulinuria
 - a. Hyperpyrexia
 - b. Viper snake venom
 - c. Multiple hornet stings

- d. Prolonged coma
- e. Anemia
- 47. In the body bilirubin is obtained from
 - a. Heamoglobin
 - b. Myoglobin
 - c. Muscle
 - d. Cholestrol
 - e. Amino acids
- 48. All of the following are required for fat digestion except
 - a. Bile pigment
 - b. Gastric lipase
 - c. Colipase
 - d. Bile salts
 - e. Pancreatic lipase
- 49. Causes of sterile pyuria without urinary tract infection include
 - a. Cortical tubercular abcess
 - b. Pyelonephritis
 - c. Fungal infection
 - d. Gonococcal infection
 - e. Urolithiasis
- 50. Criteria for diagnosis of multiple myeloma include
 - a. Plasma cells in bone marrow greater then 30%
 - b. Bence jones proteins
 - c. Lytic bone lesions
 - d. Decreased beta 2 microglobulins
 - e. Rouleux formation in the blood
- 51. In a patient with acute arsenic poisoning which of the following strictures would show accumulation of arsenic
 - a. Liver
 - b. Bone marrow
 - c. Skin
 - d. Kidney
 - e. Brain
- 52. Both hepatic and renal failures can be caused by which of the following
 - a. Paracetamol toxicity
 - b. Carbon tetrachloride
 - c. Arsenic
 - d. Copper sulphate
 - e. Silver nitrate
- 53. Chronic arsenic poisoning causes
 - a. Pure sensory neuropathy
 - b. Pure Motor neuropathy
 - c. Mixed motor and sensory neuropathy
 - d. Painful neuropathy
 - e. Hyperkeratosis
- 54. Widmarks formula is used for estimation of
 - a. Cocaine
 - b. Arsenic
 - c. Alcohol
 - d. Carbon monoxide
 - e. Lead
- 55. McNaughtens rule is applicable in
 - a. Calculating length of fetus
 - b. In estimating stature
 - c. In insanity
 - d. In dactylography
 - e. To detect metals

- 56. Not seen in Wrights stain is
 - a. Reticulocytes
 - b. Basophilic stippling
 - c. Heinz bodies
 - d. Howell jolly bodies
 - e. Clot rings
- 57. Motor neuropathy is caused by
 - a. Dapsone
 - b. Cisplatin
 - c. Arsenic
 - d. Lead
 - e. Hypothyroidism
- 58. Tardy ulnar nerve palsy is caused by
 - a. Supracondylar #
 - b. Lateral condyle #
 - c. Olecranon #
 - d. Distal radioulnar dislocation
 - e. Medial condylar #
- 59. Hb A₂ is increased in
 - a. Alpha thallessemia
 - b. Iron deficiency anemia
 - c. Beta thallessemia
 - d. Sickle cell trait
 - e. Megaloblastic anemia
- 60. Metaphysical lesions seen commonly are
 - a. Metaphyseal fractures
 - b. Osteomyelitis
 - c. Osteosarcoma
 - d. Ewings sarcoma
 - e. Osteoclastoma
- 61. True regarding salmonella gastroenteritis include
 - a. Mainly diagnosed by serology
 - b. Blood and mucous are present in stools
 - c. Caused via animal products
 - d. Symptoms appear between 8 -48 hours
 - e. The features are mainly due to exotoxin released
- 62. True regarding E-Coli is/are
 - a. The LT labile toxin in ETEC acts via cAMP
 - b. In those types causing urinary infections the organism attaches by pili antigen
 - c. The ST stable toxin of ETEC is responsible for causation of HUS
 - d. The EIEC invasiveness is under plasmid control
 - e. In EPEC the toxin helps in invasion of the organism
- 63. The sputum examination under district TB control programme is done when the patient presents with which of the following
 - a. Cough for 1-2 weeks
 - b. Cough for 3-4 weeks
 - c. Heamoptysis
 - d. Chest pain
 - e. Intermittent fever
- 64. In cryptoccocal infection the organism can be readily demonstrated by
 - a. Albert's stain
 - b. India ink stain
 - c. Giemsa stain
 - d. Grams stain
 - e. Zeil Niehlson stain
- 65. Regarding HSV 2 infection which of the following are correct

- a. Primary infection is usually wide spread
- b. Recurrent attacks occur due to latent infection
- c. Encephalitis is commonly caused by it
- d. Newborn acquires the infection via the birth canal or at the time of labor
 - i. Treatment is by acyclovir
- 66. IgE is secreted by
 - a. Mast cells
 - b. Eosinophils
 - c. Basophils
 - d. Plasma cells
 - e. Neutrophils
- 67. The T helper cell subtype attach to which of the following sites
 - a. MHC I cells
 - b. MHC II cells
 - c. Processed peptide
 - d. CD8
 - e. Delta region
- 68. Apart from B cells, T cells there is a distinct third type of lymphocytes. They are
 - a. MHC cells
 - b. NK cells
 - c. Macrophages
 - d. Neutrophils
 - e. Eosinophils
- 69. All of the following are antigen presenting cells except
 - a. T cells
 - b. B cells
 - c. Fibroblasts
 - d. Dendritic cells
 - e. Langerhans cells
- 70. All of the following are true regarding H pylori except
 - a. Gram negative bacilli
 - b. Strongly associated with Duodenal ulcer
 - c. Associated with lymphoma
 - d. C14 urea breath test is used in the diagnosis
 - e. It should be eradicated in all cases when ever detected
- 71. Breast cancer is seen more commonly in women who
 - a. Consume non vegetarian food
 - b. Have early menopause
 - c. Smoke
 - d. Have multiple sex partners
 - e. Who did not breast feed their babies
- 72. Predisposing factors in colonic cancer is/are
 - a. Animal fat consumption
 - b. Familial adenomatous polyposis
 - c. Ulcerative colitis
 - d. Crohns disease
 - e. Tuberculosis
- 73. Abdominoperineal resection is preferred in colorectal cancer based on which of the following
 - a. Age of patient
 - b. Distance from anal verge
 - c. Fixity of tumor
 - d. Hepatic metastasis
 - e. Extent of tumor
- 74. Predisposing factors for skin cancer are
 - a. Lichen planus
 - b. Leukoplakia

- c. Bowens disease
- d. Psoriasis
- e. Behcets disease
- 75. True regarding ankylosing spondylitis is
 - a. More common in men
 - b. Associated with HLA B 27
 - c. Associated with B8
 - d. Affects only small joints
- 76. Squamous cell carcinoma in bladder is predisposed to by
 - a. Urolithiasis
 - b. Shistosomiasis
 - c. Persistent urachus
 - d. Polyp
 - e. Smoking
- 77. Restrictive Fragment Length Polymorphism is used in the diagnosis of
 - a. Thallessemia
 - b. Sickle cell trait
 - c. Gilbert's syndrome
 - d. Phenylketonuria
 - e. Von Gierke's disease
- 78. True regarding Gilberts syndrome is/are
 - a. Unconjugated hyperbilirubinemia
 - b. Increased liver transaminases
 - c. Bleeding tendencies
 - d. Autoantibodies are present
- 79. Regarding cholestasis of pregnancy which of the following is/are true
 - a. Deep jaundice is present
 - b. Pruritus is the 1st symptom
 - c. Maximum during the third trimester
 - d. Raised liver transaminases
- 80. Purpuric rashes are seen in
 - a. Dengue
 - b. Borrelia
 - c. Secondary syphilis
 - d. Measles
 - e. Typhoid
- 81. The most sensitive structure in a cell for radiotherapy is
 - a. Cell membrane
 - b. Mitochondria membrane
 - c. DNA
 - d. Plasma membrane
 - e. Cell enzymes
- 82. In spectroscopy nucleotides absorb at 260 nm wavelength. This absorption is due to
 - a. Purines and pyrimidines
 - b. Deoxyribose
 - c. Ribose
 - d. Histones
 - e. Phosphates
- 83. Regarding oncogenesis
 - a. Topoisomerase II causes break in both strands
 - b. P53 is the most common oncogene mutation causing cancer in humans
 - c. At G2-M phase there is loss of inhibitors controlling cell cycle
 - d. Decrease in telomerase activity causes antitumor effect
- 84. The investigation of choice in acute cholecystitis is
 - a. Ultrasound
 - b. HIDA scan

- c. CT scan
- d. Oral cholestogram
- e. MRI

85. All can cause hyperglycemia except

- a. Growth hormone
- b. Cortisol
- c. Epinephrine
- d. Glucagon
- e. Insulin

86. Primary hyperparathyroidism is caused by

- a. Parathyroid hyperplasia
- b. Parathyroid adenoma
- c. MEN syndrome
- d. Thyrotoxicosis
- e. Chronic renal failure

87. Hyperphosphatemia with hypocalcemia is seen in

- a. CRF
- b. Pseudohypoparathyroidsim
- c. Tumor lysis syndrome
- d. Vitamin D intoxication
- e. Sarcoidosis

88. Raised calcium and phosphate is seen in

- a. Chronic renal failure
- b. Vitamin D intoxication
- c. Hyperparathyroidism
- d. Pseudohypoparathyroidism
- e. Sarcoidosis

89. Hypokalemia is associated with

- a. Furesemide
- b. Cortisol
- c. Metabolic acidosis
- d. Amiloride
- e. Addison's disease

90. VIPOMA is associated with

- a. Watery diarrhea
- b. Hypochlorhydria
- c. Hyperchlorhydria
- d. Hyperkalemia
- e. Hypokalemia

91. Universal finding in Asthma is

- a. Hypoxia
- b. Hypercarbia
- c. Hypoxemia
- d. Respiratory acidosis
- e. Metabolic acidosis

92. Which of the following are seen in DIC

- a. Increased PT
- b. Increased BT
- c. Decreased fibrinogen degradation products
- d. Normal platelet count
- e. Decreased fibrinogen

93. True regarding postmenopausal osteoporosis is/are

- a. Decreased Vitamin D
- b. Decreased calcium
- c. Normal serum chemistries
- d. Decreased Vitamin C

- e. Ammenorrhea
- 94. Varicose veins are seen in
 - a. Deep vein thrombosis
 - b. Superficial venous thrombosis
 - c. AV fistula
 - d. Prolonged standing
 - e. Hypertension
- 95. Trendlenburgs test is positive in
 - a. Saphenofemoral incompetence
 - b. Perforator incompetence above knee
 - c. Deep vein incompetence
 - d. Perforator incompetence below knee
 - e. Superficial thrombophlebitis
- 96. True regarding A-V fistula is/are
 - a. Leads to cardiac failure
 - b. Local gigantism
 - c. Causes ulcers
 - d. Causes excess bleeding on injury
 - e. Closes spontaneously
- 97. The causes of dilated cardiomyopathy are
 - a. Viral myocarditis
 - b. Amylodosis
 - c. Alcohol
 - d. Lofflers endocarditis
 - e. Post partum cardiomyopathy
- 98. In comparison between restrictive cardiomyopathy and constrictive pericarditis they are differentiated as in constrictive pericarditis
 - a. The diastolic pressures are equalized
 - b. There is mild pericardial effusion
 - c. The pulmonary artery pressure is lesser then 50 mmHg
 - d. Presence of right heart failure
 - e. Associated with septal hypertrophy
- 99. True regarding inverted papilloma is
 - a. Common in children
 - b. Arises from the lateral wall
 - c. Always benign
 - d. Can be premalignant
 - e. Causes obstruction in nose
- 100. Which of the following are true about carcinoma larynx
 - a. The glottic carcinoma is the MC
 - b. Supraglottic has the best prognosis
 - c. Lymphatic spread is most common in the subglottic type
 - d. T1 tumor involving the glottis is best treated with radiotherapy only
 - e. Lymphatic spread is most common in supraglottic type
- 101. A 14 year old boy presented with epistaxis and a swelling in the cheek. Which of the following is true regarding his condition
 - a. Diagnosis is nasopharyngeal angiofibroma
 - b. Contrast CT is used to see the extent
 - c. Has high propensity to spread to lymphnodes
 - d. It arises from the roof of the nasopharynx
 - e. Surgery is treatment of choice

Medical QUESTIONS MCQS A I P P G .CO M your pg entrance partner

- 102. Metabolites of tryptophan can give rise to which of the following symptoms
 - a. Hypotension
 - b. Vasoconstriction
 - c. Sweating
 - d. Predispose to albinism

- e. Increase phenylketonuria
- 103. The amino acid which is associated with atherosclerosis
 - a. Arginine
 - b. Homocysteine
 - c. Cysteine
 - d. Tryptophan
 - e. Alanine
- 104. Hyperbaric oxygen is used in which of the following
 - a. Carbon monoxide poisoning
 - b. ARDS
 - c. Anaerobic infection
 - d. Septicemia
 - e. Pneumonia
- 105. Predisposing factors for gastric cancer include
 - a. Atrophic gastritis
 - b. Hyperplastic polyp
 - c. Adenomatous polyp
 - d. Achlorhydria
 - e. Animal fat consumption
- 106. Which of the following are seen in apoptosis
 - a. Membrane blebs
 - b. Inflammation
 - c. Nuclear fragmentation
 - d. Spindle formation
 - e. Cell swelling
- 107. True regarding recurrent thrombophlebitis (migratory thrombophlebitis) is Incomplete Question....
- 108. Which of the following investigations would U do for a case of strangulated hernia
 - a. Xray abdomen
 - b. Ultrasound abdomen
 - c. Aspiration of the contents of the sac
 - d. Correction of volume for hypovolemia
 - e. Prepare the OT for urgent surgery
- 109. True regarding carcinoma gall bladder is
 - a. Squamous cell carcinoma is the most common type
 - b. Presents with jaundice
 - c. Good prognosis
 - d. Gall stones predispose
 - e. 65% survival after surgey
- 110. Genetic abnormalities in the fetus can be diagnosed by
 - a. Maternal serum
 - b. Maternal urine
 - c. Amniotic fluid
 - d. Choroinic villi
 - e. Fetal blood
- 111. Membranous glomerulonephritis is associated with
 - a. Renal vein thrombosis
 - b. Hodgkins disease
 - c. Subepithelial dense deposits
 - d. Heamturia
 - e. Acute nephritis
- 112. Sensorineural deafness is seen in
 - a. Alports syndrome
 - b. Pierre Robins syndrome
 - c. Pendreds syndrome
 - d. Treacher Collins syndrome
 - e. Gauchers syndrome

- Heamoptysis is seen in
 - a. Mitral stenosis
 - b. Bronchogenic carcinoma
 - c. Bronchiectasis
 - d. Pneumonia
 - e. Empyema
- 114. Morphine can be administered as
 - a. Inhalation
 - b. Rectal
 - c. Subcutaneous
 - d. IV
 - e. Intramuscular
- 115. Properties making cardioselective beta blockers desirable are
 - a. Lesser Bronchoconstriction
 - b. No adverse effect on lipid profile
 - c. Less glucose intolerance
 - d. Can be used in Raynauds disease
 - e. Lesser AV block
- 116. Arteriolar dilators used in the treatment of congestive heart failure include
 - a. Hydralizine
 - b. Nifedipine
 - c. Prazosin
 - d. Enalapril
 - e. Nitrates
- 117. Diseases caused by EBV include
 - a. Infectious mononucleosis
 - b. Burkitts lymphoma
 - c. Kaposi's sarcoma
 - d. Nasopharyngeal carcinoma
 - e. Herpangina
- 118. High hepatic extraction ration is seen
 - a. Propranolol
 - b. Lidocaine
 - c. Diazepam
 - d. Phenytoin
 - e. Theophylline
- 119. The drugs which increase level of the ophilline include
 - a. Ciprofloxacin
 - b. Barbiturates
 - c. Cimetidine
 - d. Allopurinol
 - e. Phenytoin
- 120. Antipsychotics with lesser extrapyramidal side effects include
 - a. Clozapine
 - b. Respiridone
 - c. Thioridazine
 - d. Chlorpromazine
 - e. Haloperidol
- 121. Which of the following is true
 - a. Imipramine is used in the treatment of Endogenous depression
 - b. Diazepam has lesser sedative propensity as compared to barbiturates
 - c. Fluvaxamine is associated with weight gain
 - d. Thioridazine causes lesser extrapyramidal side effects
- 122. Drugs used in the treatment of Schizophrenia include
 - a. Chlorpromazine
 - b. Haloperidol

- c. Olanzapine
- d. Imipramine
- e. Resperidone
- 123. Shizophrenia has which of the following features in common with depression
 - a. Formal thought disorder
 - b. Social withdrawal
 - c. Poor personal care
 - d. Decreased interest in sex
 - e. Inappropriate behavior
- 124. Suicidal tendencies are seen in
 - a. Shizophrenia
 - b. Post traumatic stress disorder
 - c. Depression
 - d. OCD
 - e. Anxiety disorder
- 125. Features seen in Obsessions and compulsions is/are
 - a. Repetetiveness
 - b. Irresistiblility
 - c. Unpleasant
 - d. Social withdrawal
 - e. Poor personal care
- 126. Pleural fibrosis is caused by
 - a. Phenytoin
 - b. Methysegide
 - c. Amiodarone
 - d. Ergotamine
 - e. Ranitidine
- 127. True regarding bromocriptine
 - a. Natural derivative
 - b. Synthetic derivative
 - c. Also has alpha blocking property
 - d. Decreases GI motility
 - e. Acts on both D1 and D2
- 128. A lady with 16 weeks pregnancy presents with acute appendicitis. Management includes
 - a. Conservative treatment
 - b. Do early surgery
 - c. Appendecectomy with termination of pregnancy
 - d. Appendecectomy following child birth after 3rd trimester
 - e. Medical treatment with surgery on recurrence
- 129. A lady with 4 months ammenorhea presents with pain abdomen, constipation, and vomiting. What will be done in her management
 - a. X ray abdomen
 - b. USG
 - c. CT scan
 - d. Complete obstetrical evaluation
- 130. True regarding hirshsprungs disease is/are
 - a. Seen in infants and children only
 - b. Absence of auerbachs plexus in the involved segment
 - c. The involved segment is the dilated colon
 - d. Bleeding per rectum is a presenting feature
 - e. Surgery is used in the treatment
- 131. True about achalasia cardia is/are
 - a. Dysphagia is a presenting feature
 - b. Absence of auerbachs plexus is the cause
 - c. Eosophagectomy is used in treatment
 - d. Barium swallow shows irregular filling defect in the lower esophagus
 - e. Motility improving agents are used in treatment

- Bone marrow transplantation is indicated in
 - a. Osteopetrosis
 - b. Heamophilia
 - c. Mucopolysacharidosis
 - d. Ineffective erythropoeisis
 - e. Diamond Blackfan syndrome
- 133. Pancytopenia is seen in
 - a. Aplastic anemia
 - b. Megaloblastic anemia
 - c. Myelofibrosis
 - d. Myelodysplastic syndrome
 - e. Diamond Blackfan syndrome
- 134. Massive splenomegaly is associated with
 - a. Gauchers
 - b. Chronic kala azar
 - c. CML
 - d. Myelodysplastic syndrome
 - e. Splenic infarcts
- 135. Intravenous gammaglobulins are used in
 - a. Myasthenia Gravis
 - b. Multiple myeloma
 - c. ITP
 - d. Takayasu's arteritis
 - e. HUS
- 136. Perurethral catheterization is indicated in which of the following conditions
 - a. Prostatic carcinoma
 - b. Urethral trauma
 - c. Urethral stricture
 - d. Before taking the patient in for appendecectomy
 - e. Post op retention
- 137. The antigen binding region on the antibody is/are
 - a. Hinge region
 - b. Constant region
 - c. Variable region
 - d. Hypervariable region
 - e. Idiotype region
- 138. ANCA is associated with
 - a. Wegeners granulomatosis
 - b. Churg struas disease
 - c. Microscopic Polyangitis
 - d. Takayasu's arteritis
 - e. SLE
- 139. Find the correct match among the following
 - a. ANCA Takayasu's arteritis
 - b. Antihistone antibodies SLE in the newborn
 - c. Naproxone Pseudoporphyria
 - d. Antimitochondrial antibody-PBC
- 140. Peripheral pulmonic stenosis is associated with all except
 - a. Sub aortic stenosis
 - b. Takayasu's arteritis
 - c. William's syndrome
 - d. Coarctation of aorta
 - e. Rubella
- 141. Wide split S_2 is seen in
 - a. Endocardial cushion defect
 - b. Ebstien anomaly

- c. Transposition of great vessels
- d. Anomalous origin of pulmonary artery
- e. Truncus arteriosis
- 142. True about Hepatocellular carcinoma is/are
 - a. Most commonly associated with HBV/HCV
 - b. Cirrhosis is usually predisposing
 - c. Fibrolamellar variety is not associated with cirrhosis
 - d. Less propensity of vascular invasion
 - e. Alcoholic cirrhosis does not predispose to cancer
- 143. Immunoflourence test in skin is positive in
 - a. Scabies
 - b. Lichen planus
 - c. Pemphigus vulgaris
 - d. Erythema Multiforme
 - e. Atopic dermatitis
- 144. Mucous lesions are seen in
 - a. Secondary syphilis
 - b. Dermatitis herpetiformis
 - c. Psoriasis
 - d. Pemphigus
 - e. Porphyria
- 145. Loosers zones are seen
 - a. Osteoporosis
 - b. Hyperparathyrodism
 - c. Osteomalacia
 - d. Multiple myeloma
 - e. Pagets
- 146. Osteoarthritis commonly involves
 - a. Proximal interphalengeal joint
 - b. Distal interphalyngeal joint
 - c. 1st carpophalegeal joint
 - d. Wrist joint
 - e. Distal radioulnar joint
- 147. Early morning stiffness is seen in
 - a. Osteoarthritis
 - b. Ankylosing spondylitis
 - c. Rheumatoid arthritis
 - d. SLE associated arthritis
 - e. Psoriasis
- 148. Fracture of talus without displacement in X ray would give rise to
 - a. Avascular necrosis of Body of talus
 - b. Avascular necrosis of neck of talus
 - c. Osteoarthritis of ankle
 - d. Osteonecrosis of head of talus
- 149. McMurray's test is positive in damage to
 - a. Anterior cruciate ligament
 - b. Posterior cruciate ligament
 - c. Medial semilunar cartilage
 - d. Lateral semilunar cartilage
 - e. Popliteal bursa
- 150. In anterior cruciate ligament tear which of the following tests are positive
 - a. Lachmans Test
 - b. Mcmurray's test
 - c. Pivot test
 - d. Anterior drawers test
- 151. The bone density is increased in all of the following except

- a. Avascular necrosis of bone
- b. Uric acid deposition in the bone
- c. Fracture and collapse of cancellous bone
- d. Periosteal reaction
- e. Flourosis
- 152. Regarding brucella all of the following are true except
 - a. Man to man transmission
 - b. It is a zoonosis
 - c. Blood culture is used for diagnosis
 - d. Brucella miletensis is the commonest cause
 - e. Transmitted through animal products
- 153. Disease transmitted by arboviral include
 - a. Yellow fever
 - b. Japanese encephalitis
 - c. Trench fever
 - d. Epidemic typhus
 - e. Dengue
- 154. Diseases transmitted by louse include
 - a. Epidemic typhus
 - b. Endemic typhus
 - c. Trench fever
 - d. Rocky mountain fever
 - e. Scrub typhus
- 155. True regarding point source epidemic include
 - a. Rapid rise
 - b. Rapid fall
 - c. Secondary peaks do not occur
 - d. Slow rise
 - e. Slow fall
- 156. In patients with substance abuse for maintenance drugs used is/are
 - Naltrexone
 - b. Naloxone
 - c. Disulfiram
 - d. Clonidine
 - e. Lithium
- 157. Ondansetron acts by
 - a. Acts directly on the CTZ
 - b. 5 HT₃ antagonist
 - c. Acts on D1, D2 receptors
 - d. Inhibits vomiting center
 - e. Increases GIT motility
- 158. True about gout is
 - a. Occurs due to accumulation of urea crystals in the joints
 - b. Can be precipitated by pyrazinamide
 - c. Birefringent crystals are present in the joints
 - d. Occurs more in females
 - e. Due to decreased excretion of uric acid
- 159. Diabetes Mellitus can lead to the following complications
 - a. Vitreous hemorrhage
 - b. Rubeosis Iridis
 - c. Primary retinal detachment
 - d. 3,4th and 6th nerve palsy
 - e. Hypermetropia
- 160. Posterior subcapsular cataract is diagnosed by
 - a. Direct ophthalmoscopy
 - b. Indirect ophthalmoscopy
 - c. Distant direct opthalmoscopy

- d. Slit lamp microscopy
- e. Examination with aplain mirror at a distance of 1 m
- 161. Refractive power of the eye can be changed by
 - a. Radial keratotomy
 - b. Keratomileusis
 - c. Intraocular lens
 - d. LASIK
 - e. Photocoagulation
- 162. In angle closure glaucoma, treatment given to the fellow is
 - a. Pilocarpine eye drops
 - b. Atropine eye drops
 - c. Laser iridotomy
 - d. Trabeculoplasty
 - e. Physostigmine eye drops
- 163. Parenchymatous xerosis of the conjuctiva is caused by
 - a. Trachoma
 - b. Vitamin A deficiency
 - c. Vernal catarrh
 - d. Phlyctenular conjuctivitis
 - e. Alkali burns
- 164. Charcots joint is caused by all of the following except
 - a. Arnold chiarri malformation
 - b. Syrngomyelia
 - c. Secondary syphilis
 - d. Leprosy
 - e. Hydrocephalus
- 165. Short stature is seen in
 - a. Maternal deprivation syndrome
 - b. Hypothyroidism
 - c. Bulimia
 - d. Paternal smoking
 - e. IUGR
- 166. True regarding acute osteomyelitis in child is/are
 - a. Diagnosis is by Xray after 8-10 days of onset of infection
 - b. Diagnosis must be suspected on all cases of subcutaneous cellulites
 - c. There is diffuse tenderness at the site
 - d. Treatment should be for at least 4 weeks
 - e. Salmonella is the most common cause
- 167. True about mycobacterium tuberculosis is/are
 - a. Can produce visible colonies in a weeks time on LJ media
 - b. Decolorized with 20% suphuric acid
 - c. Facultative aerobes
 - d. It is niacin positive
- 168. Anterior scalloping of the vertebrae is seen in
 - a. Aortic aneurysm
 - b. Tuberculosis
 - c. Renal tumors
 - d. Sarcoidosis
- 169. Regarding aqueous humor which of the following is correct
 - a. It is secreted 2-3 ml/min
 - b. It is secreted by ciliary processes
 - c. It has less protein then plasma
 - d. It has less vitamin C then plasma
 - e. Provides nutrition
- 170. Which of the following drugs is associated with least causation of raised intraocular tension
 - a. Hydrocortizone
 - b. Prednisolone

- c. Fluvamethezone
- d. Triamcinolone
- e. Rexamethasone
- 171. Which of the following are associated with increased risk of colorectal cancer
 - a. Increased intake of animal fat
 - b. Aspirin intake
 - c. Enteric colitis
 - d. Amoebic colitis
 - e. Ulcerative colitis
- 172. True about amoebic colitis is/are
 - a. Commonly caused by entameoba histolytica
 - b. Cyst found in soil contains 8 nuclei
 - c. Flask shaped ulcers are found
 - d. Most common site is the ceacum
 - e. Is premalignant
- 173. Premalignant lesions of skin include
 - a. Leukoplakia
 - b. Bowens disease
 - c. Pagets disease of nipple
 - d. Psoriasis
 - e. Pemphigus
- 174. In the diagnosis of filariasis the blood sample collected for identification of microfilaria is stored

in/as

- a. Citrated blood
 - b. EDTA
 - c. Oxalated blood
 - d. Heparinized blood
 - e. Defibrinogenated blood
- 175. Secondary messengers include
 - a. cAMP
 - b. IP3
 - c. DAG
 - d. cGMP
 - e. ADP
- 176. Increased severity of mitral stenosis is demonstrated by
 - a. Loud S1
 - b. Increased S2-OS gap
 - c. Prolonged diastolic murmur
 - d. S3
 - e. S4
- 177. Left sided pleural effusion is seen
 - a. Pancreatitis
 - b. Rheumatoid lung
 - c. Hypoproteinosis
 - d. CHF
 - e. Pulmonary artery obstruction due to emboli
- 178. True about Quinsy is/are
 - a. Penicillin is used in treatment
 - b. Abcess is located within the capsule
 - c. Occurs bilaterally
 - d. Immediate tonsillectomy is advised
 - e. Patient presents with toxic features and drooling of saliva
- 179. Transudative pleural effusion is seen
 - a. Renal artery stenosis
 - b. Nephrotic syndrome
 - c. SLE
 - d. Rheumatoid arthritis

- PGI MCQ questions june 2002 chandigarh medical questions entrance examinations 180. Live attenuated vaccines are a. Sabin vaccine b. BCG c. Varicella d. H.Infleunza e. HBV 181. HIV infection is associated with a. Glandular like fever illness b. Generalized lymphadenopathy c. Gonococcal septicemia d. Sinus disease e. Presenile dementia Volume of air taken in and given out during normal respiration is referred to as 182. a. Inspiratory reserve volume b. Tidal volume c. Expiratory reserve volume d. Vital capacity e. Inspiratory capacity 183. True regarding idiopathic pulmonary fibrosis is a. Decreased FEV1 b. Decreased FEV/FVC c. Decreased DLco d. Decreased residual volume e. Decreased TLC 184. Choose the correct match -RA 27/3 a. Mumps b. Rubella -Jeryl lynn strain c. Measles -Edmonston Zagreb strain d. BCG -Danish 1331 strain e. Polio -shwartz strain 185. Regarding Hypoxemia, it is seen in a. Hypoventilation b. Decreased FiO2 c. Myasthenia gravis d. Pulmonary emboli e. Diazepam over dose 186. SSPE is associated with a. Mumps b. Measles c. Rubella d. Typhoid e. Diphtheria 187. In a patient with CRF which of the following drugs are to be given with caution a. Spirinolactone b. Amlodipine c. Amiloride d. Pottasium binding resins e. Furesemide 188. Acute pancreatitis is caused by
 - - a. Gall stones
 - b. Alcohol intake
 - c. Starvation
 - d. Hyperparathyroid phenomenon
 - e. Thyrotoxicosis

PGI 2002 MCQS

189. A patient was started on antihypertensive treatment develops renal insufficiency, the drug/drugs implicated are

- a. Beta blocker
- b. Alpha blocker
- c. Calcium channel blocker
- d. AT1 antagonist
- e. Enalapril
- 190. Woods lamp is used in the diagnosis of
 - a. Tinea capatis
 - b. Tinea versicolor
 - c. Pityriasis rosea
 - d. Psoriasis
 - e. Lichen planus
- 191. 13 –cis retinoic acid is used in as
 - a. Chemoprophylactic
 - b. Chemotherapeutic
 - c. Radiosensitive
 - d. Radioprotective
 - e. Immuno stimulant
- 192. In patient suffering through CML the heamoglobin level falls from 11gm% to 4 gm%, in a short span of time. Also the spleen shows an increase in size. The cause for this could be
 - a. Accelerated CML
 - b. CML in blast crisis
 - c. Ineffective erthropoiesis
 - d. Myelofibrosis
 - e. Infection
- 193. True regarding Legionella pneumonia include
 - a. It occurs in epidemics
 - b. It is treated by penicillin
 - c. It is associated with splenomegaly
 - d. Can be easily diagnosed from sputum
 - e. More common in children

Aippg PGI questions june 12 2002

- 194. Chordoma commonly involves which of the following sites
 - a. Dorsal spine
 - b. Clivus
 - c. Lumbar spine
 - d. Sacrum
 - e. Cerical spine
- 195. True about oocyte is
 - a. It is also called primordial follicle
 - b. Formed after a single meiotic division
 - c. Maximum in number during the 5th month fetus
 - d. It is in prophase arrest
 - e. Also known as blastocyst
- 196. Ovary develops from
 - a. Mullerian duct
 - b. Genital ridge
 - c. Genital tubercle
 - d. Mesonephric duct
 - e. Sinovaginal bulbs
- 197. Turcots syndrome is associated with
 - a. Duodenal polyps
 - b. Familial adenosis
 - c. Brain tumors
 - d. Villous adenomas
 - e. Hyperplastic polyps
- 198. Black gun powder all of the following are found except
 - a. Charcoal

- b. Pottassium nitrate
- c. Sulphur
- d. Lead peroxide
- e. Arsenic
- 199. Haab's straie is seen in
 - a. Angle closure glaucoma
 - b. Infantile glaucoma
 - c. Stargardt's disease
 - d. Disciform keratitis
 - e. Leber's disease
- 200. In a young patient presenting with recurrent vitreous heamorrage
 - a. Eales disease
 - b. CRVO
 - c. Proliferative retinopathy
 - d. Coats disease
 - e. Episcleritis
- 201. LMN lesion includes
 - a. Dorsal horn cells
 - b. Sympathetic ganglia
 - c. Peripheral nerve
 - d. Gasserian ganglia
 - e. Anterior horn cells
- 202. Functions of basal ganglia include
 - a. Gross motor
 - b. Skilled movements
 - c. Emotion
 - d. Maintaining equilibrium
 - e. Co-ordination of movements
- 203. Central muscle relaxant acts by
 - a. Decreasing nerve conduction
 - b. Inhibits spinal polysynaptic reflexes
 - c. Blocks conduction across nerve muscle junction
 - d. CNS depression
 - e. Decreases muscle excitation
- 204. Preaneasthetic medication is used for which of the following reasons
 - a. It decreases the autonomic reflexes
 - b. It helps in anesthesia
 - c. Reduce anesthetic side effects
 - d. Decrease blood pressure
 - e. Prevent tachycardia
- 205. In myasthenia gravis which of the following should not be given
 - a. Gallamine
 - b. Neostigmine
 - c. Aminoglycoside antibiotics
 - d. Metronidazole
- WHO ORS contains
 - a. Na+ 2.5 gms
 - b. K+ 1.5 gms
 - c. Glucose 20 gm
 - d. Sucrose 108 gm %
 - e. Potassium bisulphate- 90
- 207. In IV hyperalimentation given is/are
 - a. Hypertonic saline
 - b. Fats
 - c. Amino acids
 - d. Dextrose
 - e. Low molecular weight dextran

- 208. Health is associated by
 - a. Mental peace
 - b. Adequate nutrition
 - c. Daily moderate physical activity
 - d. Yearly blood and urine examination
 - e. Less stress
- 209. CA-125 is associated with
 - a. Carcinoma colon
 - b. Ca breast
 - c. Ca ovary
 - d. Ca lung
 - e. Ca pancreas
- 210. CEA as a tumor marker is useful in carcinoma colon
 - a. Levels give an indication of prognosis after surgery
 - b. Extent of tumor
 - c. Post op fall in CEA reflects complete clearance of tumor
 - d. Follow up after surgery for recurrence
 - e. High levels reflect metastasis
- 211. True about septal heamatoma is /are
 - a. Common in adults
 - b. Occurs commonly due to trauma
 - c. Can lead to saddle nose deformity
 - d. Conservative management
 - e. Leads to formation of abscess after sometime
- 212. In management of head injury
 - a. Antibiotics are given for upto 48 hours
 - b. CT scan of head is done
 - c. Hydrocortisone is given
 - d. Complete clinical examination is required
 - e. Diazepam is given
- 213. True about CSF rhinorrhea
 - a. Commonly occurs due to break in cribriform plate
 - b. Decreased glucose content confirms diagnosis
 - c. Contains less amount of proteins
 - d. Immediate surgery is required
- 214. True about Fox Fordyce spot is
 - a. It is more common in females
 - b. Reflects presence of internal malignancy
 - c. Is premalignant
 - d. Present in axilla and groin
 - e. Presents with itching
- 215. Carcinoma of the right colon presents as
 - a. Anemia
 - b. Mass in the right iliac fossa
 - c. Bleeding PR
 - d. Alternate constipation and diarrhea
 - e. Presents with obstruction commonly
- 216. Immediate surgery is required in
 - a. Adhesions
 - b. Volvolus
 - c. Perforated appendix with paralytic ileus
 - d. Intestinal obstruction
 - e. Tubercular stricture
- 217. In external beam radiotherapy used is/are
 - a. I-123
 - b. Cesium 137
 - c. Co-60

- d. Tc 99
- e. Iridium –191
- 218. All of the following iodine isotopes are in use except
 - a. I 131
 - b. I 123
 - c. I 125
 - d. I 122
 - e. I 129
- 219. Breech presentation with hydrocephalous is managed by
 - a. Ceasarian section
 - b. Transabdominal CSF decompression
 - c. Pervaginal decompression of after coming head
 - d. Craniotomy of after coming head
- 220. A postmenopausal woman presenting with bleeding PV has a mass in the fornix measuring 3*3 cms.

Which of the following can be considered in the diagnosis

- a. Carcinoma Endometrium of uterine body
- b. Tuboovarian mass
- c. Ovarian theca tumors
- d. Dermoid tumor of ovary
- e. Subserous fibroid
- 221. Non irritant gas causing systemic toxicity include
 - a. Ammonia
 - b. Hydrochloric acid
 - c. Carbon monoxide
 - d. Nitrogen
 - e. Chlorine
- 222. True about adenoids is/are
 - a. Failure to thrive
 - b. Mouth breathing
 - c. CT scan is done to assess size
 - d. Immediate surgery is required for even mild symptoms
 - e. Glottic arch palate is seen
- 223. Nocardia is differentiated from actinomycosis by
 - a. Gram stain
 - b. Acid stain
 - c. Different clinical features
 - d. Facultative anaerobe
- 224. True about Creutzfeldt Jacobs disease is
 - a. Inheritable disease
 - b. Corneal implants transmit disease
 - c. It is transmitted by RNA containing organism
 - d. Transmitted by DNA containing organism
 - e. Arthropod borne disease
- 225. Prominent a waves are seen in all of the following except
 - a. Mitral stenosis
 - b. Tricuspid stenosis
 - c. Pulmonary hypertension
 - d. Right atrial myxoma
 - e. ASD
- 226. Uterine fibromyoma is associated with
 - a. Endometriosis
 - b. PID
 - c. Ca ovary
 - d. Amennorhea
 - e. Tamoxifen
- 227. True about hepatitis A include
 - a. IgG anti Hep A is used in diagnosis

- b. Boiling for 5 minutes kills the virus
- c. Spread by faeco-oral route
- d. Incubation period is 45-180 days
- e. Predisposes to cirrhosis
- 228. Arlt's line is seen in
 - a. Opthalmia neonatorum
 - b. Trachoma
 - c. Angular conjunctivitis
 - d. Phlyctenular conjunctivitis
 - e. Vernal catarrh
- 229. Dietary cholesterol is transported to extra hepatic tissues by
 - a. IDL
 - b. VLDL
 - c. Chylomicrons
 - d. LDL
 - e. HDL
- 230. True regarding fibomyoma uterus is/are
 - a. Estrogen dependant
 - b. Capsulated
 - c. Can lead to red degeneration in pregnancy for which immediate surgery is required
 - d. Danazol is used in treatment
 - e. Pressure symptoms when present at the cervix
- 231. In rheumatoid arthritis
 - a. More common in females
 - b. Disease primarily affects cartilage
 - c. Involves small and large joints
 - d. Presence of RA factor is diagnostic
- 232. Hepatic infarcts are seen in
 - a. Chronic passive venous congestion
 - b. Acute Budd Chiarri syndrome
 - c. Septicemia
 - d. Hepatoveno-occlusive disease
 - e. Extra hepatic biliary obstruction
- 233. The surgical lobes of liver are divided on the basis of
 - a. Hepatic vein
 - b. Hepatic artery
 - c. Bile ducts
 - d. Hepatic portal vein
 - e. Central vein
- 234. Most important diameters of pelvis during labor is/are
 - a. Interspinous diameter in mid pelvis
 - b. Oblique diameter in inlet
 - c. AP diameter at outlet
 - d. Transtubercular diameter
 - e. Intertubercular diameter
- 235. Pubertal menorrhagia is managed by
 - a. Progesterone
 - b. Estrogen and progesterone
 - c. GnRH
 - d. Danazol
 - e. Surgery
- 236. Bilateral breast carcinoma is caused by
 - a. Scirrhous carcinoma
 - b. Medullary carcinoma
 - c. Lobular carcinoma
 - d. Intra ductal carcinoma
 - e. Paget's disease

- 237. Enucleation is done in all of the following except
 - a. Retinoblastoma with glaucoma
 - b. Dystoma of ciliary body
 - c. Vitreous hemorrhage
 - d. Malignant melanoma
 - e. Malignant glaucoma
- 238. Familial Retinoblastoma is associated with
 - a. Presents at later age
 - b. More commonly bilateral
 - c. Associated with other malignancies
 - d. Better prognosis
 - e. Is due to mutation
- 239. Continous variables are depicted graphically as
 - a. Histogram
 - b. Pie chart
 - c. Frequency polygan
 - d. Bar chart
 - e. Olgive
- 240. True regarding DIC is
 - a. Increased PT
 - b. Increased PTT
 - c. Decreased fibrinogen degradation products
 - d. Decreased fibrinogen
 - e. Normal platelet count
- 241. Glucose intolerance is caused by
 - a. Thiazides
 - b. Enalapril
 - c. Propranolol
 - d. Furesemide
 - e. AT1 antagonist
- 242. True about oxytocin is/are
 - a. It is secreted by anterior pituitary
 - b. It acts on the myoepithelial cells of breast
 - c. It causes contraction of uterus in labor
 - d. It causes retention of water
 - e. Also has sympathetic activity
- 243. True about HCG is/are
 - a. Glycoprotien
 - b. Has 2 subunits
 - c. Increased to maximum level in 3rd trimester
 - d. Secreted by trophoblastic tissue
 - e. The alpha subunit is specific
- 244 The antigen-binding region on the antibody is/are
 - a. Hinge region
 - b. Constant region
 - c. Variable region
 - d. Hyper variable region
 - e. Idiotype region
 - 245 Prominent a waves are seen in all of the following except
 - a. Mitral stenosis
 - b. Tricuspid stenosis
 - c. Pulmonary hypertension
 - d. Right atrial myxoma
 - e. ASD

PGIMER CHANDIGARH MD MS ENTRANCE EXAMINATION QUESTIONS [recollected]

www.aippg.com medical post graduation entrance examinations guidance informations

visit our message board/ "QUESTION FORUM"

HOME: WWW.AIPPG.COM

DISCLAIMER & TERMS OF USE

Your Partner for Medical **Post graduation** examinations Visit our **AIIMS** section www.aippg.com/aiims.html

PGI MCQ Questions June 12 2002

Recollected Medical questions from MD/MS entrance exams. For More authentic papers visit www.Aippg.com

- 1. ALL is predisposed to by
 - a. Blooms syndrome
 - b. Fanconi's syndrome
 - c. Ataxic telengectasia
 - d. Turners syndrome
 - e. Diamond blackfan syndrome
- 2. Klinefelters syndrome is associated with
 - a. XXY
 - b. Male phenotype
 - c. Infertility
 - d. Azoospermia
 - e. Bar body absent
- 3. True about testicular feminization is/are
 - a. Testes present
 - b. Female phenotype
 - c. XY
 - d. Secondary amennorhea
 - e. Uterus present
- 4. The activity of the following enzymes is decreased in starvation
 - a. Acy carnitine transerase
 - b. Lipoprotien lipase
 - c. Citrate cleavage enzyme
 - d. Fatty acid synthase
 - e. Phosphoglucomutase
- 5. Regarding laryngomalacia true is/are
 - a. Most common cause of stridor in newborn
 - b. Sigma shaped epiglottis
 - c. Inspiratory stridor
 - d. Most require surgery
 - e. Stridor worsens on lying in prone position
- 6. When acute appendicitis is suspected it can be confirmed by
 - a. Clinical examination
 - b. Ultrasound
 - c. CT scan
 - d. TLC and DLC

- e. Upper GI endoscopy
- 7. A female presenting with history of rash and polyarthritis. It is associated with
 - a. Antinuclear antibody
 - b. RA factor is positive
 - c. Bad obstetric history
 - d. Increased PTT
 - e. HLA B 27
- 8. All of the following are blood buffers except
 - a. Phosphates
 - b. Plasma proteins
 - c. Bicarbonates
 - d. Oxygen
 - e. Heamoglobin
- 9. Supine hypotension is seen in
 - a. Obesity
 - b. Ascites
 - c. Abdominal tumors
 - d. Pregnancy
 - e. Bradycardia
- 10. Lipid lowering drugs act on
 - a. HMG coA synthetase
 - b. HMG coA reductase
 - c. Mevalonate kinase
 - d. Lipase
 - e. Acyl coA transferase
- 11. Sterilizing agents include
 - a. Cyclohexidene
 - b. Ethelyne oxide
 - c. Diethyl ether
 - d. Gallamine
- 12. A patient presenting with a fasting blood sugar of 180 and post prandial sugar of 260. The management in his case include
 - a. Glibenclamide
 - b. Diet therapy + exercise

- c. Diet therapy + exercise + metphormin
- d. Insulin
- e. Chlorpropamide
- 13. IgE is secreted by
 - a. Mast cells
 - b. Eosinophils
 - c. Plasma cells
 - d. Basophils
 - e. Neutrophils
- 14. Classical complement pathway is activated by
 - a. IgG
 - b. IgA
 - c. IgM
 - d. IgE
 - e. IgD
- 15. 3rd nerve palsy is caused by
 - a. Posterior communicating artery aneurysm
 - b. Mid brain infarct
 - c. Lateral medullary lesions
 - d. Pons infarct
 - e. Cerebellar tumors
- 16. Bilateral enlarged kidneys are seen in
 - a. Chronic glomerulonephritis
 - b. Pyelonephritis
 - c. Benign nephrosclerosis
 - d. Polycystic kidneys
 - e. Amylodosis
- 17. Trophic ulcers are caused by
 - a. Leprosy
 - b. Deep vien thrombosis
 - c. Burgers disease
 - d. Secondary syphilis
- 18. Burgers disease is associated with
 - a. Smoking
 - b. Poor nutrition
 - c. Alcoholic
 - d. Prolonged standing
 - e. Superficial thrombophlebitis
- 19. Hormones secreted by adrenal medulla are
 - a. Glucagon
 - b. Epinephrine
 - c. Cortisol

- d. Insulin
- e. Thyroxine
- 20. Hemithorax opacity with contralateral shift of mediastinum is
 - a. Massive pleural effusion
 - b. Consolidation
 - c. Collapse of lung
 - d. Large mass
 - e. Pneumothorax
- 21. Substrate level phosphorylation is seen in association with
 - a. Succinate dehydrgenase
 - b. Alpha ketogluterate dehydrogenase
 - c. Succinate thiokinase
 - d. Malanate dehydrogenase
 - e. Cis-aconitase
- 22. Alkylating agents include
 - a. Doxorubicin
 - b. Chlorambucil
 - c. Vincristine
 - d. Nitrogen mustard
 - e. Busulphan
- 23. Submucous glands are present in
 - a. Oesophagus
 - b. Doudenum
 - c. Stomach
 - d. Ascending colon
 - e. Ileum
- 24. True regarding Pendreds syndrome is
 - a. Consistently associated with deafness
 - b. Hypothyroidism
 - c. Mutation in the connexion coding region
 - d. Mutation in chromosome 21 causing receptor defect
- 25. True about carotid body tumor is
 - a. Non chromaffin paraganglioma
 - b. Good prognosis
 - c. Rarely metastasize
 - d. Is similar to mixed parotid tumor
- 26. Burkits lymphoma is associated with
 - a. B cell lymphoma

- 6-14 translocation
- b. Can present with abdominal mass
- c. Raditherapy is used in treatment
- 27. Hepatic infarcts are seen in
 - a. Preeclampsia
 - b. Chronic venous congestion
 - c. Budd chiarri syndrome
 - d. Sepsis
 - e. Extrahepatic biliary atresia
- 28. Anti psychotics used in treatment of shizophrenia are
 - a. Halopredol
 - b. Chlorpromozine
 - c. Immipramine
 - d. Olanzapine
 - e. Resperidone
- 29. Interventricular septum is developed from
 - a. Conus septum
 - b. Endocardial cushion defect
 - c. Left horn of sinus venosus
 - d. Ostium septum
 - e. Truncus septum
- 30. Physiological changes in pregnancy are
 - a. Insulin level is increased
 - b. There is increased BMR
 - c. Hypothyroidism
 - d. Growth hormone levels are decreased
- 31. High hepatic extraction ration is seen
 - a. Propranolol
 - b. Lidocaine
 - c. Diazepam
 - d. Phenytoin
 - e. Theophylline
- 32. The amino acid which is associated with atherosclerosis
 - a. Arginine
 - b. Homocysteine
 - c. Cysteine
 - d. Tryptophan
 - e. Alanine
- 33. Varicose viens are seen in

- a. Deep vein thrombosis
- b. Superficial venous thrombosis
- c. AV fistula
- d. Prolonged standing
- e. Hypertension
- 34. Superficial perineal muscles include
 - a. Superficial transverse peroneii
 - b. Bulbospongiosis
 - c. Ischiocavernosis
 - d. Iliococcygeous
 - e. Pubococcygeous
- 35. The visual pathway consists of all of the following except
 - a. Optic tract
 - b. Geniculocalcerine fissure
 - c. Lateral geniculate body
 - d. Inferior colliculous
 - e. Pretectal region
- 36. Plantar flexion is brought about by which of the following muscles
 - a. Plantaris
 - b. Flexor hallucis longus
 - c. Tibialis anterior
 - d Peroneus brevis
 - e. Soleus
- 37. Adductors of the vocal cords include
 - a. Posterior cricoaretenoids
 - b. Cricothyroid
 - c. Anterior cricoaretenoids
 - d. Aretenoepiglottis
 - e. Transverse cricoaretenoids
- 38. Branches of anterior internal iliac arteries include
 - a. Posterior gluteal
 - b. Uterine
 - c. Obturator
 - d. Pudendal
 - e. Iliolumbar
- 39. In a CT scan cut section at the level of the celiac trunk, which of the following structures can be identified
 - a. Pancreas
 - b. Gall bladder
 - c. Inferior vena cava
 - d. Duodenum

- e. Portal vien
- 40. In oculomotor nerve palsy, which of the following causes can be implicated
 - a. Posterior communicating artery aneurysm
 - b. Tolosa Hunt syndrome
 - c. Midbrain infarct
 - d. Pons Infarct
 - e. Lateral medullary lesions
- 41. Branches of the basilar artery include
 - a. Posterior inferior cerebral artery
 - b. Posterior cerebral artery
 - c. Middle cerebral artery
 - d. Posterior communicating artery
 - e. Anterior cerebral artery
- 42. Regarding acid secretion in the stomach
 - a. Increased gastrin secretion increases secretion
 - b. Secretin decreases secretion
 - c. Fractional test meal is the best screening index
 - d. H₂ receptor blockers block acid secretion
 - e. Total acid secretion reflects on the functional parietal cell mass
- 43. In a patient with transplanted heart which of the following are reasons for increased cardiac output in him during exercise
 - a. Reinnevation of the heart by the vagus
 - b. Intrinsic mechanisms
 - c. Increased epinephrine released from medulla
 - d. Bainbridge reflex
 - e. Due to Starlings effect
- 44. Regarding the renal excretion
 - a. Sodium reabsorption occurs in the DCT
 - b. Pottassium is both excreted and reabsorbed in the tubules

- c. Heamoglobin is not excerted in the glomerulus as it is a large molecule
- d. Glucose is reabsorbed in the DCT
- e. Amino acids are reabsorbed in the collecting ducts
- 45. The histopathological features of Shock include
 - a. Acute tubular necrosis
 - b. Lung infarcts
 - c. Depletion of lipids in adrenal medulla
 - d. Periportal hepatic necrosis
 - e. Depletion of lymphocytes
- 46. In a patient which of the following would cause rhabdomyolisis and myoglobulinuria
 - a. Hyperpyrexia
 - b. Viper snake venom
 - c. Multiple hornet stings
 - d. Prolonged coma
 - e. Anemia
- 47. In the body bilirubin is obtained from
 - a. Heamoglobin
 - b. Myoglobin
 - c. Muscle
 - d. Cholestrol
 - e. Amino acids
- 48. All of the following are required for fat digestion except
 - a. Bile pigment
 - b. Gastric lipase
 - c. Colipase
 - d. Bile salts
 - e. Pancreatic lipase
- 49. Causes of sterile pyuria without urinary tract infection include
 - a. Cortical tubercular abcess
 - b. Pyelonephritis
 - c. Fungal infection
 - d. Gonococcal infection
 - e. Urolithiasis
- 50. Criteria for diagnosis of multiple myeloma include

- a. Plasma cells in bone marrow greater then 30%
- b. Bence jones proteins
- c. Lytic bone lesions
- d. Decreased beta 2 microglobulins
- e. Rouleux formation in the blood
- 51. In a patient with acute arsenic poisoning which of the following strictures would show accumulation of arsenic
 - a. Liver
 - b. Bone marrow
 - c. Skin
 - d. Kidney
 - e. Brain
- 52. Both hepatic and renal failures can be caused by which of the following
 - a. Paracetamol toxicity
 - b. Carbon tetrachloride
 - c. Arsenic
 - d. Copper sulphate
 - e. Silver nitrate
- 53. Chronic arsenic poisoning causes
 - a. Pure sensory neuropathy
 - b. Pure Motor neuropathy
 - c. Mixed motor and sensory neuropathy
 - d. Painful neuropathy
 - e. Hyperkeratosis
- 54. Widmarks formula is used for estimation of
 - a. Cocaine
 - b. Arsenic
 - c. Alcohol
 - d. Carbon monoxide
 - e. Lead
- 55. McNaughtens rule is applicable in
 - a. Calculating length of fetus
 - b. In estimating stature
 - c. In insanity
 - d. In dactylography
 - e. To detect metals
- 56. Not seen in Wrights stain is
 - a. Reticulocytes
 - b. Basophilic stippling

- c. Heinz bodies
- d. Howell jolly bodies
- e. Clot rings
- 57. Motor neuropathy is caused by
 - a. Dapsone
 - b. Cisplatin
 - c. Arsenic
 - d. Lead
 - e. Hypothyroidism
- 58. Tardy ulnar nerve palsy is caused by
 - a. Supracondylar #
 - b. Lateral condyle #
 - c. Olecranon#
 - d. Distal radioulnar dislocation
 - e. Medial condylar #
- 59. Hb A₂ is increased in
 - a. Alpha thallessemia
 - b. Iron deficiency anemia
 - c. Beta thallessemia
 - d. Sickle cell trait
 - e. Megaloblastic anemia
- 60. Metaphysical lesions seen commonly are
 - a. Metaphyseal fractures
 - b. Osteomyelitis
 - c. Osteosarcoma
 - d. Ewings sarcoma
 - e. Osteoclastoma
- 61. True regarding salmonella gastroenteritis include
 - zasirochichins merude
 - a. Mainly diagnosed by serology
 - b. Blood and mucous are present in stools
 - c. Caused via animal products
 - d. Symptoms appear between 8 48 hours
 - e. The features are mainly due to exotoxin released
- 62. True regarding E-Coli is/are
 - a. The LT labile toxin in ETEC acts via cAMP
 - b. In those types causing urinary infections the organism attaches by pili antigen

- c. The ST stable toxin of ETEC is responsible for causation of HUS
- d. The EIEC invasiveness is under plasmid control
- e. In EPEC the toxin helps in invasion of the organism
- 63. The sputum examination under district TB control programme is done when the patient presents with which of the following
 - a. Cough for 1-2 weeks
 - b. Cough for 3-4 weeks
 - c. Heamoptysis
 - d. Chest pain
 - e. Intermittent fever
- 64. In cryptoccocal infection the organism can be readily demonstrated by
 - a. Albert's stain
 - b. India ink stain
 - c. Giemsa stain
 - d. Grams stain
 - e. Zeil Niehlson stain
- 65. Regarding HSV 2 infection which of the following are correct
 - a. Primary infection is usually wide spread
 - b. Recurrent attacks occur due to latent infection
 - c. Encephalitis is commonly caused by it
 - d. Newborn acquires the infection via the birth canal or at the time of labor
 - i. Treatment is by acyclovir
- 66. IgE is secreted by
 - a. Mast cells
 - b. Eosinophils
 - c. Basophils
 - d. Plasma cells
 - e. Neutrophils
- 67. The T helper cell subtype attach to which of the following sites
 - a. MHC I cells
 - b. MHC II cells

- c. Processed peptide
- d. CD8
- e. Delta region
- 68. Apart from B cells, T cells there is a distinct third type of lymphocytes. They are
 - a. MHC cells
 - b. NK cells
 - c. Macrophages
 - d. Neutrophils
 - e. Eosinophils
- 69. All of the following are antigen presenting cells except
 - a T cells
 - b. B cells
 - c. Fibroblasts
 - d. Dendritic cells
 - e. Langerhans cells
- 70. All of the following are true regarding H pylori except
 - a. Gram negative bacilli
 - b. Strongly associated with Duodenal ulcer
 - c. Associated with lymphoma
 - d. C14 urea breath test is used in the diagnosis
 - e. It should be eradicated in all cases when ever detected
- 71. Breast cancer is seen more commonly in women who
 - a. Consume non vegetarian food
 - b. Have early menopause
 - c. Smoke
 - d. Have multiple sex partners
 - e. Who did not breast feed their babies
- 72. Predisposing factors in colonic cancer is/are
 - a. Animal fat consumption
 - b. Familial adenomatous polyposis
 - c. Ulcerative colitis
 - d. Crohns disease
 - e. Tuberculosis

- 73. Abdominoperineal resection is preferred in colorectal cancer based on which of the following
 - a. Age of patient
 - b. Distance from anal verge
 - c. Fixity of tumor
 - d. Hepatic metastasis
 - e. Extent of tumor
- 74. Predisposing factors for skin cancer are
 - a. Lichen planus
 - b. Leukoplakia
 - c. Bowens disease
 - d. Psoriasis
 - e. Behcets disease
- 75. True regarding ankylosing spondylitis is
 - a. More common in men
 - b. Associated with HLA B 27
 - c. Associated with B8
 - d. Affects only small joints
- 76. Squamous cell carcinoma in bladder is predisposed to by
 - a. Urolithiasis
 - b. Shistosomiasis
 - c. Persistent urachus
 - d. Polyp
 - e. Smoking
- 77. Restrictive Fragment Length
 Polymorphism is used in the diagnosis
 of
 - a. Thallessemia
 - b. Sickle cell trait
 - c. Gilbert's syndrome
 - d. Phenylketonuria
 - e. Von Gierke's disease
- 78. True regarding Gilberts syndrome is/are
 - a. Unconjugated hyperbilirubinemia
 - b. Increased liver transaminases
 - c. Bleeding tendencies
 - d. Autoantibodies are present
- 79. Regarding cholestasis of pregnancy which of the following is/are true
 - a. Deep jaundice is present

- b. Pruritus is the 1st symptom
- c. Maximum during the third trimester
- d. Raised liver transaminases
- 80. Purpuric rashes are seen in
 - a. Dengue
 - b. Borrelia
 - c. Secondary syphilis
 - d. Measles
 - e. Typhoid
- 81. The most sensitive structure in a cell for radiotherapy is
 - a. Cell membrane
 - b. Mitochondria membrane
 - c DNA
 - d. Plasma membrane
 - e. Cell enzymes
- 82. In spectroscopy nucleotides absorb at 260 nm wavelength. This absorption is due to
 - a. Purines and pyrimidines
 - b. Deoxyribose
 - c. Ribose
 - d. Histones
 - e. Phosphates
- 83. Regarding oncogenesis
 - a. Topoisomerase II causes break in both strands
 - b. P53 is the most common oncogene mutation causing cancer in humans
 - c. At G2-M phase there is loss of inhibitors controlling cell cycle
 - d. Decrease in telomerase activity causes antitumor effect
- 84. The investigation of choice in acute cholecystitis is
 - a. Ultrasound
 - b. HIDA scan
 - c. CT scan
 - d. Oral cholestogram
 - e. MRI
- 85. All can cause hyperglycemia except
 - a. Growth hormone
 - b. Cortisol

- c. Epinephrine
- d. Glucagon
- e. Insulin
- 86. Primary hyperparathyroidism is caused by
 - a. Parathyroid hyperplasia
 - b. Parathyroid adenoma
 - c. MEN syndrome
 - d. Thyrotoxicosis
 - e. Chronic renal failure
- 87. Hyperphosphatemia with hypocalcemia is seen in
 - a. CRF
 - b. Pseudohypoparathyroidsim
 - c. Tumor lysis syndrome
 - d. Vitamin D intoxication
 - e. Sarcoidosis
- 88. Raised calcium and phosphate is seen in
 - a. Chronic renal failure
 - b. Vitamin D intoxication
 - c. Hyperparathyroidism
 - d. Pseudohypoparathyroidism
 - e. Sarcoidosis
- 89. Hypokalemia is associated with
 - a. Furesemide
 - b. Cortisol
 - c. Metabolic acidosis
 - d. Amiloride
 - e. Addison's disease
- 90. VIPOMA is associated with
 - a. Watery diarrhea
 - b. Hypochlorhydria
 - c. Hyperchlorhydria
 - d. Hyperkalemia
 - e. Hypokalemia
- 91. Universal finding in Asthma is
 - a. Hypoxia
 - b. Hypercarbia
 - c. Hypoxemia
 - d. Respiratory acidosis
 - e. Metabolic acidosis
- 92. Which of the following are seen in DIC
 - a. Increased PT
 - b. Increased BT

- c. Decreased fibrinogen degradation products
- d. Normal platelet count
- e. Decreased fibrinogen
- 93. True regarding postmenopausal osteoporosis is/are
 - a. Decreased Vitamin D
 - b. Decreased calcium
 - c. Normal serum chemistries
 - d. Decreased Vitamin C
 - e. Ammenorrhea
- 94. Varicose veins are seen in
 - a. Deep vein thrombosis
 - b. Superficial venous thrombosis
 - c. AV fistula
 - d. Prolonged standing
 - e. Hypertension
- 95. Trendlenburgs test is positive in
 - a. Saphenofemoral incompetence
 - b. Perforator incompetence above knee
 - c. Deep vein incompetence
 - d. Perforator incompetence below knee
 - e. Superficial thrombophlebitis
- 96. True regarding A-V fistula is/are
 - a. Leads to cardiac failure
 - b. Local gigantism
 - c. Causes ulcers
 - d. Causes excess bleeding on injury
 - e. Closes spontaneously
- 97. The causes of dilated cardiomyopathy are
 - a. Viral myocarditis
 - b. Amylodosis
 - c. Alcohol
 - d. Lofflers endocarditis
 - e. Post partum cardiomyopathy
- 98. In comparison between restrictive cardiomyopathy and constrictive pericarditis they are differentiated as in constrictive pericarditis

- a. The diastolic pressures are equalized
- b. There is mild pericardial effusion
- c. The pulmonary artery pressure is lesser then 50 mmHg
- d. Presence of right heart failure
- e. Associated with septal hypertrophy
- 99. True regarding inverted papilloma is
 - a. Common in children
 - b. Arises from the lateral wall
 - c. Always benign
 - d. Can be premalignant
 - e. Causes obstruction in nose
- 100. Which of the following are true about carcinoma larynx
 - a. The glottic carcinoma is the MC
 - b. Supraglottic has the best prognosis
 - c. Lymphatic spread is most common in the subglottic type
 - d. T1 tumor involving the glottis is best treated with radiotherapy only
 - e. Lymphatic spread is most common in supraglottic type
- 101. A 14 year old boy presented with epistaxis and a swelling in the cheek. Which of the following is true regarding his condition
 - a. Diagnosis is nasopharyngeal angiofibroma
 - b. Contrast CT is used to see the extent
 - c. Has high propensity to spread to lymphnodes
 - d. It arises from the roof of the nasopharynx
 - e. Surgery is treatment of choice
- 102. Metabolites of tryptophan can give rise to which of the following symptoms
 - a. Hypotension

- b. Vasoconstriction
- c. Sweating
- d. Predispose to albinism
- e. Increase phenylketonuria
- 103. The amino acid which is associated with atherosclerosis
 - a. Arginine
 - b. Homocysteine
 - c. Cysteine
 - d. Tryptophan
 - e. Alanine
- 104. Hyperbaric oxygen is used in which of the following
 - a. Carbon monoxide poisoning
 - b ARDS
 - c. Anaerobic infection
 - d. Septicemia
 - e. Pneumonia
- 105. Predisposing factors for gastric cancer include
 - a. Atrophic gastritis
 - b. Hyperplastic polyp
 - c. Adenomatous polyp
 - d. Achlorhydria
 - e. Animal fat consumption
- 106. Which of the following are seen in apoptosis
 - a. Membrane blebs
 - b. Inflammation
 - c. Nuclear fragmentation
 - d. Spindle formation
 - e. Cell swelling
- 107. True regarding recurrent thrombophlebitis (migratory thrombophlebitis) is
- 108. Which of the following investigations would U do for a case of strangulated hernia
 - a. Xray abdomen
 - b. Ultrasound abdomen
 - c. Aspiration of the contents of the sac
 - d. Correction of volume for hypovolemia
 - e. Prepare the OT for urgent surgery

Your Partner for Medical **Post graduation** examinations Visit our **AIIMS** section www.aippg.com/aiims.html

- 109. True regarding carcinoma gall bladder is
 - a. Squamous cell carcinoma is the most common type
 - b. Presents with jaundice
 - c. Good prognosis
 - d. Gall stones predispose
 - e. 65% survival after surgey
- 110. Genetic abnormalities in the

fetus can be diagnosed by

- a. Maternal serum
- b. Maternal urine
- c. Amniotic fluid
- d. Choroinic villi
- e Fetal blood
- 111. Membranous

glomerulonephritis is associated with

- a. Renal vein thrombosis
- b. Hodgkins disease
- c. Subepithelial dense deposits
- d. Heamturia
- e. Acute nephritis
- 112. Sensorineural deafness is seen

in

- a. Alports syndrome
- b. Pierre Robins syndrome
- c. Pendreds syndrome
- d. Treacher Collins syndrome
- e. Gauchers syndrome
- Heamoptysis is seen in
 - a. Mitral stenosis
 - b. Bronchogenic carcinoma
 - c. Bronchiectasis
 - d. Pneumonia
 - e. Empyema
- 114. Morphine can be administered

as

- a. Inhalation
- b. Rectal
- c. Subcutaneous
- d. IV
- e. Intramuscular
- 115. Properties making cardioselective beta blockers desirable are

- a. Lesser Bronchoconstriction
- b. No adverse effect on lipid profile
- c. Less glucose intolerance
- d. Can be used in Raynauds disease
- e. Lesser AV block
- 116. Arteriolar dilators used in the treatment of congestive heart failure include
 - a. Hydralizine
 - b. Nifedipine
 - c. Prazosin
 - d. Enalapril
 - e. Nitrates
- 117. Diseases caused by EBV include
 - a. Infectious mononucleosis
 - b. Burkitts lymphoma
 - c. Kaposi's sarcoma
 - d. Nasopharyngeal carcinoma
 - e. Herpangina
- High hepatic extraction ration is seen
 - a. Propranolol
 - b. Lidocaine
 - c. Diazepam
 - d. Phenytoin
 - e. Theophylline
- 119. The drugs which increase level of theophilline include
 - a. Ciprofloxacin
 - b. Barbiturates
 - c. Cimetidine
 - d. Allopurinol
 - e. Phenytoin
- 120. Antipsychotics with lesser extrapyramidal side effects include
 - a. Clozapine
 - b. Respiridone
 - c. Thioridazine
 - d. Chlorpromazine
 - e. Haloperidol

Your Partner for Medical **Post graduation** examinations Visit our **AIIMS** section www.aippg.com/aiims.html

- 121. Which of the following is true
 - a. Imipramine is used in the treatment of Endogenous depression
 - b. Diazepam has lesser sedative propensity as compared to barbiturates
 - c. Fluvaxamine is associated with weight gain
 - d. Thioridazine causes lesser extrapyramidal side effects
- 122. Drugs used in the treatment of Schizophrenia include
 - a. Chlorpromazine
 - b. Haloperidol
 - c. Olanzapine
 - d. Imipramine
 - e. Resperidone
- 123. Shizophrenia has which of the following features in common with depression
 - a. Formal thought disorder
 - b. Social withdrawal
 - c. Poor personal care
 - d. Decreased interest in sex
 - e. Inappropriate behavior
- 124. Suicidal tendencies are seen in
 - a. Shizophrenia
 - b. Post traumatic stress disorder
 - c. Depression
 - d. OCD
 - e. Anxiety disorder
- 125. Features seen in Obsessions and compulsions is/are
 - a. Repetetiveness
 - b. Irresistiblility
 - c. Unpleasant
 - d. Social withdrawal
 - e. Poor personal care
- 126. Pleural fibrosis is caused by
 - a. Phenytoin
 - b. Methysegide
 - c. Amiodarone
 - d. Ergotamine
 - e. Ranitidine

- 127. True regarding bromocriptine
 - a. Natural derivative
 - b. Synthetic derivative
 - c. Also has alpha blocking property
 - d. Decreases GI motility
 - e. Acts on both D1 and D2
- 128. A lady with 16 weeks pregnancy presents with acute appendicitis. Management includes
 - a. Conservative treatment
 - b. Do early surgery
 - c. Appendecectomy with termination of pregnancy
 - d. Appendecectomy following child birth after 3rd trimester
 - e. Medical treatment with surgery on recurrence
- 129. A lady with 4 months ammenorhea presents with pain abdomen, constipation, and vomiting. What will be done in her management
 - a. X ray abdomen
 - b. USG
 - c. CT scan
 - d. Complete obstetrical evaluation
- 130. True regarding hirshsprungs disease is/are
 - a. Seen in infants and children only
 - b. Absence of auerbachs plexus in the involved segment
 - c. The involved segment is the dilated colon
 - d. Bleeding per rectum is a presenting feature
 - e. Surgery is used in the treatment
- True about achalasia cardia

is/are

- a. Dysphagia is a presenting feature
- b. Absence of auerbachs plexus is the cause
- c. Eosophagectomy is used in treatment

- d. Barium swallow shows irregular filling defect in the lower esophagus
- e. Motility improving agents are used in treatment
- 132 Bone marrow transplantation is indicated in
 - a. Osteopetrosis
 - b. Heamophilia
 - c. Mucopolysacharidosis
 - d. Ineffective erythropoeisis
 - e. Diamond Blackfan syndrome
- 133. Pancytopenia is seen in
 - a. Aplastic anemia
 - b. Megaloblastic anemia
 - c. Myelofibrosis
 - d. Myelodysplastic syndrome
 - e. Diamond Blackfan syndrome
- Massive splenomegaly is 134. associated with
 - - a. Gauchers
 - b. Chronic kala azar
 - c. CML
 - d. Myelodysplastic syndrome
 - e. Splenic infarcts
- 135. Intravenous gammaglobulins are used in
 - a. Myasthenia Gravis
 - b. Multiple myeloma
 - c. ITP
 - d. Takayasu's arteritis
 - e HUS
- 136. Perurethral catheterization is indicated in which of the following conditions
 - a. Prostatic carcinoma
 - b. Urethral trauma
 - c. Urethral stricture
 - d. Before taking the patient in for appendecectomy
 - e. Post op retention
- 137. The antigen binding region on the antibody is/are
 - a. Hinge region

- b. Constant region
- c. Variable region
- d. Hypervariable region
- e. Idiotype region
- 138 ANCA is associated with
 - a. Wegeners granulomatosis
 - b. Churg struas disease
 - c. Microscopic Polyangitis
 - d. Takayasu's arteritis
 - e. SLE
- 139 Find the correct match among the following
 - a. ANCA Takayasu's arteritis
 - b. Antihistone antibodies - SLE in the newborn
 - c. Naproxone Pseudoporphyria
 - d. Antimitochondrial antibody-**PBC**
- Peripheral pulmonic stenosis is 140. associated with all except
 - a. Sub aortic stenosis
 - b. Takayasu's arteritis
 - c. William's syndrome
 - d. Coarctation of aorta
 - e. Rubella
- 141. Wide split S₂ is seen in
 - a. Endocardial cushion defect
 - b. Ebstien anomaly
 - c. Transposition of great vessels
 - d. Anomalous origin of pulmonary artery
 - e. Truncus arteriosis
- 142 True about Hepatocellular carcinoma is/are
 - a. Most commonly associated with HBV/HCV
 - b. Cirrhosis is usually predisposing
 - c. Fibrolamellar variety is not associated with cirrhosis
 - d. Less propensity of vascular invasion
 - e. Alcoholic cirrhosis does not predispose to cancer

- 143. Immunoflourence test in skin is positive in
 - a. Scabies
 - b. Lichen planus
 - c. Pemphigus vulgaris
 - d. Erythema Multiforme
 - e. Atopic dermatitis
- 144. Mucous lesions are seen in
 - a. Secondary syphilis
 - b. Dermatitis herpetiformis
 - c. Psoriasis
 - d. Pemphigus
 - e. Porphyria
- Loosers zones are seen
 - a. Osteoporosis
 - b. Hyperparathyrodism
 - c. Osteomalacia
 - d. Multiple myeloma
 - e. Pagets
- 146. Osteoarthritis commonly involves
 - a. Proximal interphalengeal joint
 - b. Distal interphalyngeal joint
 - c. 1st carpophalegeal joint
 - d. Wrist joint
 - e. Distal radioulnar joint
- Early morning stiffness is seen
 - in
- a. Osteoarthritis
- b. Ankylosing spondylitis
- c. Rheumatoid arthritis
- d. SLE associated arthritis
- e. Psoriasis
- 148. Fracture of talus without displacement in X ray would give rise to
 - a. Avascular necrosis of Body of talus
 - b. Avascular necrosis of neck of talus
 - c. Osteoarthritis of ankle
 - d. Osteonecrosis of head of talus
- 149. McMurray's test is positive in damage to
 - a. Anterior cruciate ligament

- b. Posterior cruciate ligament
- c. Medial semilunar cartilage
- d. Lateral semilunar cartilage
- e. Popliteal bursa
- 150. In anterior cruciate ligament tear which of the following tests are positive
 - a. Lachmans Test
 - b. Mcmurray's test
 - c. Pivot test
 - d. Anterior drawers test
- 151. The bone density is increased in all of the following except
 - a. Avascular necrosis of bone
 - b. Uric acid deposition in the bone
 - c. Fracture and collapse of cancellous bone
 - d. Periosteal reaction
 - e. Flourosis
- 152. Regarding brucella all of the following are true except
 - a. Man to man transmission
 - b. It is a zoonosis
 - c. Blood culture is used for diagnosis
 - d. Brucella miletensis is the commonest cause
 - e. Transmitted through animal products
- 153. Disease transmitted by arboviral include
 - a. Yellow fever
 - b. Japanese encephalitis
 - c. Trench fever
 - d. Epidemic typhus
 - e. Dengue
- 154. Diseases transmitted by louse include
 - a. Epidemic typhus
 - b. Endemic typhus
 - c. Trench fever
 - d. Rocky mountain fever
 - e. Scrub typhus
- 155. True regarding point source epidemic include
 - a. Rapid rise

- b. Rapid fall
- c. Secondary peaks do not occur
- d. Slow rise
- e. Slow fall
- 156. In patients with substance abuse for maintenance drugs used is/are
 - a. Naltrexone
 - b. Naloxone
 - c. Disulfiram
 - d. Clonidine
 - e. Lithium
- 157. Ondansetron acts by
 - a. Acts directly on the CTZ
 - b. 5 HT₃ antagonist
 - c. Acts on D1, D2 receptors
 - d. Inhibits vomiting center
 - e. Increases GIT motility
- 158. True about gout is
 - a. Occurs due to accumulation of urea crystals in the joints
 - b. Can be precipitated by pyrazinamide
 - c. Birefringent crystals are present in the joints
 - d. Occurs more in females
 - e. Due to decreased excretion of uric acid
- 159. Diabetes Mellitus can lead to the following complications
 - a. Vitreous hemorrhage
 - b. Rubeosis Iridis
 - c. Primary retinal detachment
 - d. 3,4th and 6th nerve palsy
 - e. Hypermetropia

- 160. Posterior subcapsular cataract is diagnosed by
 - a. Direct ophthalmoscopy
 - b. Indirect ophthalmoscopy
 - c. Distant direct opthalmoscopy

- d. Slit lamp microscopy
- e. Examination with aplain mirror at a distance of 1 m
- 161. Refractive power of the eye can be changed by
 - a. Radial keratotomy
 - b. Keratomileusis
 - c. Intraocular lens
 - d. LASIK
 - e. Photocoagulation
- 162. In angle closure glaucoma, treatment given to the fellow is
 - a. Pilocarpine eye drops
 - b. Atropine eye drops
 - c. Laser iridotomy
 - d. Trabeculoplasty
 - e. Physostigmine eye drops
- 163. Parenchymatous xerosis of the conjuctiva is caused by
 - a. Trachoma
 - b. Vitamin A deficiency
 - c. Vernal catarrh
 - d. Phlyctenular conjuctivitis
 - e. Alkali burns
- 164. Charcots joint is caused by all of the following except
 - a. Arnold chiarri malformation
 - b. Syrngomyelia
 - c. Secondary syphilis
 - d. Leprosy
 - e. Hydrocephalus
- 165. Short stature is seen in
 - a. Maternal deprivation syndrome
 - b. Hypothyroidism
 - c. Bulimia
 - d. Paternal smoking
 - e. IUGR
- 166. True regarding acute osteomyelitis in child is/are
 - a. Diagnosis is by Xray after 8-10 days of onset of infection
 - b. Diagnosis must be suspected on all cases of subcutaneous cellulites

Your Partner for Medical **Post graduation** examinations Visit our **AIIMS** section www.aippg.com/aiims.html

- c. There is diffuse tenderness at the site
- d. Treatment should be for at least 4 weeks
- e. Salmonella is the most common cause
- 167. True about mycobacterium tuberculosis is/are
 - a. Can produce visible colonies in a weeks time on LJ media
 - b. Decolorized with 20% suphuric acid
 - c. Facultative aerobes
 - d. It is niacin positive
- 168. Anterior scalloping of the

vertebrae is seen in

- a. Aortic aneurysm
- b. Tuberculosis
- c. Renal tumors
- d. Sarcoidosis
- 169. Regarding aqueous humor which of the following is correct
 - a. It is secreted 2-3 ml/min
 - b. It is secreted by ciliary processes
 - c. It has less protein then plasma
 - d. It has less vitamin C then plasma
 - e. Provides nutrition
- 170. Which of the following drugs is associated with least causation of raised intraocular tension
 - a. Hydrocortizone
 - b. Prednisolone
 - c. Fluvamethezone
 - d. Triamcinolone
 - e. Rexamethasone
- 171. Which of the following are associated with increased risk of colorectal cancer
 - a. Increased intake of animal fat
 - b. Aspirin intake
 - c. Enteric colitis
 - d. Amoebic colitis
 - e. Ulcerative colitis

- 172. True about amoebic colitis is/are
 - a. Commonly caused by entameoba histolytica
 - b. Cyst found in soil contains 8 nuclei
 - c. Flask shaped ulcers are found
 - d. Most common site is the ceacum
 - e. Is premalignant
- 173. Premalignant lesions of skin include
 - a. Leukoplakia
 - b. Bowens disease
 - c. Pagets disease of nipple
 - d. Psoriasis
 - e. Pemphigus
- 174. In the diagnosis of filariasis the blood sample collected for identification of microfilaria is stored in/as
 - a. Citrated blood
 - b EDTA
 - c. Oxalated blood
 - d. Heparinized blood
 - e. Defibrinogenated blood
- 175. Secondary messengers include
 - a. cAMP
 - b. IP3
 - c. DAG
 - d. cGMP
 - e. ADP
- 176. Increased severity of mitral stenosis is demonstrated by
 - a. Loud S1
 - b. Increased S2-OS gap
 - c. Prolonged diastolic murmur
 - d. S3
 - e. S4
- 177. Left sided pleural effusion is seen
 - a. Pancreatitis
 - b. Rheumatoid lung
 - c. Hypoproteinosis
 - d. CHF

www.Aippg.com Your Partner for Medical **Post graduation** examinations Visit our **AHMS** section www.aippg.com/aiims.html

Visit our AIIMS section <u>www.aippg.com/aiims.html</u>						
	e.	Pulmonary artery obstruction		a.	Mumps	-RA
		due to emboli			27/3	
178.		True about Quinsy is/are		b.	Rubella	-Jeryl
	a.	D : :11: : 1 :			lynn strain	J
	b.			c.	Measles	_
		capsule			Edmonston Zagreb str	ain
	c.	Occurs bilaterally		d.	BCG	-
		Immediate tonsillectomy is			Danish 1331 strain	
		advised		e.	Polio	_
	e.	Patient presents with toxic			shwartz strain	
		features and drooling of saliva	185.		Regarding Hypoxemia	a, it is
179.		Transudative pleural effusion is	se	en ii		,
	en	1		a.	Hypoventilation	
	a.	Renal artery stenosis			Decreased FiO2	
	b.				Myasthenia gravis	
	c.	SLE			Pulmonary emboli	
	d.	Rheumatoid arthritis			Diazepam over dose	
180.		Live attenuated vaccines are	186.		SSPE is associated wi	th
	a.	a 1:		a.	3.6	
	b.	BCG			Measles	
		Varicella		c.	Rubella	
		H.Infleunza		d.		
		HBV		e.		
181.		HIV infection is associated with	187.		In a patient with CRF	which of
	a.	C1 1 1 1'1 C '11		e fol	lowing drugs are to be	
	b.	Generalized lymphadenopathy			aution	6
	c.	Gonococcal septicemia		a.	Spirinolactone	
	d.	Sinus disease		b.	Amlodipine	
	e.	Presenile dementia		c.		
182.		Volume of air taken in and		d.	Pottasium binding res	ins
gi	ven	out during normal respiration is		e.		
re	ferre	ed to as	188.		Acute pancreatitis is c	aused by
	a.	Inspiratory reserve volume		a.	Gall stones	•
	b.	Tidal volume		b.	Alcohol intake	
	c.	Expiratory reserve volume		c.	Starvation	
	d.	Vital capacity		d.	Hyperparathyroid phe	nomenon
	e.	Inspiratory capacity		e.	mat .	
183.		True regarding idiopathic			•	
pι	ılmo	onary fibrosis is	189.		A patient was started of	on
•		Decreased FEV1	an	itihy	pertensive treatment de	
	b.	Decreased FEV/FVC			nsufficiency, the drug/c	-
	c.	Decreased DLco			ated are	Č
		Decreased residual volume		-	Beta blocker	
	e.	Decreased TLC			Alpha blocker	
184.		Choose the correct match			Calcium channel block	ker
-				1	A.T.1	

d. AT1 antagonist

Your Partner for Medical **Post graduation** examinations Visit our **AIIMS** section www.aippg.com/aiims.html

- e. Enalapril
- 190. Woods lamp is used in the diagnosis of
 - a. Tinea capatis
 - b. Tinea versicolor
 - c. Pityriasis rosea
 - d. Psoriasis
 - e. Lichen planus
- 191. 13 –cis retinoic acid is used in

as

- a. Chemoprophylactic
- b. Chemotherapeutic
- c. Radiosensitive
- d. Radioprotective
- e. Immuno stimulant
- 192. In patient suffering through

CML the heamoglobin level falls from 11gm% to 4 gm%, in a short span of time. Also the spleen shows an increase in size. The cause for this could be

- a. Accelerated CML
- b. CML in blast crisis
- c. Ineffective erthropoiesis
- d. Myelofibrosis
- e. Infection
- 193. True regarding Legionella pneumonia include
 - a. It occurs in epidemics
 - b. It is treated by penicillin
 - c. It is associated with splenomegaly
 - d. Can be easily diagnosed from sputum
 - e. More common in children
- 194. Chordoma commonly involves which of the following sites
 - a. Dorsal spine
 - b. Clivus
 - c. Lumbar spine
 - d. Sacrum
 - e. Cerical spine
- 195. True about oocyte is
 - a. It is also called primordial follicle

- b. Formed after a single meiotic division
- c. Maximum in number during the 5th month fetus
- d. It is in prophase arrest
- e. Also known as blastocyst

196. Ovary develops from

- a. Mullerian duct
- b. Genital ridge
- c. Genital tubercle
- d. Mesonephric duct
- e. Sinovaginal bulbs
- 197. Turcots syndrome is associated

with

- a. Duodenal polyps
- b. Familial adenosis
- c. Brain tumors
- d. Villous adenomas
- e. Hyperplastic polyps
- 198. Black gun powder all of the

following are found except

- a. Charcoal
- b. Pottassium nitrate
- c. Sulphur
- d. Lead peroxide
- e. Arsenic
- 199. Haab's straie is seen in
 - a. Angle closure glaucoma
 - b. Infantile glaucoma
 - c. Stargardt's disease
 - d. Disciform keratitis
 - e. Leber's disease
- 200. In a young patient presenting with recurrent vitreous heamorrage
 - a. Eales disease
 - b. CRVO
 - c. Proliferative retinopathy
 - d. Coats disease
 - e. Episcleritis
- 201. LMN lesion includes
 - a. Dorsal horn cells
 - b. Sympathetic ganglia
 - c. Peripheral nerve
 - d. Gasserian ganglia
 - e. Anterior horn cells

- 202. Functions of basal ganglia include
 - a. Gross motor
 - b. Skilled movements
 - c. Emotion
 - d. Maintaining equilibrium
 - e. Co-ordination of movements
- 203. Central muscle relaxant acts by
 - a. Decreasing nerve conduction
 - b. Inhibits spinal polysynaptic reflexes
 - c. Blocks conduction across nerve muscle junction
 - d. CNS depression
 - e. Decreases muscle excitation
- 204. Preaneasthetic medication is
 - used for which of the following reasons
 - a. It decreases the autonomic reflexes
 - b. It helps in anesthesia
 - c. Reduce anesthetic side effects
 - d. Decrease blood pressure
 - e. Prevent tachycardia
- 205. In myasthenia gravis which of the following should not be given
 - a. Gallamine
 - b. Neostigmine
 - c. Aminoglycoside antibiotics
 - d. Metronidazole
- 206. WHO ORS contains
 - a. Na+ 2.5 gms
 - b. K+ 1.5 gms
 - c. Glucose 20 gm
 - d. Sucrose 108 gm %
 - e. Potassium bisulphate- 90
- 207. In IV hyperalimentation given is/are
 - a. Hypertonic saline
 - b. Fats
 - c. Amino acids
 - d. Dextrose
 - e. Low molecular weight dextran
- Health is associated by
 - a. Mental peace
 - b. Adequate nutrition

- c. Daily moderate physical activity
- d. Yearly blood and urine examination
- e. Less stress
- 209. CA-125 is associated with
 - a. Carcinoma colon
 - b. Ca breast
 - c. Ca ovary
 - d. Ca lung
 - e. Ca pancreas
- 210. CEA as a tumor marker is useful in carcinoma colon
 - a. Levels give an indication of prognosis after surgery
 - b. Extent of tumor
 - c. Post op fall in CEA reflects complete clearance of tumor
 - d. Follow up after surgery for recurrence
 - e. High levels reflect metastasis
- 211. True about septal heamatoma is
 - a. Common in adults
 - b. Occurs commonly due to trauma
 - c. Can lead to saddle nose deformity
 - d. Conservative management
 - e. Leads to formation of abscess after sometime
- 212. In management of head injury
 - a. Antibiotics are given for upto 48 hours
 - b. CT scan of head is done
 - c. Hydrocortisone is given
 - d. Complete clinical examination is required
 - e. Diazepam is given
- 213. True about CSF rhinorrhea
 - a. Commonly occurs due to break in cribriform plate
 - b. Decreased glucose content confirms diagnosis
 - c. Contains less amount of proteins

- d. Immediate surgery is required True about Fox Fordyce spot is 214
 - a. It is more common in females
 - b. Reflects presence of internal malignancy
 - c. Is premalignant
 - d. Present in axilla and groin
 - e. Presents with itching
- 215. Carcinoma of the right colon presents as

 - a. Anemia
 - b. Mass in the right iliac fossa
 - c. Bleeding PR
 - d. Alternate constipation and diarrhea
 - e. Presents with obstruction commonly
- 216. Immediate surgery is required
 - in
- a. Adhesions
- b. Volvolus
- c. Perforated appendix with paralytic ileus
- d. Intestinal obstruction
- e. Tubercular stricture
- 217. In external beam radiotherapy used is/are
 - a. I-123
 - b. Cesium 137
 - c. Co-60
 - d. Tc 99
 - e. Iridium –191
- 218. All of the following iodine isotopes are in use except
 - a. I 131
 - b. I 123
 - c. I 125
 - d. I 122
 - e. I 129
- 219. Breech presentation with hydrocephalous is managed by
 - a. Ceasarian section
 - b. Transabdominal CSF decompression

- c. Pervaginal decompression of after coming head
- d. Craniotomy of after coming head
- 220 A postmenopausal woman presenting with bleeding PV has a mass in the fornix measuring 3*3 cms. Which of the following can be considered in the diagnosis
 - a. Carcinoma Endometrium of uterine body
 - b. Tuboovarian mass
 - c. Ovarian theca tumors
 - d. Dermoid tumor of ovary
 - e. Subserous fibroid
- 221. Non irritant gas causing systemic toxicity include
 - a. Ammonia
 - b. Hydrochloric acid
 - c. Carbon monoxide
 - d. Nitrogen
 - e. Chlorine
- 222 True about adenoids is/are
 - a. Failure to thrive
 - b. Mouth breathing
 - c. CT scan is done to assess size
 - d. Immediate surgery is required for even mild symptoms
 - e. Glottic arch palate is seen
- Nocardia is differentiated from 223. actinomycosis by
 - a. Gram stain
 - b Acid stain
 - c. Different clinical features
 - d. Facultative anaerobe
- 224. True about Creutzfeldt Jacobs disease is
 - a. Inheritable disease
 - b. Corneal implants transmit disease
 - c. It is transmitted by RNA containing organism
 - d. Transmitted by DNA containing organism
 - e. Arthropod borne disease

- 225. Prominent a waves are seen in all of the following except
 - a. Mitral stenosis
 - b. Tricuspid stenosis
 - c. Pulmonary hypertension
 - d. Right atrial myxoma
 - e. ASD
- 226. Uterine fibromyoma is associated with
 - a. Endometriosis
 - b. PID
 - c. Ca ovary
 - d. Amennorhea
 - e. Tamoxifen
- 227. True about hepatitis A include
 - a. IgG anti Hep A is used in diagnosis
 - b. Boiling for 5 minutes kills the virus
 - c. Spread by faeco-oral route
 - d. Incubation period is 45-180 days
 - e. Predisposes to cirrhosis
- 228. Arlt's line is seen in
 - a. Opthalmia neonatorum
 - b. Trachoma
 - c. Angular conjunctivitis
 - d. Phlyctenular conjunctivitis
 - e. Vernal catarrh
- 229. Dietary cholesterol is transported to extra hepatic tissues by
 - a. IDL
 - b. VLDL
 - c. Chylomicrons
 - d. LDL
 - e. HDL
- 230. True regarding fibomyoma uterus is/are
 - a. Estrogen dependant
 - b. Capsulated
 - c. Can lead to red degeneration in pregnancy for which immediate surgery is required
 - d. Danazol is used in treatment

- e. Pressure symptoms when present at the cervix
- 231. In rheumatoid arthritis
 - a. More common in females
 - b. Disease primarily affects cartilage
 - c. Involves small and large joints
 - d. Presence of RA factor is diagnostic
- Hepatic infarcts are seen in
 - a. Chronic passive venous congestion
 - b. Acute Budd Chiarri syndrome
 - c. Septicemia
 - d. Hepatoveno-occlusive disease
 - e. Extra hepatic biliary obstruction
- 233. The surgical lobes of liver are divided on the basis of
 - a. Hepatic vein
 - b. Hepatic artery
 - c. Bile ducts
 - d. Hepatic portal vein
 - e. Central vein
- 234. Most important diameters of pelvis during labor is/are
 - a. Interspinous diameter in mid pelvis
 - b. Oblique diameter in inlet
 - c. AP diameter at outlet
 - d. Transtubercular diameter
 - e. Intertubercular diameter
- 235. Pubertal menorrhagia is managed by
 - a. Progesterone
 - b. Estrogen and progesterone
 - c. GnRH
 - d. Danazol
 - e. Surgery
- 236. Bilateral breast carcinoma is caused by
 - a. Scirrhous carcinoma
 - b. Medullary carcinoma
 - c. Lobular carcinoma
 - d. Intra ductal carcinoma
 - e. Paget's disease

Your Partner for Medical **Post graduation** examinations Visit our **AIIMS** section www.aippg.com/aiims.html

- 237. Enucleation is done in all of the following except
 - a. Retinoblastoma with glaucoma
 - b. Dystoma of ciliary body
 - c. Vitreous hemorrhage
 - d. Malignant melanoma
 - e. Malignant glaucoma
- 238. Familial Retinoblastoma is associated with
 - a. Presents at later age
 - b. More commonly bilateral
 - c. Associated with other malignancies
 - d. Better prognosis
 - e. Is due to mutation
- 239. Continous variables are depicted graphically as
 - a. Histogram
 - b. Pie chart
 - c. Frequency polygan
 - d. Bar chart
 - e. Olgive
- 240. True regarding DIC is
 - a. Increased PT
 - b. Increased PTT
 - c. Decreased fibrinogen degradation products
 - d. Decreased fibrinogen
 - e. Normal platelet count
- 241. Glucose intolerance is caused by
 - a. Thiazides
 - b. Enalapril
 - c. Propranolol
 - d. Furesemide
 - e. AT1 antagonist
- 242. True about oxytocin is/are
 - a. It is secreted by anterior pituitary
 - b. It acts on the myoepithelial cells of breast
 - c. It causes contraction of uterus in labor
 - d. It causes retention of water
 - e. Also has sympathetic activity

243. True about HCG is/are

- a. Glycoprotien
- b. Has 2 subunits
- c. Increased to maximum level in 3rd trimester
- d. Secreted by trophoblastic tissue
- e. The alpha subunit is specific

244 The antigen-binding region on the antibody is/are

- a. Hinge region
- b. Constant region
 - c. Variable region
 - d. Hyper variable region
 - e. Idiotype region
- 245 Prominent a waves are seen in all of the following except
 - a. Mitral stenosis
 - b. Tricuspid stenosis
 - c. Pulmonary hypertension
 - d. Right atrial myxoma
 - e. ASD

AIPPG.com is a free to use resourse for all PRE PG aspirants. We welcome any contribution to make this site more useful; all contributions received will be duely acknowledged. At aippg.com we do not believe in making money from young doctors. Send any feedback about this site to aippg @aippg.com

Embedded Secure Document

The file http://www.aippg.com/pg_pdf/PGI2003_AIPPG_questions.pdf is a secure document that has been embedded in this document. Double click the pushpin to view.



SGPGI questions

(Sanjay Gandhi Institute of Post Graduate Medical Sciences)

SGPGI 2002 recollected Pre-PG questions with suggested answers

Download PG papers at www.aippg.com/pg/ The Aippg Unified Download system for medical post graduation papers

Visit our "message board"/ "Question Forum"to join the largest Medical PG aspirants Community

 True regarding the following statements is all except 500 ml of normal saline contains 77 mEq of Na+ 50 ml 25% dextrose gives 50 kcals of energy 20 ml 15% potassium chloride contains 40 meq of K+ 10 ml of calcium chloride contains 9 meq of Ca++ 	Ans. 2
 External ear is developed from First branchial arch First and second branchial arch Second and Third branchial arch Second branchial arch 	Ans. 2
 True about tympanic membrane is all except Tympanic membrane is attached to annulus ring made of fibrous cartilage Lined by stratified epithelium in continuity with external auditory canal It is inclined at an angle of 35 degrees to the meatus It has sensory supply via the auriculotemporal branch of the Mandibular Nerve 	Ans. 3
 4. A 12 year old child came presenting with nasal obstruction. On examination there was a bilobed polyp protruding from the right nasal cavity. The management of this child is 1. Medical treatment till she is 18 years of age 2. Caldwell luc operation to be done 3. Endoscopic sinus operation 4. Polypectomy 	Ans. 4
 Treatment of choice for a patient with inverted papilloma of right side of nasal cavity is Partial Maxillectomy Total Maxillectomy Local excision Radiotherapy 	Ans. 2
6. A child presenting with history of nasal obstruction since 5 years and with epistaxis since 1 year. CT scan showed a tumor arising in left nasal cavity and extending into the nasopharynx as well. It was decided that she requires surgery. The best approach required for resection of the tumor is 1. Transpalatal 2. Sublabial 3. Transmaxillary 4. Lateral rhinotomy	Ans. 4
 7. A child presented with history of unilateral purulent nasal discharge with occasional bloody discharge from the same side. The diagnosis is 1. Antrachoanal polyp 2. Foreign body 3. Angiofibroma 4. Rhinosporidiosis 	Ans. 3
8. In which of the following operations is the Eustachian tube closed 1. Modified radical mastoidectomy 2. Radical mastoidectomy	Ans. 2

2. Endelymphatic decompression	I I
3. Endolymphatic decompression4. Attico antrotomy	
9. Modified Radical operation is done in all the following conditions except	
1. Cholesteatoma	
2. Coalescent mastoidectomy	Ans. 2
3. Deafness with fascial palsy	
4. Cholestatoma with sensory neural deafness	
10. Schwartz sign is seen in 1. Glomus jugulare	
2. Otosclerosis	Ans. 2
3. Tympanic granuloma	
11. Tympanic membrane and ossicles efficiently transmit sound to the inner ear at	
which of the following frequencies	
1. 200-1000 hrz	Ans. 2
2. 500-3000 hrz	
3. 2000-3000 hrz 4. 3000-5000 hrz	
12. In a patient with acoustic neuroma all are seen except	
1. Fascial nerve may be involved	
2. Tinnitus is present	Ans. 1
3. Deafness	
4. Acute episodes of vertigo occur	
13. A patient is suspected to have vestibular shwanomma. The investigation of choice	
for its diagnosis is	
Contrast enhanced CT scan Gadolinium enhanced MRI	Ans. 2
3. SPECT	
4. PET scan	
14. In a patient with trauma with middle cranial fossa fracture complains of loss of tear	
secretion. This occurs due to injury to	
1. Ciliary ganglion	Ans. 2
2. Greater superficial Petrosal nerve	7113. 2
3. Stellate ganglion	
4. Trigeminal nerve 15. Sensory nerve supply over the angle of mandible is due to	
1. Superficial cervical nerve	
2. Greater auricular nerve	Ans. 2
3. Posterior auricular nerve	
4. Lingual nerve	
16. True regarding venous drainage of thyroid is all except	
1. Middle thyroid vein drains into internal jugular vein	
2. Inferior thyroid vein drains into external jugular vein3. The veins of thyroid are valveless	Ans. 2
4. Superficial thyroid vein is closely related with external branch of superficial laryngeal	
nerve	
17. All the following tumors of the larynx involve cervical lymph nodes except	
1. Transglottic	
2. Glottic	Ans. 2
3. Supraglottic	
4. Infraglottic 18. Most common tumor to have metastatic involvement of upper deep cervical lymph	
nodes is	
1. Pharynx	A
2. Colon	Ans. 1
3. Breast	
4. Kidney	
19. All are causes of grey white membrane in throat except	
 Streptococcus Ludwig angina 	Ans. 2
3. adenovirus	M13. 4
4. Diphtheria	
20. Which of the following acts on the uveoscleral tract	
1. Levobunol	
I and the second	I

2. Epinephrine 2. Latanoprost 4. Timioid maleate 2. Fibrous attachment of lid to the eye globe is known as 1. Symbelpharon 2. Ankylobelpharon 3. Extraplan 3. Extraplan 4. Syndesmost 2. In a susceptible patient which of the following drugs precipitate glaucoma 1. Phenylalamine 4. Phenylalamine 4. Epinephrine 2. In a patient with cataract, capsulotomy with removal of lens nucleus followed by sepiration of cortical content is known as 1. Intracapsular cataract extraction 2. Extracapsular cataract extraction 3. Discission 4. Adrenegic libres of Oculomotor nerve 3. In a patient presented with unilateral ptosis and diplopia and on examination was found to have decreased movement of eyeball in all directions. The patient also complains of difficulty reading ewsprint. The diagnosis is 4. Tragemilan leneve 4. Fascial nerve 5. A patient presented with unilateral ptosis and diplopia and on examination was found to have decreased movement of eyeball in all directions. The patient also complains of difficulty reading ewsprint. The diagnosis is 6. In yeasthenia gravis 6. In Oculomotor palsy all the following are seen except 6. In Oculomotor palsy all the following are seen except 7. Prosis 7. Cherry red spot is seen in 7. Retinitis pigmentosa 7. Cherrial extraproclusion 7. Opic neuritis 8. Adreno leukodystrophy 8. Anisometropia means 9. Anis difference of refractive errors between the two eye 9. Anis. 2 9. There is high difference of refractive errors between the two eye 9. Anis pidmentosa 9. Comendal intropressing with herpes zoster ophthalmicus. All are true except 1. It is caused by varicella 1. It is longed in the gasserian ganglion 1. Corneal involvement is always associated with tip of nasal involvement and ulcers 9. In a patient presenting with herpes zoster ophthalmicus. All are true except 1. It is caused by varicella 1. It is caused by varicella 1. It is caused by varicella 2. There is high difference of refractive errors between the two eye 3. All preserves for grips gin seen in 4. Preprint of the proper proper pr		la 2
4. Timolol maleate 1. Symbelpharon 2. Ankyloblepharon 3. Ectropion 3. Ectropion 3. Ectropion 4. Syndesmosis 22. In a susceptible patient which of the following drugs precipitate glaucoma 1. Phenylalanine 2. Phentolamine 3. Homatropine 4. Epinephrine 4. Epinephrine 4. Epinephrine 5. The patient with cataract, capsulotomy with removal of lens nucleus followed by aspiration of cortical content is known as 1. Intracapsular cataract extraction 3. Discission 4. Intracapsular cataract extraction 5. Discission 6. Lonsectomy 7. Adrenergic fibres of Oculomotor nerve 7. Trigeminal nerve 7. Fascial nerve 7. Agreement of eyeball in all directions. The patient also complains of difficulty reading newsprint. The diagnosis is 7. Anysthenia gravis 7. Apsthenia gravis 7. Coulomotor palsy all the following are seen except 7. Prosis 7. Cherry red spot is seen in 7. Retiritis pigmentosa 7. Cherry red spot is seen in 7. Retiritis pigmentosa 7. Cherry red spot is seen in 7. Retiritis pigmentosa 7. Cherry red spot is seen in 7. Retiritis pigmentosa 7. Cherry red spot is seen in 7. Retiritis pigmentosa 7. Cherry red spot is seen in 7. Retiritis pigmentosa 7. There is high difference of refractive errors between the two eye 7. Sublaxation of one of the eye 7. Lit is caused by varicella 7. It is lodged in the gasserian ganglion 7. Comeral involvement is always associated with tip of nasal involvement and ulcers 7. The sample of the eye are not oriented in the same parallel axis 7. The sample of the eye are not oriented in the same parallel axis 7. There is high difference of refractive errors between the two eye 8. Sublaxation of one of the eye 8. Difference in image sizes of the eye are not oriented in the same parallel axis 8. Lit is lodged in the gasserian ganglion 8. Corned systrophy 8. Ans. 2 8. Ans. 3 8. Ans. 4	2. Epinephrine	Ans. 3
2.1. Fibrous attachment of lid to the eye globe is known as 1. Symbelpharon 2. Ankyloblepharon 3. Ectropion 4. Syndesmosis 22. In a susceptible patient which of the following drugs precipitate glaucoma 1. Phenylalamine 2. Phentolamine 3. Homatropine 4. Epinephrine 2. Phentolamine 3. In a patient with cataract, capsulotomy with removal of lens nucleus followed by aspiration of cortical content is known as 1. Intracapsular cataract extraction 3. Intracapsular cataract extraction 3. Discission 4. Lensectomy 4. Dilator pupillae is supplied by 1. Adrenergic fibres of Oculomotor nerve 2. Extracapsular of content is known as 2. The patient presented with unilateral ptosis and diplopia and on examination was found to have decreased movement of eyeball in all directions. The patient also complains of difficulty reading newsprint. The diagnosis is 1. Myasthenia gravis 2. Oculomotor palsy all the following are seen except 1. Ptosis 2. Eve deviated upward and medially 3. Mydriasis 4. Proptosis 2. Cherry red spot is seen in 1. Retinitis pigmentosa 2. Central retinal artery occlusion 3. Optic neuritis 4. Adreno leukodystrophy 28. Anisometropia means 1. Retinitis pigmentosa 2. There is high difference of refractive errors between the two eye 3. Sublaxation of one of the eye 4. Difference in image sizes' 9. In a patient presenting with herpes zoster ophthalmicus. All are true except 1. It is caused by varicella 2. It is lodged in the gasserian ganglion 3. Corneal involvement is always associated with tip of nasal involvement and ulcers 4. Punctate Keratitis may coalesce and unite to form dendritic ulcers which simulate Herpes simplex 4. Picticories in gis seen in 1. Retinitis pigmentosa 3. Carriar pigmentosa 4. Trauma 3. Alicher following are true regarding acute anterior uveitis in Ankylosing spondylitis except 4. Trauma 3. Alicher following are true regarding acute anterior uveitis in Ankylosing spondylitis except 4. Myce common in females		
1. Symbelpharon 2. Anklyloblepharon 3. Ectropion 3. Ectropion 4. Syndesmosis 22. In a susceptible patient which of the following drugs precipitate glaucoma 1. Phenylalanine 2. Phentolamine 3. Homatropine 4. Epinephrine 4. Epinephrine 4. Epinephrine 5. The provide a spatial cataract extraction 5. Intracapsular cataract extraction 7. Intracapsular cataract extraction 8. Discission 9. Lensectomy 9. Ans. 2 9. Adrenergic fibres of Oculomotor nerve 9. Cholinergic fibres of Oculomotor nerve 9. Ans. 2 9. In Ayathenia gravis 9. Cholinergic fibres of Oculomotor nerve 9. Cholinergic fibres of Oculomotor nerve 9. Ans. 2 9. Cholinergic fibres of Oculomotor nerve 9. Ans. 2 9. Cholinergic fibres of Oculomotor nerve 9. Ans. 2 9. Cholinergic fibres of Oculomotor nerve 9. Ans. 2 9. Cholinergic fibres of Oculomotor nerve 9. Ans. 2 9. Cholinergic fibres of Oculomotor nerve 9. Ans. 2 9. Cholinergic fibres of Oculomotor nerve 9. Ans. 2 9. The patient presented in the same parallel axis 9. There is high difference of refractive errors between the two eye 9. Cholinergic fibres of the deve oculomotor nerve nerve nerve nerve nerve		
2. Ankyloblepharon 3. Ectropion 4. Syndesmosis 2. In a susceptible patient which of the following drugs precipitate glaucoma 1. Phentylalanine 2. Phentplalanine 3. Homatropine 4. Epinephrine 23. In a patient with cataract, capsulotomy with removal of lens nucleus followed by aspiration of cortical content is known as 1. Intracapsular cataract extraction 2. Extracapsular cataract extraction 3. Discission 4. Lensectomy 4. Lensectomy 4. Lensectomy 5. A patient pupillae is supplied by 1. Adrenergic fibres of Oculomotor nerve 2. Cholinergic fibres of Oculomotor nerve 3. Trigeminal nerve 4. Fascial nerve 5. A patient presented with unilateral ptosis and diplopia and on examination was found to have decreased movement of eyeball in all directions. The patient also complains of difficulty reading newsprint. The diagnosis is 1. Myasthenia gravis 2. Oculomotor palsy all the following are seen except 1. Prosis 2. Eve deviated upward and medially 3. Mydriasis 4. Proptosis 7. Cherry red spot is seen in 1. Retinitis pigmentosa 2. Central retinal artery occlusion 3. Optic neuritis 4. Adreno leukodystrophy 28. Anisometropia means 1. Both the eye are not oriented in the same parallel axis 2. There is high difference of refractive errors between the two eye 3. Sublaxation of one of the eye 4. Difference in image sizes 7. Cherry red spot is seen in 1. It is caused by varicella 2. It is loaded in the gasserian ganglion 3. Corneal involvement is always associated with tip of nasal involvement and ulcers 4. Proptosis 7. Cherry red spot is seen in 7. Proptosis 8. Ans. 2 8. Ans. 2 9. In a patient presenting with herpes zoster ophthalmicus. All are true except 1. It is caused by varicella 2. It is loaded in the gasserian ganglion 3. Corneal involvement is always associated with tip of nasal involvement and ulcers 4. Prontate Keratitis may coalesce and unite to form dendritic ulcers which simulate 8. Proptosis 9. Ceptorophy 9. Ans. 2 9. Ceptorophy and first proper in females 9. Ans. 3 9. Ans. 4 9. Ans. 2 9. Ans. 2 9. Ans. 2 9. Ans. 2 9.		
3. Ectropion 4. Syndesmosis 22. In a susceptible patient which of the following drugs precipitate glaucoma 1. Phenylalanine 2. Phentolamine 3. Homatropine 4. Epinephrine 23. In a patient with cetaract, capsulotomy with removal of lens nucleus followed by aspiration of cortical content is known as 1. Intracapsular cataract extraction 3. Discission 4. Lensectomy 24. Dilator pupillae is supplied by 1. Adrenergic fibers of Oculomotor nerve 2. Cholinergic fibers of Oculomotor nerve 2. Cholinergic fibers of Oculomotor nerve 3. Trigeminal nerve 4. Fascial nerve 25. A patient presented with unilateral ptosis and diplopia and on examination was found to have decreased movement of eyeball in all directions. The patient also complains of difficulty reading newsprint. The diagnosis is 1. Mysathenia gravis 2. Oculomotor palsy 26. In Oculomotor palsy all the following are seen except 1. Ptosis 2. Eye deviated upward and medially 3. Mydriasis 4. Proptosis 27. Cherry red spot is seen in 1. Retinitis pigmentosa 2. Central retinal artery occlusion 3. Optic neuritis 4. Adreno leukodystrophy 28. Anisometropia means 1. Both the eye are not oriented in the same parallel axis 2. There is high difference of refractive errors between the two eye 3. Sublaxation of one of the eye 4. Difference in image sizes' 29. In a patient presenting with herpes zoster ophthalmicus. All are true except 1. It is caused by varicella 2. It is lodged in the gasserian ganglion 3. Corneal involvement is always associated with tip of nasal involvement and ulcers 4. Punctate Keratitis may coalesce and unite to form dendritic ulcers which simulate Herpes simplex 30. Night blindness is caused by all except 1. Retinitis pigmentosa 2. Center is ring is seen in 1. Petrygium 2. Chalcosis 3. Keratoconus 4. Trauma 3. All the following are true regarding acute anterior uveitis in Ankylosing spondylitis except 1. More common in females		Anc 1
4. Syndesmosis 2.2. In a susceptible patient which of the following drugs precipitate glaucoma 1. Phenylalanine 2. Phentolamine 3. Homatropine 4. Epinephrine 23. In a patient with cataract, capsulotomy with removal of lens nucleus followed by aspiration of cortical content is known as 1. Intracapsular cataract extraction 2. Extracapsular cataract extraction 3. Discission 4. Lensectomy 4. Lensectomy 4. Lensectomy 4. Lensectomy 5. A patient presented with unilateral ptosis and diplopia and on examination was found to have decreased movement of eyeball in all directions. The patient also complains of difficulty reading newsprint. The diagnosis is 1. Myasthenia gravis 2. Oculomotor palsy 2. Oculomotor palsy 3. Unilateral procession and	1 , ,	Alls. 1
22. In a susceptible patient which of the following drugs precipitate glaucoma 1. Phenylalanine 2. Phentolamine 3. Homatropine 4. Epinephrine 23. In a patient with cataract, capsulotomy with removal of lens nucleus followed by sepiration of cortical content is known as 1. Intracapsular cataract extraction 3. Discission 4. Lensectomy 24. Dilator pupillae is supplied by 1. Adrenergic fibres of Oculomotor nerve 2. Cholinergic fibres of Oculomotor nerve 2. Cholinergic fibres of Oculomotor nerve 3. Trigeminal nerve 4. Fascial nerve 25. A patient presented with unilateral ptosis and diplopia and on examination was found to have decreased movement of eyeball in all directions. The patient also complains of difficulty reading newsprint. The diagnosis is 2. Oculomotor palsy all the following are seen except 3. Eye deviated upward and medially 3. Mydriasis 4. Proptosis 27. Cherry red spot is seen in 3. Retinitis pigmentosa 4. Central retinal artery occlusion 5. Optic neuritis 6. Optic neuritis 7. Optic neuritis 7. Optic neuritis 7. Optic neuritis 8. Anisometropia means 8. Both the eye are not oriented in the same parallel axis 9. There is high difference of refractive errors between the two eye 9. Sublaxation of one of the eye 9. In a patient presenting with herpes zoster ophthalmicus. All are true except 9. In a patient presenting with herpes zoster ophthalmicus. All are true except 9. In a patient presenting with herpes zoster ophthalmicus. All are true except 1. It is caused by varicella 2. It is lodged in the gasserian ganglion 3. Corned involvement is always associated with tip of nasal involvement and ulcers 4. Procession procession and unite to form dendritic ulcers which simulate 4. Procession procession and unite to form dendritic ulcers which simulate 4. Procession procession processi		
1. Phenylalanine 2. Phentolamine 3. Homatropine 4. Epinephrine 23. In a patient with cataract, capsulotomy with removal of lens nucleus followed by aspiration of cortical content is known as 1. Intracapsular cataract extraction 2. Extracapsular cataract extraction 3. Discission 4. Lensectomy 4. Dilator pupillae is supplied by 1. Adrenergic fibers of Oculomotor nerve 2. Cholinergic fibers of Oculomotor nerve 3. Trigeminal nerve 2. A patient presented with unilateral ptosis and diplopia and on examination was found to have decreased movement of eyeball in all directions. The patient also complains of difficulty reading newsprint. The diagnosis is 2. Myasthenia gravis 2. Coulomotor palsy 2. In Oculomotor palsy 2. In Oculomotor palsy 3. Mydriasis 4. Proptosis 4. Proptosis 7. Cherry red spot is seen in 1. Retinitis pigmentosa 2. Central retinal artery occlusion 3. Optic neuritis 4. Adreno leukodystrophy 2. Anismetropia means 1. Both the eye are not oriented in the same parallel axis 2. There is high difference of refractive errors between the two eye 3. Sublaxation of one of the eye 3. Sublaxation of one of the eye 3. Sublaxation of one of the eye 4. Difference in image sizes' 29. In a patient presenting with herpes zoster ophthalmicus. All are true except 1. It is caused by varicella 2. It is lodged in the gasserian ganglion 3. Corneal involvement is always associated with tip of nasal involvement and ulcers 4. Punctate Keratitis may coalesce and unite to form dendritic ulcers which simulate Herpes simplex 30. Night blindness is caused by all except 1. Retinitis pigmentosa 2. Cone dystrophy 3. Xeroderma pigmentosa 4. Trauma 3. All the following are true regarding acute anterior uveitis in Ankylosing spondylitis except 4. Trauma 3. All the following are true regarding acute anterior uveitis in Ankylosing spondylitis except 1. More common in famales	·	
2. Phentolamine 3. Homatropine 4. Epinephrine 23. In a patient with cataract, capsulotomy with removal of lens nucleus followed by aspiration of cortical content is known as 1. Intracapsular cataract extraction 3. Discission 4. Lensectomy 24. Dilator pupillae is supplied by 1. Adrenergic fibres of Oculomotor nerve 2. Cholinergic fibres of Oculomotor nerve 2. Cholinergic fibres of Oculomotor nerve 3. Trigeminal nerve 4. Fascial nerve 25. A patient presented with unilateral ptosis and diplopia and on examination was found to have decreased movement of eyeball in all directions. The patient also complains of difficulty reading newsprint. The diagnosis is 3. Oculomotor palsy 2. Oculomotor palsy 2. Oculomotor palsy all the following are seen except 1. Ptosis 2. Eye deviated upward and medially 3. Mydriasis 4. Proptosis 4. Proptosis 7. Cherry red spot is seen in 1. Retinitis pigmentosa 2. Central retinal artery occlusion 3. Optic neuritis 4. Adreno leukodystrophy 28. Anisometropia means 1. Both the eye are not oriented in the same parallel axis 2. There is high difference of refractive errors between the two eye 3. Sublaxation of one of the eye 4. Difference in image sizes' 29. In a patient presenting with herpes zoster ophthalmicus. All are true except 1. It is caused by varicella 2. It is lodged in the gasserian ganglion 3. Ormeal involvement is always associated with tip of nasal involvement and ulcers 4. Punctate Keratitis may coalesce and unite to form dendritic ulcers which simulate Herpes simplex 30. Night blindness is caused by all except 1. Retinitis pigmentosa 2. Cone dystrophy 3. Xeroderma pigmentosa 4. Trauma 31. Fleicher's ring is seen in 1. Petrygium 32. All the following are true regarding acute anterior uveitis in Ankylosing spondylitis except 4. More compon in famales		
3. Hometropine 4. Epinephrine 23. In a patient with cataract, capsulotomy with removal of lens nucleus followed by aspiration of cortical content is known as 1. Intracapsular cataract extraction 2. Extracapsular cataract extraction 3. Discission 4. Lensectomy 4. Dilator pupillae is supplied by 1. Adrenergic fibers of Oculomotor nerve 2. Cholinergic fibers of Oculomotor nerve 3. Trigeminal nerve 2. A patient presented with unilateral ptosis and diplopia and on examination was found to have decreased movement of eyeball in all directions. The patient also complains of difficulty reading newsprint. The diagnosis is 2. Myasthenia gravis 2. Coulomotor palsy 2. In Oculomotor palsy 2. In Oculomotor palsy 3. Nydriasis 4. Proptosis 4. Proptosis 7. Cherry red spot is seen in 1. Retinitis pigmentosa 2. Central retinal artery occlusion 3. Optic neuritis 4. Adreno leukodystrophy 2. Anismetropia means 1. Both the eye are not oriented in the same parallel axis 2. There is high difference of refractive errors between the two eye 3. Sublaxation of one of the eye 4. Difference in image sizes' 29. In a patient presenting with herpes zoster ophthalmicus. All are true except 1. It is caused by varicella 2. It is lodged in the gasserian ganglion 3. Corneal involvement is always associated with tip of nasal involvement and ulcers 4. Punctate Keratitis may coalesce and unite to form dendritic ulcers which simulate Herpes simplex 30. Night blindness is caused by all except 1. Retnitis pigmentosa 2. Cone dystrophy 3. Xeroderma pigmentosa 4. *** 31. Fleicher's ring is seen in 1. Petrygium 2. Chalcosis 3. Keratoconus 4. Trauma 32. All the following are true regarding acute anterior uveitis in Ankylosing spondylitis except 1. More compon in famales		Ans 3
4. Epinephrine 23. In a patient with cataract, capsulotomy with removal of lens nucleus followed by aspiration of cortical content is known as 1. Intracapsular cataract extraction 3. Discission 4. Lensectomy 24. Dilator pupillae is supplied by 1. Adrenergic fibres of Oculomotor nerve 2. Cholinergic fibres of Oculomotor nerve 2. Cholinergic fibres of Oculomotor nerve 3. Trigeminal nerve 4. Fascial nerve 25. A patient presented with unilateral ptosis and diplopia and on examination was found to have decreased movement of eyeball in all directions. The patient also complains of difficulty reading newsprint. The diagnosis is 1. Myasthenia gravis 2. Oculomotor palsy all the following are seen except 1. Ptosis 2. Eye deviated upward and medially 3. Mydriasis 4. Proptosis 27. Cherry red spot is seen in 1. Retinitis pigmentosa 2. Central retinal artery occlusion 3. Optic neuritis 4. Adreno leukodystrophy 28. Anisometropia means 1. Both the eye are not oriented in the same parallel axis 2. There is high difference of refractive errors between the two eye 3. Sublaxation of one of the eye 4. Difference in image sizes' 29. In a patient presenting with herpes zoster ophthalmicus. All are true except 1. It is caused by varicella 2. It is lodged in the gasserian ganglion 3. Corneal involvement is always associated with tip of nasal involvement and ulcers 4. Punctate Keratitis may coalesce and unite to form dendritic ulcers which simulate Herpes simplex 30. Night bilindness is caused by all except 1. Retinitis pigmentosa 2. Cone dystrophy 3. Xeroderma pigmentosa 4. *** 31. Fleicher's ring is seen in 1. Petriygium 2. Chalcosis 3. Airentoconus 4. Trauma 32. All the following are true regarding acute anterior uveitis in Ankylosing spondylitis except 1. More compon in females		/ 113. 3
23. In a patient with cataract, capsulotomy with removal of lens nucleus followed by aspiration of cortical content is known as 1. Intracapsular cataract extraction 2. Extracapsular cataract extraction 3. Discission 4. Lensectomy 4. Lensectomy 4. Lensectomy 5. Apatient presented with unilateral ptosis and diplopia and on examination was found to have decreased movement of eyeball in all directions. The patient also complains of difficulty reading newsprint. The diagnosis is 6. In Oculomotor palsy 6. In Oculomotor palsy 7. Oculomotor palsy 8. Proptosis 9. Eye deviated upward and medially 9. Mydriasis 9. Cherry red spot is seen in 1. Retinitis pigmentosa 9. Central retinal artery occlusion 9. Optic neuritis 9. Ans. 2 9. Ans. 3 9. Ans. 4 9. Ans. 2 9. Ans. 3 9. Ans. 4 9. Ans. 2 9. Ans. 3 9. Ans. 4 9. Ans. 2 9. Ans. 3 9. Ans. 4 9. Ans. 2 9. Ans. 3 9. Ans. 4 9. Ans. 3 9. Ans. 3 9. Ans. 3 9. Ans. 4 9. Ans. 3 9. Ans. 4 9. Ans. 3 9. Ans. 4 9. Ans. 3 9. Ans. 6 9. Ans. 6 9. Ans. 6 9. Ans. 6 9. Ans. 7 9. Ans. 8 9. Ans. 9	· ·	
aspiration of cortical content is known as 1. Intracapsular cataract extraction 2. Extracapsular cataract extraction 3. Discission 4. Lensectomy 24. Dilator pupillae is supplied by 1. Adrenergic fibres of Oculomotor nerve 2. Cholinergic fibres of Oculomotor nerve 3. Trigeminal nerve 4. Fascial nerve 25. A patient presented with unilateral ptosis and diplopia and on examination was found to have decreased movement of eyeball in all directions. The patient also complains of difficulty reading newsprint. The diagnosis is 1. Myasthenia gravis 2. Oculomotor palsy 2. Oculomotor palsy all the following are seen except 1. Ptosis 2. Eye deviated upward and medially 3. Mydriasis 4. Proptosis 4. Proptosis 7. Cherry red spot is seen in 1. Retinitis pigmentosa 2. Central retinal artery occlusion 3. Optic neuritis 4. Adreno leukodystrophy 28. Anisometropia means 1. Both the eye are not oriented in the same parallel axis 2. There is high difference of refractive errors between the two eye 3. Sublaxation of one of the eye 4. Difference in image sizes' 29. In a patient presenting with herpes zoster ophthalmicus. All are true except 1. It is caused by varicella 20. It is lodged in the gasserian ganglion 3. Corneal involvement is always associated with tip of nasal involvement and ulcers 4. Punctate Keratitis may coalesce and unite to form dendritic ulcers which simulate Herpes simplex 30. Night bilindness is caused by all except 1. Retinitis pigmentosa 2. Cone dystrophy 3. Xeroderma pigmentosa 4. *** 31. Fleicher's ring is seen in 1. Petrygium 2. Chalcosis 3. Aire accoonus 4. Trauma 32. All the following are true regarding acute anterior uveitis in Ankylosing spondylitis except 4. More common in females		
1. Intracapsular cataract extraction 2. Extracapsular cataract extraction 3. Discission 4. Lensectomy 4. Lensectomy 1. Adrenergic fibers of Oculomotor nerve 2. Cholinergic fibers of Oculomotor nerve 3. Trigeminal nerve 4. Fascial nerve 25. A patient presented with unilateral ptosis and diplopia and on examination was found to have decreased movement of eyeball in all directions. The patient also complains of difficulty reading newsprint. The diagnosis is 2. Oculomotor palsy 2. Oculomotor palsy 2. In Oculomotor palsy all the following are seen except 1. Ptosis 2. Eye deviated upward and medially 3. Mydriasis 4. Proptosis 2. Central retinal artery occlusion 3. Optic neuritis 4. Adreno leukodystrophy 28. Anisometropia means 1. Both the eye are not oriented in the same parallel axis 2. There is high difference of refractive errors between the two eye 3. Sublaxation of one of the eye 4. Difference in image sizes' 29. In a patient presenting with herpes zoster ophthalmicus. All are true except 1. It is caused by varicella 2. It is lodged in the gasserian ganglion 3. Corneal involvement is always associated with tip of nasal involvement and ulcers 4. Punctate Keratitis may coalesce and unite to form dendritic ulcers which simulate Herpes simplex 30. Night blindness is caused by all except 1. Retinitis pigmentosa 2. Cene dystrophy 3. Xeroderma pigmentosa 4. *** 31. Fleicher's ring is seen in 1. Petrygium 2. Chalcosis 3. Ailer accompon in females 4. More compon in females		
2. Extracapsular cataract extraction 3. Discission 4. Lensectomy 24. Dilator pupillae is supplied by 1. Adrenergic fibres of Oculomotor nerve 2. Cholinergic fibres of Oculomotor nerve 3. Trigeminal nerve 4. Fascial nerve 2. Sacial nerve 2. Ans. 1 2. Trigeminal nerve 4. Fascial nerve 2. Ans. 1 2. Ans. 1 2. Ans. 1 3. Trigeminal nerve 4. Fascial nerve 2. Ans. 2 4. Fascial nerve 2. Cholinergic fibers of Oculomotor nerve 3. Trigeminal nerve 4. Fascial nerve 6. The patient presented with unilateral ptosis and diplopia and on examination was found to have decreased movement of eyeball in all directions. The patient also complains of difficulty reading newsprint. The diagnosis is 6. Nyasthenia gravis 7. Oculomotor palsy 8. In oculomotor palsy 8. In Oculomotor palsy 8. In Oculomotor palsy 8. Ans. 2 8. Eye deviated upward and medially 9. Ans. 2 9. Eye deviated upward and medially 9. Ans. 2 9. Eye deviated upward and medially 9. Ans. 2 9. Central rettral artery occlusion 9. Ans. 2 9. Central rettral artery occlusion 9. Optic neuritis 9. Ans. 2 9. Central rettral artery occlusion 9. Optic neuritis 9. Ans. 2 9. Ans. 2 9. There is high difference of refractive errors between the two eye 9. Sublaxation of one of the eye 9. Sublaxation of one of the eye 9. Sublaxation of one of the eyes 9. In a patient presenting with herpes zoster ophthalmicus. All are true except 9. It is loaged in the gasserian ganglion 9. Corneal involvement is always associated with tip of nasal involvement and ulcers 9. Punctate Keratitis may coalesce and unite to form dendritic ulcers which simulate herpes simplex 9. Conded in the gasserian ganglion 9. Corneal involvement is always associated with tip of nasal involvement and ulcers 9. Punctate Keratitis may coalesce and unite to form dendritic ulcers which simulate herpes simplex 9. Concept of the eye are not original except 1. Retinitis pigmentosa 2. Cone dystrophy 3. Rerodroma pigmentosa 4. *** 31. Fleicher's ring is seen in 4. Prerygium 5. Concept of the eye are not original except 6. Ans. 3 7. Kera		
3. Discission 4. Lensectomy 24. Dilator pupillae is supplied by 1. Adrenergic fibres of Oculomotor nerve 2. Cholinergic fibers of Oculomotor nerve 3. Trigeminal nerve 4. Fascial nerve 25. A patient presented with unilateral ptosis and diplopia and on examination was found to have decreased movement of eyeball in all directions. The patient also complains of difficulty reading newsprint. The diagnosis is 1. Myasthenia gravis 2. Oculomotor palsy 26. In Oculomotor palsy all the following are seen except 1. Ptosis 2. Eye deviated upward and medially 3. Mydriasis 4. Proptosis 27. Cherry red spot is seen in 1. Retinitis pigmentosa 2. Central retinal artery occlusion 3. Optic neuritis 4. Adreno leukodystrophy 28. Anisometropia means 1. Both the eye are not oriented in the same parallel axis 2. There is high difference of refractive errors between the two eye 3. Sublaxation of one of the eye 3. Sublaxation of one of the eye 3. Uniference in image sizes' 29. In a patient presenting with herpes zoster ophthalmicus. All are true except 1. It is caused by varicella 2. It is lodged in the gasserian ganglion 3. Corneal involvement is always associated with tip of nasal involvement and ulcers 4. Punctate Keratitis may coalesce and unite to form dendritic ulcers which simulate Herpes simplex 30. Night blindness is caused by all except 1. Retinitis pigmentosa 2. Come dystrophy 3. Xeroderma pigmentosa 4. *** 4. *** 4. *** 4. *** 4. *** 4. *** 4. ** 4.	· ·	Ans. 2
4. Lensectomy 24. Dilator pupillae is supplied by 1. Adrenergic fibres of Oculomotor nerve 2. Cholinergic fibres of Oculomotor nerve 3. Trigeminal nerve 4. Fascial nerve 4. Fascial nerve 5. A patient presented with unilateral ptosis and diplopia and on examination was found to have decreased movement of eyeball in all directions. The patient also complains of difficulty reading newsprint. The diagnosis is 1. Myasthenia gravis 2. Oculomotor palsy 2. Oculomotor palsy 2. Eye deviated upward and medially 3. Mydriasis 4. Proptosis 2. Peroptosis 4. Proptosis 7. Cherry red spot is seen in 1. Retinitis pigmentosa 2. Central retinal artery occlusion 3. Optic neuritis 4. Adreno leukodystrophy 8. Anisometropia means 1. Both the eye are not oriented in the same parallel axis 2. There is high difference of refractive errors between the two eye 3. Sublaxation of one of the eye 4. Difference in image sizes' 29. In a patient presenting with herpes zoster ophthalmicus. All are true except 1. It is loaged in the gasserian ganglion 3. Corneal involvement is always associated with tip of nasal involvement and ulcers 4. Punctate Keratitis may coalesce and unite to form dendritic ulcers which simulate herpes simplex 30. Night blindness is caused by all except 1. Retinitis pigmentosa 2. Cone dystrophy 3. Keroderna pigmentosa 4. *** 31. Fleicher's ring is seen in 4. Petrygium 5. Chalcosis 5. Ans. 3 5. Keratoconus 6. Trauma 7. Mars. 2 6. Mars. 3 7. Mars. 3 7. Mars. 4 7. Mars. 2 7. Mars. 3 7. Mars. 3 7. Mars. 3 7. Mars. 3 7. Mars. 4 7. Mars. 2 7. Mars. 3 7. Mars. 4 7. Mars. 2 7. Mars. 3 7. Mars. 4 7. Mars. 2 7. Mars. 2 7. Mars. 3 7. Mars. 3 7. Mars. 4 7. Mars. 2 7. Mars. 2 7. Mars. 2 7. Mars. 3 7. Mars. 4 7. Mars. 2 7. Mars. 2 7. Mars. 2 7. Mars. 3 7. Mars. 4 7. Mars. 2 7. Mars. 3 7. Mars. 2 7. Mars. 2 7. Mars. 3 7. Mars. 3 7. Mars. 2 7. Mars. 2 7. Mars. 3 7. Mars. 3 7. Mars. 3 7. Ma	· ·	
24. Dilator pupillae is supplied by 1. Adrenergic fibres of Oculomotor nerve 2. Cholinergic fibers of Oculomotor nerve 3. Trigeminal nerve 4. Fascial nerve 25. A patient presented with unilateral ptosis and diplopia and on examination was found to have decreased movement of eyeball in all directions. The patient also complains of difficulty reading newsprint. The diagnosis is 1. Myasthenia gravis 2. Oculomotor palsy 26. In Oculomotor palsy all the following are seen except 1. Ptosis 2. Eye deviated upward and medially 3. Mydriasis 4. Proptosis 27. Cherry red spot is seen in 1. Retinitis pigmentosa 2. Central retinal artery occlusion 3. Optic neuritis 4. Adreno leukodystrophy 28. Anisometropia means 20. There is high difference of refractive errors between the two eye 3. Sublavation of one of the eye 3. Sublavation of one of the eye 3. Sublavation of one of the eye 3. It is lodged in the gasserian ganglion 3. Corneal involvement is always associated with tip of nasal involvement and ulcers 4. Punctate Keratitis may coelesce and unite to form dendritic ulcers which simulate Herpes simplex 30. Night blindness is caused by all except 1. Retinitis pigmentosa 4. *** 1. Fleciher's ring is seen in 1. Petrygium 2. Chalcosis 3. Keratoconus 4. Trauma 31. Fleicher's ring is seen in 1. Petrygium 2. Chalcosis 3. Lill the following are true regarding acute anterior uveitis in Ankylosing spondylitis except 1. More common in females		
1. Adrenergic fibers of Oculomotor nerve 2. Cholinergic fibers of Oculomotor nerve 3. Trigeminal nerve 4. Fascial nerve 25. A patient presented with unilateral ptosis and diplopia and on examination was found to have decreased movement of eyeball in all directions. The patient also complains of difficulty reading newsprint. The diagnosis is 3. Oculomotor palsy 2. Oculomotor palsy 2. Culomotor palsy all the following are seen except 1. Ptosis 2. Eye deviated upward and medially 3. Mydriasis 4. Proptosis 4. Proptosis 7. Cherry red spot is seen in 7. Retinitis pigmentosa 7. Cherry red spot is seen in 8. Retinitis pigmentosa 8. Ans. 2 8. Anisometropia means 9. Both the eye are not oriented in the same parallel axis 9. There is high difference of refractive errors between the two eye 9. Difference in image sizes' 9. In a patient presenting with herpes zoster ophthalmicus. All are true except 9. It is lodged in the gasserian ganglion 9. Corned sydricella 9. It is lodged in the gasserian ganglion 9. Corned sydricella 9. It is lodged in the gasserian ganglion 9. Corned sydricella 9. It is lodged in the gasserian ganglion 9. Corned sydricella 9. Retinitis pigmentosa 1. Retinitis pigmentosa 1. Corned involvement is always associated with tip of nasal involvement and ulcers 4. Punctate Keratitis may coalesce and unite to form dendritic ulcers which simulate Herpes simplex 9. Cone dystrophy 9. Ans. 2 9. Ans. 2 9. Ans. 2 9. Ans. 2 1. Fleicher's ring is seen in 1. Pterygium 1. Pterygium 2. Chalcosis 1. Keratoconus 4. Trauma 1. More common in famales 1. More common in famales	·	
2. Cholinergic fibers of Oculomotor nerve 4. Fascial nerve 4. Fascial nerve 25. A patient presented with unilateral ptosis and diplopia and on examination was found to have decreased movement of eyeball in all directions. The patient also complains of difficulty reading newsprint. The diagnosis is 1. Myasthenia gravis 2. Oculomotor palsy 26. In Oculomotor palsy all the following are seen except 1. Ptosis 2. Eye deviated upward and medially 3. Mydriasis 4. Proptosis 27. Cherry red spot is seen in 1. Retinitis pigmentosa 2. Central retinal artery occlusion 3. Optic neuritis 4. Adreno leukodystrophy 28. Anisometropia means 1. Both the eye are not oriented in the same parallel axis 2. There is high difference of refractive errors between the two eye 3. Sublaxation of one of the eye 4. Difference in image sizes' 29. In a patient presenting with herpes zoster ophthalmicus. All are true except 1. It is caused by varicella 2. It is lodged in the gasserian ganglion 3. Corneal involvement is always associated with tip of nasal involvement and ulcers 4. Punctate Keratitis may coalesce and unite to form dendritic ulcers which simulate Herpes simplex 30. Night blindness is caused by all except 1. Retinitis pigmentosa 2. Cone dystrophy 3. Keroderma pigmentosa 4. *** 31. Fleicher's ring is seen in 1. Pterygium 2. Chalcosis 3. Keratoconus 4. Trauma 32. All the following are true regarding acute anterior uveitis in Ankylosing spondylitis except 1. More common in famales	1 ' ' '	
3. Trigeminal nerve 4. Fascial nerve 25. A patient presented with unilateral ptosis and diplopia and on examination was found to have decreased movement of eyeball in all directions. The patient also complains of difficulty reading newsprint. The diagnosis is 2. Oculomotor palsy 26. In Oculomotor palsy all the following are seen except 1. Ptosis 2. Eye deviated upward and medially 3. Mydriasis 4. Proptosis 4. Proptosis 7. Cherry red spot is seen in 1. Retinitis pigmentosa 2. Central retinal artery occlusion 3. Optic neuritis 4. Adreno leukodystrophy 8. Anisometropia means 1. Both the eye are not oriented in the same parallel axis 2. There is high difference of refractive errors between the two eye 4. Difference in image sizes' 29. In a patient presenting with herpes zoster ophthalmicus. All are true except 1. It is caused by varicella 2. It is lodged in the gasserian ganglion 3. Corneal involvement is always associated with tip of nasal involvement and ulcers 4. Punctate Keratitis may coalesce and unite to form dendritic ulcers which simulate Herpes simplex 30. Night blindness is caused by all except 1. Retinitis pigmentosa 2. Cone dystrophy 3. Keroderma pigmentosa 4. *** 31. Fleicher's ring is seen in 1. Pterygium 2. Chalcosis 3. Keratoconus 4. Trauma 32. All the following are true regarding acute anterior uveitis in Ankylosing spondylitis except 1. More common in famales		Ans. 1
25. A patient presented with unilateral ptosis and diplopia and on examination was found to have decreased movement of eyeball in all directions. The patient also complains of difficulty reading newsprint. The diagnosis is 1. Myasthenia gravis 2. Oculomotor palsy 2. Coulomotor palsy all the following are seen except 1. Ptosis 2. Eye deviated upward and medially 3. Mydriasis 4. Proptosis 4. Proptosis 7. Cherry red spot is seen in 1. Retinitis pigmentosa 2. Central retinal artery occlusion 3. Optic neuritis 4. Adreno leukodystrophy 28. Anisometropia means 1. Both the eye are not oriented in the same parallel axis 2. There is high difference of refractive errors between the two eye 3. Sublaxation of one of the eye 4. Difference in image sizes' 29. In a patient presenting with herpes zoster ophthalmicus. All are true except 1. It is caused by varicella 2. It is lodged in the gasserian ganglion 3. Corneal involvement is always associated with tip of nasal involvement and ulcers 4. Punctate Keratitis may coalesce and unite to form dendritic ulcers which simulate Herpes simplex 30. Night blindness is caused by all except 1. Retinitis pigmentosa 2. Cone dystrophy 3. Xeroderma pigmentosa 4. *** 31. Fleicher's ring is seen in 1. Pterygium 2. Chalcosis 3. Keratoconus 4. Trauma 32. All the following are true regarding acute anterior uveitis in Ankylosing spondylitis except 1. Mare common in females		
found to have decreased movement of eyeball in all directions. The patient also complains of difficulty reading newsprint. The diagnosis is 1. Myasthenia gravis 2. Oculomotor palsy 26. In Oculomotor palsy all the following are seen except 1. Ptosis 2. Eye deviated upward and medially 3. Mydriasis 4. Proptosis 27. Cherry red spot is seen in 1. Retinitis pigmentosa 2. Central retinal artery occlusion 3. Optic neuritis 4. Adreno leukodystrophy 28. Anisometropia means 1. Both the eye are not oriented in the same parallel axis 2. There is high difference of refractive errors between the two eye 3. Sublaxation of one of the eye 4. Difference in image sizes' 29. In a patient presenting with herpes zoster ophthalmicus. All are true except 1. It is caused by varicella 2. It is lodged in the gasserian ganglion 3. Corneal involvement is always associated with tip of nasal involvement and ulcers 4. Punctate Keratitis may coalesce and unite to form dendritic ulcers which simulate Herpes simplex 30. Night blindness is caused by all except 1. Retinitis pigmentosa 2. Cone dystrophy 3. Xeroderma pigmentosa 4. *** 31. Fleicher's ring is seen in 1. Pterygium 4. Chalcosis 5. Ans. 3 2. All the following are true regarding acute anterior uveitis in Ankylosing spondylitis except 1. More common in females		
found to have decreased movement of eyeball in all directions. The patient also complains of difficulty reading newsprint. The diagnosis is 1. Myasthenia gravis 2. Oculomotor palsy 26. In Oculomotor palsy all the following are seen except 1. Ptosis 2. Eye deviated upward and medially 3. Mydriasis 4. Proptosis 27. Cherry red spot is seen in 1. Retinitis pigmentosa 2. Central retinal artery occlusion 3. Optic neuritis 4. Adreno leukodystrophy 28. Anisometropia means 1. Both the eye are not oriented in the same parallel axis 2. There is high difference of refractive errors between the two eye 3. Sublaxation of one of the eye 4. Difference in image sizes' 29. In a patient presenting with herpes zoster ophthalmicus. All are true except 1. It is caused by varicella 2. It is lodged in the gasserian ganglion 3. Corneal involvement is always associated with tip of nasal involvement and ulcers 4. Punctate Keratitis may coalesce and unite to form dendritic ulcers which simulate Herpes simplex 30. Night blindness is caused by all except 1. Retinitis pigmentosa 2. Cone dystrophy 3. Xeroderma pigmentosa 4. *** 31. Fleicher's ring is seen in 1. Pterygium 4. Chalcosis 5. Ans. 3 2. All the following are true regarding acute anterior uveitis in Ankylosing spondylitis except 1. More common in females	25. A patient presented with unilateral ptosis and diplopia and on examination was	
complains of difficulty reading newsprint. The diagnosis is 1. Myasthenia gravis 2. Oculomotor palsy 26. In Oculomotor palsy all the following are seen except 1. Ptosis 2. Eye deviated upward and medially 3. Mydriasis 4. Proptosis 27. Cherry red spot is seen in 1. Retinitis pigmentosa 2. Central retinal artery occlusion 3. Optic neuritis 4. Adreno leukodystrophy 28. Anisometropia means 1. Both the eye are not oriented in the same parallel axis 2. There is high difference of refractive errors between the two eye 3. Sublaxation of one of the eye 4. Difference in image sizes' 29. In a patient presenting with herpes zoster ophthalmicus. All are true except 1. It is caused by varicella 2. It is lodged in the gasserian ganglion 3. Corneal involvement is always associated with tip of nasal involvement and ulcers 4. Punctate Keratitis may coalesce and unite to form dendritic ulcers which simulate Herpes simplex 30. Night bilindness is caused by all except 1. Retinitis pigmentosa 2. Cone dystrophy 3. Xeroderma pigmentosa 4. *** 31. Fleicher's ring is seen in 1. Pterygium 2. Chalcosis Ans. 3 3. Keratoconus 4. Trauma 32. All the following are true regarding acute anterior uveitis in Ankylosing spondylitis except 1. More common in females		
2. Oculomotor palsy 26. In Oculomotor palsy all the following are seen except 1. Ptosis 2. Eye deviated upward and medially 3. Mydriasis 27. Cherry red spot is seen in 1. Retinitis pigmentosa 28. Anis 20 3. Optic neuritis 4. Adreno leukodystrophy 28. Anisometropia means 1. Both the eye are not oriented in the same parallel axis 2. There is high difference of refractive errors between the two eye 3. Sublaxation of one of the eye 4. Difference in image sizes' 29. In a patient presenting with herpes zoster ophthalmicus. All are true except 1. It is caused by varicella 2. It is lodged in the gasserian ganglion 3. Corneal involvement is always associated with tip of nasal involvement and ulcers 4. Punctate Keratitis may coalesce and unite to form dendritic ulcers which simulate Herpes simplex 30. Night blindness is caused by all except 1. Retinitis pigmentosa 2. Cone dystrophy 3. Xeroderma pigmentosa 4. **** 31. Fleicher's ring is seen in 1. Pterygium 2. Chalcosis 3. Keratoconus 4. Trauma 32. All the following are true regarding acute anterior uveitis in Ankylosing spondylitis except 1. More common in females		Ans. 2
26. In Oculomotor palsy all the following are seen except 1. Ptosis 2. Eye deviated upward and medially 3. Mydriasis 4. Proptosis 4. Proptosis 5. Cherry red spot is seen in 1. Retinitis pigmentosa 2. Central retinal artery occlusion 3. Optic neuritis 4. Adreno leukodystrophy 28. Anisometropia means 1. Both the eye are not oriented in the same parallel axis 2. There is high difference of refractive errors between the two eye 3. Sublaxation of one of the eye 4. Difference in image sizes' 29. In a patient presenting with herpes zoster ophthalmicus. All are true except 1. It is caused by varicella 2. It is lodged in the gasserian ganglion 3. Corneal involvement is always associated with tip of nasal involvement and ulcers 4. Punctate Keratitis may coalesce and unite to form dendritic ulcers which simulate Herpes simplex 30. Night blindness is caused by all except 1. Retinitis pigmentosa 2. Cone dystrophy 3. Xeroderma pigmentosa 4. *** 31. Fleicher's ring is seen in 1. Pterygium 2. Chalcosis 3. Keratoconus 4. Trauma 32. All the following are true regarding acute anterior uveitis in Ankylosing spondylitis except 1. More common in females	1. Myasthenia gravis	
1. Ptosis 2. Eye deviated upward and medially 3. Mydriasis 4. Proptosis 2. Cherry red spot is seen in 1. Retinitis pigmentosa 2. Central retinal artery occlusion 3. Optic neuritis 4. Adreno leukodystrophy 28. Anisometropia means 1. Both the eye are not oriented in the same parallel axis 2. There is high difference of refractive errors between the two eye 3. Sublaxation of one of the eye 4. Difference in image sizes' 29. In a patient presenting with herpes zoster ophthalmicus. All are true except 1. It is caused by varicella 2. It is lodged in the gasserian ganglion 3. Corneal involvement is always associated with tip of nasal involvement and ulcers 4. Punctate Keratitis may coalesce and unite to form dendritic ulcers which simulate Herpes simplex 30. Night blindness is caused by all except 1. Retinitis pigmentosa 2. Cone dystrophy 3. Xeroderma pigmentosa 4. *** 31. Fleicher's ring is seen in 1. Pterygium 2. Chalcosis 3. Keratoconus 4. Trauma 32. All the following are true regarding acute anterior uveitis in Ankylosing spondylitis except 1. More common in females	2. Oculomotor palsy	
2. Eye deviated upward and medially 3. Mydriasis 4. Proptosis 27. Cherry red spot is seen in 1. Retinitis pigmentosa 2. Central retinal artery occlusion 3. Optic neuritis 4. Adreno leukodystrophy 28. Anisometropia means 1. Both the eye are not oriented in the same parallel axis 2. There is high difference of refractive errors between the two eye 3. Sublaxation of one of the eye 4. Difference in image sizes' 29. In a patient presenting with herpes zoster ophthalmicus. All are true except 1. It is caused by varicella 2. It is lodged in the gasserian ganglion 3. Corneal involvement is always associated with tip of nasal involvement and ulcers 4. Punctate Keratitis may coalesce and unite to form dendritic ulcers which simulate Herpes simplex 30. Night blindness is caused by all except 1. Retinitis pigmentosa 2. Cone dystrophy 3. Xeroderma pigmentosa 4. **** 31. Fleicher's ring is seen in 1. Pterygium 2. Chalcosis 3. Keratoconus 4. Trauma 32. All the following are true regarding acute anterior uveitis in Ankylosing spondylitis except 1. More common in females	26. In Oculomotor palsy all the following are seen except	
3. Mydriasis 4. Proptosis 27. Cherry red spot is seen in 1. Retinitis pigmentosa 2. Central retinal artery occlusion 3. Optic neuritis 4. Adreno leukodystrophy 28. Anisometropia means 1. Both the eye are not oriented in the same parallel axis 2. There is high difference of refractive errors between the two eye 3. Sublaxation of one of the eye 4. Difference in image sizes' 29. In a patient presenting with herpes zoster ophthalmicus. All are true except 1. It is caused by varicella 2. It is lodged in the gasserian ganglion 3. Corneal involvement is always associated with tip of nasal involvement and ulcers 4. Punctate Keratitis may coalesce and unite to form dendritic ulcers which simulate Herpes simplex 30. Night blindness is caused by all except 1. Retinitis pigmentosa 2. Cone dystrophy 3. Xeroderma pigmentosa 4. *** 31. Fleicher's ring is seen in 1. Pterygium 2. Chalcosis 3. Keratoconus 4. Trauma 32. All the following are true regarding acute anterior uveitis in Ankylosing spondylitis except 1. More common in females	1. Ptosis	
4. Proptosis 27. Cherry red spot is seen in 1. Retinitis pigmentosa 2. Central retinal artery occlusion 3. Optic neuritis 4. Adreno leukodystrophy 28. Anisometropia means 1. Both the eye are not oriented in the same parallel axis 2. There is high difference of refractive errors between the two eye 3. Sublaxation of one of the eye 4. Difference in image sizes' 29. In a patient presenting with herpes zoster ophthalmicus. All are true except 1. It is caused by varicella 2. It is lodged in the gasserian ganglion 3. Corneal involvement is always associated with tip of nasal involvement and ulcers 4. Punctate Keratitis may coalesce and unite to form dendritic ulcers which simulate Herpes simplex 30. Night blindness is caused by all except 1. Retinitis pigmentosa 2. Cone dystrophy 3. Xeroderma pigmentosa 4. *** 31. Fleicher's ring is seen in 1. Pterygium 2. Chalcosis 3. Keratoconus 4. Trauma 32. All the following are true regarding acute anterior uveitis in Ankylosing spondylitis except 1. More common in females	2. Eye deviated upward and medially	Ans. 2
27. Cherry red spot is seen in 1. Retinitis pigmentosa 2. Central retinal artery occlusion 3. Optic neuritis 4. Adreno leukodystrophy 28. Anisometropia means 1. Both the eye are not oriented in the same parallel axis 2. There is high difference of refractive errors between the two eye 3. Sublaxation of one of the eye 4. Difference in image sizes' 29. In a patient presenting with herpes zoster ophthalmicus. All are true except 1. It is caused by varicella 2. It is lodged in the gasserian ganglion 3. Corneal involvement is always associated with tip of nasal involvement and ulcers 4. Punctate Keratitis may coalesce and unite to form dendritic ulcers which simulate Herpes simplex 30. Night blindness is caused by all except 1. Retinitis pigmentosa 2. Cone dystrophy 3. Xeroderma pigmentosa 4. *** 31. Fleicher's ring is seen in 1. Pterygium 2. Chalcosis 3. Keratoconus 4. Trauma 32. All the following are true regarding acute anterior uveitis in Ankylosing spondylitis except 1. More common in females		
1. Retinitis pigmentosa 2. Central retinal artery occlusion 3. Optic neuritis 4. Adreno leukodystrophy 28. Anisometropia means 1. Both the eye are not oriented in the same parallel axis 2. There is high difference of refractive errors between the two eye 3. Sublaxation of one of the eye 4. Difference in image sizes' 29. In a patient presenting with herpes zoster ophthalmicus. All are true except 1. It is caused by varicella 2. It is lodged in the gasserian ganglion 3. Corneal involvement is always associated with tip of nasal involvement and ulcers 4. Punctate Keratitis may coalesce and unite to form dendritic ulcers which simulate Herpes simplex 30. Night blindness is caused by all except 1. Retinitis pigmentosa 2. Cone dystrophy 3. Xeroderma pigmentosa 4. *** 31. Fleicher's ring is seen in 1. Pterygium 2. Chalcosis 3. Keratoconus 4. Trauma 32. All the following are true regarding acute anterior uveitis in Ankylosing spondylitis except 1. More common in females	4. Proptosis	
2. Central retinal artery occlusion 3. Optic neuritis 4. Adreno leukodystrophy 28. Anisometropia means 1. Both the eye are not oriented in the same parallel axis 2. There is high difference of refractive errors between the two eye 3. Sublaxation of one of the eye 4. Difference in image sizes' 29. In a patient presenting with herpes zoster ophthalmicus. All are true except 1. It is caused by varicella 2. It is lodged in the gasserian ganglion 3. Corneal involvement is always associated with tip of nasal involvement and ulcers 4. Punctate Keratitis may coalesce and unite to form dendritic ulcers which simulate Herpes simplex 30. Night blindness is caused by all except 1. Retinitis pigmentosa 2. Cone dystrophy 3. Xeroderma pigmentosa 4. *** 31. Fleicher's ring is seen in 1. Pterygium 2. Chalcosis 3. Keratoconus 4. Trauma 32. All the following are true regarding acute anterior uveitis in Ankylosing spondylitis except 1. More common in females		
3. Optic neuritis 4. Adreno leukodystrophy 28. Anisometropia means 1. Both the eye are not oriented in the same parallel axis 2. There is high difference of refractive errors between the two eye 3. Sublaxation of one of the eye 4. Difference in image sizes' 29. In a patient presenting with herpes zoster ophthalmicus. All are true except 1. It is caused by varicella 2. It is lodged in the gasserian ganglion 3. Corneal involvement is always associated with tip of nasal involvement and ulcers 4. Punctate Keratitis may coalesce and unite to form dendritic ulcers which simulate Herpes simplex 30. Night blindness is caused by all except 1. Retinitis pigmentosa 2. Cone dystrophy 3. Xeroderma pigmentosa 4. *** 31. Fleicher's ring is seen in 1. Pterygium 2. Chalcosis 3. Keratoconus 4. Trauma 32. All the following are true regarding acute anterior uveitis in Ankylosing spondylitis except 1. More common in females		
4. Adreno leukodystrophy 28. Anisometropia means 1. Both the eye are not oriented in the same parallel axis 2. There is high difference of refractive errors between the two eye 3. Sublaxation of one of the eye 4. Difference in image sizes' 29. In a patient presenting with herpes zoster ophthalmicus. All are true except 1. It is caused by varicella 2. It is lodged in the gasserian ganglion 3. Corneal involvement is always associated with tip of nasal involvement and ulcers 4. Punctate Keratitis may coalesce and unite to form dendritic ulcers which simulate Herpes simplex 30. Night blindness is caused by all except 1. Retinitis pigmentosa 2. Cone dystrophy 3. Xeroderma pigmentosa 4. *** 31. Fleicher's ring is seen in 1. Pterygium 2. Chalcosis 3. Keratoconus 4. Trauma 32. All the following are true regarding acute anterior uveitis in Ankylosing spondylitis except 1. More common in females		Ans. 2
28. Anisometropia means 1. Both the eye are not oriented in the same parallel axis 2. There is high difference of refractive errors between the two eye 3. Sublaxation of one of the eye 4. Difference in image sizes' 29. In a patient presenting with herpes zoster ophthalmicus. All are true except 1. It is caused by varicella 2. It is lodged in the gasserian ganglion 3. Corneal involvement is always associated with tip of nasal involvement and ulcers 4. Punctate Keratitis may coalesce and unite to form dendritic ulcers which simulate Herpes simplex 30. Night blindness is caused by all except 1. Retinitis pigmentosa 2. Cone dystrophy 3. Xeroderma pigmentosa 4. *** 31. Fleicher's ring is seen in 1. Pterygium 2. Chalcosis 3. Keratoconus 4. Trauma 32. All the following are true regarding acute anterior uveitis in Ankylosing spondylitis except 1. More common in females	· '	
1. Both the eye are not oriented in the same parallel axis 2. There is high difference of refractive errors between the two eye 3. Sublaxation of one of the eye 4. Difference in image sizes' 29. In a patient presenting with herpes zoster ophthalmicus. All are true except 1. It is caused by varicella 2. It is lodged in the gasserian ganglion 3. Corneal involvement is always associated with tip of nasal involvement and ulcers 4. Punctate Keratitis may coalesce and unite to form dendritic ulcers which simulate Herpes simplex 30. Night blindness is caused by all except 1. Retinitis pigmentosa 2. Cone dystrophy 3. Xeroderma pigmentosa 4. *** 31. Fleicher's ring is seen in 1. Pterygium 2. Chalcosis 3. Keratoconus 4. Trauma 32. All the following are true regarding acute anterior uveitis in Ankylosing spondylitis except 1. More common in females	, , ,	
2. There is high difference of refractive errors between the two eye 3. Sublaxation of one of the eye 4. Difference in image sizes' 29. In a patient presenting with herpes zoster ophthalmicus. All are true except 1. It is caused by varicella 2. It is lodged in the gasserian ganglion 3. Corneal involvement is always associated with tip of nasal involvement and ulcers 4. Punctate Keratitis may coalesce and unite to form dendritic ulcers which simulate Herpes simplex 30. Night blindness is caused by all except 1. Retinitis pigmentosa 2. Cone dystrophy 3. Xeroderma pigmentosa 4. *** 31. Fleicher's ring is seen in 1. Pterygium 2. Chalcosis 3. Keratoconus 4. Trauma 32. All the following are true regarding acute anterior uveitis in Ankylosing spondylitis except 1. More common in females	·	
3. Sublaxation of one of the eye 4. Difference in image sizes' 29. In a patient presenting with herpes zoster ophthalmicus. All are true except 1. It is caused by varicella 2. It is lodged in the gasserian ganglion 3. Corneal involvement is always associated with tip of nasal involvement and ulcers 4. Punctate Keratitis may coalesce and unite to form dendritic ulcers which simulate Herpes simplex 30. Night blindness is caused by all except 1. Retinitis pigmentosa 2. Cone dystrophy 3. Xeroderma pigmentosa 4. *** 31. Fleicher's ring is seen in 1. Pterygium 2. Chalcosis 3. Keratoconus 4. Trauma 32. All the following are true regarding acute anterior uveitis in Ankylosing spondylitis except 1. More common in females		
4. Difference in image sizes' 29. In a patient presenting with herpes zoster ophthalmicus. All are true except 1. It is caused by varicella 2. It is lodged in the gasserian ganglion 3. Corneal involvement is always associated with tip of nasal involvement and ulcers 4. Punctate Keratitis may coalesce and unite to form dendritic ulcers which simulate Herpes simplex 30. Night blindness is caused by all except 1. Retinitis pigmentosa 2. Cone dystrophy 3. Xeroderma pigmentosa 4. *** 31. Fleicher's ring is seen in 1. Pterygium 2. Chalcosis 3. Keratoconus 4. Trauma 32. All the following are true regarding acute anterior uveitis in Ankylosing spondylitis except 1. More common in females		Ans. 2
29. In a patient presenting with herpes zoster ophthalmicus. All are true except 1. It is caused by varicella 2. It is lodged in the gasserian ganglion 3. Corneal involvement is always associated with tip of nasal involvement and ulcers 4. Punctate Keratitis may coalesce and unite to form dendritic ulcers which simulate Herpes simplex 30. Night blindness is caused by all except 1. Retinitis pigmentosa 2. Cone dystrophy 3. Xeroderma pigmentosa 4. *** 31. Fleicher's ring is seen in 1. Pterygium 2. Chalcosis 3. Keratoconus 4. Trauma 32. All the following are true regarding acute anterior uveitis in Ankylosing spondylitis except 1. More common in females		
1. It is caused by varicella 2. It is lodged in the gasserian ganglion 3. Corneal involvement is always associated with tip of nasal involvement and ulcers 4. Punctate Keratitis may coalesce and unite to form dendritic ulcers which simulate Herpes simplex 30. Night blindness is caused by all except 1. Retinitis pigmentosa 2. Cone dystrophy 3. Xeroderma pigmentosa 4. *** 31. Fleicher's ring is seen in 1. Pterygium 2. Chalcosis 3. Keratoconus 4. Trauma 32. All the following are true regarding acute anterior uveitis in Ankylosing spondylitis except 1. More common in females		
2. It is lodged in the gasserian ganglion 3. Corneal involvement is always associated with tip of nasal involvement and ulcers 4. Punctate Keratitis may coalesce and unite to form dendritic ulcers which simulate Herpes simplex 30. Night blindness is caused by all except 1. Retinitis pigmentosa 2. Cone dystrophy 3. Xeroderma pigmentosa 4. *** 31. Fleicher's ring is seen in 1. Pterygium 2. Chalcosis 3. Keratoconus 4. Trauma 32. All the following are true regarding acute anterior uveitis in Ankylosing spondylitis except 1. More common in females		
3. Corneal involvement is always associated with tip of nasal involvement and ulcers 4. Punctate Keratitis may coalesce and unite to form dendritic ulcers which simulate Herpes simplex 30. Night blindness is caused by all except 1. Retinitis pigmentosa 2. Cone dystrophy 3. Xeroderma pigmentosa 4. *** 31. Fleicher's ring is seen in 1. Pterygium 2. Chalcosis 3. Keratoconus 4. Trauma 32. All the following are true regarding acute anterior uveitis in Ankylosing spondylitis except 1. More common in females	,	
4. Punctate Keratitis may coalesce and unite to form dendritic ulcers which simulate Herpes simplex 30. Night blindness is caused by all except 1. Retinitis pigmentosa 2. Cone dystrophy 3. Xeroderma pigmentosa 4. *** 31. Fleicher's ring is seen in 1. Pterygium 2. Chalcosis 3. Keratoconus 4. Trauma 32. All the following are true regarding acute anterior uveitis in Ankylosing spondylitis except 1. More common in females		Ans. 4
Herpes simplex 30. Night blindness is caused by all except 1. Retinitis pigmentosa 2. Cone dystrophy 3. Xeroderma pigmentosa 4. *** 31. Fleicher's ring is seen in 1. Pterygium 2. Chalcosis 3. Keratoconus 4. Trauma 32. All the following are true regarding acute anterior uveitis in Ankylosing spondylitis except 1. More common in females		
30. Night blindness is caused by all except 1. Retinitis pigmentosa 2. Cone dystrophy 3. Xeroderma pigmentosa 4. *** 31. Fleicher's ring is seen in 1. Pterygium 2. Chalcosis 3. Keratoconus 4. Trauma 32. All the following are true regarding acute anterior uveitis in Ankylosing spondylitis except 1. More common in females	·	
1. Retinitis pigmentosa 2. Cone dystrophy 3. Xeroderma pigmentosa 4. *** 31. Fleicher's ring is seen in 1. Pterygium 2. Chalcosis 3. Keratoconus 4. Trauma 32. All the following are true regarding acute anterior uveitis in Ankylosing spondylitis except 1. More common in females		
2. Cone dystrophy 3. Xeroderma pigmentosa 4. *** 31. Fleicher's ring is seen in 1. Pterygium 2. Chalcosis 3. Keratoconus 4. Trauma 32. All the following are true regarding acute anterior uveitis in Ankylosing spondylitis except 1. More common in females		
3. Xeroderma pigmentosa 4. *** 31. Fleicher's ring is seen in 1. Pterygium 2. Chalcosis 3. Keratoconus 4. Trauma 32. All the following are true regarding acute anterior uveitis in Ankylosing spondylitis except 1. More common in females		Anc. 2
4. *** 31. Fleicher's ring is seen in 1. Pterygium 2. Chalcosis 3. Keratoconus 4. Trauma 32. All the following are true regarding acute anterior uveitis in Ankylosing spondylitis except 1. More common in females		A113. Z
31. Fleicher's ring is seen in 1. Pterygium 2. Chalcosis 3. Keratoconus 4. Trauma 32. All the following are true regarding acute anterior uveitis in Ankylosing spondylitis except 1. More common in females		
1. Pterygium 2. Chalcosis 3. Keratoconus 4. Trauma 32. All the following are true regarding acute anterior uveitis in Ankylosing spondylitis except 1. More common in females		
2. Chalcosis 3. Keratoconus 4. Trauma 32. All the following are true regarding acute anterior uveitis in Ankylosing spondylitis except 1. More common in females	1	
3. Keratoconus 4. Trauma 32. All the following are true regarding acute anterior uveitis in Ankylosing spondylitis except 1. More common in females		Δnc 3
4. Trauma 32. All the following are true regarding acute anterior uveitis in Ankylosing spondylitis except 1. More common in females		רווסי ס
32. All the following are true regarding acute anterior uveitis in Ankylosing spondylitis except		
except 1 More common in females		
1 More common in females		
Ans. 1		
		Ans. 1

	1
2. Recurrent attacks occur	
3. Fibrous reaction in anterior chamber	
4. Narrowing of joint spaces and sclerosis of sacroiliac joint	
33. In a patient with color blindness all the following are true except	
1. It is a misnomer as it is actually a color defect and not blindness	
2. There is normal visual acuity	Ans. 3
3. Most common anomaly is blue green defect	
4. More common in males	
34. True regarding point source epidemic is	
1. Secondary waves occur	
2. There is a rapid rise in the wave which platues	Ans. 3
3. All cases occur in a single incubation period of the disease	
4. It is propagative	
35. Positive predictive value is most affected by	
1. Prevalence	
2. Sensitivity	Ans. 1
3. Specificity	Alis. I
4. Relative risk	
36. Which of the following is true about case control studies	
1. Attributable risk is calculated	A
2. Gives central tendency	Ans. 2
3. Prevalence can be calculated	
4. Incidence can be calculated	
37. In a population to prevent coronary artery disease changing harmful lifestyles by	
education is referred to as	
1. High risk strategy	Ans. 2
2. Primary prevention	Alis. Z
3. Secondary prevention	
4. Tertiary prevention	
38. All the following get immune protection from maternal antibodies except	
1. Pertussis	
2. Tetanus	Ans. 1
3. Measles	,
4 Dinhtheria	
4. Diphtheria	
39. Live vaccines are all except	
39. Live vaccines are all except 1. Oral polio vaccine	Anc. 192
39. Live vaccines are all except 1. Oral polio vaccine 2. MMR	Ans. 1&2
39. Live vaccines are all except 1. Oral polio vaccine 2. MMR 3. DPT	Ans. 1&2
39. Live vaccines are all except 1. Oral polio vaccine 2. MMR 3. DPT 4. Hepatitis B	Ans. 1&2
39. Live vaccines are all except 1. Oral polio vaccine 2. MMR 3. DPT 4. Hepatitis B 40. Which of the following is true about tuberculin test	Ans. 1&2
 39. Live vaccines are all except 1. Oral polio vaccine 2. MMR 3. DPT 4. Hepatitis B 40. Which of the following is true about tuberculin test 1. It gives the immune status of patient 	
39. Live vaccines are all except 1. Oral polio vaccine 2. MMR 3. DPT 4. Hepatitis B 40. Which of the following is true about tuberculin test 1. It gives the immune status of patient 2. It may be negative in dissociated tuberculosis	Ans. 1&2 Ans. 2
39. Live vaccines are all except 1. Oral polio vaccine 2. MMR 3. DPT 4. Hepatitis B 40. Which of the following is true about tuberculin test 1. It gives the immune status of patient 2. It may be negative in dissociated tuberculosis 3. It tells about prior exposure to Mycobacterium tuberculosis only	
39. Live vaccines are all except 1. Oral polio vaccine 2. MMR 3. DPT 4. Hepatitis B 40. Which of the following is true about tuberculin test 1. It gives the immune status of patient 2. It may be negative in dissociated tuberculosis 3. It tells about prior exposure to Mycobacterium tuberculosis only 4. It is highly positive in a post measles case	
39. Live vaccines are all except 1. Oral polio vaccine 2. MMR 3. DPT 4. Hepatitis B 40. Which of the following is true about tuberculin test 1. It gives the immune status of patient 2. It may be negative in dissociated tuberculosis 3. It tells about prior exposure to Mycobacterium tuberculosis only	
39. Live vaccines are all except 1. Oral polio vaccine 2. MMR 3. DPT 4. Hepatitis B 40. Which of the following is true about tuberculin test 1. It gives the immune status of patient 2. It may be negative in dissociated tuberculosis 3. It tells about prior exposure to Mycobacterium tuberculosis only 4. It is highly positive in a post measles case	
39. Live vaccines are all except 1. Oral polio vaccine 2. MMR 3. DPT 4. Hepatitis B 40. Which of the following is true about tuberculin test 1. It gives the immune status of patient 2. It may be negative in dissociated tuberculosis 3. It tells about prior exposure to Mycobacterium tuberculosis only 4. It is highly positive in a post measles case 41. True about measles is all except	
39. Live vaccines are all except 1. Oral polio vaccine 2. MMR 3. DPT 4. Hepatitis B 40. Which of the following is true about tuberculin test 1. It gives the immune status of patient 2. It may be negative in dissociated tuberculosis 3. It tells about prior exposure to Mycobacterium tuberculosis only 4. It is highly positive in a post measles case 41. True about measles is all except 1. Kopliks spots appear as rash disappears	Ans. 2
 39. Live vaccines are all except Oral polio vaccine MMR DPT Hepatitis B Which of the following is true about tuberculin test It gives the immune status of patient It may be negative in dissociated tuberculosis It tells about prior exposure to Mycobacterium tuberculosis only It is highly positive in a post measles case True about measles is all except Kopliks spots appear as rash disappears It is prevented by both active and passive immunization Otitis media and meningitis are the most common complications 	Ans. 2
 Jive vaccines are all except Oral polio vaccine MMR DPT Hepatitis B Which of the following is true about tuberculin test It gives the immune status of patient It may be negative in dissociated tuberculosis It tells about prior exposure to Mycobacterium tuberculosis only It is highly positive in a post measles case True about measles is all except Kopliks spots appear as rash disappears It is prevented by both active and passive immunization Otitis media and meningitis are the most common complications TB is aggravated in post measles 	Ans. 2
 Jive vaccines are all except Oral polio vaccine MMR DPT Hepatitis B Which of the following is true about tuberculin test It gives the immune status of patient It may be negative in dissociated tuberculosis It tells about prior exposure to Mycobacterium tuberculosis only It is highly positive in a post measles case True about measles is all except Kopliks spots appear as rash disappears It is prevented by both active and passive immunization Otitis media and meningitis are the most common complications TB is aggravated in post measles True regarding pertussis is all except 	Ans. 2
 Jive vaccines are all except Oral polio vaccine MMR DPT Hepatitis B Which of the following is true about tuberculin test It gives the immune status of patient It may be negative in dissociated tuberculosis It tells about prior exposure to Mycobacterium tuberculosis only It is highly positive in a post measles case True about measles is all except Kopliks spots appear as rash disappears It is prevented by both active and passive immunization Otitis media and meningitis are the most common complications TB is aggravated in post measles True regarding pertussis is all except It is associated with an inspiratory whoop 	Ans. 2 Ans. 1
 Jive vaccines are all except Oral polio vaccine MMR DPT Hepatitis B Which of the following is true about tuberculin test It gives the immune status of patient It may be negative in dissociated tuberculosis It tells about prior exposure to Mycobacterium tuberculosis only It is highly positive in a post measles case True about measles is all except Kopliks spots appear as rash disappears It is prevented by both active and passive immunization Otitis media and meningitis are the most common complications TB is aggravated in post measles True regarding pertussis is all except It is associated with an inspiratory whoop It is a droplet infection 	Ans. 2
39. Live vaccines are all except 1. Oral polio vaccine 2. MMR 3. DPT 4. Hepatitis B 40. Which of the following is true about tuberculin test 1. It gives the immune status of patient 2. It may be negative in dissociated tuberculosis 3. It tells about prior exposure to Mycobacterium tuberculosis only 4. It is highly positive in a post measles case 41. True about measles is all except 1. Kopliks spots appear as rash disappears 2. It is prevented by both active and passive immunization 3. Otitis media and meningitis are the most common complications 4. TB is aggravated in post measles 42. True regarding pertussis is all except 1. It is associated with an inspiratory whoop 2. It is a droplet infection 3. Parapertussis causes more sever disease then pertussis	Ans. 2
39. Live vaccines are all except 1. Oral polio vaccine 2. MMR 3. DPT 4. Hepatitis B 40. Which of the following is true about tuberculin test 1. It gives the immune status of patient 2. It may be negative in dissociated tuberculosis 3. It tells about prior exposure to Mycobacterium tuberculosis only 4. It is highly positive in a post measles case 41. True about measles is all except 1. Kopliks spots appear as rash disappears 2. It is prevented by both active and passive immunization 3. Otitis media and meningitis are the most common complications 4. TB is aggravated in post measles 42. True regarding pertussis is all except 1. It is associated with an inspiratory whoop 2. It is a droplet infection 3. Parapertussis causes more sever disease then pertussis 4. Pneumonia is most complication	Ans. 2
39. Live vaccines are all except 1. Oral polio vaccine 2. MMR 3. DPT 4. Hepatitis B 40. Which of the following is true about tuberculin test 1. It gives the immune status of patient 2. It may be negative in dissociated tuberculosis 3. It tells about prior exposure to Mycobacterium tuberculosis only 4. It is highly positive in a post measles case 41. True about measles is all except 1. Kopliks spots appear as rash disappears 2. It is prevented by both active and passive immunization 3. Otitis media and meningitis are the most common complications 4. TB is aggravated in post measles 42. True regarding pertussis is all except 1. It is associated with an inspiratory whoop 2. It is a droplet infection 3. Parapertussis causes more sever disease then pertussis 4. Pneumonia is most complication 43. Disease under WHO surveillance are all except	Ans. 2
39. Live vaccines are all except 1. Oral polio vaccine 2. MMR 3. DPT 4. Hepatitis B 40. Which of the following is true about tuberculin test 1. It gives the immune status of patient 2. It may be negative in dissociated tuberculosis 3. It tells about prior exposure to Mycobacterium tuberculosis only 4. It is highly positive in a post measles case 41. True about measles is all except 1. Kopliks spots appear as rash disappears 2. It is prevented by both active and passive immunization 3. Otitis media and meningitis are the most common complications 4. TB is aggravated in post measles 42. True regarding pertussis is all except 1. It is associated with an inspiratory whoop 2. It is a droplet infection 3. Parapertussis causes more sever disease then pertussis 4. Pneumonia is most complication 43. Disease under WHO surveillance are all except 1. Malaria	Ans. 1 Ans. 3
39. Live vaccines are all except 1. Oral polio vaccine 2. MMR 3. DPT 4. Hepatitis B 40. Which of the following is true about tuberculin test 1. It gives the immune status of patient 2. It may be negative in dissociated tuberculosis 3. It tells about prior exposure to Mycobacterium tuberculosis only 4. It is highly positive in a post measles case 41. True about measles is all except 1. Kopliks spots appear as rash disappears 2. It is prevented by both active and passive immunization 3. Otitis media and meningitis are the most common complications 4. TB is aggravated in post measles 42. True regarding pertussis is all except 1. It is associated with an inspiratory whoop 2. It is a droplet infection 3. Parapertussis causes more sever disease then pertussis 4. Pneumonia is most complication 43. Disease under WHO surveillance are all except 1. Malaria 2. Relapsing fever	Ans. 2
39. Live vaccines are all except 1. Oral polio vaccine 2. MMR 3. DPT 4. Hepatitis B 40. Which of the following is true about tuberculin test 1. It gives the immune status of patient 2. It may be negative in dissociated tuberculosis 3. It tells about prior exposure to Mycobacterium tuberculosis only 4. It is highly positive in a post measles case 41. True about measles is all except 1. Kopliks spots appear as rash disappears 2. It is prevented by both active and passive immunization 3. Otitis media and meningitis are the most common complications 4. TB is aggravated in post measles 42. True regarding pertussis is all except 1. It is associated with an inspiratory whoop 2. It is a droplet infection 3. Parapertussis causes more sever disease then pertussis 4. Pneumonia is most complication 43. Disease under WHO surveillance are all except 1. Malaria 2. Relapsing fever 3. Polio	Ans. 1 Ans. 3
39. Live vaccines are all except 1. Oral polio vaccine 2. MMR 3. DPT 4. Hepatitis B 40. Which of the following is true about tuberculin test 1. It gives the immune status of patient 2. It may be negative in dissociated tuberculosis 3. It tells about prior exposure to Mycobacterium tuberculosis only 4. It is highly positive in a post measles case 41. True about measles is all except 1. Kopliks spots appear as rash disappears 2. It is prevented by both active and passive immunization 3. Otitis media and meningitis are the most common complications 4. TB is aggravated in post measles 42. True regarding pertussis is all except 1. It is associated with an inspiratory whoop 2. It is a droplet infection 3. Parapertussis causes more sever disease then pertussis 4. Pneumonia is most complication 43. Disease under WHO surveillance are all except 1. Malaria 2. Relapsing fever 3. Polio 4. Diphtheria	Ans. 1 Ans. 3
39. Live vaccines are all except 1. Oral polio vaccine 2. MMR 3. DPT 4. Hepatitis B 40. Which of the following is true about tuberculin test 1. It gives the immune status of patient 2. It may be negative in dissociated tuberculosis 3. It tells about prior exposure to Mycobacterium tuberculosis only 4. It is highly positive in a post measles case 41. True about measles is all except 1. Kopliks spots appear as rash disappears 2. It is prevented by both active and passive immunization 3. Otitis media and meningitis are the most common complications 4. TB is aggravated in post measles 42. True regarding pertussis is all except 1. It is associated with an inspiratory whoop 2. It is a droplet infection 3. Parapertussis causes more sever disease then pertussis 4. Pneumonia is most complication 43. Disease under WHO surveillance are all except 1. Malaria 2. Relapsing fever 3. Polio 4. Diphtheria 44. In a 2 year old child calories as supplied in ICDS diet is	Ans. 1 Ans. 3
39. Live vaccines are all except 1. Oral polio vaccine 2. MMR 3. DPT 4. Hepatitis B 40. Which of the following is true about tuberculin test 1. It gives the immune status of patient 2. It may be negative in dissociated tuberculosis 3. It tells about prior exposure to Mycobacterium tuberculosis only 4. It is highly positive in a post measles case 41. True about measles is all except 1. Kopliks spots appear as rash disappears 2. It is prevented by both active and passive immunization 3. Otitis media and meningitis are the most common complications 4. TB is aggravated in post measles 42. True regarding pertussis is all except 1. It is associated with an inspiratory whoop 2. It is a droplet infection 3. Parapertussis causes more sever disease then pertussis 4. Pneumonia is most complication 43. Disease under WHO surveillance are all except 1. Malaria 2. Relapsing fever 3. Polio 4. Diphtheria	Ans. 1 Ans. 3
39. Live vaccines are all except 1. Oral polio vaccine 2. MMR 3. DPT 4. Hepatitis B 40. Which of the following is true about tuberculin test 1. It gives the immune status of patient 2. It may be negative in dissociated tuberculosis 3. It tells about prior exposure to Mycobacterium tuberculosis only 4. It is highly positive in a post measles case 41. True about measles is all except 1. Kopliks spots appear as rash disappears 2. It is prevented by both active and passive immunization 3. Otitis media and meningitis are the most common complications 4. TB is aggravated in post measles 42. True regarding pertussis is all except 1. It is associated with an inspiratory whoop 2. It is a droplet infection 3. Parapertussis causes more sever disease then pertussis 4. Pneumonia is most complication 43. Disease under WHO surveillance are all except 1. Malaria 2. Relapsing fever 3. Polio 4. Diphtheria 44. In a 2 year old child calories as supplied in ICDS diet is	Ans. 1 Ans. 3
39. Live vaccines are all except 1. Oral polio vaccine 2. MMR 3. DPT 4. Hepatitis B 40. Which of the following is true about tuberculin test 1. It gives the immune status of patient 2. It may be negative in dissociated tuberculosis 3. It tells about prior exposure to Mycobacterium tuberculosis only 4. It is highly positive in a post measles case 41. True about measles is all except 1. Kopliks spots appear as rash disappears 2. It is prevented by both active and passive immunization 3. Otitis media and meningitis are the most common complications 4. TB is aggravated in post measles 42. True regarding pertussis is all except 1. It is associated with an inspiratory whoop 2. It is a droplet infection 3. Parapertussis causes more sever disease then pertussis 4. Pneumonia is most complication 43. Disease under WHO surveillance are all except 1. Malaria 2. Relapsing fever 3. Polio 4. Diphtheria 44. In a 2 year old child calories as supplied in ICDS diet is 1. 200 k cal	Ans. 2 Ans. 1 Ans. 3

4. 1000 k cal	1
45. All the following are true regarding echinococcus granulosis except	
1. Man is intermediate host	
2. Infection is most commonly from dogs	Ans. 4
3. Eggs ingestion are the portal of entry	71131
4. Demonstartion of eggs in stool is diagnostic	
46. Which of the following helps in diagnosis , in biopsy of brain specimen in Rabies	
1. Asteroid bodies	
2. Sheurmann bodies	Ans. 3
3. Negri bodies	71131 3
4. Lewy bodies	
47. Diagnostic investigation in Tuberculosis is	
1. Auramine Rhodamine stain	
2. Sputum examination	Ans. 4
3. Sputum culture	71131 1
4. PCR	
48. All the following are true about malaria due to plasmodium vivax except	
1. Merozoites can reinfect hepatocytes	
2. Infected erythrocytes are pale and enlarged in size	Ans. 1
3. Incubation period is 48 hrs	71131 1
4. Commonly associated with greater then 10% parasitemia	
49. In a pregnant lady diagnosed to have malaria due to P.vivax should be treated	
with	
1. Presumptive treatment with chloroquine	
2. Presumptive treatment with chloroquine and pyramethamine	Ans. 3
3. Treatment with chloroquine and radical treatment with oribiquin	
4. Presumptive treatment with Quinine	
50. True regarding endotoxin is	
1. It is composed of lipopolysacharide which is part of cell membrane	
2. Implicated in causation of Toxic shock syndrome	Ans. 1
3. It is secreted by the bacteria	71131 1
4. It is present in gram positive organisms	
51. All the following can be grown in cell free culture media except	
1. Mycoplasma	
2. Rickettsia	Ans. 2
3. Mycobacteria	
4. Campylobacter	
52. Which of following is a motile organism	
1. Pseudomonas	
2. Klebsiella	Ans. 1
3. Streptococcus	
4. Campylobacter	
53. In a splenectomized patient there is increased chances of infection by all the	
following organisms except	
1. Pneumococci	Ang 4
2. Klebsiella	Ans. 4
3. H.Influenza	
4. Staphylococcus aureus	
54. The common causes of Acute otitis media in children are	
1. Branhamella and Moraxella	
2. Streptococci and pertussis	Ans. 3
3. Streptococci Pneumoniae and H.Influenza	
4. E.coli and Pseudomonas	
55. Most common cause of community acquired neonatal meningitis is	
1. Pseudomonas	
2. Entamoeba coli	Ans. 4
3. Neisseria Meningitis	
4. Klebsiella	
56. In India which of the following is true regarding the cause of travelers diarrhea	
1. Giardiasis	
2. E.coli	Ans. 2
3. Amebiasis	
4. Idiopathic without any causative organism	

57. The bubo caused by plague differs from those due to other causes by all except	
1. Gradual onset	
2. Tenderness	Ans. 1
3. Absence of signs of ascending cholangitis	
4. Associated systemic toxic symptoms	
58. A child presented with diarrhea followed by development of rashes and petechiae.	
The diagnosis is	
1. Campylobacter	
2. Shigella	Ans. 2
3. Giardia	
4. Vibrio cholera	
59. Most common cause of osteomyelitis in sickle cell anemia is	
1. Salmonella	
2. Staphylococci	Ans. 2
3. Pseudomonas	1
4. E.coli	
60. True regarding Typhoid is	
1. Stool culture is always indicative of disease	
· ·	A
2. Blood culture be used for diagnosis in the 1 st 7 to 10 days	Ans. 2
3. Urine culture is positive in second week	
4. Serology in 1 st week	
61. Mucosal immunity is due to	
1. IgG	
2. IgA	Ans. 2
3. IgM	
4. IgE	
62. All are stimulants of immune system except	
1. II-1	
2. II-6	Ans. 3
3. II-10	
4. TNF alpha	
63. All the following are true about primary CNS lymphoma except	
1. Most common type is diffuse histiocytic type	
2. Most are of T-cell origin	Ans. 2
3. Multicentric location	1
4. Causes focal signs	
64. To obtain double stranded cDNA from mRNA the enzyme involved is	
1. DNA polymerase	
2. Reverse transcriptase	Ans. 2
·	Alis. Z
3. Ligase	
4. Polymerase II	
65. The mother is suffering from HIV. The earliest time where infection is seen in the	
fetus is	
1. 8 weeks	Ans. 1
2. 15 weeks	
3. 28 weeks	
4. 22 weeks	
66. Autoimmune arthritis is seen in	
1. Rhuematoid arthritis	
2. Osteoarthritis	Ans. 1
3. Psoriatic arthritis	
4. Suppurative arthritis	
67. Genetic aberration leading to severe immunological deficiency is seen in	
1. Xanthine oxidase	Ans. 2
2. Adenosine deaminase	, u13. Z
3. Superoxide dismutase	
68. Maternal antibodies causing heart block in newborn is	
1. Antihistone antibodies	
2. Anti Rho antibodies	Ans. 2
3. Anti Jo	
4. Anti ds DNA	
69. All the following are true regarding drug induced lupus except	
1. CNS involvement is rare	
	1

2. Procainamide and Hydralazine are the most common causes3. Nephritis is common	Ans. 3
4. Anti histone antibodies are present 70. All the following are true about soft tissue tumors except	
 Liposarcoma is the most common and arises from lipoma In adult rhabdomyosarcomas are resistant to radiotherapy and spread to lymphnodes Dermatofibrosarcoma protruberance is a malignant tumor and often presents with 	Ans. 3
metastasis 4. Rhabdomyosarcoma is common in children	
71. Structure present in bed of stomach is(**) 1. Left suprarenal gland	
2. Splenic artery	Ans. 4
3. Transverse mesocolon 4. 4 th part of the duodenum	
72. Which of the following is the most common cause of suppurative cholangitis	
1. Hepatic vein 2. CBD stone	Ans. 2
3. Sepsis	Alis. Z
4. Empyema	
73. Caput medusea is obvious in all the following except 1. Budd Chiari syndrome	
2. Extra hepatic portal vein thrombosis	Ans. 2
Non cirrhotic peri portal fibrosis Alcoholic cirrhosis	
74. True regarding Familial adenomatous polyposis are all the following except	
1. 100% chances of malignancy over a period of time	
2. Adenomatous polyps occur in colon	Ans. 4
3. Equal incidence in males and females4. Total colectomy early in childhood is the treatment of choice	
75. All the following are causes of steatorrhea except	
1. Chronic pancreatitis	
2. Tropical sprue	Ans. 4
3. Whipple's disease4. Intestinal amebiasis	
76. On radiography widened duodenal `C' loop with irregular mucosa on hypotonic	
duodenography is due to	
 Chronic pancreatitis Carcinoma head of pancreas 	Ans. 2
3. Duodenal ulcer	
4. Duodenal ileus	
77. Causes of pancreatitis are all the following except	
 Cystic fibrosis Chronic alcoholism 	Ans. 3
3. Hypocalcemia	A113. 3
4. CBD stone	
78. Biliary secretion of liver is induced by	
1. CCK 2. Glucagon	Ans. 3
3. Secretin	7113. 3
4. Insulin	
79. After splenectomy earliest changes seen are, increase in	
 Lymphocytes Monocytes 	Ans. 3
3. Platelets	[
4. Nuetrophils	
80. True regarding management of traumatic pnuemothorax is 1. Immediate ICD tube insertion	
2. CT scan should be done to confirm pulmonary leak	Ans. 1
3. Intermittent needle aspiration	
4. Open thoracotomy done and pulmonary leak sealed	
81. True regarding deep burn is all the following except 1. Loss of pain	
1. Loss of paili	

2. Charred appearance	Ans. 4
3. Loss of skin reaction	
4. Presence of blisters	
82. Acute gastric dilatation is best prevented by	
1. Nasogastric tube	
2. Gastrostomy	Ans. 1
3. Stopping of oral feeds until improvement in condition 4. Steroids	
83. Which of the following azoles is the best for treatment of Aspergillosis	
1. Itraconazole	
2. Ketoconazole	Ans. 1
3. Micanazole	[
4. Fluconazole	
84. Beta II receptors are found in	
1. Arterioles	
2. Veins	Ans. 1
3. SA node	
4. Myocardium	
85. Theophylline levels are increased in all the following except	
1. Erythromycin	Ans. 4
2. Cimetidine3. Congestive heart failure	Ans. 4
4. Smoking	
86. Peripheral neuropathy is caused by all the following except	
1. Vincristine	
2. Methotrexate	Ans. 2
3. Alcohol	
4. INH	
87. Which of the following ATT drugs is completely avoided in pregnancy	
1. Rifampicin	
2. INH	Ans. 4
3. Pyrazinamide	
4. Streptomycin	
88. All the following are complications of Phenytoin except	
1. Megaloblastic anemia	Ana 4
2. Ataxia 3. Ostoemalacia	Ans. 4
4. Hypoglycemia	
89. Tamoxifen used in the treatment of breast carcinoma leads to	
1. Ostoeporosis	
2. Endometrial hyperplasia	Ans. 2
3. Fibroadenoma breast	
4. Ovarian tumours	
90. All the following complications are seen with use of oral contraceptives except	
1. MI	
2. Venous thrombosis	Ans. 4
3. Stroke	
4. Intracranial hemorrhage	
91. Insulin mediated glucose entry is most important in which of the following organs	
1. Erythrocytes	Ans. 4
2. Hepatocytes 3. Brain	Alis. 4
4. Muscle	
92. Corticosteroids given to mother prevent all the following complications in the	
newborn except	
1. Hyaline membrane disease	A
2. Intraventricular hemorrhage	Ans. 4
3. Necrotizing enterocolitis	
4. Bronchopulmonary aplasia	
93. All the following are bactericidal except	
1. Rifampicin	
2. Cephalexin	Ans. 4
3. INH	
	. '

4. Oxytetracycline	
·	
94. All the following are used in preaneasthetic medication except	
1. Morphine	Ans. 1
2. Atropine3. Diazepam	Alis. 1
4. Vecuronium	
95. Lowest dose of ethinyl estradiol used in combination contraceptive which has been	
shown to be effective is	
1. 20 micro gms	Ans. 1
2. 30 micro gms3. 50 micro gms	
4. 35 micro gms	
96. Morphine for pain is not to be used in which of the following conditions	
1. Biliary colic	Ans. 1
2. Terminal cancer pain3. Post operative pain	Alis. 1
4. Myocardial infarction	
·	
97. Post exposure hepatit is is seen in 1. Methoxyflurane	
2. Halothane	Ans. 2
3. Succinylcoline	ΛΙΙ 3 , Δ
4. Ether	
98. Drug induced Lupus is caused by	
1. Procainamide	
2. Rifampicin	Ans. 1
3. Oral contraceptives	A113. 1
4. Ranitidine	
99. Dissociate anesthesia is caused by	
1. Ketamine	
2. Halothane	Ans. 1
3. Succinyl choline	71131 1
4. Mivacuruim	
100. All the following anesthetics sensitize the heart except	
1. Methoxyflurane	
2. Diethylether	Ans. 2
3. Halothane	
4. Chloroform	
101. Hoffman's mechanism of drug elimination is seen in which of the following drugs	
1. Gallamine	
2. Mivacurium	Ans. 4
3. Methoxyflurane	
4. Atracuruim	
102. Megaloblastic anemia is caused by all the following except	
1. Nitrous oxide	
2. Phenobarbitone	Ans. 4
3. Primidone	
4. INH	
103. Drug of choice for acute gout is	
1. Probenicid	
2. Allopurinol	Ans. 4
3. Sulphinpyrazone	
4. Indomethacin	
104. The treatment of choice for Intestinal and extraintestinal amebiasis is	
1. Diloxanide furoate	
2. Chloroquin	Ans. 3
3. Metronidazole	
4. Tetracycline	
105. Which of the following factors require Vitamin K for its synthesis	
1. Prothrombin	
2. Fibrinogen	Ans. 1
3. Thromboplastin	
4. Hagerman's factor	
106. Deficiency of which of the following factors does not cause an abnormality of the	
	I

	1
intrinsic pathway	
1. Factor IX	Ans. 2
2. Factor VII	/ 1131 2
3. Factor XI	
4. Factor VIII	
107. All the following are used in the treatment of hypertensive emergencies except	
1. Prazosin	
2. Nitroglycerin	Ans. 1
3. Sodium Nitropruside	[
4. Nifedipine	
108. Isotonic saline when infused IV show which of the following changes	
1. Increase in osmolality in ECF	Ans. 3
2. Decrease in Osmolality in ECF	Alis. 5
3. No change in osmolality in ECF	
4. Decrease in osmolality in ICF	
109. A patient with scrotal filaraisis was treated with DEC. Which of the following	
would show that the adult filaria is killed	
1. Disappearance of microfilaria from blood	Ans. 3
2. Appearance of filarial dance sign on scrotal ultrasound	Alis. 5
3. Disappearance of filarial dance sign on scrotal ultrasound	
4. Absence of microfilaria in scrotal fluid	
110. Interferons are used for all the following except	
1. Fungal infections	
2. Viral infections	Ans. 1
3. Immunomodulation	,
4. To induce differentiation of immune cells	
111. Amide linked local anesthetics are all the following except	
1. Procaine	A
2. Lidocaine	Ans. 1
3. Bupivacaine	
4. Mepivacaine	
112. All the following act on membrane receptors except	
1. ACTH	
2. TSH	Ans. 3
3. GnRH	
4. Glucagon	
113. Which of the following act via cAMP	
1. LH	
2. Testosterone	Ans. 1
3. Thyroxin	
4. Estrogen	
114. Which of the following belongs to steroid superfamily	
1. Insulin	
2. Vitamin D3	Ans. 2
3. Epinephrine	
4. Growth hormone	
115. Epinephrine causes glycogenolysis by	
1. Adenyl cyclase	Ang. 1
2. Conversion of diphospoglycogen synthase to phosphoglycogen synthase	Ans. 1
3. Phosphorylase	
4. Adenyl kinase	
116. Agranulocytosis is caused by all the following except	
1. Gold	
2. Carbimazole	Ans. 4
3. Phenytoin	
4. Rifampicin	
117. All the following are natural vasodilators except	
1. Endothelin	
2. Bradykinin	Ans. 1
3. Histamine	
4. Nitric oxide	
118. In a patient with allergic asthma the most important mediators are	
1. Prostaglandins	
1. 1. Code granding	

2. Leukotrienes	Ans. 2
3. Thromboxanes	Alis. Z
4. Bradykinin	
119. Paranoid psychosis occurs on consumption of	
1. Barbiturates	
2. Carbamazine	Ans. 4
3. Cocaine	
4. Amphetamines	
120. All the following are true regarding digoxin except	
1. Dose is reduced in liver failure	
2. Increased contractility of cardia	Ans. 1
3. Decreased heart rate	
4. Dose reduced in renal failure	
121. In coronary artery disease the role of Beta blockers in decreasing the symptoms	
is by all the following mechanism's except	
 Decreasing the resting heart rate Increasing the coronary blood flow 	Ans. 2
3. Decreasing cardiac force	
4. Preventing exercise induced tachycardia	
122. Which of the following muscles are used in the action involved in sucking of a	
straw	
1. Orbicularis oris and buccinator	A
2. Orbicularis and depressor angular oris	Ans. 4
3. Levator angularis oris and depressor angularis oris	
4. Levator angularis and Zygomaticus	
123. Axillary nerve supplies deltoid muscle and	
1. Teres major	
2. Pectoralis minor	Ans. 4
3. Subscapularis	
4. Teres minor	
124. Injury to common peronial nerve causes which of the following	
 Loss of sensation over sole Foot drop 	Ans. 2
3. Weakness of medial compartment muscles	AIIS. Z
4. Loss of sensation over lat aspect of foot	
125. Structures seen in posterior triangle of neck are all the following except	
1. Accessory nerve	
2. Posterior belly of omohyoid	Ans. 3
3. Stylohyoid	
4. Transverse cervical artery	
126. All the following muscles are involved in forced inspiration except	
1. Diaphragm	
2. Pectoralis minor	Ans. 4
3. Sternomastoid muscle	
4. Lattisimuss Dorsi	
127. All the following muscles are involved in dorsiflexion except	
1. Tibialis anterior	Ans 4
2. Extensor hallusis longus 3. Peroneus tertius	Ans. 4
4. Plantaris	
128. Sensory supply of duramater of middle cranial fossa is by	
1. Maxillary nerve	
2. Anterior ethmoidal	Ans. 4
3. Anterior cervical	
4. Mandibular	
129. Longest ligament around the hip joint is	
1. Iliofemoral	
2. Ischiofemoral	Ans. 1
3. Pubofemoral	
4. Ligamentum teres	
130. Ligamentum teres arises from	
1. Umblical artery	Ama 3
2. Ductus venosus	Ans. 3
	•

3. Umblical vien	1
4. Lessor omentum	
131. True about structures around knee joint is	
1. Anterior cruciate arises from anterior aspect of intercondylar crest	
2. Popliteus is related posteriorly to lateral ligament	Ans. 1
3. Anterior end of medial meniscus is broader then posterior	,
4. Suprapatellar bursa is in front of Quadriceps tendon	
132. Which of the following is a hinge joint	
1. Elbow	
2. Metacarpophalengeal joint	Ans. 1
3. Atlanto axial	[
4. Wrist	
133. Parasympathetic fibres arise from all the following cranial nerves except	
1. Vagus	
2. Oculomotor	Ans. 3
3. Hypoglossal	[
4. Glossopharyngeal	
134. Which of the following is true about diverticulosis	
1. High fibre containing diet is associated with increased incidence of Diverticulosis	
2. It is premalignant	
3. In India >20% of the population above the age of 40 years is affected by	Ans. 4
diverticulosis	
4. Management is essentially conservative in divertuculosis	
135. All the following are true regarding Hernia except	
1. Femoral hernia is lateral to and below the pubic tubercle	
2. Indirect hernia is medial to inferior epigastric blood vessels	Ans. 2
3. Contents of the sac are anterolateral to the cord	[
4. Ovary and fallopian tubes may prolapse into inguinal canal as hernia	
136. Structures passing through esophageal hiatus are all except	
1. Esophagus	
2. Left gastric artery	Ans. 4
3. Vagus	
4. Thoracic duct	
137. Vagus nerve stimulation causes all the following except	
1. Intestinal motility	
2. Bradycardia	Ans. 3
3. Bronchodilatation	
4. Hypotension	
138. Most common site of involvement in Myocardial infarction is	
1. Posterior part of intraventricular septum	
2. Lateral wall of Left ventricle	Ans. 4
3. Inferior wall	
4. Anterior wall of left ventricle	
139. Apex of heart is supplied by	
1. Left anterior descending artery	
2. Right coronary artery	Ans. 1
3. Left circumflex artery	
4. All of the above	
140. All the following are true about micturation reflex except	
1. Stretch receptors of detrusor muscle	
2. Pudendal nerve	Ans. 3
3. Pelvic nerves	
4. Parasympathetic nerve arising from sacral segment	
141. Which of the following is true about prostatic urethra	
1. Ejaculatory duct opens into it	
2. Urethral crest is present in the anterior aspect of the prostatic urethra	Ans. 1
3. Develops from ectoderm	
4. Is lined by the cuboidal epithelium	
142. All the following are true about the blood supply to brain except	
1. Consumes 20% of oxygen	
2. It weighs about 2% of body weight	Ans. 3
3. Has a blood flow of 2% of the cardiac output	
4. The bloodflow is 50 ml/100 gms of tissue	

142 All the fellowing are two shout the blood arounds of liver around	
143. All the following are true about the blood supply of liver except	
1. Hepatic artery gives 1/3 rd of blood supply to liver	Ans. 2
2. Liver utilizes 10% of cardiac output3. Umblical vein forms ligamentum teres	Alis. 2
4. Hepatic artery gives rise to cystic artery	
144. All the following are true about the colon except	
1. Mucosa is lined by columnar epithelium	
2. Submucosa is strongest portion of wall and contains blood vessels	
3. Muscularis propria consists of an inner circular muscular layer and an outer	
longitunal muscular layer	Ans. 4
4. The serosal lining of the rectum is tough and prevents spread of tumor to	
surrounding	
pelvis	
145. Branchiomeric nerve supply is via	
1. Nucleus Solitarius	
2. Nucleus Ambiguous	Ans. 2
3. Hypoglossal nerve	
4. Trigeminal nerve?	
146. The blood testis barrier is seen in	
1. Leydig cells	A 2
2. Spermatogonia	Ans. 3
3. Serotli cells	
4. Spermatozoa	
147. All the following are true regarding antiarrhythmics except 1. Mexiletine belongs to class Ib and acts by decreasing refractory period	
2. Quinidine belongs to class Ic and acts by decreasing refractory period	Ans. 3
3. Verapamil belongs to class II and acts by blocking fast Na+ channels	A113. 3
4. Amiodarone belongs to class III and acts by prolonging APD	
148. Which of the following is/are true about Miniature end plate potential	
1. It forms in neuromuscular end plate of the resting muscle	
2. It disappears on giving Acetylcholine	Ans. 4
3. It follows different laws as compared to end plate potentials	
4. All of the above	
149. True regarding Refractory period is all the following except	
1. It is equal to duration of APD	
2. Membranes are in a depolarized state	Ans. 3
3. The duration is equal to 1 second	
4. It is refractory to all stimuli	
150. All the following are true regarding renal homeostasis except	
Rennin is secreted by juxtaglomerular cells	
2. Juxta glomerular cells are present in afferent arteriole	Ans. 3
3. It secretes rennin which acts to convert angiotensinogen to angiotensin II 4. Angiotensin II is a potent vasoconstrictor	
151. Which of the following is true about Aortic pressure	
1. It is 120 mmHg and correlates with protodiastolic pressure	
2. It is zero during isovolumetric relaxation	Ans. 4
3. It reflects ventricular filling	/ 113. 1
4. It is responsible for coronary blood flow	
152. 80% of serotonin is present in	
1. Brain	
2. Spleen	Ans. 3
3. Small intestine	
4. Muscle	
153. Which of the following is an endocrine organ	
1. Lamina dura	
2. Small intestine	Ans. 2
3. Ciliary body	
4. Breast	
154. Normal anion gap in humans is (in meq's)	
1. 5-10	Anc. 2
2. 8-14 3. 20-30	Ans. 2
4. 14-20	

55. All the following are true about striated muscle except	
 ATP and creatinine phosphate is responsible for structural alterations in muscle fibre Calcium combines with troponin and causes change in tropomyosin 	Ans. 3
3. The T-tubules are modified endoplasmic reticulum	Alis. 3
4. Calcium present in the endoplasmic reticulum is called as ganoplasm	
156. Sclerotic bones are found in all the following except	
1. Pagets disease	
2. Osteopetrosis	Ans. 3
3. Osteoporosis	
I. Metastasis	
157. Decreased bone age is in all the following except	
L. Hypopituitarism	A.n.a. 2
2. Hypothyroidism 3. Hyperparathyroidism	Ans. 3
l. Sever constitutional illness	
158. It is difficult to treat Diaphyseal aclasis when it causes which of the following	
L. Growth disturbances	
2. Nerve involvment	Ans. 1
3. Vascular compression	
ļ. **	
59. Which of the following is treatment for osteoclastoma of lower end of radius	
. Amputation	
2. Local resection	Ans. 2
3. Chemotherapy	
1. Radiotherapy	
1.60. Which of the following is true about Human bone 1. Diaphysis is present in the middle of the bone and contains spongy bone	
2. Metaphysis is below the epiphyseal plate and contains compact bone	
3. Epiphysis is present at end of long bone and is made of spongy bone covered with	Ans.
articular cartilage	
1. The flat bones are spongy in the middle and are covered by compact bone	
61. Which of the following is true about enchondral bone osscification	
. Occurs in flat bone	
2. Growth is continous till late	Ans. 3
3. It occurs on the cartilage formed prior to initiation of process	
1. It is of more compact nature	
1.62. All the following are true about Unicameral bone cyst except 1. It occurs in 5-15 years of age	
2. Occurs in 3-13 years of age	Ans. 3
3. Rapidly outgrows diameter of Shaft	7 (113). 3
1. More common in males	
.63. Aviators fracture is	
L. # neck of talus	
2. Calcaneal #	Ans. 1
3. 5 th metatarsal #	
1. Tibial bone #	
I. Tibial bone # 1.64. All the following are true about multiple myeloma except	
4. Tibial bone # 164. All the following are true about multiple myeloma except 1. Hyperuricemia	_
I. Tibial bone # 1.64. All the following are true about multiple myeloma except 1. Hyperuricemia 2. Hypercalcemia	Ans. 3
I. Tibial bone # 1.64. All the following are true about multiple myeloma except 1. Hyperuricemia 2. Hypercalcemia 3. Hyperphosphatemia	Ans. 3
4. Tibial bone # 1.64. All the following are true about multiple myeloma except 1. Hyperuricemia 2. Hypercalcemia 3. Hyperphosphatemia 4. Hyper gamma globulinemia	Ans. 3
4. Tibial bone # 1.64. All the following are true about multiple myeloma except 1. Hyperuricemia 2. Hypercalcemia 3. Hyperphosphatemia 4. Hyper gamma globulinemia 1.65. In the management of a case of fracture mandible, importance must be given	Ans. 3
4. Tibial bone # 1.64. All the following are true about multiple myeloma except 1. Hyperuricemia 2. Hypercalcemia 3. Hyperphosphatemia 4. Hyper gamma globulinemia 1.65. In the management of a case of fracture mandible, importance must be given most to	
4. Tibial bone # 1.64. All the following are true about multiple myeloma except 1. Hyperuricemia 2. Hypercalcemia 3. Hyperphosphatemia 4. Hyper gamma globulinemia 1.65. In the management of a case of fracture mandible, importance must be given most to 1. Getting the preocclusion closure	Ans. 3 Ans. 1
4. Tibial bone # 1.64. All the following are true about multiple myeloma except 1. Hyperuricemia 2. Hypercalcemia 3. Hyperphosphatemia 4. Hyper gamma globulinemia 1.65. In the management of a case of fracture mandible, importance must be given most to 1. Getting the preocclusion closure 2. Radiological confirmation after reduction of fracture	
4. Tibial bone # 1.64. All the following are true about multiple myeloma except 1. Hyperuricemia 2. Hypercalcemia 3. Hyperphosphatemia 4. Hyper gamma globulinemia 1.65. In the management of a case of fracture mandible, importance must be given most to 1. Getting the preocclusion closure	
4. Tibial bone # 1.64. All the following are true about multiple myeloma except 1. Hyperuricemia 2. Hypercalcemia 3. Hyperphosphatemia 4. Hyper gamma globulinemia 1.65. In the management of a case of fracture mandible, importance must be given most to 1. Getting the preocclusion closure 2. Radiological confirmation after reduction of fracture 3. Open reduction to visualize proper alignment	
4. Tibial bone # 1.64. All the following are true about multiple myeloma except 1. Hyperuricemia 2. Hypercalcemia 3. Hyperphosphatemia 4. Hyper gamma globulinemia 1.65. In the management of a case of fracture mandible, importance must be given most to 1. Getting the preocclusion closure 2. Radiological confirmation after reduction of fracture 3. Open reduction to visualize proper alignment 4. External skin approximation to get good cosmetic result	
4. Tibial bone # 1. 64. All the following are true about multiple myeloma except 1. Hyperuricemia 2. Hypercalcemia 3. Hyperphosphatemia 4. Hyper gamma globulinemia 5. In the management of a case of fracture mandible, importance must be given most to 6. Getting the preocclusion closure 7. Radiological confirmation after reduction of fracture 8. Open reduction to visualize proper alignment 9. External skin approximation to get good cosmetic result 1. 66. Potts spine most commonly occurs in which of the following locations 1. Paradiscal 2. Posterior	
4. Tibial bone # 1. All the following are true about multiple myeloma except 1. Hyperuricemia 2. Hypercalcemia 3. Hyperphosphatemia 4. Hyper gamma globulinemia 6. In the management of a case of fracture mandible, importance must be given most to 6. Getting the preocclusion closure 6. Radiological confirmation after reduction of fracture 6. Open reduction to visualize proper alignment 6. External skin approximation to get good cosmetic result 6. Potts spine most commonly occurs in which of the following locations 6. Paradiscal	Ans. 1

	1
operations are done except	
1. Salters osteotomy	Ans. 4
2. Colanna's osteotomy	
3. Chiari's osteotomy	
4. Open reduction and arthrodesis	
168. All the following are true about Osteogenesis imperfecta except	
1. Deafness	
2. Increased fragile fractures	Ans. 4
3. Decreased healing	
4. Ligament laxity	
169. Type II collagen is seen in all the following except	
1. Bone	
2. Cartilage	Ans. 2
3. Tendon	
4. Loose areolar tissue	
170. All the following are true are true about Paclitaxel except	
1. It acts on the mitotic phase	
2. Improves microtubule formation	Ans. 3
3. Oral Bioavailability is very high	
4. Extensively metabolized by liver	
171. All the following are causes of pleural effusion except	
1. Thyroid tumors 2. Bronchial carcinoma	Anc. 1
	Ans. 1
3. Carcinoma breast	
4. Lymphoma	
172. All the following are causes of hemorrhagic pleural effusion except	
1. Pulmonary embolism	A
2. Rheumatoid arthritis	Ans. 2
3. Pancreatitis	
4. TB	
173. All the following are true regarding Appendix except	
1. Recurrent appendicular artery is a branch of Right colic artery	Ang 1
2. It is an end artery	Ans. 1
3. The appendix on histology shows abundant lymphoid tissue 4. It contains Kulchitzky cells in the mucosa which may give rise to Carcinoid tumor	
, , ,	
174. All the following are true about middle colic artery except	
 It is an end artery It is a branch of superior mesenteric artery 	Ans. 2
3. It supplies the jejunum	Alis. Z
4. It anastomoses with the superior rectal artery	
·	
175. All the following are true about inheritance pattern except 1. Autosomal recessive inheritance is associated with severe disease	
2. X linked recessive disease is more common in males	Ans. 3
3. In Autosomal recessive disease 50% children are affected	Alis. 3
4. In Autosomal dominant male and female have equal incidence	
176. In scurvy all the following radiological signs are seen except	
1. Pelican spur	
2. Soap bubble appearance	Ans. 2
3. Zone of demarcation near epiphysis	A113. 2
4. Frenkel's line is present	
177. On x ray examination of a solitary pulmonary nodule which of the following favors	
a benign nature	
1. Eccentric calcification	
2. Bulls eye calcification	Ans. 2
3. Lesion is associated with atelectasis	
4. Associated with pleural effusion	
178. In a patient with carcinoma cervix , radiotherapy is to be given . At a point 2.5	
cms from source the radiation exposure is 1000 rads. What would be the radiation	
exposure at a point 5	
cms from the source	
1. 250 rads	Ans. 1
2. 500 rads	
3. 750 rads	

4. 1000 rads	1 1
179. If the mother is having blood group A, and the father blood group AB. Which of	
the	
following blood group would the offspring be unlikely to have	
1. 0	Ans. 1
2. AB	
3. A	
4. B	
180. All the following are true about Ischemic heart disease in India as compared to	
other more developed countries	
1. It occurs a decade earlier in India as compared to the developed countries	Ans. 4
2. Males are more commonly affected	/ (13. 1
3. It is often associated with insulin resistance	
4. India has a lower prevalence of CAD as compared to the developed countries	
181. In a patient with infective endocarditis vegetations of mitral valve would embolise	
to all the organs except	
1. Small intestine	Ans. 3
2. Spleen	
3. Lung	
4. Brain	
182. All the following are true about histopathological findings in a case of muscular dystrophy except	
dystrophy except 1. Non uniform muscle fiber size	
2. Centralization of skeletal muscle nuclei	Ans. 2
3. Infiltration of fatty tissue in between muscle fibers	
4. Hypertrophy of some fibers	
183. All the following are true about claudication except	
1. It appears as a cramp like pain	
2. It can occur on sitting for a long time in a cramped up position	Ans.
3. If it occurs in upper limb it is known as writers spasm	
4. It is relieved on taking rest	
184. All the following are true about Psoriasis except	
1. Scalp is commonly involved	
2. Nails are involved	Ans. 4
3. Can cause arthritis	
4. It commonly occurs in flexural areas	
185. In a skin graft transfer the word 'take ' of graft refers to	
1. Healing of graft	
2. Vascularization of graft	Ans. 2
3. Dense attachment of graft to surrounding tissue	
4. Epithelial ingrowth in the margins	
186. Koebners phenomenon is seen in	
1. Erythema marginatum	
2. Pemphigus	Ans. 3
3. Lichen planus	
4. Pityriasis Rosea	
187. All are type II hypersensitivity reactions except	
1. Rheamatoid arthritis	Anc. 3
2. Goodpastuers disease 3. Contact dermatitis	Ans. 3
4. Blood transfusion reactions	
188. Increase serum alpha fetoprotein is seen in all the following except 1. Open spina bifida	
2. Esophageal atresia	Ans. 3
3. Post maturity	, 113. 3
4. Bronchial aplasia	
189. A patient was found to have carcinoma cervix stage Ib. The treatment of choice	
for her condition is	
1. Surgery alone	<u>.</u> .
2. Surgery and radiotherapy	Ans. 1
3. Radiotherapy	
4. Chemotherapy	
190. Which of the following is true about gonococci	

It causes vulvovaginitis in young girls Causes interstitial Pneumonia in new born	Ans. 1
 Causes non specific urethritis 191. In a patient 28 years old presenting with infertility and recurrent history of PID with lower pelvic pain must be investigated for which of the following infections Gonococci HIV TB Chlamydia 	Ans.
192. A patient with infertility is treated with Clomiphene .Which of the following methods would be best for her follow up 1. Cervical mucous viscosity 2. Basal body temperature 3. Ultrasound to monitor follicle growth size 4. Hormonal assay	Ans. 3
193. All the following are true about plasmids except1. It contains extrachromosomal DNA2. It is separate from the host DNA3. It is present only in the gram positive organisms4. It is responsible for transfer of bacterial resistance	Ans. 3
194. All the following are true about causes of Hyperkalemia except 1. Renal failure 2. Metabolic acidosis 3. Hyperaldosteronism 4. Type IV renal tubular acidosis	Ans. 3
195. Exclusive breast feeding should be done for a minimum period of at least1. 3 months2. 6 months3. 1 year4. 2 years	Ans. 1
196. Which the following are true about findings of Polyarteritis nodosa 1. There is tear in the lamina dura 2. Aneurysm formation in the blood vessel 3. Nodules are formed which are clinically palpable 4. All of the above	Ans. 4
197. Splitting of second heart sound is seen in all the following except (*****) 1. Pulmonary embolism 2. Pulmonary hypertension 3. ASD 4. RBBB	Ans. 1
198. The amniotic fliud is chiefly produced by 1. Placenta 2. Fetal kidney 3. Chorion frondosum 4. Fetal skin	Ans. 2
199. A 6 year old child complains of difficulty in swallowing and on examination there is a sublingual swelling, which is suspected to be Lingual thyroid. The 1 st step in the management of this child would be 1. Tracheostomy and airway maintenance 2. Thyroid scan 3. Intubation 4. Explain to child that he may require immediate surgery	Ans. 2
200. In a asthmatic patient who is pregnant, to do an MTP procedure which of the following agents is most preferable 1. Prostaglandins 2. Ethacrydin lactate	Ans. 2
3. Isotonic saline4. Oxytocin	

2. Bronchogenic carcinoma3. Hepatocellular carcinoma4. COPD	Ans. 2
 203. The least invasive procedure to diagnose active H.pylori infection after giving treatment is 1. Urease study of gastric biopsy specimen 2. Urea breath test with C14 3. Urea breath test with C13 4. Serology 	Ans. 2
 204. In perinatal mortality rate all the following are true except 1. Numerator contains deaths occurring within 1st 7 days 2. Late still births are also included in numerator 3. Denominator contains Total live births 4. Denominator contains total births 	Ans. 4
205. All the following are true about uric acid excretion except 1. It is filtered at the glomerulous 2. It is completely reabsorbed in PCT 3. It is resecreted in the loop of henle 4. Effectively 50 % of the filtered uric acid is excreted	Ans.
206. In Kesri dal poisoning due to lathyrus Sativus. The active principal is 1. Pyrrazolidine 2. BOAA 3. Argemone oil 4. Pilocarpine	Ans. 2
 207. In a patient with history of blood loss, brought to casualty must be treated initially with 1. Blood transfusion 2. Plasma expanders 3. Crystalloids 4. Dopamine 	Ans. 3
208. In a brow presentation the plane of engagement is1. Submentobregmatic2. Submentovertical3. Mentovertical4. Mentobregmatic	Ans. 3
209. Lieomyoma uterus is least susceptible to undergo which of the following changes1. Malignancy2. Calcifivation3. Red degeneration4. Hyalinosis	Ans. 1
 210. A pregnant lady develops eclampsia and an attack of seizures. The immediate management is 1. IV Phenytoin 2. Diazepam 3. Airway patency 4. IV Magnesuim sulphate 	Ans. 3
211. In a patient with ovarian carcinoma with involvement of both ovaries and with omental metastasis. This is considered as stage 1. Ic 2. II 3. III 4. IV	Ans. 3
212. In a pregnant lady the L/S ratio is done to assesss maturity of 1. Fetal kidneys 2. Fetal lungs 3. Fetal heart 4. Fetal Brain	Ans. 2
213. The mechanism of Ethambutol resistance is1. Rop B2. Etm b3. Etm a4. rag?	Ans. 2

214. Type I diabetus mellitus is associated with all the following except	
1. Insulitis	
2. Reduction in B cell mass	Ans. 3
3. B cell degranulation4. Amyloid change in B cells	
215. A patient with tall stature, gyneacomastia, hypogonadism. On chromosomal	
analysis was found to have XXY. The diagnosis is	
1. Klinefilters	
2. Edwards	Ans. 1
3. Turners	
4. CAH	
216. Amyl nitrate inhalation is useful in which of the following poisoning	
1. Mercury	
2. Hydrocyanic acid	Ans. 2
3. Phosphorous	
4. Organophosphates	
217. In contaminated liquor poisoning all the following can occur except	
1. Metabolic alkalosis	Ana 1
2. Blindness3. Treatment is with ethanol	Ans. 1
4. Toxicity is due to Methanol	
218. Foamy liver is seen in	
1. Arsenic poisoning	
2. Putrefaction	Ans. 2
3. Mummification	
4. Aconite poisoning	
219. Right and Wrong test is used in	
1. Insanity	
2. Alcoholism	Ans. 2
3. Identification of a person	
4. Schizophrenia	
220. A patient brought dead had smell of bitter almonds coming from him. The poison	
implicated is 1. Methanol	
2. Organophosphate	Ans. 3
3. Hydrocyanic acid	
4. Arsenic	
221. In a firearm injury blackening seen around the entry wound is due to	
1. Flame	
2. Smoke	Ans. 2
3. Unburnt powder	
4. Hot gasses	
222. Gun powder contains all the following except	
1. Potassium nitrate	
2. Lead peroxide	Ans. 2
3. Charcoal	
4. Phosphorous	
223. Unconjugated hyperbilurubinemia is seen in all the following except	
 Criggler najjar syndrome DubinJohnson syndrome 	Ans. 2
3. Breast milk jaundice	A1131 Z
4. Gilberts syndrome	
224. The histological finding in acute rheumatic fever which would best aid in diagnosis	
is	
Increased vascularity of myocardial valves	Ans 2
2. Fibronous perichondritis	Ans. 3
3. Ahscoff's bodies	
4. Vegetations over mitral valve	
225. A patient semiconscious with altered sensorium with visual hallucination and	
fragmented delusions is suffering from which of the following	
1. Delerium	Ans. 1
2. Delusion	
3. Schizophrenia	
	1

4. Mania	
226. A person complains of creeping sensation all over his body. He is know to be	
addicted to a certain substance ,which most probably is	
L. Hashish 2. Alcoholism	Ans. 3
3. Cocaine	
4. Amphetamine	
227. Most specific tumor marker for prostate is	
1. Acid phosphatase	
2. Alkaline phospohatase	Ans. 3
3. Prostate specific antigen	
4. HCG	
228. In a smoker a tumor with central cavitation is found. This is most likely to be	
1. Squamous cell carcinoma	
2. Small cell carcinoma	Ans. 1
3. Alveolar carcinoma	
4. Adenocarcinoma	
229. Which of the following is true about pleomorphic tumor	
 The pleomorphic tumors over period of time give rise to warthins adenoma They are associated with nerve commonly 	Ans. 4
3. Treatment is enucleation	A115. 4
4. 80 % of benign tumors are of pleomorphic origin	
230. Epileptic seizures associated with high fever can be differentiated from simple	
febrile	
seizures by which of the following	
1. Family history	Ans.
2. Focal lesion	
3. Associated with high rise of temperature	
4. Focal seizures	
231. 100 ml of breast milk contains	
1. 70 kcals	A 1
2. 150 kcals 3. 75kcal	Ans. 1
4. 200kcals	
232. All the following can be used in diagnosis as tumor markers except	
1. Beta HCG	
2. Alph fetoprotein	Ans. 1
3. Beta 2 microglobulin	
4. CEA	
233. Most common cause of ocular morbidity in our country as found by the 86-89	
national	
survey for blindness was	
1. Refractive error	Ans. 2
2. Cataract	
3. Trauma	
4. Vitamin A deficiency	
234. In a patient found to have sputum -ve but X-ray +ve tuberculous lesions must be treated by which regime	
1. E+R for 1 year	
2. 3EHZ + 4HZ	Ans. 4
3. 3 RHZ + 2RH	
4. 2RHZ + 4 HZ	
235. A female with Tuberculous infection on treatment with Rifampicin and INH has a	
nistory of deep vein thrombosis and was on started on warfarin. However warfarin was	
not found to be effective and she developed another episode of venous thrombosis.	
She should now be managed with	Ans. 3
1. Withdrawal of Warfarin and starting long term heparin therapy	עווסי א
2. Withdrawal of Rifampicin and substitution by Ethambutol	
3. Low molecular weight heparin therapy	
4. Withdrawal of warfarin and substitution by acuomeral	
236. Which of the following requires emergency operation in setting without tertiary	
care facilities	

	l
1 2 2 2 2 2 2 2 2 2 2 2 2 2 2 2 2 2 2 2	Ans. 1
2. Subdural hemorrhage	
3. Subarachnoid hemorrhage	
4. Intacerebral hemorrhage	
237. All the following are true about Wilson's disease except	
1. Increase liver copper	Ana 2
2. Increase serum ceruloplasmin level	Ans. 2
3. Chronic active hepatitis	
4. Hemolysis	
238. Nephrocalcinosis can be diagnosed in x-ray as caused by all the following except	
1. Hereditary hyperoxaluria	Ana 2
	Ans. 2
3. Medullary sponge kidney	
4. Hyperparathyroidism	
239. On x-ray all the following renal calculi can be seen except	
1. Calcium oxalate	
	Ans. 3
3. Uric acid	
4. Cystine stones	
240. All the following are seen in nephrotic syndrome except	
1. Albuminuria	 Ama
2. Hypoalbuminemia 3. Edema	Ans. 4
5. <u>-</u> 454	
4. Hypocomplementenemia	
241. Which of the following are true about nephritic syndrome	
1. Hematuria	Ans. 4
3. 3 RHZ + 2RH	
4. 2RHZ + 4 HZ	
242. Gall stone causes intestinal obstruction when it gets impacted in which part of the	
intestine commonly 1. Proximal Ileum	
2. Distal ileum	Ans. 2
3. Doudenum	
4. Jejunum	
243. Which of the following anticancer drugs cause dihydrofolate reductase inhibition	
1. Cyclophosphamide	
2. Methotrexate	Ans. 2
3. 5FU	A113. Z
4. Bleomycin	
244. A female presents with primary amenorrhea and absent vagina. The investigation	
to be done is	
1 LH/FSH assay	
2. Chromosomal analysis	Ans. 2
3. Urinalysis	
4. Laproscopy	
245. Boot shaped heart with oligemia is seen in	
1. TGA	
	Ans. 2
3. ASD	
4. PDA	
246. The organ which contains appendices epiploicae is which of the following	
1. Small intestine	
	Ans. 4
3. Appendix	
4. Colon	
247. Female with prior history of ectopic pregnancy. The contraceptive of choice now	
would be which of the following	
1 Barrier method	
2. OC pills	Ans. 2
3. Diaphragm	
4. IUD	
248. Postprandial Hypoglycemia is reduced by all the following except	
1. Small particle size	

2. Uncooked starch	Ans. 1
3. Presence of enzyme inhibitors in food4. Excess amounts of proteins and fats along with carbohydrates	
249. Leukemoid reaction can be differentiated from CML by all the following except	
 Normal alkaline phosphatase Absent Philadelphia chromosome 	Ans. 3
3. Splenomegaly	
4. Decreased vitamin B12 levels	
250. Best prognosis is seen in which AML 1. M6	
2. M1	Ans. 4
3. M7	
4. M3	
251. Which of the following tumors is common in extramedullary intradural location	
1. Ependymoma 2. Metastasis	Ans. 4
3. Astrocyotma	/113. 1
4. Neurofibroma	
252. Most common tumor of retroperitoneal region is	
1. Neurofibroma 2. Liposarcoma	Ans. 2
3. Liposarcoma	M113. Z
4. Rabdomyosarcoma	
253. The treatment of choice for chronic partial and tonic clonic seizures is	
1. Trimethadione	
2. Phenytoin3. Diazepam	Ans. 2
4. Ethosuxemide	
254. Best prognosis in new born seizures is due to which of the following causes	
1. Hypoglycemia	
2. Hypocalcemia	Ans. 2
3. Hyponatremia4. Hypomagnesemia	
255. A patient with hyperparathyroidism with pheochromocytoma develops a thyroid	
swelling. This is most likely due to which of the following .	
1. Follicular adenoma	Ans. 3
2. Papillary carcinoma	Alis. 5
Medullary carcinoma Follicular carcinoma	
256. An adult male with history of regurgitation of food taken 3-4 days back, and	
halitosis, also complains of dysphagia to solid food. The Diagnosis is	
1. Plummer Vinson syndrome	Ans. 4
2. Esophageal web	7113. 1
Achalasia cardia Zenkers diverticulum	
257. Bromocriptine is used in all the following except	
1. Acromegaly	
2. Parkinsonism	Ans. 3
3. Endogenous depression	
4. Infertility 258. Which of the following enzymes acts in dephosphorylated state	
1. Lipase	
2. Glycogen synthase	Ans.
3. Fructose 1,6 diphosphatase	
4. Phoshorylase	
259. The bonds required for structure of alpha helix is 1. Hydrogen bonds backed on peptide chain	
2. Hydrophobic interactions	Ans.
3. Hydrophilic interactions	-
4. Peptide bonds	
260. Enzyme 'hormone sensitive lipase'is inhibited by	
Epinephrine Cortisol	Ans. 4
21 331 (1331	, tilot i

la car	1
3. Glucogan	
4. Insulin	
261. All the following are true about polycythemia rubra vera except	
1. Erythrocytosis	
2. Splenomegaly	Ans. 4
3. Normal oxygen saturation	
4. Normal B12 levels	
262. Abductor of vocal cord is	
1. Posterior cricoarytenoid	
2. Lateral aretenoids	Ans. 4
3. Cricothyroid	
4. Thyroaretenoid	
263. All the following are associated with actin filament except	
1. Actin 2. Troponin	Ans. 1
3. Tropomyosin	Alis. 1
4. Tapaicin	
264. All the following are true regarding Immunodeficiency states except	
1. Kaposi'sarcoma is a tumour of vascular origin	
2. Increased risk of gut lymphomas	Ans. 3
3. Good prognosis on treatment	, 1131 3
4.	
265. All the following are true about Hyperkinetic attention deficit disorder except	
1. Decreased attention span	
2. Associated with seizures	Ans. 2
3. Soft neurological signs	
4. Treated with amphetamines	
266. In a child 2 years old with rickets has all the characteristic features except	
1. Increased alkaline phosphatase	
2. Decreased phosphate levels	Ans.
3. Normal calcium levels	
4. Craniotabes	
267. Black cylinder with white shoulders is used in aneasthesia for which of the	
following	
1. Nitrous oxide	Ans. 2
2. Oxygen	Alisi Z
3. Helium	
4. Carbon dioxide	
268. Osmoreceptors are present in	
1. Anterior hypothalamus	
2. Atria	Ans. 1
3. Kidney	
4. Ventricles	
269. In a chi square test for a given p value. The p value signifies that at a given p	
value	
1. Null hypothesis is rejected when it is true	Ans. 4
2. Null hypothesis is accepted when it is true	
3. Null hypothesis is accepted when it is false4. Null hypothesis is rejected when it is false	
, , ,	
270. True regarding location of MHC is, it is present on 1. Chromosome 16	
2. Chromosome 6 Long arm	Ans. 3
3. Chromosome 6 short arm	VIII3. 7
4. Chromosome 11 long arm	
271. Which of the following inhibits biotransformation of drug metabolism except	
1. Cimetidine	
2. Ketoconazole	Ans. 3
3. Phenytoin	[
4. Erythromycin	
1 · · · · · · · · · · · · · · · ·	-
272. Neurotransmitter involved in nigrostriatal pathway is	
272. Neurotransmitter involved in nigrostriatal pathway is 1. Serotonin	Ans. 2
272. Neurotransmitter involved in nigrostriatal pathway is	Ans. 2

4. Adrenergic	1
273. True about Cushing's syndrome is	
1. Adrenomedullary hyperplasia in association with the MEN syndrome is a common	
cause	
2. Bronchial carcinoid causes cushings syndrome	Ans.
3. It is diagnosed by hypokalemia in association with Increased adrenal secretion	
4. It is often fatal due its coronary and Cerebrovascular accidents	
274. Which of the following is most important carbon dioxide transport means in blood	
1. It is mostly transported as carboxy hemoglobin	
2. As dissolved Co2	Ans. 3
3. Due to the action of carbonic anhydrase	
4. Due to Co2 molecule attached to Hemoglobin	
275. In a newborn being exclusive ly fed with goats milk will develop which of the	
following as compared to being fed with breast milk	
1. Scurvy	A 4
2. Rickets	Ans. 4
3. Microcytic anemia	
4. Megaloblastic anemia	
276. The precursor of phoshophotidyl choline is	
1. Phosphotidyl ethanolamine	
2. Acetyl choline	Ans.
3. G6 PD	
4. Glycerol 3 phosphate	
277. All the muscles are inserted in the greater trochanter except	
1. Pyriformis	
2. Pectineus	Ans. 2
3. Gluteus medius	
4. Glutues minimus	
278. The most common organism to cause osteomyelitis in sickle cell anemia is	
1. Staphylococci	
2. Salmonella	Ans. 1
3. Pseudomonas	
4. Proteus	
279. On examination of a patient there was a double peaked pulse in his peripheral	
artery .All	
the following are causes except	
1. Aortic Regurgitation	Ans. 4
2. HOCM	
3. AS with AR	
4. Mitral regurgitation	
280. All the following are field defects seen in glaucoma except	
1. Complete baring of blind spot	
2. Isolated scotoma may occur	Ans. 4
3. The field changes are usually restricted to 15-30 degrees on field chart	
4. Temporal field is first to be affected	
281. The prostaglandins were first demonstrated in	
1. Blood	A 2
2. Sputum	Ans. 3
3. Semen	
4. CSF	
282. All the following tumours are seen in posterior mediastinum except	
1. Neurofibroma	Ang 2
2. Thymoma	Ans. 2
3. Lipoma4. Lymphoma	
• •	
283. Increased blood pressure mediates reflex bradycardia through impulses in all the	
following nerves except	
1. Accessory cervical	Ans. 1
2. Nerve of Herrings	
3. Glossopharyngeal4. Vagus	
284. Rectal polyp most commonly presents as	-
1. Obstruction	
T. Obstruction	

2. Bleeding3. Infection4. Changes into malignancy	Ans. 2
285. All are true regarding pneumonia caused by Mycoplasma except1. It is diagnosed by presence of cold agglutinin antibodies2. Erythromicin is used for treatment3. It is a highly contagious infection4. It is difficult to culture	Ans. 1
286. The lifespan of a red blood cell is 1. 60 days 2. 80 days 3. 120 days 4. 100 days	Ans. 3
287. Which of the following commonly gives rise to migratory Thrombophlebitis1. Carcinoma lung2. Hepatocellular carcinoma3. Carcinoma pancreas4. Thyroid carcinoma	Ans. 3
288. The most common primary cause of intraocular tumor in children1. Retinoblastoma2. Rhabdomyosarcoma3. Neuroblastoma4. Melanoma	Ans. 2
289. Which of the following is most important side effect of Cisplatinum1. Neurotoxicity2. Cardiotoxicity3. GIT adverse effects4. Nephrotoxicity	Ans. 4
290. The treatment of choice for pseudomembranous colitis is1. Ampicillin2. Vancomycin3. Bacitracin4. Amikacin	Ans. 2
 291. The most common cause of budd-chiari syndrome is 1. Hepatic vein valve 2. PNH 3. IVC web 4. Oral contraceptives 	Ans. 2
292. All the following are seen in upper motor nerve palsy except1. Fasciculation's2. Increased reflexes3. Hypertonic movements4. Clonus	Ans. 1
293. Which of the following inducing agents increase intracranial pressure1. Halothane2. Thiopentone3. Ketamine4. Fentanyl	Ans. 3
294. Least common change to occur in a leiomyoma is1. Red degeneration2. Malignancy3. Calcification4. Infarction	Ans. 2
295. Mucosal immunity is due to 1. IgG 2. IgA 3. IgM 4. IgE	Ans. 2
www.aippg.com Your PG entrance Made easy.Contact us/contribute by email - contribute@aippg.com You can use this form to contact us (click here: new window)	
Tou can use this form to contact us (click nere: new window)	

SGPGI March 2002 paper with answers: PG Questions

AIPPG

Manipal Pre PG MAHE recollected question paper 2002 AIPPG.com MED-PG ENTRANCE MADE EASY ©

To discuss Difficult questions GO to our "QUESTION FORUM"

- 1. Hypertrophic pulmonary osteoarthropathy is seen more commonly with which of the following lung carcinoma's
 - a. Squamous cell carcinoma
 - b. Adenocarcinoma
 - c. Epidermoid carcinoma
 - d. Oat cell carcinoma
- 2. By knowing the half life of a drug it would help in knowing the
 - a. Median lethal dose
 - b. Median effective dose
 - c. Potency of drug
 - d. Frequency of dosing
- 3. Which of the following types of human papiloma viruses is implicated in causation of carcinoma cervix
 - a. 6
 - b. 11
 - c. 16
 - d. 42
- 4. The best way to visualize the corneoscleral angle is
 - a. Slit lamp microscopy
 - b. Gonioscopy
 - c. Opthalmoscope
 - d. Keratometer
- 5. Mebendazole is used for treatment of all of the following except
 - a. Intestinal ameobiasis
 - b. Trichuriasis
 - c. Ankylostoma
 - d. Round worm
- 6. Which of the following causes visceral larva migrane
 - a. Toxocara catis
 - b. Ankylostoma doudenale
 - c. Loa Loa
 - d. Trichuris trichura
- 7. Which of the following is content of littre's hernia
 - a. Sigmoid colon
 - b. Urinary bladder
 - c. Meckel's diverticulum
 - d. Ileus
- 8. Amino Acid Score (AAS) refers to
 - a. The ratio of number of essential amino acids present in the given diet to reference protein
 - b. The ratio of number of limiting amino acids present in given diet to the reference protein
 - c. The number of limiting amino acids present in the given diet
 - d. The number of essential amino acids present in the given diet
- 9. Most common tumor of the appendix is
 - a. Adenocarcinoma
 - b. Carcinoid
 - c. Squamous cell carcinoma
 - d. Metastasis
- 10. Formation of ammonium ions to remove the excess acid in urine is produced by which of the following enzymes
 - a. Glutaminase
 - b. Glutamate pyruvate transaminase
 - c. Glutamate dehydrogenase
 - d. Carboxylase
- 11. The normal PR interval is in seconds
 - a. 0.05-0.08
 - b. 0.12-0.16
 - c. 0.8-1.6
 - d. 1.2-2.3
- 12. The normal sperm count is
 - a. 4-5 million/mm3
 - b. 60-120 million/ml

- c. 60-120 lakhs/ml
- d. 40-50 lakhs/mm3
- 13. To balance pressure natriuresis, the renal sodium excretion is
 - a. Increased with increased arterial pressure
 - b. Decreased with increased pressure
 - c. Decreased with decreased pressure
 - d. Increased with decreased pressure
- 14. The limiting amino acid in wheat is
 - a. Lysine
 - b. Threonine
 - c. Tryptophan
 - d. Cysteine
- 15. Chronic retropharyngeal abcess is formed due to
 - a. Acute cervical lymphadenitis
 - b. Caries spine
 - c. Tonsillitis
 - d. Trauma
- 16. Post cricoid malignancy is commonly in
 - a. Alcoholics
 - b. Smokers
 - c. Plummer vinsons syndrome
 - d. Reflux esophagitis
- 17. The Henderson Hassalbach equation is used for measuring
 - a. The sodium potassium balance
 - b. The acid base balance
 - c. The kinetics of enzymatic reaction
 - d. Anion gap
- 18. All of the following are anabolic except
 - a. Growth hormone
 - b. Cortisol
 - c. Insulin
 - d. IGF-1
- 19. In right homonymous hemianopia the lesion is in
 - a. The right optic nerve
 - b. Optic chiasma
 - c. The left Optic tract
 - d. The Optic radiations in the left cortex
- 20. Osteochondritis of the lunate bone is known as
 - a. Friebergs
 - b. Keinbocks
 - c. Perthes
 - d. Kohlers
- 21. The incubation period of mumps is
 - a. 7 days
 - b. 10 days
 - c. 18 days
 - d. 25 days
- 22. To differentiate between osmotic and secretory diarrhea it is best to measure
 - a. The stool osmolol gap
 - b. The stool and plasma osmolality
 - c. The stool anion gap
 - d. The water content of the stools
- 23. Cobble stone appearance is seen in
 - a. Epidemic keratoconjunctivitisb. Vernal conjunctivitis

 - c. Trachoma
 - d. Herpes Infection
- 24. The difference between use of a selective alpha1 blocker to using a non selective alpha blocker is
 - a. Less reflux tachycardia
 - b. Decreased postural hypotension
 - c. More vasodilation
 - d. Vasoconstriction
- 25. All of the following are actions of epinephrine on beta receptors except
 - Tachycardia
 - b. Ventricular arrythmia's

- c. A-V block
- d. Increased cardiac output
- 26. Symes amputation is of which of the following types
 - a. Provisional non end bearing
 - b. Provisional end bearing
 - c. Definitive non end bearing
 - d. Definitive end bearing
- 27. All of the following are true about amiodarone
 - a. It acts on fast sodium channels
 - b. Increase action potential
 - c. It decreases conduction in HIS purkinje fibres
 - d. It increases refractory period in A-V node
- 28. The cell of origin in giant cell tumor is
 - a. Osteoblast
 - b. Osteoclast
 - c. Undifferintiated cells
 - d. Giant cells
- 29. In vaginal prolapse the cause for decubitus ulcer is
 - a. Friction

 - d. It increases refractory period in A-V node
- 28. The cell of origin in giant cell tumor is
 - a. Osteoblast
 - b. Osteoclast
 - c. Undifferintiated cells
 - d. Giant cells
- 29. In vaginal prolapse the cause for decubitus ulcer is
 - a. Friction
 - b. Congestion
 - c. Infection
 - d. Mechanical
- 30. DIC is seen in all of the following except
 - a. Intra uterine death
 - b. Extraamniotic instillation of ethacrydine lactate
 - c. Blood loss
 - d. Amniotic fluid embolism
- 31. All of the following are conservative management used in ectopic pregnancy except
 - a. Salpingostomy
 - b. Salpingotomy
 - c. Salpingectomy
 - d. Methotrexate
- 32. Hyperemisis Gravidarium in 1st trimester is seen with increased frequency in all of the following except
 - a. H.Mole
 - b. Twins
 - c. Preeclampsia
 - d. Primigravida
- 33. Volume of synovial fluid in knee joint is
 - a. 0.5-4 ml
 - b. 4-8 ml
 - c. 10-20 ml
 - d. 8-12 ml
- 34. The increased production of vitamin D induced transport protein increases absorption of
 - a. Iron
 - b. Magnesium
 - c. Calcium
 - d. Zinc
- 35. The blocking antibodies in pernicious anemia are
 - a. Directed against parietal cells
 - b. Prevents binding of IF and B12
 - c. Prevents absorption of IF and B12 complex
 - d. Are directed against enterocytes in ileum
- 36. Most common site of urethral rupture is
 - a. Prostatic
 - b. Penile

- c. Bulbar
- d. Membranous
- 37. WHO day is celebrated all over the day on
 - a. April 10
 - b. April 7th
 - c. May 31st
 - d. Dec 1st
- 38. Small Pox was declared globally eradicated on
 - a. 7th May 1977
 - b. 1975
 - c. 8th May 1980
 - d. 14th April 1977
- 39. The membranous separating the region between the feotal skull bones is called as
 - a. Fontanels
 - b. Wormian Bones
 - c. Sutures
 - d. Ostia
- 40. Bisphosphonates act by
 - a. Preventing calcium absorption in GIT
 - b. Inhibiting osteoclast mediated bone resorption
 - c. Preventing Ca excretion
- 41. Altering blood pH and preventing Ca resorption
 - a. Odd's ratio measures the strength of association and
 - b. The ratio of incidence of disease in exposed to nonexposed
 - c. The risk factors and outcome
 - d. The ratio between exposed to the incidence of disease in the total population
- 42. The structures marking the seperation of the duodenum and the jejunum is
 - a. The superior mesenteric vein
 - b. The bile duct
 - c. The ligament of trietz
 - d. The caudate lobe of liver
- 43. In an immunosupressed individual suffering from viral, opportunistic fungal and parasitic infections is suffering mainly from a defect in
 - a. B cells
 - b. T cells
 - c. Complement
 - d. Neutrophils
- 44. For contraception (post contraception) all of the following are used except
 - a. Mifepristone
 - b. Oral contraceptives
 - c. Levonorgestrol
 - d. Prostaglandins
- 45. All of the following are used in treatment of endometriosis except
 - a. Danazol
 - b. Gonadotropin releasing hormone
 - c. OCP's
 - d. Gonadotropin releasing hormone agonist
- 46. During a surgery ligation of which of the following small veins in the abdomen can lead to death of the patient
 - a. IVC
 - b. Superior mesenteric vein
 - c. Coronary vein
 - d. Splenic vein
- 47. All of the following are associated with maculopapular rash except
 - a. Typhoid
 - b. Dengue
 - c. Chicken pox
 - d. Measles
- 48. Punctate basophilia is seen in
 - a. Erythrocytes
 - b. Nuetrophils
 - c. Lymphocytes
 - d. Eosinophils

- 49. The fibrous layer is missing in
 - a. Pars tensa
 - b. Pars flaccida
 - c. Umbo
 - d. Anullus of tympanic membrane
- 50. Myotonic dystrophy inheritance is by
 - a. Autosomal Dominant
 - b. X-linked recessive
 - c. Autosomal recessive
 - d. Multifactorial
- 51. X-linked dominant inheritance pattern is seen in
 - a. Polycystic Kidney disease
 - b. Vitamin D resistant rickets
 - c. Cystic fibrosis
 - d. Von willibrands disease
- 52. Von Willibrands disease is transmitted as
 - a. Autosomal recessive
 - b. Autosomal Dominant
 - c. X-linked recessive
 - d. Y-linked recessive
- 53. Internal hordeolum is
 - a. Chronic granulomatous infection of Meibomian glands
 - b. Acute supperative infection of Miebomian glands
 - c. Acute infection of glands of Zei's
 - d. Lacrimal gland infection
- 54. The protein content in breast milk is
 - a. 0.8 gm/100 ml
 - b. 0.9 gm/10 ml
 - c. 1 gm/10ml
 - d. 2 gms/100 ml
- 55. Dysphagia lusoria is due to
 - a. Abnormal origin of left subclavian artery
 - b. Abnormal origin of right subclavian artery
 - c. Compression by aortic arch
 - d. Obstruction due to foreign body
- 56. Sensitivity is written in the formula as
 - a. TP/FP+FN
 - b. TP/FN+TN
 - TP/TN+TP c.
 - d. TP/TN+FP
- 57. Annual parasite incidence measures
 - a. Number of confirmed cases due to malaria in 1 yr *1000 / Population under surveillance
 - b. Number of cases of malaria due to falciparam in 1 yr * 1000 / Total population
 - c. Number of slides examined *1000 / Total population
 - d. Number of faciparum malria cases in 2-10 yr old children*1000 / Total population
- 58. As per WHO TB is said to be under control when
 - a. <1% population is tuberculin positive
 - b. <1% population is sputum positive
 - c. <1% infection in children less then 14 years
 - d. <5% TB cases
- 59. Tullio Phenomenon refers to
 - a. Increased sensitivity to hearing
 - b. Better hearing in noisy surrounding

 - c. Impedence matchingd. Vertigo on hearing high freq sounds
- 60. Thornwalds disease is infection of
 - a. Pharyngeal bursa
 - b. Space of gillete
 - c. Crypta magna
 - d. Subhyoid infection
- 61. All of the following are true regarding ulcerative colitis except
 - a. Decreased goblet cells
 - b. Crypt abcess
 - c. Destruction of crypts
 - d. Transmural infarction

- 62. Avoiding reflex is due to
 - a. Right frontal lobe disease
 - b. Dominant parietal lobe disease
 - c. Non dominant parietal lobe disease
 - d. Left Frontal lobe disease
- 63. All of the following are true regarding cerebellar lesion except
 - a. Hypotonia
 - b. Adiodokinesia
 - c. Resting tremors
 - d. Ataxia
- 64. Normal oxygen tension with decreased oxygen carrying capacity is seen in
 - a. Histotoxic hypoxia
 - b. Anemic hypoxia
 - c. Stagnant hypoxia
 - d. Hypoxic hypoxia
- 65. Loss of speech with inability to read, understand in a patient is referred to as
 - a. Dyslexia
 - b. Aphasia
 - c. Disconnection syndrome
 - d. Apraxia
- 66. Abelson oncogene is associated with which of the following leukemias
 - a. Acute myeloid leukemia
 - b. Acute leukemic leukemia

 - c. Chronic myeloid leukemiad. Chronic leukemic leukemia
- 67. In CML the translocation occurring is
 - a. Abl of chromosome 9 to bcr of chromosome 21
 - b. Abl of chromosome 9 to bcr of chromosome 22
 - c. Bcr of chromosome 9 to abl of chromosome 21
 - d. Bcr of chromosome 9 to abl of chromosome 22
- 68. M4 in the classification of AML denotes which of the following stages
 - a. Promyelocytic
 - b. Monocytic
 - c. Myelomonocytic
 - d. Megakaryocytic
- 69. The M4 stage in AML is associated with the presence of
 - a. Megaloblasts
 - b. Myeloblasts
 - c. Both myeloblasts and megaloblastsd. Promylocytes
- 70. KANAVEL'S sign is seen in
 - a. Acute tenosynovitis
 - b. Pancreatitis
 - c. Appendicitis
 - d. Ectopic pregnancy
- 71. The most common cause of multiple strictures in the small intestine is
 - a. TB
 - b. Ischeamic enteritis
 - c. Crohns disease
 - d. Ulcerative colitis
- 72. In a post appendectomy patient the cause of an external fistula formation is
 - a. TB
 - b. Intussuception
 - c. Crohns disease
 - d. Ulcerative colitis
- 73. Feacal fistula at the umbilicus is due to
 - a. Patent urachus
 - b. Vescico intestinal diverticulum
 - c. Omphalocele
 - d. Infection
- 74. Most common cause of vescico vaginal fistula in developing countries is due to
 - a. Obstructed labour
 - b. Werthiems hysterectomy
 - Ceasarian section

- d. Forceps delivery
- 75. All of the following operations are done in incontinence except
 - a. Kelleys stitch
 - b. Aldridge's operation
 - c. Marshal marchetti krantz operation
 - d. Shirodhkars sling operation
- 76. Most common type of incontinence seen in UTI is
 - a. False
 - b. Overflow
 - c. Urge
 - d. True
- 77. Deep tranverse arrest is commonly associated with which of the following types of pelvis
 - a. Platypelloid
 - b. Android
 - c. Anthrapoid
 - d. Gyenecoid
- 78. Which of the following is responsible for inability to rotate anteriorly in the occipitoposterior position
 - a. Moderate size fetus
 - b. Gynecoid pelvis
 - c. Weak uterine contractions
 - d. Good levator ani muscle contractions
- 79. Which of the following sinuses is commonly associated with development of osteomyelitis in the face
 - a. Maxillary
 - b. Ethmoid
 - c. Frontal
 - d. Sphenoid
- 80. Atropine causes decrease salivation and bronchodilatation. These properties enable it to used in as
 - a. Preaneasthetic medication
 - b. Hyertension
 - c. Supraventricular tachycardia
 - d. MI
- 81. All of the following are true about succinylcholine except
 - a. Causes persistent depolarizing block
 - b. Metabolized by psuedocholinesterase
 - c. Block can be reversed by neostigmine
 - d. Has a short half life
- 82. Maculopaular rash is seen is all of the following except
 - a. Typhoid
 - b. Varicella
 - c. Dengue
 - d. Measles
- 83. Diastomatomyelia is
 - a. Discontinuity in spinal cord
 - b. Spur in spinal cord
 - c. Absence of dorsal column
 - d. Dislocated disc
- 84. The weight of the body is transmitted through the axis of the vertebrae passing through
 - a. Lamina
 - b. Vertebral Body
 - c. Pedicle
 - d. Dorsal arch
- 85. All of the following are selective beta blockers except
 - a. Atenolol
 - b. Metoprolol
 - c. Bisoprlol
 - d. Propranolol
- 86. All of the following are seen in Tetralogy of Fallot except
 - a. VSD
 - b. Overiding aorta
 - c. Pulmonary stenosis
 - d. Left ventricular hypertrophy
- 87. In most patients with multiple sclerosis, CSF proteins are
 - a. Increased
 - b. Decreased

- c. Normal
- d. Absent
- 88. In Freidrichs type V hyperlipedemias the protein raised is
 - a. IDL
 - b. VLDL
 - c. LDL
 - d. Chylomicronsii
- 89. Atoprine is used in treatment of all of the following except
 - a. Iridocyclitis
 - b. Angle closure glaucoma
 - c. Corneal ulcer
 - d. Before refraction assessment
- 90. Wickhams striae is characteristically is seen in
 - a. Psoriasis
 - b. Lichen planus
 - c. Pemphigus
 - d. Pemphigoid
- 91. Rhinitis sicca involves
 - a. Anterior nares
 - b. Septum
 - c. Posterior wall
 - d. Lateral wall
- 92. Acute pancreatitis is caused most commonly by
 - a. Gallstones
 - b. Alcohol
 - c. Truama
 - d. Drugs
- 93. All of the following about meperidine are true except
 - a. Has shorter half life then morphine
 - b. Greater spasmogenic action then morphine
 - c. Has dependency
 - d. Better oral avialabilty
- 94. The lateral boundary of femoral canal is formed by
 - a. Lacunar ligament
 - b. Femoral ligament
 - c. Femoral vein
 - d. Femoral nerve
- 95. Posterior relation of Winslows foramen is
 - a. IVC
 - b. Liver
 - c. Doudenum
 - d. Pancreas
- 96. The death sentence given by a judicial officer has to be confirmed by
 - a. Sessions court
 - b. Additional sessions court
 - c. High court
 - d. Supreme court
- 97. The asbestos which of least likely pathogenic is
 - a. Crocodolite
 - b. Crysolite
 - c. Amsolyte
 - d. Trenolite
- 98. Most common surgical complication of typhoid is
 - a. Myocarditis
 - b. Cholecystitis
 - c. Hemorrhage
 - d. Ileal perforation
- 99. In a patient with highly selective protienuria the protein lost is
 - a. Transferrin
 - b. Albumin and fibronogen
 - c. Transferrin and fibronogen
 - d. Fibronogen
- 100. The immunologic response giving protection to Hepatitis A for long periods
 - a. IgM

- b. IgG
- c. IgA
- d. IgD
- 101. In window period in Hepatitis B infection, the severly shows
 - a. HbsAg
 - b. Anti HbsAg
 - c. HbeAg
 - d. Anti HbeAg
- 102. Characteristic skin lesion in Peutz Jeghers syndrome is
 - a. Freckles
 - b. Lentigenes
 - c. Café u-lait spots
 - d. Adenoma Sebacium
- 103. Characteristic lesion in tuberous sclerosis
 - a. Café u lait
 - b. Adenoma sebaceum
 - c. Lentigenesd. Melanoma
- 104. All of the following are common uses of beta blockers and calcium channel blockers except
 - a. Atrial arrythmias
 - b. Hypertension
 - c. Variant angina
 - d. Migraine
- 105. Cardiac output is decreased by
 - a. Increased sympathetic activityb. Tachycardia

 - c. Increased preload
 - d. Decreaesd venous return
- 106. The parasympathetic effect on bronchial smooth muscle causes
 - a. Increased tidal volume
 - b. Bronchoconstriction
 - c. Bronchodilatation
 - d. No effect
- 107. All of the following are true about cochlea except
 - a. Lesion in cochlea causes nerve deafness
 - b. Contains the tectorial membrane which is fine tuned
 - c. It contains the hearing sense organsd. Lesion causes vertigo
- 108. Myopia is best corrected by
 - a. Convex lenses
 - b. Concave lenses
 - c. Astigmatic lenses
 - d. Prisms
- 109. All of the following are causes of complicated cataract except
 - a. Malignant Myopia
 - b. Diabetes mellitus
 - c. Retinitis Pigmentosa
 - d. Iridocyclitis
- 110. The most common cause of psuedohermaphroditism is
 - a. Ovarian dysgenesis
 - b. Ovarian tumor
 - c. Congenital adrenal hyperplasiad. PCOD
- 111. The D/D of rectal prolapse in a child is
 - a. Intusseception
 - b. Rectal polyp
 - c. Heamorrhoids
 - d. Tumor
- 112. Most common cause of stridor in newborn is
 - a. Subglottic stenosis
 - b. Laryngomalacia
 - c. Foreiegn Body
 - d. Infection

- 113. All of the following are functions of saliva except
 - a. Acts as lubricant for mastication
 - b. It helps in perception of taste by dissolving
 - c. It helps in digestion of carbohydrates
 - d. It helps in digestion of proteins
- 114. The blood supply of SA node is
 - a. Left coronary artery
 - b. Right coronary artery
 - c. Left circumflex artery
 - d. Anterior descending artery
- 115. The graph used to measure to unrelated variables like height and weight are
 - a. Scatter diagram
 - b. Bar chart
 - c. Pie chart
 - d. Histogram
- 116. Reverse intussuception occurs in
 - a. Ileocolic
 - b. Ileoceacal
 - c. Colocolic
 - d. Jejunogastric
- 117. Aspirin can be used in all of the following except
 - a. Dysmennorhes
 - b. Acute inflammation of joints
 - c. Post MI
 - d. Viral infection
- 118. All of the following are true about metropathia heamoragica except
 - a. Swiss cheese endometrium
 - b. Common nearing menopause
 - c. Anovulatory cycles
 - d. Metrorhagia
- 119. Savlon contains
 - a. Cetavlon + hibitane
 - b. Cetavlon + Chlorheximide
 - c. Hibitane + Chlorhexenol
 - d. Cetavlon + Chlorohexenol
- 120. Most common adverse effect of Ziduvudine is
 - a. Myopathy
 - b. Bone marrow toxicity
 - c. Hemolytic anemiad. Hepatitis
- 121. All of the following are advantages of using INH in antiTB treatment except
 - a. It reduces load of TB bacilli
 - b. It kills intracellular TB bacilli
 - c. It acts on dormant bacilli
 - d. It has preventable side effects like peripheral neuropathy
- 122. The only drug available for treatment of nephrogenic diabetes insipidus is
 - a. Chlorpropamideb. Thiazide

 - c. Desmopressin
 - d. Frusemide
- 123. All of the following are physiological cysts in the ovary except one which is a tumor
 - a. Theca cysts
 - b. Dermoid
 - c. Luteal cysts
 - d. Corpus luteum cysts
- 124. Development of testes is dependant upon which of the following
 - a. X chromosome
 - b. Y chromosome
 - c. XY chromosomes
 - d. XX chromosomes
- 125. Turners syndrome karyotype is
 - a. 45, XXY
 - b. 45′0

- c. 45,XX
- d. 45, XY
- 126. All of the following are indications of enucleation except
 - a. Malignant myopia
 - b. Pthysis bulbi
 - c. Panopthalmitis
 - d. Total anterior staphyloma
- 127. Purely ketogenic aminoacid
 - a. Proline
 - b. Tyrosine

 - c. Leucined. Phenylanine
- 128. Ponderal index is
 - a. Wt/Ht2
 - b. 100-ht in cms
 - c. Wt/cube root of Ht
 - d. Observed weight/Expected weight
- 129. WHO's definition of blindness is
 - a. <6/60
 - b. <3/60
 - c. <20/60
 - d. <1/60
- 130. All of the following are seen in abruptio placentae except
 - a. Tenderness over the abdomen
 - b. Renal failure
 - c. Uterine inversion
 - d. DIC
- 131. PQLI includes
 - a. IMR, life expectancy at 1 year, economic growth product
 - b. IMR, life expectancy at 1 year, literacy
 - c. MMR, literacy, economic growth product
 - d. IMR, life expectancy at birth and knowledge
- 132. Freshly prepared bleaching powder yields what % of chlorine
 - a. 66%
 - b. 33%
 - c. 50%
 - d. 20%
- 133. Iodized salt at production level and at consumer level should be
 - a. 45 ppm and 15 ppmb. 30 ppm and 15 ppm

 - c. 40 ppm and 20 ppm
 - d. 20 ppm and 10 ppm
- 134. The toxin implicated in lathyrism is
 - a. Pyrralizidone
 - b. BOAA
 - c. Sanguinarined. Aflatoxin
- 135. Chronic noise exposure above what level causes deafness
 - a. 100 Db
 - b. 85 Db
 - c. 70 Db
 - d. 140 Db
- 136. All of the following are seen in horners syndrome except
 - a. Ptosis
 - b. Miosis
 - c. Proptosis
 - d. Anhydrosis
- 137. Antigen drift involving infleunza indicates
 - a. Major shift in the structure of the antigens
 - b. Minor variations in the viral nucleocapsid
 - c. Minor antigenic variations in the heamagluttinin and neuroaminidase antigens
 - d. Recombination with host DNA
- 138. Skin contains which type of glands largely
 - a. Apocrine and sweat glands

- b. Ecocrine and sweat glands
- c. Holocrine and sweat glands
- d. Sebacious and sweat glands
- 139. Acute flaccid paralysis is suddenly caused by
 - a. Hypercalcemia
 - b. Hypocalcemia
 - c. Hyperkalemia
 - d. Hypokalemia
- 140. In a patient with polyuria and polydipsia with passage of dilutes urine is suffering from abnormality involving
 - a. Aldosterone
 - b. ADH
 - c. Insulin
 - d. Growth hormone
- 141. Chlamydia is best treated by
 - a. Tetracycline
 - b. Ampicillin
 - c. Gentamycind. Cephalexin
- 142. True about competitive inhibitor is
 - a. Decrease in Km and Vmax
 - b. Decrease in Vmax and Km is same
 - c. Increase in Km and Vmax is same
 - d. Decrease in Km and Vmax is same
- 143. Best drug to potentiate DOPA is

 - a. Pyridoxineb. Carbidopa
 - c. Pergolide
 - d. Amantadine
- 144. Current modes of investigation for infertility to check functioning of tubes are all of the following except
 - a. Air insufflation
 - b. Sonosalpingogography

 - c. Hysterosalpingographyd. Laproscopic chromotubation
- 145. Kernicterus is caused by
 - a. Bilirubin monoglucoronide
 - b. Albumin bound bilirubin
 - c. Unbound bilirubin
 - d. Bilirubin diglucoronide
- 146. Mechanism of action of cluvalinic acid is
 - a. Inhibits cell wall synthesis
 - b. Inhibits beta lactamase
 - c. Acts on protein synthesis
 - d. Causes miss reading of DNA
- 147. Prolactin secretion is inhibited by
 - a. Growth hormone
 - b. Stomatostatin
 - c. Dopamine
 - d. TSH
- 148. In increased stage of endometrial carcinoma treatment given is
 - a. Tamoxifen
 - b. Medroxyprogesterone
 - c. Danazol
 - d. Methotrexate
- 149. Normal fluoride level for drinking purposes is in mgs/lt
 - a. 0.08-0.5
 - b. 0.8-1.2
 - c. 1-1.75
 - d. 1.5-3.5
- 150. Epinephrine can be used in all of the following except
 - a. Anaphylactic shock
 - b. Chronic bronchial asthma
 - c. Cardiac resuscitation
 - d. To prevent local bleed
- 151. The most common nerve involved in leprosy is

- a. Ulnar nerve
- b. Lateral popliteal nerve
- c. Sciatic nerve
- d. Radial nerve
- 152. Dangerous area of face is
 - a. Olfactory bulb
 - b. Woodruffs area
 - c. Littles area
 - d. Inferior turbinate
- 153. During surgery involving abdomen ligation of a small vein can cause death of the patient
 - a. Coronary vein
 - b. Superior mesenteric vein
 - c. Splenic vein
 - d. IVC
- 154. The main blood supply of the small gut is
 - a. Celiac axis
 - b. Superior mesenteric vein
 - c. Inferior mesenteric vein
 - d. Middle colic vein
- 155. The external ear develops from which of the following
 - a. 1st branchial arch
 - b. 2nd branchial arch
 - c. 1st branchia cleft
 - d. 2nd branchial cleft
- 156. Division of nuclear material occurs in which of the following stages
 - a. Metaphase I
 - b. Prophase I
 - c. Anaphase
 - d. Prophase II
- 157. Rotation of radius occurring without extension and flexion at the elbow joint is caused by
 - a. Anconeus and supinator
 - b. Brachioradialis and Brachialis
 - c. Pronator quadratus and pronator teres
 - d. Triceps and Biceps brachii
- 158. Depression of mandible is caused by
 - a. Temporalis
 - b. Lateral pterygoid
 - c. Medial pterygoid
 - d. Masseter
- 159. Which of the following amino acids undergoes hydroxylation and is involved in the formation of collagen
 - a. Proline
 - b. Tryptophan
 - c. Phenylalanine
 - d. Cystiene
- 160. Which of the following are true about nerve action conduction
 - a. On activation there is influx of potassium and efflux of sodium
 - b. It is decremental in nature
 - c. It does not follow all or none law
 - d. It requires a threshold stimulus to be activated
- 161. The most physiological operation for chronic duodenal ulcer is
 - a. Highly selective Vagotomy
 - b. Truncal vagotomy and gastrojejunostomy
 - c. Antrectomy and truncal vagotomy
 - d. Selective vagotomy
- 162. The least recurrence rate is seen in which of the following procedures for peptic ulcer
 - a. Trancal vagotomy and gastrojejunostomy
 - b. Highly selective vagotomy
 - c. Trancal vagotomy and antectomy
 - d. Selective vagotomy
- 163. Most of the long bones in the body have which of the following type of joints
 - a. Synarthrosis
 - b. Dyarthrosis
 - c. Amphiarthrosis
 - d. Synostosis
- 164. The fungi present in the reticuloendothelial system is

- Candida
- b. Histoplasma capsulatum
- c. Sporothrixd. Aspergillus
- 165. Alpha waves are of which of the following frequencies
 - a. 7-13 Hz
 - b. 10-20 Hz
 - c. 15-25 Hz
 - d. 4-5 Hz
- 166. In a patient who is resting but is awake and has his closed will show which of the following readings on EEG
 - a. Alpha waves
 - b. Beta waves
 - c. Theta waves
 - d. Delta waves
- 167. Which of the following are true about neutrophils
 - a. Constitute 5-10% of leucocytes
 - b. Are phagocytic cells

 - c. Are increased in chronic inflammationd. Are present mainly in extravascular regions
- 168. In a patient suffering through trauma involving regions that are extra abdominal can still cause death due to which of the following reasons
 - a. Splenic rupture
 - b. Acute dilatation of stomach
 - c. Fat embolism
 - d. Intestinal infarction
- 169. All of the following are true regarding Angle closure glaucoma except
 - a. Vertically dilated pupil
 - b. Deep AC
 - c. Ciliary congestion
 - d. Haloes may appear
- 170. All of the following are true about angle closure glaucoma except
 - a. Prodormal phase initially
 - b. Atrooine is used in treatment
 - c. Gonioscopy is used to visualize angle
 - d. Iridotomy is required
- 171. Which of the following drugs cause photoxicity
 - a. Phenytoin
 - b. Amiodarone

 - c. Digoxind. Verapamil
- 172. Erythema Nodosum is caused by
 - a. Sulphonamides
 - b. Phenytoin
 - c. Phenylbutazone
 - d. Penecillin
- 173. Which of the following cytokines synthesized by the LOX enzyme is involved in chemotaxis
 - a. B4
 - b. C4
 - c. D4
 - d. E4
- 174. True about TxA2 synthesized by endothelium is
 - a. Inhibits platelet aggregationb. Causes vasoconstriction

 - c. All of the above
 - d. None of the above
- 175. Benzathine penicillin is used in treatment of
 - a. Endocarditis
 - b. Septicemia
 - c. Primary syphilis
- 176. Most common cause of infection in surgical wounds is
 - a. Staph epidermidis
 - b. Staph aureus

- c. Pseudomonas
- d. Streptococci
- 177. Chronic exposure with which of the following particle size causes chronic lung disease
 - a. 0.5-3 microns
 - b. 5-10 microns
 - c. 3-5 microns
 - d. 0.01-0-5 microns
- 178. Which of the following is a common child affective viruses
 - a. Adenovirus
 - b. CMV

 - c. Parainfleunzad. Herpes simplex
- 179. Narcolepsy is
 - a. Narcotic induced epilepsy
 - b. Narcotic induced depression
 - c. Attacks of sleep and paralysis
 - d. Narcotic withdrawal reaction
- 180. The best way to gauge the IQ of a child is by looking at
 - a. Gross motor development
 - b. Fine motor development
 - c. Psychosocial
 - d. Language
- 181. Cherry red spot is seen in
 - a. CRVO
 - b. CRAO
 - c. Branch retinal vien occlusion
 - d. Papillodema
- 182. Cherry red spot is commonly seen in
 - a. Gauchers disease
 - b. Taysachs disease
 - c. Hurlers syndrome
 - d. Von gierkes disease
- 183. Cubitus varus deformity occurs most commonly due to
 - a. Malunited lateral condyle #
 - b. Malunited supracondylar #
 - c. Medial epicondyle #
 - d. Elbow dislocation
- 184. Vibices is another term for
 - a. Subcutaneous hypostasis
 - b. Arboresent markings
 - c. Lichtenburgs markings
 - d. Joule burns
- 185. When permanent canine appears it correlates with the appearance of which of the following ossification centers
 - a. Olecranon
 - b. Pissiform
 - c. Patella
 - d. Head of femur
- 186. In comparison of famotidine to cimetidine. They differ in all of the following except
 - a. Antiandrogenic effect
 - b. Oral bioavailability when given along with food
 - c. Duration of action
 - d. Side effects
- 187. Posterior pituitary stores and releases which of the following hormones
 - a. TSH and GH
 - b. TSH and LH
 - c. ADH and Prolactin
 - d. Oxytocin and vassopressin
- 188. Invitro fertilization is mainly used when the cause of infertility is due to
 - a. Oligospermia
 - b. Tubal abnormaities
 - c. Anovulation
 - d. Cord factor
- 189. Regarding water absorption in PCT all of the following are seen in except

- a. 60% reabsorbed
- b. Depends on ADH
- c. Passive
- d. Active absorption of solutes

190. IV bicarbonate is given in

- a. Metabolic alkalosis
- b. Metabolic acidosis
- c. Head injury
- d. Uncompensated respiratory acidosis
- 191. Normal anion gap acidosis is seen in
 - a. Chronic renal failure
 - b. Diarrhea
 - c. Diabetic ketoacidosis
 - d. Methanol poisoning
- 192. The endothelial cells have specialized receptors for which of following
 - a. HDL
 - b. LDL
 - c. Oxidized LDL
 - d. Oxidized VLDL
- 193. Most common parotid tumor is
 - a. Pleomorphic adenoma
 - b. Adenocarcinoma
 - c. Warthins tumor
 - d. SCC
- 194. The toxin implicated in lathyrism is
 - a. Sanguinarine
 - b. Beta oxalyl amino acid
 - c. Pyrrazolidine
 - d. Aflatoxin
- 195. The enzyme required for the generation of the ammonium ion in the kidney is
 - a. Glutamate dehydrogenase
 - b. Glutamate aspartate transaminase
 - c. Glutaminase
 - d. Glutamate carboxylase

AIPPG.com Manipal 2002 recollected questions

©2002 aippg.com Inc Read our disclaimed /terms of use

http://www.aippg.com/manipal%202002.htm[12/09/2011 19:00:09]

Embedded Secure Document

The file http://www.aippg.com/manipal%20pg%202003.pdf is a secure document that has been embedded in this document. Double click the pushpin to view.



AIPPG

NIMHANS 2002 PG ENTRANCE PAPER

Visit www.aippg.com for more pre pg papers

- 1. A 17 yr nonsmoking man presents with deep venous thrombosis and a pulmonary embolus. This is his second hospital admission for a similar presentation 1 yr ago. The patient has a family history for reccurent pulmonary emboli. The PTT remains normal after initiation of heparin therapy. Another dose of heparin produces similar results.
- The patient most likely has
- a. von Willibrands disease
- b. Antithrombin III deficiencyc. Antibodies against heparin
- d. Protien C defect
- 2. All of the following are hypercoagulable conditions except
- a. AT III deficincy
- b. Protien C deficiency
- c. Protien S defieciency
- d. Anti Lupus anticoagulant deficiency
- 3. All of the following are responsible for internal rotation of shoulder joint except
- a. Infraspinatus
- b. Teres Major
- c. Deltoid
- d. Pectoralis Major
- 4. In a patient presenting with hoarseness of voice, inability to turn head to left against resistance was on examination found to have a swelling in the cervical region. The nerves affected in the lesion are
- a. IX, XII XII
- b. VII, X, XI
- c. IX. X XI
- d. V, X, XI
- 5. In undisplaced fracture of neck of femur the ideal treatment includes
- a. Skeletal traction
- b. Internal fixation
- c. Femoral head prosthesis
- d. Each of the above has similar prospects and results
- 6. A person skying on a slope falls and presents with pain in the wrist. On examination there is no deformity. The diagnosis is
- a. Colles fracture
- b. Scaphoid fracture
- c. Trapezius dislocation
- d. Lunate subluxation
- 7. A patient with Hb level 6 gms/dl, TLC -3500 and platelet count 50,000. The most probable diagnosis is
- a. Leukemia
- b. Multiple myeloma
- c. Aplastic anemia
- d. Megaloblastic anemia
- 8. Fresh frozen plasma is best given in which of the following situations
- a. Post op bleeding
- b. Elective endoscopy where PT has been found to have increased due to effect of coumarin
- c. Bleeding due to thrombocytopenia

- d. In burns patient
- 9. A patient presented with pulmonary embolism the treatment to be given is
- a. Urokinase with fibrinolytics
- b. IV heparin with continous infusion followed by coumarin for 4-5 months
- c. Subcutaneous Heparin 5000 units
- d. Warfarin with INR 1-1.5
- 10. In a patient post myocardial infarction developed atrial fibrillation. Subsequently the ECHO showed a mural thrombus. The management is by
- a. Warfarin
- b. Cardioversion
- c. Digoxin
- d. Propranolol
- 11 The first step on priority basis required in the management of status epilepticus is
- a. IV Diazepam
- b. IV phenytoin
- c. Airway mainetenance
- d. IV phenobarbitone
- 12. A patient develops mitral regurgitation following myocardial infarction. The likely cuase for this complication is
- a. Infarction involving the valve
- b. Rupture of chordae tendinae
- c. Dilatation of the ventricle
- d. Atrial fibrillation
- 13. A patient with congestive heart failure was started on digoxin and diuretics. He later presents with bradycardia and GIT upset and visual disturbances. His K+ was found to be 2.5. The reason for these features is
- a. Left ventricular aneurysm
- b. Digoxin toxicity
- c. Viral gastroenteritis
- d. Hypokalemia
- 14. Oculomotor nerve passes between which of the following
- a. Superior cerebellar artery and posterior cerebral artery
- b. Anterior inferior cerebellar artery and middle cerebral artery
- c. Anterior inferior cerebellar artery and posterior cerebellar artery
- d. Posterior cerebral artery and anterior communicating artery
- 15. In a patient with complete median nerve palsy the function totally lost is
- a. Flexion
- b. Abduction
- c. Adduction
- d. Opposition
- 16. Supracondylar fracture is associated most commonly with which of the following nerve lesions
- a. Ulnar nerve
- b. Radial nerve
- c. Median nerve
- d. Posterior interossios nerve
- 17. In Dupytrens contracture true is
- a. It is due to acute tenosynovitis
- b. The treatment is total excision of the palmar fascia
- c. The mainstay of treatment is steroids and physiotherapy
- d. The little finger is rarely involved

- 18. Infection from flexor pollicis longus sheath would most likely spread to
- a. 2nd digit
- b. 3rd digit
- c. 4th digit
- d. 5th digit
- 19. A 60 year old patient came with 4 episodes of massive bleeding per rectum. On examination the abdomen is soft and there is no tenderness, with bowel sounds being normal. The most likely diagnosis is
- a. Diverticulitis
- b. Carcinoma rectum
- c. Heamorroids
- d. Peptic ulcer disease
- 20. In intestinal obstruction true is
- a. Closed loop obstruction is to be treated as an emergency
- b. Long tubes used to treat obstruction are now outdated and not used in modern practice
- c. A delay in operation in a patient with partial loop obstruction is not beneficial as compared to an early operation
- d. In strangulated obstruction the events occur so fast that fluid and electrolyte disturbances do not occur at the time of presentation
- 21. A patient was found to have flushing and episodes of hypotension. Ultrasound scan showed multiple small nodular lesions in the liver. The patient was found to have carcinoid syndrome. The site from which the tumor has most likely arisen from is
- a. Small intestine
- b. Apendix
- c. Descinding colon
- d. Ascending colon
- 22. A patient presented with headache and episodes of hypertension. In between the episodes he was found to be normal. His urinary VMA levels were found to be raised. The diagnosis is
- a. Carcinoid syndrome
- b. Pheochromocytoma
- c. Small cell carcinoma
- d. Adissons disease
- 23. A patient on colonoscopy was found to have tubular adenoma which was removed. The pathology report suggested that the adenoma was found to extend upto the muscularis mucosae. The management now includes
- a. Fulguration at the site of the polypectomy
- b. Sigmoid colectomy
- c. Observation
- d. Left hemicolectomy
- 24. True regarding anaerobic infection is
- a. Anaerobic bacteria are present in the skin and mucosae
- b. If properly cultured then bacteroides account for 20% of cases causing peritonitis
- c. Penicillin is ineffective in the treatment of anaerobic infections
- 25. True regarding subphrenic abscess is
- a. Subphrenic abscess is most common following stomach surgery
- b. It is most commonly seen following biliary tract surgery
- c. As the subphrenic space is surrounded by the falciform ligament and other hepatic ligament anteriorly the subphrenic space is best approached through the bed and 12th rib
- d. It occurs most commonly following hepatic abscess rupture
- 26. A patient was operated 2 months back and at that time a midline inscicion was used. Now he requires a second operation and this the ideal incision to be used now is

- a. A fresh transverse incision
- b. The scar of the previous incision is excised and the same incision is used
- c. The same incision used without excision of old scar
- d. A paramedian incision is to be used
- 27. In a trauma patient presenting to the casualty the fluid to be given initially is
- a. Normal saline
- b. Ringers Lactae
- c. Dextrose 5%
- d. Blood
- 28. Most common complication in varicose vein surgery is
- a. Echymosis
- b. Deep vein thromosis
- c. Recurrence of varicosity
- d. Venous ulcer
- 29. Infection draining the index finger goes to
- a. Thenar space
- b. Mid palmar space
- c. Ulnar bursa
- d. Radial bursa
- 30. True regarding akathasia is
- a. Treatment is by anticholinergics
- b. Patient wanders away from home
- c. Presents with hallucinations
- d. Behavioral therapy is required
- 31 Most common complication in colles fracture is
- a. Malunioin
- b. Non union
- c. Sudecks osteodystrophy
- d. Rupture of extensor pollicis
- 32. Regarding testicular torsion all of the following are true except
- a. Is to be differentiated from acute epididymitis
- b. Immediate management is mainly medical and surgery indicated later
- c. Billaterality common
- d. May not present with dysuria
- 33. In Webers syndrome true is
- a. Lesion is in pons
- b. Associated with 3rd nerve palsy
- c. Hemiplegia on ipsilateraal side of lesion
- d. Immediate surgery is the treatment
- 34. A child suffered through trauma and had to undergo splenectomy for splenic injury and blood loss. The further management includes all of the following except
- a. Continous pencillin treatment
- b. Continous aspirin to prevent coagulation
- c. The parents are advised of the possible complications the child is prone for
- d. Repeated evaluation for potential complications
- 35. True regarding mammography is
- a. 2 rads of exposure is given each time hence it is not generally preferred
- b. It can detect small lesions which are not palpable clinically

- c. It can accurately diagnose carcinoma
- d. Not very useful as a screening tool
- 36 . A patient presented with epidoses of flushing and hypotension. His urinary 5HIAA levels were found to be increased. The diagnosis is
- a. Pheochromocytoma
- b. Carcinoid syndrome
- c. Adissons disease
- d. SIADH
- 37. True regarding the large intestine is
- a. The rectum is partly retroperitoneal and partly free
- b. The ascending colon and descending colon are retroperitoneal
- c. The transverse colon is largely extraperitoneal
- d. The whole of colon is supplied by the vagus

A I P P G .C O M [P R E P G ENTRANCE SITE WITH LATEST AIIMS, ALL INDIA, PGI etc PAPERS]

- 38. The vagus nerve supplies the large intestine closest upto
- a. Hepatic flexure
- b. Splenic flexure
- c. Ceacum
- d. Rectosigmoid junction
- 39. True about histology of large intestine is
- a. The outer longitudinal and inner circular muscle are complete
- b. The pilcae circularis form the haustra
- c. The mucous cells line only the ascending colon
- 40 True about the pancreas is
- a. The uncinate process is just ventral to where the splenic and the superior mesenteric vein unite
- b. Duct of santorinin is ventral to the duct of wirsung
- c. The two ducts rarely unite to form common entry into the duodenum
- d. The main blood supply to the pancreas is from the splenic artery
- 41. Which of the following is true
- a. The right gastric artery arises from the common hepatic artery
- b. Ligation of the splenic artery causes infarction of the greater curvature of the stomach
- c. Gastroepiploiec arteries arise from gastrodoudenal and splenic arteries
- d. The lesser cuvature gets its blood supply mainly from the short gastric vessels
- 42. A smoker presented with altered sensorium. His blood osmolality was found to be 240 and urine osmolality 340. His Na+ is 122 meg/L. The diagnosis is
- a. Diabetes insipidus
- b. SIADH
- c. Renal tubular acidosis
- d. Cerebellar degeneration
- 43. A patient came with history of fall and on examination there was tenderness between the extensor pollicis longus and brevis. The likely lesion is
- a. Scaphoid #
- b. 1st metacarpal #
- c. Lower end of radius #
- d Trapezoid#
- 44. A child when playing had cat scratches over his hand. After 2 days he developed lymphadenopathy. Which group of the lymphnodes are involved if the scatches are over the region where the cephalic vein penetrates into the deeper fascia.

- a. Deltopectoral group
- b.Lateral group
- c. Clavipectoral group
- d. Central group
- 45 Inability to abduct left eye with LMN fascial palsy on same side. The lesion is in
- a. Left pons
- b. Right pons
- c. CP angle tumor
- d. Cerebellar lesions
- 46. In a patient with burns
- a. Carbon monoxide is highly toxic to the pulmnory tract
- b. Early tracheostomy is indicated because it is difficult to to pass tube through inflamed pharynx
- c. The laryngeal edema can occur as late as 48 hours
- 47 In a patient presenting odynophagia with oral thrush the chest xray was found to be normal. The CD4 count was found to be 2400. The next step in management is
- a. Fluconazole
- b. Acyclovir
- c. Endoscopy with biopsy of lesion
- d. IV amphotericin B
- 48. Pulmonary fibrosis is caused by all of the following except
- a. Clindamycin
- b. Nitrofurantoin
- c. Methysergide
- d. Amidarone
- 49. A drug which causes parkinsonism and is not to be used in patients with this type of disease is
- a. Methysergide
- b. Haloperidol
- c. Riluzole
- d. Phenytoin
- 50. In a child with hernia on the right side the management is
- a. High ligation of the lesion is done
- b. The distal sac needs to be excised as it can develop hydrocele
- c. Opposite side needs to be explored as bilaterality is common
- d. X ray of the abdomen is useful for diagnosis
- 51. In a patient with subclavian steel syndrome true is
- a. The flow of blood in the vertebral arteries is normal
- b. The BP is decreased on the ipsilateral side
- c. The patients commonly present with cluadication features
- d. The patients commonly present with neurological features
- 52 In a patient with cervical disc prolapse the management includes
- a. Immediate restrictive excercises
- b. Skeletal traction and manipulation
- c. Immediate surgery to prevent neurological complications
- d. Medical management only
- 53. True regarding lymphatics is
- a. Arise just below the derrnis
- b. Flow is because of pulsation of arteries and muscular contractions
- c. RBC's and WBC's are not seen in the lymphatic flow

- d. These are valveless
- 54. Vitamin D deficiency is caused by all of the following except
- a. Cirrhosis
- b. Celiac sprue
- c. Hypoprotienemia
- d. CRF
- 55. True regarding osteosarcoma is
- a. Pain is 1st due to pathologic fractures
- b. 10% arise from pagets disease
- c. Spread is mainly by lymphatic route
- d. Most common site is Diaphysis of femur
- 56. True about follicular carcinoma is
- a. Discrete capsule excludes carcinoma
- b. Multicentricity same as in papillary carcinoma
- c. Spreads more to distal sites then to the regional lymphnodes
- d. FNAC is very useful in making a diagnosis
- 57 In a 3yr child fever with nuchal rigidity and other signs of meningitis is most likely caused by which of the following
- a. Gram negative bacilli
- b. Gram positive bacilli
- c. Gram positive cocci
- d. Gram negative cocci
- 58. In a patient with eye opening to pain, no motor and verbal response the GCS score is
- a. 3
- b. 4 c. 5
- d. 6
- 59. In a lady presenting with preeclampsia all of the following drugs can be used in treatment except
- a. Labetalol
- b. Methyl dopa
- c. Enalapril
- d. Hydralizine
- 60. In trauma to chest the region of aorta most commonly injured is
- a. The site of origin of the aorta
- b. The descending aorta where it is passing though the diaphragm
- c. The arch just distal to the attachment of the ligamentus arteriosis
- d. Ascending aorta
- 61. Drug of choice in the treatment of onchocerciasis is
- a. DEC
- b. Ivermectin
- c. Ketoconazole
- d. Cotrimoxazole
- 62. Most common complication following splenectomy is
- a. Left lower lobe atelectasis
- b. Wound dehiscence
- c. Pneumococcal septicemia
- d. Deep vein thrombosis

- 63. True regarding aortic aneurysm is
- a. The mortality in emergency operation is less then 10%
- b. The size does not correlate with chances of rupture
- c. Renal infarction is common in surgery for rupture
- d. Thoraxic aneurysms have better prognosis
- 64. Full thickness graft is indicated in
- a. Deep burns
- b. Burns over large areas
- c. Fascial regions for cosmetic effect
- d..Over the back
- 65. TSH secreted from the pituitary gland is under control by
- a. TRH and T3, T4
- b. Releasing factors same as those of cortisol
- c. Releasing factors bypass neurohypophysis to act on the anterior pituitary
- d. TRH only
- 66. In a patient with thrombotic Thrombocytopenia all of the following are seen except
- a. Anemia
- b. Neurologic features
- c. Thrombocytopenia
- d. Coomb's positive
- 67. In a 32 weeks preterm baby the X ray showed diffuse opacities bilaterally. The diagnosis is
- a. Congenital cystic lungs
- b. RDS
- c. Diaphramatic hernia
- d. Tracheo-esophageal fistula
- 68. All of the following are true regarding hyaline membrane disease except
- a. Corticosteroids will prevent the disease
- b.Artificial surfactant will decrease features
- c. More common in females
- d. PEEP is used in the treatment.

MULTIPLE CHOICES

- a. 1 and 3 are correct
- b. 1 and 2 are correct
- c. 1,2 and 4 are correct
- d. 1, 2,3,4 are correct
- 69. Complications of chicken pox include
- 1. Pancreatitis
- 2. Pneumonia more in children then in adults
- 3. Proliferative glomerulonephritis
- 4. Encephalitis
- 70. Non metastatic complications of carcinoma lung include
- 1. Myasthenia gravis
- 2. Cerebellar dysplasia
- 3. Polyneuropathy
- 4. SIADH

TRUE FALSE MODE

Answer as true or false for each option

- 1. In Normal distribution curve
- a. Is bell shaped, symmetrical and on the x axis
- b. Occurs only in normal people
- c. Median=mode=mean
- 2. Regarding mean, median and mode
- a. Mode-nominal value
- b. Mean -is sensitive to extreme values
- c. Median is not sensitive to extreme values
- 3. Categorical values are
- a. Age
- b. Weight
- c. Gender
- 4. Atypical antipshycotics are
- a. Clozapine
- b. Olanzapine
- c. Metrizamide
- 5. Regarding Pick's disease
- a. Neurofibrillary tangles are seen
- b. Posterior 2/3rd temporal lobe atrophy accurs
- c. Sparing of caudate lobe and putamen
- 6. About Prion disease correct are, it is
- a. Fatal familial insomnia
- b. Lewy body disease
- c. Lyme's disease
- 7. Sleep in the elderly true is
- a. REM sleep decreased to 5 %
- b. Stage 4 sleep increased
- c. Sleep cycle unlatered
- 8. True about treatment of menorrhagia is
- a. Naproxen
- b. Traneaxamic acid
- c. Diazoxide
- 9. In clinical trials true are
- a. Step I: animal trial
- b. Step II: trial in healthy volunteers
- c. Step III: concerns drug marketing
- 10. The correct matches are
- a. Arsenic blue gum's line
- b. Manganese- parkinsonism
- c. Asbestos lung carcinoma
- 11. Correct matches are
- a. Aspergillosis- cell mediated cytotoxicity
- b. Serum sickness- immune mediated reaction

- c. Erthroblastosis cell mediated immunity
- 12. About dopamine receptors true is/are
- a. D1 recptors are auto receptors
- b. D2 D5 mediate through adenyl cyclase
- c. D4 receptors act via kinase
- 13. True about mechanism of action of drugs is
- a. Erythromycin -attaches to ribososme and inhibits DNA replication
- b. Rifampicin- inhibits DNA dependent RNA polymerase
- c. Vancomycin acts on cell wall
- 14. Left shift of oxygen dissociation curve occurs due to
- a. Increased temperature
- b. Metabolic acidosis
- c. Chronic hypoxia
- 15. True about akathesia is
- a. Most common complication of SSRI use
- b. Anticholinergics are used for treatment
- c. Wanders away from home
- 16. Correctly matched choices are
- a. Lady Macbeth Obsessive compulsive disease
- b. Othello- Delusional jealousy
- c. Helmet- Multiple personality
- 17. Prolactin is inhibited by
- a. Serotonin
- b. Estrogen
- c. Oxytocin
- 18. Regarding post traumatic stress disorder true is
- a. Anxiety is a feature
- b. Occurs after days after stress
- c. Hallucinations are a prominent feature
- 19. True about feautures in catotonic schizophrenia is/are
- a. Echolalia
- b. Anhedonia
- c. Ambitendency
- 20. Complications in anorexia nervosa include
- a. Esophagitis
- b. Ammenorrhea
- c. Osteoporosis
- 21. EEG changes seen correctly matched are
- a. Hypsarrhythmia's- CJ disease
- b. Absent seizures- 3 Hz spike and dome pattern
- c. Infantile seizures- focal lateralized slow wave discharges
- 22. In histolopathology findings correctly matched are
- a. Dysplasia- change of histology from one form to another
- b. Anaplasia complete change of cells
- c. Metaplasia- involving basement membrane

- 23. Drugs with acetyl cholinesterase activity used in alziemers disease are
- a. Donezepil
- b. Galamatine
- c. Piracetam
- 24. MRI is contraindicated in
- a. IUD device
- b. 3rd trimester pregnancy
- c. Pace maker implants
- 25. Diseases which can lead to dementia
- a. Syphillis
- b. Gonorrhea
- c. Prion disease
- 26. Cryptococcus meningitis true is
- a. Cryptococcal memningitis is more common then crypticoccal pneumonia
- b. Leucopenia is a distinct feature
- c. Ketoconazole is used in treatment
- 27. Correctly matched stains used include
- a. Giemsa-Pneumocystis carinii
- b. Mucicarmine- leishmaniaisis
- c. Warthin starry- H.Pylori
- 28. Enlarged tongue is seen in
- a. Hypothyroidism
- b. Trisomy 21
- c. XII th nerve palsy
- 29. Blindness can occur due to
- a. Toxoplasmosis
- b. Cysticercosis
- c. Oncocerciasis
- 30. True about carotid artery stenosis is
- a. Bruit relates to severity
- b. Lesion more common in external carotid artery
- c. Surgery is most commonly performed
- 31. About abdominal aneurysm is
- a. Size relates to chances of rupture
- b. Usually asymptomatic till rupture
- c. 30 day mortality in emergency operation is less then 10%
- 32. True about bladder carcinoma is
- a. Painless heamturia is most common symptom
- b. Alcohol consumption is a predisposing factor
- c. >90% are squamous cell carcinoma
- 33. Second messengers are
- a. Inositol P
- b. DAG
- c. PLC
- 34. In Nicotine addiction the treatment is
- a. Nicotine nasal spray

- b. Diazepam
- c. Naltrexone
- 35. Alcohol craving is decreased by
- a. Disulfiram
- b. Acomprosite
- c. Naltrexone

36. MDMA

- a. Ecstasy is another name for it
- b. It's a cocaine congener
- c. Cuases parkinsonism like syndrome
- 37. A 3 year old child can
- a. Hop on one foot
- b. Copy a square
- c. Match as per shape
- 38. Hallucination is seen in
- a. Delusional syndrome
- b. Delirium
- c. Mania
- 39. Regarding ovarian neoplasm true is
- a. Most common from epithelium
- b. Most commonly benign
- c. Germ cell tumors are mostly malignant
- 40. In HIV vaccines that can be given are
- a. Measles
- b. Oral typhoid vaccine
- c. Hepatitis A vaccine
- 41. True about Fragile X syndrome is
- a. Father to son transmission
- b. CGG repeats
- c. Mental retardation present
- 42. Regarding Meiosis true is
- a. Do not occur in X and Y chromosome
- b. Halves the diplopiod number
- c. It is longer in males then females
- 43. Mendalian theory cannot explain
- a. Polygenic inheritance
- b. Genetic linkages
- c. Autosomal recessive inheritance
- 44. Diseases with trinucloetide repeats occurs in
- a. Friedricks ataxia
- b. Alzheimers disease
- c. Fatal familial insomnia
- 45. Babinski's reflex is weak in
- a. Hypothyroidism
- b. Parkinsonism

c. Disc herniation

- 46. True are
- a. Cerebellar nystagmus are gaze evoked nystagmus
- b. Sea saw nystagmus is associated with homonymous heminaopia
- c. Down beat nystagmus is seen in brianstem herniation
- 47. In vestibular dysfunction causing dizziness
- a. It is continous
- b. More on moving head
- c. Worsens on lying down
- 48. True about ASPERGERS syndrome is
- a. Language development delayed
- b. Retts syndrome is more common in boys
- c. Treatment is mainly behavioral therapy
- 49. True about memory is
- a. Riding tricycle is-implicit memory
- b. Mathemetical calculation is episodic memory
- c. Naming is declerative memory
- 50. Correctly matched are
- a. Stalking-deUamberlauts syndrome
- b. Frued- Caapgras syndrome
- c. ***- Cotards syndrome
- 51. Regarding medical ethics
- a. Primus non onre means patient comes first
- b. Res ipsa laquire means the thing speaks for itself
- 52. In trichotillomania features seen are
- a. Nail biting
- b. Associated with alopecia
- c. Antipsychotics are used in treatment
- 53. Restless leg syndrome true is
- a. Feautures are more common in day time
- b. Legs are restless in the day
- c. Treatment is dopaminergic medications
- 54. Large pulmonary embolism can present as
- a. Bradycardia
- b. Decreased JVP
- c. Syncope
- 55. True regarding succinyl choline is
- a. Succinyl choline has increased activity in pseudocholinesterase dysfunction
- b. Causes increase in IOT
- c. Is a competitive muscle relaxant
- 56. True about muscle relaxants are
- a. Vecuronium is a depolarizing agent
- b. Mivacurium is shortest acting non depolarizing agent
- c. Succinyl choline causes phase 2 block
- 57. Correctly matched are

- a. Koch-Germ theory
- b. Halsted- heart transplant
- c. Pastuer -chicken pox vaccine

58. Correctly matched are

- a. Gluconeogenesis- Cortisol
- b. Hepatic glycogenesis- insulin
- c. Hepatic glygenolysis- growth hormone
- 59. Treatment of hyperkalemia is
- a. Sodium bicarbonate and calcium gluconate
- b. Glucose and insulin
- c. Na+ K+ exchange resin
- 60. Treatment in rapid cyclers is
- a. Valproate
- b. Carbamazpine
- c. Phenytoin
- 61. Correctly matched are
- a. Erythema multiforme- orf
- b. Erythema marginatum lymes disease
- c. Erythema induratum- Syphillis
- 62. True about Schizophrenia in female is
- a. Insidious in onset in females
- b. Occurs later in life in females
- c. Poorer prognosis
- 63. OCD in female patients is
- a. Depressive episode is more in men
- b. Bipolar more in females
- c. Duration of depression more in females
- 64. Kline Levine syndrome true is
- a. Hyposexuality
- b. Polyphagia
- c. Due to frontal lobe excision
- 65. In frontotemporal lesion true is
- a. Intact memory
- b. Speech disturbance
- c. Primitive reflexes
- 66. In benign intracranial hypertension
- a. Treatment is needed in all cases
- b. Mostly asymptomatic
- c. CT shows diffuse opacities
- 67. In accommodation reflex
- a. Sphincter muscle of iris dilates
- b. Lens curvature increases
- c. Cilliary muscles relax
- 68. As per revised national tuberculosis programme
- a. Chest xray is valued as most diagnostic
- b. HIV status is taken as separate category

- c. Treatment are supervised on daily basis
- 69. Pottasium sparing diuretics are
- a. Tiamterine
- b. Ethacrinic acid
- c. Metrizamide
- 70. In trichotillomania features seen are
- a. Nail biting
- b. Associated with alopecia
- c. Treatment is by antipsychotics

©2002 <u>Aippg.com</u> Inc All rights reserved worldwide Read our disclaimer/terms of use

ide

- 70. In trichotillomania features seen are
- a. Nail biting
- b. Associated with alopecia
- c. Treatment is by antipsychotics

©2002 <u>Aippg.com</u> Inc All rights reserved worldwide <u>Read our disclaimer/terms of use</u> AIPPG

MRCP Part 1 Exam (Member of Royal colleges of physicians)

Part one exam : **Eligibility**: **HOME**

Candidates should have been qualified with a primary medical degree for at Part 1

> least 18 months. The medical degrees of any recognised medical school within the UK and overseas are acceptable. (Recognised medical schools will be

listed in the World Health Organisation 'World directory of medical schools').

PACES Info &

Part 2 (written)

Download application forms: (recommended

books)

Exam details:

Free question bank

The exam will consist of 200 MCQs (Multiple choice questions) with five (BOF/SBA) choices, This is also referred to as BOF (Best of five) or SBA (Single best answers) but all these terms mean the same. The question answer sheet has to

be circled using a 2B pencil. Scoring: **MRCP Forum**

Free MOCK One mark (+1) will be awarded for each correct answer:

Tests

No mark will be deducted for an incorrect answer. Therefore attempt ALL Recommended

QUESTIONS. Books

MRCP Links / MRCP(UK) Part 1 Examination: Sample composition: speciality wise.

Contact Information Specialty Total Ads by Google Cardiology 15

Clinical haematology/oncology 15 MCQ MRCP

Clinical pharmacology/therapeutics/toxicology 20

MRCP Questions Clinical science 25 **IELTS Test** Dermatology 8

Endocrinology 15 Gastroenterology 15

Infectious diseases, tropical medicine and sexually transmitted diseases 15

Nephrology 15 Neurology 15 Ophthalmology 4 Psychiatry 8

Respiratory medicine 15

Rheumatology 15

Total 200

Your IMG Friendly List

We tell you where to apply. Custom IMG Lists. Free IMG friendly lists.

www.MatchAResident.com

Success in MRCP PACES

Get the right preparation method. Succeed with the correct approach.

www.e-paces.com

< >

AdChoices ▷

(Note 1: Clinical sciences comprise:
Cell, molecular and membrane biology 2
Clinical anatomy 3
Clinical biochemistry and metabolism 4
Clinical physiology 4
Genetics 3
Immunology 4
Statistics, epidemiology and evidence-based medicine 5)

The normal reference laboratory values provided by Royal College during exam can be viewed here

As per information of MRCP site: Forms for this exam have been changed so....

Application forms A and B have been **redesigned** and are **now available to download in the section below.** If you are in possession of an old copy of the applications forms A or B please discard and use the new ones. Hard copies of the application forms are also available. **If you would like to request a hard copy please send an email to ukwritten.queries@rcplondon.ac.uk with the subject line Application Request**. Please state your name, postal address and examination you wish to enter.

24 kb 18kb 3 kb
24 kb
24 kb
21 kb

Candidates are requested to visit the official site of Royal College of Physicians for the latest

MRCP Home PLAB Home IELTS info

AIPPG™ All rights reserved 2001 onwards



MRCP Forum

Recommended

MRCP part 2 written (Member of Royal colleges of physicians)

MRCP part two exam: Written Examination **HOME**

Part 1 The Part 2 examination is held through the three Royal Colleges and

various centres throughout the world.

Part 2 (written) Part 2 must be completed within **seven** years of passing Part 1. Candidates

must complete Part 2 within seven years of the date of their exempting PACES Info &

qualification. If more than seven years have elapsed since passing Part 1, the (recommended

Part 1 examination can be re-taken. books)

Free question bank Candidates must gain sufficient marks in the written section in order to go

(BOF/SBA) (also forward to PACES. useful for MRCP

part II written) Candidates who fail badly may be recommended to defer re-entry for one or

more examinations.

According to Royal College of Physicans website: The composition of the Free MOCK

Papers is as follows:

Tests

Specialty Number of Questions (+/-2) **Books** Cardiology 10 Dermatology 4 MRCP Links /

Endocrinology and metabolic medicine 10 Contact

Gastroenterology 10 **Information**

Haematology/ Immunology 5 Ads by Google Infectious diseases and GUM 9

MCQ MRCP Neurology/ Ophthalmology/ Psychiatry 11

MRCP Questions

Oncology and palliative medicine 5

Renal medicine 10 **IELTS** Respiratory medicine 10

Rheumatology 6

Therapeutics and toxicology 10

Total 100

A proportion of the questions will be on adolescent medicine and medicine for the elderly.

Your IMG Friendly List

We tell you where to apply. Custom IMG Lists. Free IMG friendly lists.

www.MatchAResident.com

A320,B737, ERJ145,EMB170

JAA / DGCA Type Ratings in Dubai fr14.900Euro incl. Free MCC

www.rjflightacademy.com



AdChoices ▷

New Update to Part 2 Written exam

Updated 8 June 2005

As announced earlier this year, the MRCP(UK) Part 2 Written Examination will consist of three papers from December 2005 (the 2005/3 diet). The Examination will be delivered over the course of two days: Wednesday 7th December 2005 (two 3-hour papers) and Thursday 8th December 2005 (one 3-hour paper).

The timings of the third paper will be released in due course. It is likely that this will take place on the morning of 8th December at the UK centres while being held simultaneously in centres outside the UK.

Each paper will contain approximately 90 questions in the same format and the same distribution of specialties as the current Examination.

To minimise the inconvenience to candidates, details of all examination venues will be publicised as early as possible in order that candidates can make appropriate arrangements.

Examination fees will not increase as a result of this development to the MRCP(UK) Part 2 Written Examination.

Rachael O'Flynn Associate Head, MRCP(UK) Central Office and Head of Operations

Discuss this change here: Forum Link

MRCP Home PLAB Home IELTS info

AIPPG™ All rights reserved 2001 onwards

Candidates are requested to visit the official site of Royal College of Physicians for the latest news



MRCP PACES

(Member of Royal colleges of physicians)

PACES stands for Practical Assessment of Clinical Examination HOME Skills

Part 1

Part 2 (written)

PACES Info & (recommended

3) Useful exam contact information

books)

The process of this exam is best summarized by this image from Royal

Free question bank (BOF/SBA)

College MRCP website

MRCP Forum

Back

Free MOCK **Tests**

Recommended **Books**

MRCP Links /

Contact **Information**

Ads by Google

MCQ MRCP

MRCP Questions

IELTS

1) Exam Process

2) Entry requirements

2) Recommended Books for PACES

paces

Entry requirements

Before candidates can enter the MRCP(UK) Part 2 Clinical Examination (PACES), they must have

:• passed the MRCP(UK) Part 2Written Examination (or have been awarded exemption)

• completed a minimum period of training of two and a half years from the date of graduation given on their diploma of medical qualification.

Not less than 12 months should have been spent in posts involving the care of emergency medical patients, either adults or children

Success in MRCP PACES

Get the right preparation method. Succeed with the correct approach.

www.e-paces.com

Study in the UK in 2011

Apply to study in the UK in 2011 Find Your Course Quickly & Easily StudyLink.com/Study-in-UK

〈 〉

AdChoices D

- Within the last 18 months of this training period
- And within the last five years before the date of taking the MRCP(UK) Part 2 Clinical Examination (PACES).

It would be desirable for candidates to spend a period of at least six months in

a post in which there is a strong emphasis on responsibility for unselected emergency admissions.

Back

PACES Books The following list is a short recommendation for this exam books, the books at the top are more recommended then the books lower down down the order. Happy reading...

Aid to the MRCP Paces: Volume 1 R.E.J. Ryder, Afzal Mir, Anne Freeman

An absolute essential book while preparing for the PACES. There is an initial introduction about systematic examination of various systems and then it plunges headlong into the most common possibilities under station 1,3,5. Its does not give differentials for every station but what it mentions on the 'findings delivery' bit is pure gold!." This exam is passes on how well you can sell your findings". The various anecdotes and experiences of past candidates are excellent and a great reminder of how unpredictable this exam can be. whatever it is, it teaches you the correct things to say when faced with the typical exam patient which is something you would otherwise bump into once in 2years!]. Use it in conjuction with baliga and a good clinical course -it 'll make the exam easily passable. I did-and passed in the first attempt!.



Privacy Information

An Aid to the MRCP Paces: Volume 2 R.E.J. Ryder

A must have book for any candidate who is seriously preparing for the MRCP PACES .Also a life saver for someone who has a lack of time or enough UK experience to be comfortable with the system. The discussion in both the history taking and ethics section is invaluable in daily medical practice. I wish I had this book much earlier!





Privacy Information

250 Cases in Clinical Medicine (MRCP Study Guides)

Ragavendra R. Baliga

A collection of clinical cases arranged by clinical area, emphasising the key diagnostic features of clinical conditions as commonly presented in the short case part of the Final MB examination and the new OSCE-style exam called PACES (Practice Assessment of Clinical Examination Skills) for the MRCP examinations. Also included are likely instructions or commands expected from the examiner for each condition, and the key points which the candidate must tell the examiner.



MRCP 2: Passing the Paces

J. Gray

This title provides the necessary exam preparation for candidates taking the PACES. All areas of the examination are covered in subject order and examination schemes are included for all of these areas. Contains short cases Cardiovascular system, Central Nervous System, Skin, Locomotor, Eye, Endocrine examination, Respiratory and Abdominal System. Also includes sections for Station 2 (History Taking Skills and Station 4 (Communication and Ethics).



Privacy Information

PACES for MRCP: Pt. 2

Paul Jenkins, Philip Kelly, Thomas Powles

PACES FOR MRCP PART 2 Dr Paul Jenkins MA MD MRCP, Dr Philip Kelly MRCP £19.95 280 pages with illustrations Chapters covering all five PACES stations (Respiratory and Abdominal; History taking; Cardiovascular and Neurological; Communication Skills; Skin, Locomotor, Eyes and Endocrine). The MRCP Part 2 Oral and Clinical component was replaced by PACES (Practical Assessment of Clinical Examination Skills) in June 2001. This text aims to match the content and level of difficulty of this examination. It contains chapters that cover all five PACES stations - respiratory and abdominal; history taking; cardiovascular and neurological; communication skills; and skin, locomotor, eyes and endocrine - and presents the ten most common diagnoses in each station. The book presents detailed information on relevant points of examination, summary of presentation, causes of the diagnosis, investigations and brief management. A communication skills chapter contains information on informing patients about diagnosis, relevant features of a disease, complications, prognosis, investigations and management.



Privacy Information

Get Through MRCP: Paces: Pt.2

Eric Beck, S Rehman

With first hand experience of devising and implementing PACES, this title provides comprehensive preparation for the final section of the MRCP (UK) - Part 2: The Five Clinical Stations in the Practical Assessment of Clinical Examination Skills (PACES). Tackling both traditional systems examination stations and the new 'talking' stations of History Taking and Communications Skills/Ethics, a recommended procedure to follow for each station is provided. The examiners' marking sheet and the clinical method being tested, explained and analysed for each station, with explanation of pre-arranged Pass/Fail criteria and the issues surrounding the use of real patients at a station versus surrogate patients. This title also highlights typical avoidable errors and offers advice on time-management, use of questioning techniques, using the referral letter and awareness of GMC guidelines. Role differences in the doctor/patient relationship are also considered for different cultures, worldwide.

Back



PACES contact information

For those seeking further information, please contact the Exams Department:

Edinburgh College

Jo Gibson PACES Co-ordinator, Royal College of Physicians of Edinburgh, 9 Queen Street, Edinburgh, EH2 1JQ Tel:0131 225 7324 Fax:0131 225 2053

Glasgow College

Mrs Sylvia Hynds PACES Co-ordinator, Royal College of Physicians and Surgeons of Glasgow, 242 St. Vincent Street, Glasgow, G2 5RJ Tel:0141 221 6072 Fax:0141 248 3414

London College

PACES Candidate Office, Royal College of Physicians of London, 11 St. Andrews Place, Regent's Park, London, NWI 4LE Tel:020 7935 1174 Fax:020 7486 4514

Back

MRCP Home PLAB Home IELTS info

<u>AIPPG™</u> All rights reserved 2001 onwards

Candidates are requested to visit the official site of Royal College of Physicians for the latest news

AIPPG

MRCP Part 1 Books (Member of Royal colleges of physicians)

HOME Books for part 1

Part 1 Specific MRCP 1 preparation books

Part 2 (written)

Standard text books for Internal Medicine (reviewed by AIPPG)

PACES Info & (recommended books)

Specific MRCP 1 preparation books

Free question bank (BOF/SBA)

1) Philip Kalra: Essential Lists for MRCP: This is the only book that we recommend, in addition to standard texts & our forum discussions. To purchase the book see below

MRCP Forum

As a reviwer on AMAZON writes

Free MOCK
Tests

Recommended Books (part 1)

MRCP Links /
Contact

Contact Information

Ads by Google

MCQ MRCP

MRCP Questions

MRCP 1 Courses

"This is a surprisingly good book for the MRCP I exams. It distills the most relevant facts in an easy to read format. If you are preparing for the MRCP I and you have little time (as most of us), you definitely need this book.

My suggestions for those preparing for the Part I:

- 1. Begin with the Color Atlas and Text of Clinical Medicine by Charles Forbes, et al. This book will gently introduce you to the whole of clinical medicine without taxing your brains.
- 2. Continue with the Essential Revision Notes for MRCP. **Read it at least 2 or 3 times**. It is only 660 pages, and shouldn't take that much time to read.
- 3. Begin practice questions, and ensure you practice MANY questions, checking up difficult cases from the reference books (e.g. Oxfords or Harisson's). A good source of questions is the onexamination.com
- 4. Round up your revision with the Essential Revision Notes, and
- 5. Confidently sit for the exams. Your chances of passing are well above 90%."

Other books you may purchase:



Your IMG Friendly List


We tell you where to apply. Custom IMG Lists. Free IMG friendly lists.

www.MatchAResident.com

Success in MRCP PACES

Get the right preparation method. Succeed with the correct approach.

www.e-paces.com





AdChoices ▷

Privacy Information

Standard Medicine Text books (Internal Medicine)

- 1) <u>CMDT</u>
- 2) Harrisons internal medicine
- 3) Kumar & Clark
- 4) Davidsons
- 1) Current Medical Diagnosis and Treatment: The concise and time saving alternative for the Bible of Internal medicine (harrisions). If one reads a particular topic from this book, he /she would get a fair idea of the topic in a lesser amount of time spent. This book has fast emerged as an alternative for Harrisons / Davidsons for final year medical students.

Pitfalls: Symptomatology is not covered very well in this book, pathology and microbiology components are kept to a minumum. Lack of diagrams / illustrations make remembering a bit difficult. If one gets the hang of the book then it is easy.

Advantages: Updated yearly unlike all other commom medicine books, extensive index (unlike Davidsons). The text font size is larger than Harrisions. **Specially recommended** in this book: Endocrinology(superb), Blood (short and sweet), HIV, latest therapy guidelines.

Recommendation: Use this book in conjunction with Davidsons for easy remembering.



2) Harrisons Principles of Internal Medicine (2 Volumes): This book is commonly referred to as the bible of medical education. Reading this book demands time, energy and devotion; one who is able to do so, succeeds.

The new 16th Edition of this book is coloured, with many new coloured illustrations.

Pitfalls: Reading this text is time consuming, trying to read without revision or in less

time may be counter productive. Key diagrams / illustrations are provided to make this book complete, but they do not compare to easy understanding and memorization of Davidsons diagrams / Tables / Illustrations.

Advantages: Complete book, additional material not required. (But remember that the most complete book of Medicine is Oxfords Text Book of Medicine - 3 Volumes) **Recommended** in this book: GIT, CVS (extensive), Infectious Diseases (though long), Symptomatology (1st 600 pages or so)



Privacy Information Back

3) Kumar & Clark Medicine Book: Good book, recommended by most MRCP candidates, many illustrations and UK centeric descriptions.



Privacy Information

High-Yield USMLE Q Banks

For Step 1 and Step 2 CK only from the FIRST AID Authors!

www.UsmleRx.com

A320,B737, ERJ145,EMB170

JAA / DGCA Type Ratings in Dubai fr14.900Euro incl. Free MCC www.rjflightacademy.com

Study in the UK in 2011

Search UK University Courses Now Find Your Course Quickly & Easily StudyLink.com/Study-in-UK

Back


AdChoices
 Adchoices

4) Davidsons Principles of Internal Medicine: Plently of diagrams, tables, colours, and boxes make memorising or understanding this book a cake walk. The new edition is

multicoulored.

Pitfall: Only basic information is covered, many details would not be found in this book. Index is not extensive and some questions would not be solved by this book.

Advantage: One can understand and remember medical basics in no time using this book. **Recommended** in this text CVS (short and easy to learn), Skin (not for extensive



study), All boxes and tables for exam purposes.

Privacy Information

Back

Candidates are requested to visit the official site of Royal College of Physicians for the latest news

MRCP Home PLAB Home IELTS info

AIPPG™ All rights reserved 2001 onwards

AIPPG

MRCP Links

HOME Ads by Google

Part 1 MCQ MRCP

MRCP Questions

Part 2 (written) MRCP 1 Courses

PACES Info & (recommended

books)

Free question bank (BOF/SBA)

Links useful for (Membership of royal college of physicians) candidates.

1) Royal College of Physicians (Click here)

2) MRCP official website (Click here)

3) Exam Regulations 2005 version (click here) (1 MB file pdf version)

MRCP Forum

Free MOCK
Tests

Recommended Books

MRCP Links /

Contact Information

Online CPR Course

Nationally Recognized CPR Course. Register Now & Get Certified Today! www.CPRToday.com

Success in MRCP PACES

Get the right preparation method. Succeed with the correct approach. www.e-paces.com



AdChoices D

- 4) BMJ Careers articles on MRCP (new window) 1 2 3
- 5) AMAZON MRCP Books section click here

We will be pleased to add all your MRCP related links here, mail to mrcplinks [!at] aippg [!dot]com with your site details.

MRCP Home PLAB Home IELTS info Terms of use / Disclaimer

AIPPG™ All rights reserved 2001 onwards



Radiology mock test (PGI pattern) 24 qns 20 min

1) "Egg shell" clasification is seen to:

Choose 2 of the following options.

Bronchiolitis

Silicosis

Ca. bronchus

Sarcoidosis

Histoplasmosis

2) What is atomic number:

One answer only.

Proton

Electrons + protons

Protons + neutrons

Protons + protons

3) Honeycombimg of lung in C.X.R. is seen in:

Choose 3 of the following options.

R.A.

T.B.

Scleroderma

Carcinoma

Interstitial lung disease

4) A 2 year old boy suffering from leukaemia following are the x-ray finding:

Choose 3 of the following options.

Osteolytic lesion in flat bones

Metaphysical osteoporosis

Periostial new bone formation

Osteosclerosis of long bone

Transverse line of dark bands below the growth plate

5) "Milliary shadows" on chest X-ray is seen in:

Choose 4 of the following options.

Tuberculosis

Rheumatoid Arthritis

Pneumoconiosis

COPD

Metastasis

6) Tumors that are sensitive to chemotherapy:

Choose 3 of the following options.

Lymphoma

Germ cell tumor

Leukaemia

Choriocarcinoma

7) Artificial radioisotopes:

Choose 2 of the following options.

Radium

Uranium

Plutonium

Iridium

Cobalt

8) Caldwell-Lue view (occipito-frontal) can visualise :

Choose 2 of the following options.

Sphenoid sinus

Nasal bone

Maxilary sinus

Ethmoid

Frontal sinus

9) In a CT scan at the level of celiac trank, following structures will be seen:

Choose 3 of the following options.

Pancreas

Gallbladder

Inferior vena cava

Duodenum

Portal vein

10) All isotopes are used for thyroid except:

Choose 2 of the following options.

I-131

I-123

I-122

I-125

I-129

11) Radium emits which of the following radiations:

Choose 3 of the following options.

Alpha rays

Beta rays

Gamma rays

X-rays

Neutrons

12) Decubitus view is useful in diagnosisng:

Choose 2 of the following options.

Pleural effusion

Pleural effusion with dependent hemithorax

Pericardial effusion

Middle lobe consolidation

13) Hypertranslucency of lung unilaterally is seen on all except:

One answer only.

Pneumothorax

Resection of mammary gland

Pulm art. obstruction

Pneumonectomy

14) Enhancement in MRI in basal ganglia & thalamus is seen in :

One answer only.

Rabies

Herpes simplex encephalitis

Lymphocytic choriomeningitis

Creutzfeldt Jakob disease

15) X-ray finding of ostemyelitis within 8 day is :

One answer only.

Cystic swelling

Soft tissue swelling

New bone formation

Sequestrum formation

16) Radiological findings of scurvy are A/E:

One answer only.

Epiphyseal widening

Metaphyseal porosis

Metapyseal infarction

Pelkan spur

17) Splaying and cupping of the metaphysis is seen in :

One answer only.

Rickets

Scurvy

Paget's disease

Lead poisoning

18) Feathery appearance in jejunum is due to :

One answer only.

Valvulae conniventes

Haustrations

Luminal gas

Vascular network

19) The intensity of colour in Doppler is determined by :

One answer only.

Direction flow

Velocity of flow

Strength of returning echo

None of the above

20) Piezoelectric cystals are made use of in:

One answer only.

MRI

USG

CT

All

21) Best view to diagnose pneumothorax:

One answer only.

Lateral oblique

PA view in full expiration

PA view in full inspiration

AP view in full expiration

22) Prophylactic intracranial irradiations are given in :

Online Radiology mock tests pg usmle free

One answer only.

Small cell Ca of lung Testicular Ca

Ca breast

Ca stomach

23) Ultrasonography of umbilical artery is done to know about:

One answer only.

Heart beat

Gastational age

Fetal weight

Fetal maturity

24) Lytic lesion in skull are seen in following except:

One answer only.

Multiple myeloma Metastasis ca bronchus

Thalassemia

Ca prostate

This test has been created at AIPPG.COM

Test ©AIPPG.com 2001-5 All Rights Reserved worldwide.

AIIMS section PLAB section FORUMS



AIPPG.com Mock PG© test section. This test below was devloped by AIPPG.com More tests will be added regularly.

ALL INDIA PRE PG MOCK PG TEST

100 Questions, 1 hrs AIPPG.com

1) A	foot has x, y	& z , tarsal.	metatarsal &	pharvngeal	bones respect	ivelv. x. v	& z represent :
------	---------------	---------------	--------------	------------	---------------	-------------	-----------------

One answer only.

- a) 7,5 & 14
- b) 6, 5 & 12
- c) 7, 5 & 12
- d) 7, 4 & 14

2) Optic nerve is associated with:

One answer only.

- a) Telencephalon
- b) Diencephalon
- c) Mesencephalon
- d) Melencephalon

3) Vein draining into cavernous sinus is :

One answer only.

- a) Basal vein
- b) Deep Middle Cerebral
- c) Great Cerebral Vein
- d) Superficial Middle Cerebral Vein

4) Myoclonus (Involuntary movement) is associated with:

- a) Caudate
- b) Putamen

l india pg mock test for janua	ry exam 2003 pre pg aippg
c) Subthalamus	
d) Reticular formati	on
5) Subdural & Epidural	Hematomas are x & y respectively. x & y represent :
One answer only.	
a) Arterial & Venou	is
b) Venous & arteria	
c) Both arterial	
d) Both venous	
6) Triangular projection	of Ethmoid bone that acts as the anterior attachment of the falx cerebri :
One answer only.	
a) Crista galli	
	lesser wing of sphenoid
c) Jugam of sphenoi	
d) Cribiform plate	
7) Hydroxyethyl starch	is a:
One answer only.	
a) Vasodilator	
b) Inotrope	
c) Plasma expander	
d) Diuretic	
8) Anenploidy is due to	
One answer only.	
a) Non disjunction a	at meiosis
b) Mosaicism	
c) Deletion	
d) Translocation	

c) Keratin d) Elastin			
4) Glucose is synthesised from	all except :		
One answer only.			
a) Glycerol			
b) Palmitate			
c) Pyruvate			
d) Amino acids			
15) Normal stool fat is :			
One answer only.			
a) < 6gm / day			
b) < 7gm / day			
c) < 8gm / day			
d) < 9gm / day			
200 Clothing factor not found in 200 answer only. a) II b) VII c) VIII d) X	liver is:		
(7) Glycophorin is seen in :			
One answer only.			
a) Erythrocytes			
b) Enterocytes			
c) Hepatocytes			
d) I remarala a areta a			
d) Lymphocytes			

18) Repeated stimulation of pain receptors causes increase in pain because of :

One answer only.

- a) Decrease receptive field of summation
- b) Increased threshold frequency
- c) Decreased reflex time
- d) Wind up which is an increment in EPSP

19) Transection of pyramids at lower end of medulla causes all features except :

One answer only.

- a) Spasticity
- b) Brisk tendon reflexes
- c) Incoordination
- d) Involuntary movement

20) pH = 7.2; PO2 = 65; PCO2 = 50; HCO3 - = 20; B.E = 8, cause is:

One answer only.

- a) Metabolic acidosis
- b) Respiratory acidosis
- c) Respiratory with metabolic acidosis
- d) Respiratory alkalosis with compensated met. acidosis

21) Neuronophagia is seen in:

One answer only.

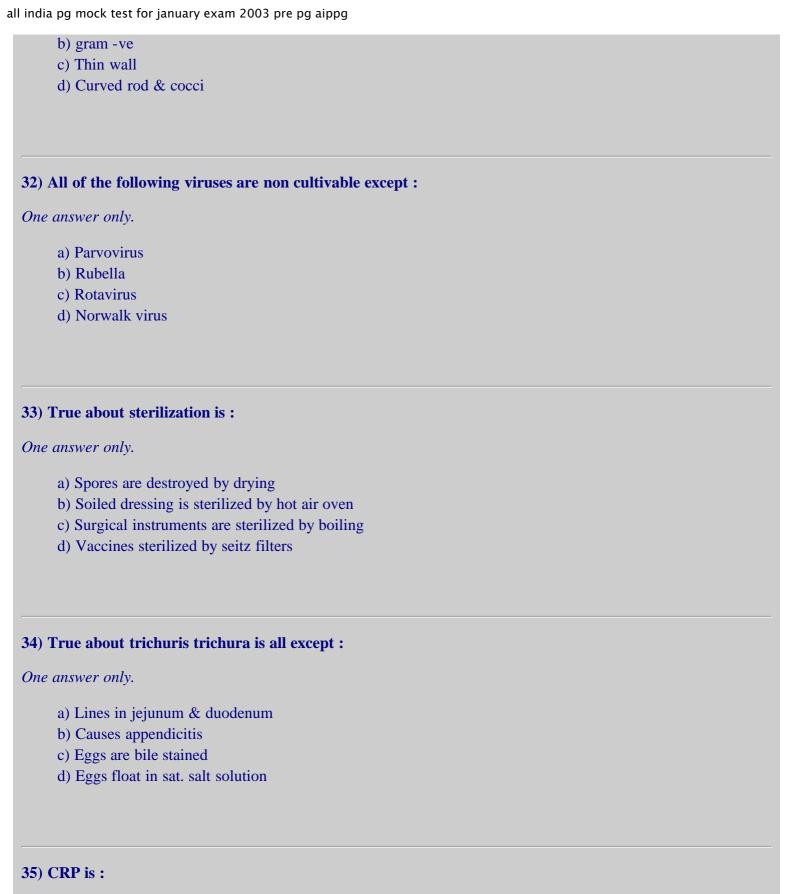
- a) Amebic meningitis
- b) Poliomyelitis
- c) T.B. meningoencephilitis
- d) Cerebral Malaria

22) "Worst headache of my life" is associated with:

- a) Trigeminal neuralgia
- b) Brain tumour

One answer only.

a) Strict aerobe



d) Detected by precipitation reaction with carbohydrate antigen

One answer only.

a) An antibody

b) Derived from pneumococcus

c) Increased in penumococcus infection

- maia pg mock test for jamaary exam 2003 pre pg aippg
36) Malignant transformation in Gastric ulcers is about :
One answer only.
a) 2 - 3% b) 4 - 5% c) Not related at all d) 5 - 6%
37) Angiodysplasia is most common in :
One answer only.
a) Ascending colon
b) Transverse colon
c) Descending colon
d) Rectum
38) Most common site of bleeding from angiodysplasia :
One answer only.
a) Ascending colon
b) Transverse colon
c) Descending colon
d) Rectum
39) True about Wiskott Aldrich Syndrome is all except :
One answer only.
a) Platelet < 30,000 / ml & small
b) IgM, isohemaglutinins, normal IgG & low CD8+ count (in 61%)
c) IgE & IgA - normal or elevated
d) Corticosteroids & Immunosuppressant drugs for treatment in WAS
40) Wilms syndrome is associated with all except :

One answer only.

a) Paternal occupation

d) Prevent activation of complement cascade

45)	Islet cell	lesions in	type 1	D.M are	followir	ig exce	pt:
-------------	------------	------------	--------	---------	----------	---------	-----

One answer only.

- a) Inflammation
- b) Loss of beta cells
- c) Amyloidosis (70%)
- d) Fibrosis

46) Features favouring Crohn's disease are:

One answer only.

- a) Rectum involvement
- b) Cobblestone appearance
- c) Thin intestinal wall
- d) Crypt abscess

47) All are 2's of Meckel's diverticulum except:

One answer only.

- a) 2% poplin
- b) 5cm long
- c) 2 feet from colon
- d) Always in < 2yrs old when symptomatic

48) What is the useful function of nitrogen in the body:

One answer only.

- a) Prevents atelectasis
- b) Decreases rate of combustion
- c) Delays alveolar collapse
- d) All of the above

49) Ventilation perfusion ratio is max in :

53) All are autosomal dominant except:

- a) Marfan's Syndrome
- b) Ehlors Danlos Syndrome
- c) Retinoblastoma
- d) Tay Sach's

54) True regarding Scurvy is:

One answer only.

- a) Skeletal changes can never develop in infants
- b) Retrobulbar, subarachnoid & intracerebral hemorrhages can occur
- c) Collagen synthesis in normal
- d) Anemia is uncommon

55) Mausoni & S. japonicum infections have :

One answer only.

- a) Pseudopolyps may form in colon
- b) Surface of the liver is bumpy
- c) Pipe stem fibrosis
- d) All of the above

56) Ewing's sarcoma resembles :

One answer only.

- a) Lymphoma
- b) Rhabdomyosarcoma
- c) Oat cell carcinoma
- d) All

57) Ewing sarcoma true is:

One answer only.

- a) Cells are rich in fat
- b) t (8; 14)
- c) Arises in diaphysis flat bones
- d) t (11; 22)

58) Antikshaw cells

a) Purine analogb) Pyramidine analog

d) Alkylating agent

c) Methyl Hydrazine derivative

http://www.aippg.com/aippg_mock_2003.htm[12/09/2011 19:05:23]

india pg mock test for january exam 2003 pre pg aippg	
63) Succimer is :	
One answer only.	
a) Antineoplastic	
b) Antiseptic	
c) Chelator	
d) Organic solvent	
64) Penicillamine is used in all except :	
One answer only.	
a) Cu, Hg & pb poisoning	
b) Cystinuria	
c) RoA	
d) Alcoholic cirrhosis	
 65) Drug of choice for cl. Difficle infection: One answer only. a) Metronidazole oral b) Metronidazole i.v. c) Vancomycin oral d) Vancomycin i.v. 	
66) Drug of choice for Camphylobacter jejuni:	
One answer only.	
a) Ciprofloxacin b) Erythromycin	
c) Clindamycin d) Chloramphenicol	
d) emoramphemeor	
67) Which is the best time for administration of antibiotics in high risk	L.S.C.S:
One answer only.	
The unarren only.	

http://www.aippg.com/aippg_mock_2003.htm[12/09/2011 19:05:23]

b) Irreversibility binds to the same site as agonist

a) Causes a shift of Dose response curve to right with depression of max effect

c) Pseudoirreversibility binding also causes non competitive antagonism d) EC50 for the agonist increases linearly with the conc. Of antagonist

72) Allosteric effect:

One answer only.

- a) Binds to a different site
- b) Can be inhibitory
- c) Can be stimulatory
- d) Is not saturable

73) Following are side effects of ACE inhibitors except:

One answer only.

- a) Fetopathic effect
- b) Neutropenia
- c) Glycosuria
- d) Hypokalemia

74) ACE inhibitors cause teratogenicity when taken in :

One answer only.

- a) 8th week
- b) 1st trimester
- c) 2nd trimester only
- d) 2nd & 3rd trimester

75) Differentiation between T cells & B cells is by all of the following except:

One answer only.

- a) T cells from SRBC or E rosette
- b) B cells form EAC rossette
- c) B cells have CD3 receptors
- d) B cells have surface immunoglobulins

76) All are used in Ag - Ab complex except :

india pg mock test for january exam 2003	- r· e e
a) Van der Waal's forcesb) Ionic bonds	
c) Covalent bonds	
d) H bonding	
, ,	
77) HIV gene coding for core :	
One answer only.	
a) Gag	
b) pol	
c) Env	
d) vpu	
78) Which of the following complem	ment components is chemoattractant :
One answer only.	
a) C3a	
b) C4a	
c) C5a	
d) C3b	
79) A biopsy should be sent to path	ology in which of the following modes:
One answer only.	
a) Fixed in formalin	
b) Fixed in Alcohol	
c) Fresh in saline	
d) Frozen	
80) Following are differences between	een s.k & t - PA except :
One answer only.	
a) Selective for fibrin clot	
b) Produces plasminemia	
c) Reduces mortality	
d) Causes allergic reaction	

81)	Which of	f the foll	owing d	loesn't have	consistent	influence o	n the	Transition	temperature	of Membrane
Tn	ı :									

One answer only.

- a) Cholesterol
- b) Saturated fatty acids
- c) Unsaturated fatty acids
- d) Integral membrane proteins

82) Maximum permeability through Lipid bilayer is for :

One answer only.

- a) Na+
- b) Glucose
- c) Urea
- d) Indole

83) Shepherd crook deformity is seen in:

One answer only.

- a) Osteopetrosis
- b) Fibrous dysplasia
- c) Rheumatoid arthritis
- d) Osteoarthritis

84) Dead bone in osteomyelitis is:

One answer only.

- a) Periosteal reaction
- b) Cloaca
- c) Involucrum
- d) Sequestrum

85) Tom smith arthritis is:

- a) Arthritis of knee in Infants
- b) Athritis of Hip in infants
- c) Arthritis in Tuberculosis
- d) Form of Rheumatoid arthritis

86) All are seen in congenital syphilis except:

One answer only.

- a) Periostitis
- b) Metaphysitis
- c) Dactylitis
- d) Epiphysitis

87) Charcot joints include:

One answer only.

- a) Destruction of bone
- b) Dense bone
- c) Deformity
- d) Debris

88) Sausage digit is seen in:

One answer only.

- a) Tuberculosis
- b) Psoriasis
- c) Rheumatoid arthritis
- d) Reiter disease

89) The least common association of kussumal's sign among the following is :

- a) Severe right sided heart failure
- b) Right ventricular M.I.
- c) Tricuspic stenosis
- d) Cardiac tamponade

90) A 55yrs old male, chronic smoker, known diabetic for 5 years has presented in casualty with history of chest pain for past 90 minutes radiating to lower jaw with diaphoresis & uneasiness. ECG reveals ST depression in leads V2-5 with T wave inversion. His CPk - MB levels are 7 times the normal. All of the following are indicated except:

One answer only.

- a) Nitroglycerin infusion
- b) Oxygen therapy
- c) Streptokinase
- d) Metoprolol

91) The diffusion capacity measured as DLco is decreased in all except :

One answer only.

- a) Emphysema
- b) Bronchial asthma
- c) Interstitial lung disease
- d) Primary pulmonary hypertension

92) The commonest pathological variety of carcinoma lung in patients of asbestosis is :

One answer only.

- a) Squamous cell carcinoma
- b) Bronchoalveolar carcinoma
- c) Adenocarcinoma
- d) Large cell carcinoma

93) A 30yrs old alcoholic male has developed sudden attack of high fever, rigors, cough and foul smelling sputum of 2 weeks duration. On examination there is dullness with bronchial breathsound in right mammary area. Skiogram chest reveals single rounded opacity with no fluid level in Right mid zone. The likely diagnosis is:

- a) Infected hydatid cyst
- b) Amoebic lung abscess
- c) Bronchiectasis
- d) Nectrotizing pneumonia

94) All of the following are features of Reno vascular hypertension except:

One answer only.

- a) Hypokalemia
- b) Mild proteinuria
- c) Loss of cortico medullary differentiation
- d) Abdominal bruit

95) A 22yrs old male, known case of Focal glomerulosclerosis has presented to you with history of reduced urine output, rapid breathing & swelling feet for last 10days. On examination patient is mildly anaemic. Indications of doing a dialysis in the patient include all except:

One answer only.

- a) B urea of 150% mg
- b) Severe hyperkalemia refractory of medical therapy
- c) A pericardial rub
- d) Severe metabolic acidosis

96) Renal osteodystrophy is associated with all except:

One answer only.

- a) Rugger jersey spine
- b) Hypoparathyroidism
- c) Hypocalcemia
- d) Hyperphosphatemia

97) A 35yrs old male suddenly vomits 300ml of blood. On examination he is not jaundiced, abdomen is slightly distended, soft & not tender. Liver is not palpable but spleen is palpable 3cm below costal margin. There is no shifting dullness and bowel sounds are increased on auscultation. The likely diagnosis is:

- a) Acute gastric erosion
- b) Chronic duodenal ulcer
- c) Carcinoma stomach
- d) Esophageal varices

gonads. The likely nutrient deficiency in this child will be:	
One answer only.	
a) Zinc	
b) Copper	
c) Proteins d) Selenium	
99) Which of the following vaccines is not contraindicated in a pregnant female: a) German measles	S
One answer only.	
b) Measles	
c) Hepatitis B	
d) Mumps	
100) All of the following may be useful in DDT poisoning except:	
One answer only.	
a) Phenobarbitone	
b) Gastric lavage	
c) Atropine d) Purgatives	
u) Fulgatives	
101) Characteristic features of a ' Standard Normal Curve' are all except :	
One answer only.	
a) It is bell shaped	
b) The standard deviation is zero	
c) The mean, mode & median all coincide	
d) The area under the curve is 1	
Test devloped at <u>AIPPG.com</u> Technical Section with help from Leicester University UK.	
Test WEB Version ©AIPPG.com 2002-3 All Rights Reserved worldwide.	

100) All of the following may be useful in DDT poisoning except:

One answer only.

- a) Phenobarbitone
- b) Gastric lavage
- c) Atropine
- d) Purgatives

101) Characteristic features of a 'Standard Normal Curve' are all except:

One answer only.

- a) It is bell shaped
- b) The standard deviation is zero
- c) The mean, mode & median all coincide
- d) The area under the curve is 1

Test devloped at <u>AIPPG.com</u> Technical Section with help from Leicester University UK.

Test WEB Version ©AIPPG.com 2002-3 All Rights Reserved worldwide.

AIIMS section PLAB section ALL INDIA PG 2003 SECTION

AIPPG

Ophthalmology mock test (PGI pattern) 24 qns 20 min

1) Crocodile tears are seen in:

One answer only.

Frey's syndrome

Conjunctivitis

Lacrimal tumour

Abnormal VII nerve regeneration

2) Dislocation of lens is seen in:

One answer only.

Trachoma

Diabetes mellitus

Homocystinuria

Turner's syndrome

3) Amblyopia is treated by:

Choose 3 of the following options.

Optical correction

Occlusion

Orthoptic excercise

Pleoptic exercise

4) Snow ball is evaluated by:

Choose 2 of the following options.

Pars planitis

Sarcoidosis

Juvenile RA

Taxoplasmosis

Fuch's lesion

5) In preoperative assessment of cataract patient following is to be done:

One answer only.

Axial length of cornea

Corneal thickness

Keratometry

Thickness of the lense

Corneal curvature

6) Herpes zoster ophthalmicus is predictor of :

Choose 3 of the following options.

Leukemia

Lymphoma

HIV

Disseminated T.B.

Metastasis

7) Refractive power of eye depends upon mainly following factor/factors:

Choose 2 of the following options.

Lens

Cornea

Vitreous haemorrhage

Aq. humours

Axial length of the eye

8) Treatment of Presbyopis:

One answer only.

LASIK

Concave lens

Convex lens

Radial keratotomy

9) In angle-closure glaucoma, treatment given to fellow eye is :

Pilocarpine eyedrops

Atropine

LASER iridectomy

Trabeculoplasty

Physostigmine eyedrops

10) In a young patient presenting with recurrent vitreous hemorrhage, diagnosis is :

One answer only.

Eale's disease

CRVO

Proliferative retinopathy

Coat's disease

Episcleritis

11) In NIDDM, fundus examination is done:

One answer only.

At the time of diagnosis years after diagnosis At diagnosis and years after diagnosis At years

12) Corneal epithelium is composed of:

One answer only.

Stratified keratinized epithelium Stratified non- keratinized epithelium Columnar epithelium Pseudostratified epithelium Transitional epithelium

13) Common complications of IOL lens are except:

One answer only.

Corneal dystrophy

Glaucoma

Anisocoria

Mascular edema

14) Horner's syndrome, all are true except:

One answer only.

Unilateral loss of sweating

Enophthalmos

Mydriasis

Ptosis

15) Cobble stone appearance is seen in :

One answer only.

Spring catarrh

Trachoma

Phlyctenular keratitis

Fasciculat ulcer

16) Yag laser is used in:

One answer only.

Retinal detachment

Diabetes

After cataract

Refractive errors

17) Christmas tree cataract is seen in:

One answer only.

Down's syndrome

Rubells

Myotonic dystrophy

Diabetes

18) Bull's eye retinopathy is seen in:

One answer only.

Chloroquine

Methanol

Ethambutol

Steroids

19) Refractive condition of the eye at birth is:

One answer only.

Hypermetropia of D

Myopia of D

Hypermetropia of D

Myopia of D

20) Mascular eema is caused by all except:

One answer only.

Microancurysm

Cap dilatation

Neovascularization

None

21) Berlin's oedema is due to:

One answer only.

Blunt injury

Penetrating injury

Sympathetic ophthalmia

Congenital glaucoma

22) Treatment of congenital cataract is:

One answer only.

Needling and aspiration

Intracapsular extraction

Free Ophthalmology mock tests exams pg usmle
Extracapsular extraction
Cryotherapy

23) Sympathetic ophthalmitis results due to:

One answer only.

Penetrating injury of eiliary body

Uveitis

Glaucoma

Trachoma

24) Drug used in glaucoma is:

One answer only.

Propranolol

Atenolol

Timolol

Pindolol

This test has been created at AIPPG.COM

Test ©AIPPG.com 2001-5 All Rights Reserved worldwide.

AIIMS section PLAB section FORUMS

value="3"> Pindolol

This test has been created at AIPPG.COM

Test ©AIPPG.com 2001-5 All Rights Reserved worldwide.

AIIMS section PLAB section FORUMS



AIPPG

UPSC MCQ MOCK TEST Question Paper: 24 Questions, 30 Minutes

1) Which one of the follwing statements regrading medullary carcinoma of thyroid in correct?

One answer only.

- 1. Total thyroidectomy is curative
- 2. It is TSH dependent
- 3. Radioactive iodine is useful in the treatment.
- 4. Chemotherapy and total thyriodectomy are curative

2) Richter's hernia is commonly associated with

One answer only.

- 1. Direct Inguinal hernia
- 2. Femoral hernia
- 3. Indirect inguinal hernia
- 4. Obturator hernia

3) Gastric acid output is influenced by all teh following homones except

One answer only.

- 1. Gastrin
- 2. Thyroxin
- 3. Somatostain analogue
- 4. Parathormone

4) Revised trauma score accounts for

- 1. Respiratory rate
- 2. Chemotherapy and surgery
- 3. Endoprostshesis
- 4. Oesophagectomy

5) Pan retinal photocoagulation is indicated in

One answer only.

- 1. Age-related macular degeneration
- 2. Proliferative diabitic retinopathy
- 3. Central artery occulusion
- 4. Central seros retinopathy

6) In a patient on anticoagulant therapy, the INR is maintained at

One answer only.

- 1. 1.5 to 2.5 times the normal
- 2. 2.5 to 3.5 times the normal
- 3. 3.5 to 4.5 times the normal
- 4. 4.5 to 5.5 times the normal

7) Piecemeal necrosis on liver biopsy is characterised of

One answer only.

- 1. Acute viral hepatitis
- 2. Primary sclerosing cholangitis
- 3. Cirrhosis of liver
- 4. Chronic active hepatitis

8) Which of the follwing is a loop diuretic

One answer only.

- 1. Hydrochlorothiazide
- 2. chlorthalidon
- 3. Triamterene
- 4. Furosemide

9) Which one of teh following originates from T-cells?

- 1. Burkitt's Lymphoma
- 2. Hairy cell Leukemia
- 3. Mycosis fungoides
- 4. Follicular Lymphoma

10) The most common form of extrasalivery gland involvement in mumps is

One answer only.

- 1. Encephalomyelitis
- 2. Pancreatitis
- 3. Aseptic meningitis
- 4. Oophoritis

11) Dementis is a feature of

One answer only.

- 1. Scurvy
- 2. Thiamine deficiency
- 3. Porphyria
- 4. Pellagra

12) Incubation period of syphillis is

One answer only.

- 1. 29 to 42 days
- 2. 14 to 28 days
- 3. 7 to 13 days
- 4. 1 to 6 days

13) "Astasia-abasia" refers to

- 1. Choreoathetotic gait
- 2. Vestibular gait
- 3. Hysterical gait
- 4. Sensory ataxic gait

14) A 20 years old woman is seen for p	rimary amenorrhoea.	She is short, has p	oorly developed	breasts and a
webbed neck. Her chromosome pattern	n is most likely to be			

One	answer	only.

- 1. XY
- 2. XO
- 3. XXY
- 4. XYY

15) The time period between entry of infection in a host and maximal infectivity of that host is the

One answer only.

- 1. Incubation period
- 2. Serial interval
- 3. Generation time
- 4. period of communicability

16) The daily requirement of vitamin-E in an adult is related to the intake of

One answer only.

- 1. Essential amino acids
- 2. Total proteins
- 3. Essential acids
- 4. Total fats

17) The incubation period of rabies is

One answer only.

- 1. Tow weeks
- 2. Two months
- 3. Two Year
- 4. Varible

18) Which one of the following is an expample of minor mental illness?

- 1. Schizophrenia
- 2. Paranoia
- 3. Manic deressive psychosis
- 4. Psychoneurosis

19) Annual infection rate in TB is the percentage of

One answer only.

- 1. Persons converted from tuberculine negative to positive
- 2. New case of tuberculosis
- 3. Sputum positive cases
- 4. Radiological cases

20) The most likely clincal diagnosis is

One answer only.

- 1. Acute rheumatic fever
- 2. Juvenile rheumatiod arthritis
- 3. phogenci arthritis
- 4. henoch-Schlnein purpura

21) Cataract in newborn is seen in

One answer only.

- 1. Congenital rubella
- 2. Human papilloma virus infection
- 3. Herpes simplex virus infection
- 4. Toxoplasmosis

22) Increased FSH leval in an azoo spermic male indicates

- 1. Testicular atrophy
- 2. Hypothalamic failure
- 3. Cyrptochidism
- 4. Hypospadias

23) The most likely diagnosis is

One answer only.

- 1. Ectopic pregnancy
- 2. Twisted ovarian cyst
- 3. Appendicaular abscess
- 4. Pelvic endometrioma

24) A 3 year old child is able to perform all of the following activities except.

One answer only.

- 1. Climbing stairs with alternate feet
- 2. Riding a tricycle
- 3. Cursive writing
- 4. Copying a circle

Test devloped at <u>AIPPG.com</u> Mock tests Section with help from Leicester University UK.

Test ©AIPPG.com 2002-3 All Rights Reserved worldwide.

All Feedback for Mock tests may be sent to mocktests@aippg.com

AIIMS section PLAB section MOCK tests HOME Page ut type="hidden" name="A23" value="52293332">

Test devloped at <u>AIPPG.com</u> Mock tests Section with help from Leicester University UK.

Test ©AIPPG.com 2002-3 All Rights Reserved worldwide.

All Feedback for Mock tests may be sent to mocktests@aippg.com

AIIMS section PLAB section MOCK tests HOME Page



Manipal PG Mock Test MAHE:24 Questions, 30 Minutes

1) Treaement of choice Tinea infection of nail is

One answer only.

- 1. Griseofulvin+fluconazole
- 2. Zinc Oxide.
- 3. Nystatin
- 4. Itraconazole

2) Neurotransmitter at the sympathic Ganglion is

One answer only.

- 1. ACh
- 2. Adrenaline
- 3. Noradrenaline
- 4. Dopamine

3) ANP acts through

One answer only.

- 1. Membrane
- 2. Soluble cGMP
- 3. cAMP
- 4. None

4) Mechanism of Action (MOA) of Nitric Oxide is

- 1.cox 1 inhibition
- 2. cox 1 inhibition
- 3. lipo-oxygenase
- 4. phospholise

5) Drugus useful in Chloroquim resistant malaria are a/e

One answer only.

- 1. Mefloquin
- 2. Primaquin
- 3. Quinine
- 4. Halofantrine

6) Which of the follwing is not true about renal pathology is SLE in pregnancy.

One answer only.

- 1. MCD
- 2. Focal Proliferative
- 3. Diffuse prliferative
- 4. Diffuse membranous GN

7) Myosis is

One answer only.

- 1. Maggots seen is nose
- 2. Maggots in the anus
- 3. Inflammatory disease of nose
- 4. Necrotic inflammatin with maggots in ear

8) Call-exner bodies are seen in

One answer only.

- 1. Granulose cell tumor
- 2. Brener's tumor
- 3. Cysadenoma
- 4. Gynandroblastoma

9) Litzman's obliquity is

- 1. Posterior asynclitism
- 2. Anterior asynclitism
- 3. Lateral asynclitism
- 4. Naegler's obliquity

10) Bunion is

One answer only.

- 1. Fluid filled enlarged bursa over the bony prominences
- 2. Tumor of sesamoid bone
- 3. Infected Bursa
- 4. Blood filled bursa

11) Spring catarrh is characterized by

One answer only.

- 1. White ropy discharge
- 2. Thin purulent discharge
- 3. Thick purulent discharge
- 4. Serous dis.

12) Skin test for ecchinococcus is

One answer only.

- 1. Casoni test
- 2. Frei's test
- 3. Disk test
- 4. Kveim test

13) Blood stain of humun origin is tested by

- 1. Preciptin test
- 2. Heamin crystal test
- 3. Haemochromogen test
- 4. Benzidine test

14) MC complication of acute appendicitis is

One answer only.

- 1. Wound infection
- 2. Appendicular mass
- 3. Subphrenic abscess
- 4. Perforation

15) Double barr body are seen in

One answer only.

- 1. XX
- 2. XY
- 3. XXY
- 4. XXX

16) Autosomal dominant a/e

One answer only.

- 1. Hereditary spherocytosis
- 2. Von Willebrand's ds
- 3. Hemochromatosis
- 4. Familial hypercholestrolemia

17) Karyotype in klinefilter's syndrome

One answer only.

- 1. XY
- 2. XXY
- 3. XO
- 4. XX

18) Erysepelas is caused by

lanipal PG Mock Test	
1. Viruses	
2. Staph. aureus	
3. Pseudomonas	
4. Streptococcus	
19) Mc. cause of infective endocarditis	
One answer only.	
1. Staph. aureus	
2. Staph albus	
3. Streptococcus pyogenes	
4. Streptocuccus viridans	
20) Drug used to treat ascariasis are a/e. One answer only.	
1. Albendazole	
2. DEC	
3. Piperazine4. Pyrantel pamoate	
4. I yranter pamoate	
21) Polydiaxanone is absorbed in how many days.	
One answer only.	
1.7	
2. 21	
3. 100	
4. 250	
22) Hypoglycemia in newborn is defined as the blood sugar level below (in mg %)	
One answer only.	

1. 30 2. 40 3. 50 4. 55

23) Wheat is deficient in

One answer only.

- 1. Tryptophan
- 2. Leucine
- 3. Methonine
- 4. Threonine

24) Ossicular lever ratio is

One answer only.

- 1.1.1:1
- 2. 1.3 : 1
- 3. 1.2 : 1
- 4.1:1

Test devloped at <u>AIPPG.com</u> Mock tests Section with help from Leicester University UK.

Test ©AIPPG.com 2002-3 All Rights Reserved worldwide.

All Feedback for Mock tests may be sent to mocktests@aippg.com

AIIMS section PLAB section MOCK tests HOME Page



PGI MOCK TEST 24-09-2003 24 QUES 30 MIN

1) Regarding oxytocin:

Choose 3 of the following options.

- 1. Secreted by anterior pituitary
- 2. Acts on myoepithelial cells of breast
- 3. Causes contraction of uterus during labour
- 4. May cause retention of water
- 5. Has sympatholytic activity

2) Hepatic infarcts are seen in:

Choose 4 of the following options.

- 1. Eclampsia
- 2. Chronic venous congestion
- 3. Budd-Chiari syndrome
- 4. Shock
- 5. Extraphepatic biliary atresia

3) Regarding galactosemia:

One answer only.

- 1. Defect in galactose-1-phosphate uridyl transferase
- 2. Autosomal dominant
- 3. Mental retardation
- 4. Defect in epimerase
- 5. Causes galactosuria

4) Genomic imprinting is associated with:

Choose 4 of the following options.

- 1. Silencing of paternal allele
- 2. silencing of maternal allele
- 3. Angelman syndrome

- 4. Parder Willi syndrome
- 5. Gonadal mosaicism

5) In DiGerorge syndrome, there is:

Choose 4 of the following options.

- 1. Neonatal tetany
- 2. Increased susceptibility to fungal infections
- 3. Absence of B and T cells
- 4. Thymic hypoplasia
- 5. Fallot's tetrology

6) Sarcoma botryoides is:

Choose 2 of the following options.

- 1. Seen in vagina
- 2. Grape-like clusters seen
- 3. Seen in elderly women
- 4. An adenoma
- 5. Has familial occurrence

7) Which is true of thyroid ca:

Choose 2 of the following options.

- 1. follicular type is most common
- 2. Anaplastic type has the worst prognosis
- 3. More common in females
- 4. Presents as painful swelling in neck
- 5. Thyroid function tests are abonrmal

8) Which of the following factors contribute to the development of duodenal ulcers:

Choose 3 of the following options.

- 1. Gastric acid
- 2. Alcohol abuse
- 3. Prostaglandins
- 4. Smoking

9) Regarding cadevaric spasm, which of these are true:

Choose 3 of the following options.

- 1. Affects only a group of muscles
- 2. Occurs immediately after death
- 3. Occures 6 hrs after birth
- 4. Involves involuntary muscles
- 5. Can't be produced by any methods after death.

10) Rhysiological changes of pregnancy include:

Choose 2 of the following options.

- 1. Insulin levels increase
- 2. Increased BMR
- 3. Hypothyrodism
- 4. GH decreases
- 5. Blood volume decreases

11) Regarding neurofibromatiosis type II which of the following are true:

Choose 4 of the following options.

- 1. Leisch nodules are seen
- 2. Gene located on chromosome 22
- 3. Multiple cafe-au-lait spots are seen
- 4. Acoustic neuroma is associated
- 5. Posterior capsular lenticular opacity seen

12) A patient presents with history of weaknes and pallor. Which of the following could be his features

Choose 3 of the following options.

- 1. Decreased leukocyte alkaline phosphatase
- 2. Hypocellular marrow
- 3. Thrombosis of veins at unusual sites
- 4. Decreased LDH
- 5. Arterial thrombosis

13) Ebstein -Barr virus is associated with:

Choose 4 of the following options.

- 1. Ca nasopharynx
- 2. Burkitt's lymphoma
- 3. ca cervix
- 4. Hodgkin's disease
- 5. infectious mononucleosis

14) Regarding Helicobacter pylori:

Choose 2 of the following options.

- 1. transmitted by oral fecal route
- 2. most common site is duodenum
- 3. less common in developing countries
- 4. cause of gastric adenocarcinoma

15) True of tumor markers is/are:

One answer only.

- 1. useful in prognsis of particular tumor
- 2. increase in levels indicates absence of disease
- 3. may be useful in screning
- 4. undetectable levels indicates absence of disease
- 5. correlate well with tumor size

16) Regarding pneumocystis carinii pneumonia:

One answer only.

- 1. interstitial involvement
- 2. eosinophils seen in broncho alveolar lavage
- 3. productive cough
- 4. aerosolized pentamidine decreases risk of extrapulmonary spread
- 5. frothy material seen in alveoli

17) Small vessels are involved in:

Choose 2 of the following options.

- 1. takayasu's arteritis
- 2. PAN
- 3. kawasaki's disease
- 4. SLE
- 5. Temporal arteritis

18) Regarding ca larynx:

Choose 4 of the following options.

- 1. Most common site is glottis
- 2. most common age group is 60-70 yrs
- 3. mostly adenocarcinoma
- 4. mostly sq. cell ca
- 5. associated with smoking

19) Normal liver microscopy is a feature of:

Choose 3 of the following options.

- 1. wilson's disease
- 2. dubin johnson's syndrome
- 3. gilbert's syndrome
- 4. crigller najjar syndrome
- 5. rotor's syndrome

20) Regarding Bell's palsy:

Choose 3 of the following options.

- 1. does not respont to steroids
- 2. 7th nerve is most commonly involved
- 3. now herpes virus is the suspected etiology
- 4. most common cause
- 5. most commonly follows

21) ulcers in duodenum occurring 4 wks after burns are k/a :

- 1. sushing's ulcers
- 2. curling's ulcers

- 3. false stress ulcers
- 4. none of the above

22) True of nephrogenic diabetes insipidus is/are:

Choose 2 of the following options.

- 1. ADH receptors are not sensitive
- 2. associated with SIADH
- 3. serum ADH levels may be normal
- 4. urine is hyperosmolar
- 5. autosomal dominant

23) Diseases caused by arboviruses include:

One answer only.

- 1. yellow fever
- 2. J apanese encephalitis
- 3. trench fever
- 4. epidemic typhus
- 5. dengue

24) Contrast materials used in MRI include:

Choose 2 of the following options.

- 1. iodine
- 2. gadolinium
- 3. iopanoic acid
- 4. rhodamine
- 5. DTPA

25) Crescent foamtion in glomeruli is a feature of :

Type your answer in the textarea below.

Test devloped at <u>AIPPG.com</u> with help from Leicester University UK. Test ©AIPPG.com 2002-3 All Rights Reserved worldwide.

AIIMS section PLAB section ALL INDIA PG 2003 SECTION

type="hidden" name="Q24Answer3" value="evxoiovyopapwypysywyoympsyayxymyzyayly">

Test devloped at <u>AIPPG.com</u> with help from Leicester University UK. Test ©AIPPG.com 2002-3 All Rights Reserved worldwide.

AIIMS section PLAB section ALL INDIA PG 2003 SECTION

AIPPG

ANATOMY MCQ Mock Test 24 Questions/ 20 min.

1) The membranous gap separating the region between the foetal skull bones is called as:

One answer only.

Fontanels

Wormain bones

Sutures

Ostia

2) The external ear develops from which of the following:

One answer only.

1st branchial arch

2nd branchial arch

1st branchial cleft

2nd branchial cleft

3) Which of the following group of lymph nodes drain the upper and outer quadrant of breast:

One answer only.

Deltopectoral nodes

Anterior pectoral nodes

Psterior pectoral nodes

Apical group

4) Of the following which one is false:

One answer only.

Vermis-coordinating and programming of muscular activities.

Spinocerebellum-receives proprioceptive input and motor plan from cortex.

Floculonodular lobe-equilibrium and learning induced changes.

Neocerebellum-planning and programming movements.

5) Which of the following types of collagen fiber is characteristic of hyaline cartilage matrix?

One	answer only
	Type I
	Type II
	Type III

Type IV

6) Which of the following is true regarding epidermis?

One answer only.

Basement membrane is formed by type IV collagen Capillaries go through gap junctions

Zona occludans is at the basal portion

In zona adherance action filaments connect adjacent cells through microtubules

7) The structure which passes behind the inguinal ligament is :

One answer only.

Femoral branch of genitofemoral nerve Saphenous vein Psoas major Superficial epigastric vein

8) The artery which can be palpated under the mandible near the angle of jaw is:

One answer only.

Facial

Lingual

Maxillary

Ascending pharyngeal

9) In myocardial infarction there is radiation of pain along the left upper limb. This is due to nerve:

One answer only.

Left vagus

Left phrenic

Left recurrent laryngeal

Left intercostobrachial

10)	Oculomotor nerve	looves the skull	through	which	of the follow	wing
LU)	Oculomotor nerve	ieaves the skuii	tnrougn	wnich (ot the tollov	<i>x</i> ıng

One answer only.

Optic canal Superior orbita fissure Inferior orbital fissure foramen magnum

11) The fundus of gall-bladder is in the angle between lateral border of right recius abdominis and which costal cartilage?

One answer only.

6th

7th

8th

9th

12) Taste from the posterior one third of tongue is provided by which of the following nerve?

One answer only.

Glossoopharyngeal

Facial

Vagus

Hypoglossal

13) Loss of sensations from posterior one-third of tongue occurs in lesions of which nerve?

One answer only.

Vagus

Glosso pharyngeal

Chorda tympani

Lingual nerve

14) All of following are branches of descending thoracic aorta except:

One answer only.

Posterior intercostal artery Subcostal artery Left subclavian artery Left bronchial artery

15) Stapedius muscle is supplied by which of the following nerves:

One answer only.

Maxillary

Auditory

Facial

Mandibular

16) In lateral medullary syndrome(Wallenberg) the lesion is in :

One answer only.

Medial lemniscus

Trigeminal nucleus

Pyramidal tract

Spinal tract of trigeminal

17) The quadrilateral space is bounded by the following structures except:

One answer only.

Deltoid

Surgical neck of humerus

Long head of triceps

Teres major

18) Facial nerve has all the following components except:

One answer only.

Special visceral efferent

General visceral efferent

General visceral afferent Special visceral efferent

19) Which of the following statements about portal vein is false?

One answer only.

The hepatic artery and bile dent lie anterior to its upper part
It is formed by union of superior mensenteric and splenic veins
It ascends posterior to the neck of pancreas and the superior part of duodenum
It ends by dividing into hepatic veins

20) Nucleus in brain common to IX, X and XI cranial nerves :

One answer only.

Nucleus solitarius

Nucleus ambiguus

Dentate nucleus

Red nucleus

21) Structures that pass posterior to the flexor retinaculum of the wrist include A/E:

One answer only.

Flexor digitorium superficialis tendons

Median nerve

Anterior interosseous nerve

Ulnar nerve

22) Distance between upper incisors and gastroesophageal junction is :

One answer only.

15 cm

25 cm

40 cm

60 cm

23) Arterial branches which supply the head and neck of the femur is/are:

Choose 2 of the following options.

Medial circumflex artery Lateral circumflex artery Profunda femoris artery Obturator artery Ext. femoral artery

24) Lymphatic drainage of clitoris is to:

Choose 2 of the following options.

Gland of Cloquet Superficial inguinal lymph nodes Deep inguinal lymph nodes Obuturator nodes Para-aortic nodes

This test has been created at AIPPG.COM

Test ©AIPPG.com 2001-5 All Rights Reserved worldwide.

AIIMS section PLAB section FORUMS IELTS

AIPPG

Orthopaedics (PGI) Mock Test 24 Questions/ 20 min.

1) A 18 year old boy presented in OPD wiht Lt mono articular knee pain. Possible is/are:

Choose 2 of the following options.

Gout

Osteoarthitis

R.A.

Reiter's disease

Gonococcal arthritis

2) True about non-ossifying fibroma of bone:

Choose 3 of the following options.

Present until 3rd & 4th decade

Eccentric

Prominent sclerotic margin

Histologically giant cell with areolar tissue

Metaphyseal lesion

3) Bone forming tumors are:

Choose 3 of the following options.

Osteosarcoma

Osteoid osteoma

Giant cell tumour

Osteoblastoma

Chondrosarcoma

4) True about carpel tunnel syndrome:

Choose 2 of the following options.

Paraesthesia of the lateral 2 fingers Atropy of the thenar eminence Atropy of the hypothenar eminence Claw hand Tinel sign is positive

5) Traumatic dislocation of epiphysial plate of femur occurs:

Choose 2 of the following options.

Medially

Laterally

Posteriorly

Rotationally

Anteriorly

6) Avascular vecrosis is seen in:

Choose 2 of the following options.

Sickle cell disease

Thalassemia

Polycytheinia

Hyperparathyroidism

7) Chordoma commonly involves:

Choose 3 of the following options.

Dorsal spine

Clivus

Lumber spine

Sacrum

Cervical spine

8) True regarding acute osteomyelitis in a child:

Choose 3 of the following options.

Diagnosis by X-ray is 8-10 days after onset There is diffuse tenderness at the site Antibiotic therapy sould be at least for 4 weeks Salmonella is the most common cause

9) Mallet finger is due to avulsion of extensor tendon of:

Proximal phalanx Middle Phalanx Distal Phalanx Metacarpals

Any other phalanx

10) Osgood Schlatters disease affects:

One answer only.

Upper tibia

Lower tibia

distal femur

Proximal femur

Patella

11) Seen in B/L congenital hip dislocation is/are:

Choose 3 of the following options.

Short Strature
Wandering acetabulum
Waddling gait
Lumbar lordosis

12) Trendelenberg test is done for :

Choose 2 of the following options.

Perforators

Saphenofemoral junction incompetence

DVT

Pulmonary embolism

13) Treatment of # with intraarticular extension is/are A/E:

One answer only.

Excision of the joint

Arthrodesis

Traction

Intramedullary nailing POP

14) Tophi in gout are seen in a/e:

One answer only.

Articular cartilage

Joint capsule

Synovium

Muscles

Skin

15) Paget's disease of bone commonly affects:

Choose 3 of the following options.

Skull

Vertabra

Plevis

Phalanges

Humerus

16) True about Ewing's sarcoma is all except :

Choose 2 of the following options.

5% cases reveals t(11-22)

Arise from medullary cavity of tubular bone

Arise from diaphysis

N-myc chromosome

17) Blount's disease is:

One answer only.

Genu valgus

Tibia vera

Flat foot

Genu recurvatum

18) Shepherd crook's deformity is seen is:

One answer only.

Achondroplasia

Gaucher's disease

Hypothyroidism

Fibrous dysplasis

19) MC cause of genu valgum is:

One answer only.

Trauma

Rickets

Polio

Scurvy

20) Pointing finger is seen in:

One answer only.

Ulnar N palsy

Median N palsy

Ulnar and median N palsy

Radial N palsy

21) Onion peel appearance is seen in:

One answer only.

Osteosarcoma

Ewings sarcoma

Osteoclastoma

Osteochondroma

22) Progressive stiffening of a joint is seen in:

Peri-arthritis of shoulder Osteochondritis Gout Ankylosis

23) Calcification of intervertebral disc occurs in :

Choose 2 of the following options.

Ankylosing spondylitis Alkaptonuria Osteomalacia Neurofibroma

24) Spina ventosa is caused by:

One answer only.

Tuberculosis

Leprosy

Metastasis

Spine deformity

This test has been created at AIPPG.COM

Test ©AIPPG.com 2001-5 All Rights Reserved worldwide.

AIIMS section PLAB section FORUMS

orthopaedics MCQ's Test

AIPPG

Orthopaedics (PGI) Mock Test 24 Questions/ 20 min.

1) True regarding mandibular fracture is :

One answer only.

Some infection is harmless Aim is to get good occlusion Open reduction is better Always do wiring

2) Pain along hip, back of thigh and loss of sensation along the lateral border of foot and decreased ankle jerk, site of lesion is:

One answer only.

L4-5

K5-S1

L3

L1-T12

Metacarpals

3) Carpal tunnel syndrome, all are seen except:

One answer only.

Loss of sensation over middle finger Opponens pollicis atrophy Flexor pollicis Brevis atrophy Adductor pollicis atrophy

4) TMJ idslocation false is:

One answer only.

Forward displacement of condyle Rx is downward and backward push Causes pain None of the above

5) Weakest part of mandible is:

One answer only.

Subcondylar part

Coronoid process

Angle

Neck of condyle

6) Definitive diagnosis for blow out # of orbit is by:

One answer only.

CSF rhinorrhoea

Loss of vision

Tear drop sign

Fracutre of sphnoid sinus

7) X-ray appearance of malignancy are following except:

One answer only.

Sclerotic margins

Soft tissue mass

Periosteal elelvation

Cortical destruction

8) Not sensitive to pain:

One answer only.

Synovial membrane

Articular cartilage

Muscle

Periosteum

9) In cervical rib following are seen except:

One answer only.

Cervical rib palpable

Ischaemic pain of muscles Atrophy of muscles Radial pulse not palpable

10) Von rosen splint is used in:

One answer only.

CDH

CTEV

Fracture shaft of femur

Fracture tibia

11) Vitamin required for collagen synthesis is :

One answer only.

Vitamin C

Vitamin E

Vitamin A

Viamin D

12) Fracture of talus may give rise to:

Choose 2 of the following options.

Avascular necrosis of body

Avascular necrosis of neck

Avascular necrosis of head

OA ankle

13) CTEV is caused by all except:

One answer only.

Neurological disorder

Idiopathic

Spina bifida

Cubitus varus

Arthrogryposis multiplex

14) Treatment of # long bone is/are reduction & immobilization with:

Choose 4 of the following options.

Nails

Fixation plates

External fixators

Tension band wiring

Intramedullary fixators

15) All are common with elbow dislocation except:

One answer only.

Myositis ossificans progressiva median N palsy Brachial artery injury Volkmann's contracture

16) Commonest dislocation of shoulder is:

One answer only.

Subcoracoid

Subacromial

Supraacromial

Posterior

17) Caffey's disease is:

One answer only.

Chronic osteomyelitis in children Osteomyelitis of jaw in children Infantile cortical hyperostosis Renal osteodystrophy

18) X-ray in atlanto-axial dislocation should be taken in which position:

Flexion

Extension

Neutral

Open mouth view

19) Underlying patholgy of CDH is:

Choose 3 of the following options.

Small femoral head

Shallow acetabulum

Short neck of femur

Rotation of femur

20) Usual site of Tubercular bursitis:

One answer only.

Prepatelar

Subdeltoid

subpatellar

Trochanteric

None

21) All are the predisposing factors of osteogenic sarcome except:

One answer only.

Paget's disease of bone

Radiation

Viral infection

Bone infarction

22) True about ganglion:

Choose 2 of the following options.

common in volar aspect Seen adjacent to tendon sheath Communicates with joint cavity and tendon sheath It is Unilocular

23) Tardy unlar nerve palsy caused by:

Choose 2 of the following options.

Supracondylar #
Lateral condylar #
Olecranon #
Intercondylar #
Distal radio-unlar dislocation

24) Which of the following is true regarding rickets:

Choose 2 of the following options.

Increased alkaline phosphatase Hyperphosphatemia Hypophosphaturia Craniotabes Hypercalciuria

This test has been created at AIPPG.COM

Test ©AIPPG.com 2001-5 All Rights Reserved worldwide.

AIIMS section PLAB section FORUMS

Answer1" value="52293332">

This test has been created at AIPPG.COM

Test ©AIPPG.com 2001-5 All Rights Reserved worldwide.

AIIMS section PLAB section FORUMS

AIPPG

Biochemistry 24 Ques. / 20 min.

1) Formation of ammonium ions to remove the excess acid in urine is produced by which of the following enzymes:

One answer only.

Glutaminase

Glutamate pyruvate transaminase

Glutamate dehydrogenase

Carboxylase

2) Which of the following amino acids un-dergoes hydroxylation and is involved in the formation of collagen:

One answer only.

Proline

Tryptophan

Phenylalanine

cystiene

3) The long chain fatty acids are transmitted across the inner membrane of mitochondria by :

One answer only.

Acyl carrier protein carnitine

Carmine

Glycoprotein

None of the above

4) Restriction endonuclease is used in :

One answer only.

Recombinant DNA technology

For splicing DNA

For genetic engineering

None of the above

5) Chromosome 5 is associated with:

One answer only.

Ulcerative colitis Familial adematosis polyposis Crohn's disease

Down's syndrome

6) Heme synthesis true is:

One answer only.

ALA synthesis is catalysed by thiamine pyrophosphate Ferochelatase is inhibited by lead variegate porphylia is due to deficiency of uroporphyrin synthase Protoporphyrin oxidase is a cytosolic coenzyme

7) In respiratory cycle regarding ATP formation by oxidative phosphorylation true is A/E:

One answer only.

Inhibited by oligomycin
Binds to molecular oxygen
Takes place on the matrix side of mitochondria
facilitated through protons

8) Polymerase chain reaction is used for :

One answer only.

Amplification of human DNA
Detecting RNA
Detecting DNA
To breack dsDNA to ssDNA

9) In metobolism of hydrogenperoxide by catalase and peroxidase, the latter requires which of the following

One answer only.

GSH

GSSG NADH NADPH

10) Which of the following is true about vit. K?

One answer only.

Increases bleeding tendencies in the newborn Synthesized by intestinal bacteria It prevents thrombosis Increases coagulation time

11) The organism used for the first time and commonly used in recombinant DNA technology is :

One answer only.

Proteus

Pneumococcus

E.coli

Shigella

12) The Refsum's disease in which there is accumulation of phytanic acid is due to defect of:

One answer only.

Alpha-oxidation

Beta-oxidation

HMG-CoA lyase deficiency

Carnitine palmitoyl transferase I deficiency

13) Enzyme deficient in Gaucher's disease is ;

One answer only.

Beta-galactosidase

Beta-glucosidase

Sphinomyelinase

Ceramidase

14) Initiator codon is:

One answer only.

AUG

UGA

UAA

UAG

15) True about action of dinitrophenol is :

One answer only.

Does not allow electron transport chain to continue, and no production of ATP

Allows ETC to continue. No production of ATP

Does not allow ETC to continue, but there is production of ATP

Allows ETC to continue and production of ATP continues

16) The process in which amino group of the amino acid is transferred to the keto acid and the keto group of the keto acids transferred to the amino acid is called:

One answer only.

Transamination

Trans amidination

Deamination

Decarboxylation

17) Conversion of proline to hydroxyproline is by :

One answer only.

Proline hydroxylase

Reverse hydroxylation

Post translation induction

Vit. C mediated hydroxylation

18) In which of the following conditions anion gap is not found?

Renal fubular acidosis Uraemic acidosis Respiratory acidosis Diabetic ketosis

19) In Nieman Picks disease enzyme deficient is :

One answer only.

Beta-galactosidase

Beta-glucosidase

Sphingomyclinase

Cerebrosidase

20) Which of the following is not a heme protein?

One answer only.

Cytochrome oxidase

Peroxidase

Catalase

NADH reductase

21) In which type of hyperlipidaemia cholesterol is increased but triglyceride is normal?

One answer only.

Familial combined(mixed)hyperlipidemia Familial hyperchylomicronemia Familial hypercholesterolemia All of the above

22) HMG CoA reductase is the rate limiting enzyme in synthesis of :

One answer only.

Low molecular weight triglycerides cholesterol High molecular weight triglycerides Chylomicrons

23) Fe" in hemoglobin molecule is stabilized by :

One answer only.

Polar bond Nonpolar bond Lonic bond Coordination linkages

24) Which one of the enzyme deficiency is correctly paired?

One answer only.

Farbers-Alpha galactosidase Gauchers-Beta glucosidase Nieman pick-Beta galactosidase Fabrys disease- Sphingomyelinase

This test has been created at AIPPG.COM

Test ©AIPPG.com 2001-5 All Rights Reserved worldwide.

AIIMS section PLAB section FORUMS

AIPPG

AIIMS MOCK TEST FIVE 24 QUES 30 MIN

11	XX71. • . 1.	. C 41	C 11	· NIOT	1	• 41	•		4 1	
1)	which	of the	fallowing	16 N() I	hateranzae :	with	increase i	n in	traccranial	nreccure
•,	* * 111011	or the	TOHO WILLS	10 110 1	absociated	** 1 C11	mer case i		ucci aiiiai	pressure

One answer only.

- 1. Increase in blood pressure
- 2. Respiratory depression
- 3. Techycardia
- 4. Deterioration of consciousness

2) Which of the following is TRUE about autoclaving

One answer only.

- 1. It kills micro organisms by denaturation of proteins
- 2. Presence of air is good for the killing of organisms
- 3. It is best for oils and jellys
- 4. Kills all organisms except HIV

3) Histology of Ewing's sarcoma shows small round cells. These cells are filled with which of the following -

One answer only.

- 1. Iron
- 2. Fat
- 3. Mucin
- 4. Glycogen

4) A farmer rearing sheep, presented with complaints of fever and weakness for the last one month. There is generalized lymphadenopathy. There was also associated hepatomegaly. Biopsy of liver showed non-caseating granuloma. These are most likely due to infection with-

- 1. Brucella melitenesis
- 2. Brucella canis
- 3. Francisella tularensis
- 4. Yersinia pestis

5)	What	is t	he	number	of	FRU	units	per	district	-
----	------	------	----	--------	----	------------	-------	-----	----------	---

One answer only.

- 1.10-03
- 2.01-06
- 3.07-09
- 4. 10-12

6) Crossed oculomotor palsy is seen in occlusion of

One answer only.

- 1. Anterior cerebral artery
- 2. Middle cerebral artery
- 3. Posterior cerebral artery
- 4. Superior cerebral artery

7) Dietary triglycerides are transported by

One answer only.

- 1. Chylomicrons
- 2. LDL
- 3. VLDL
- 4. HDL

8) A patient receiving allopurinol requires dose reduction of

One answer only.

- 1. 6 mercaptopurine
- 2. Cyclophosphamide
- 3. Azathioprine
- 4. Climetidine

9) In India the commonest cause of juvenile onset of DM is

One answer only.

- 1. MODY
- 2. Fibrocalcific pancreatopathy
- 3. Gall stones
- 4. IDDM

10) The drug that inhibits uterine contractility causing pulmonary edema is

One answer only.

- 1. Ritrodrin
- 2. Nifedipine
- 3. Indomethacin
- 4. Atabusin

11) What is the cause of hyperurecemia and gout in glucose 6 phosphatase deficiency

One answer only.

- 1. Inadequate conversion of glucose 6 phosphatase to glucose
- 2. More formation of pentose
- 3. Increased glycogen
- 4. Impaired degradation of free radicals

12) Most common site of Lentigomaligna is

One answer only.

- 1. Face
- 2. Trunk
- 3. Sole of foot
- 4. Palms

13) In which of the following parts of fallopian tube does ectopic pregnancy is carried for longest time?

- 1. Interstitium
- 2. Isthmus
- 3. Ampulla
- 4. Cornua

14) Crude	hirth	rate is	calculated	hv	considering	the	population as	measured	on
17	Cluuc	m	1 att 18	Carculateu	D.y	constacting	unc	population as	, incasurcu	. 011

One	answer	oni	ly.
One	answer	on	ŀу

- 1. 1st Jan
- 2. 1st March
- 3. 1st July
- 4. 1st September

15) Most common tubercular infection of eye is

One answer only.

- 1. Phlyctenular conjunctivities
- 2. Koeppe's nodules
- 3. Retinopathy
- 4. Choroiditis

16) Source of energy to heart is/are:

One answer only.

- 1. Glucose
- 2. Glycogen
- 3. Fatty acid
- 4. Ketone body

17) Which of the following is NOT a contact poison:

One answer only.

- 1. Abate
- 2. Paris green
- 3. BHC
- 4. Pyrethrum

18) Earliest local anaesthetic used was:

One answer only.

- 1. Lignocaine
- 2. Xylocaine
- 3. Cocaine
- 4. Mepivacaine

19) "Z" plasty is done in all, EXCEPT:

One answer only.

- 1. Post burn contracture
- 2. To increase linear length
- 3. Release of congenital band
- 4. To change the direction of scar

20) Flash blacks are seen with:

One answer only.

- 1. LSD
- 2. Cocain
- 3. Opiate
- 4. Amphetamine

21) The allotropic form of carbon that conduct electricity is:

One answer only.

- 1. Coke
- 2. Coal
- 3. Diamond
- 4. Graphite

22) Origin of ovary is from:

- 1. Wolffion duct
- 2. Genital duct
- 3. Genital ridge
- 4. Genital tubercle

23) All are labile cells, EXCEPT:

One answer only.

- 1. Bone marrow
- 2. Gut cells
- 3. Hepatocytes
- 4. Skin cells

24) Concentration of chlorine required to kill cyclops is :

One answer only.

- 1. 0.5 ppm
- 2. 1.0 ppm
- 3. 3.0 ppm
- 4. 5.0 pp,

Test devloped at <u>AIPPG.com</u> with help from Leicester University UK . Test ©AIPPG.com 2002-3 All Rights Reserved worldwide.

AIIMS section PLAB section ALL INDIA PG 2003 SECTION



AIIMS MOCK TEST SIX 24 QUES 30 MIN

1) Enzyme generating urea is :	
One answer only.	
1. Aspertate	
2. Urease	
3. Arginase	
4. Ornithine decorboxylase	
2) Calcified hydatid cyst is most common in	:
One answer only.	
1. Liver	
2. Brain	
3. Spleen	
4. Lung	
3) Which is NOT a hepatic inducer :	
One answer only.	
1. Phenytoin	
2. Alcohol	
3. Rifampicin	
4. Tolbutamide	
4) Sensitivity is :	
One answer only.	
1. True positive	
2. True negative	
3. False positive	

4. Falsi negative

5)	CNS	menifestations	are	seen	with	:
~,			ui c		* * 1 C11	

One answer only.

- 1. Taenia saginata
- 2. Taenia solium
- 3. toxoplasma gondii
- 4. Fasciola hepatica

6) Purkinje cell in the cerebellum is:

One answer only.

- 1. An interneuron
- 2. The input cell
- 3. A glial cell
- 4. The output cell

7) Dietary fibre contains:

One answer only.

- 1. Pectins
- 2. Starch
- 3. Collagen
- 4. Proteoglycans

8) Herpes virus causes:

One answer only.

- 1. Croup
- 2. Harpangina
- 3. Herpes zoster
- 4. Keratitis

9) Rigor mortis can be simulated by:

- 1. Cadaveric spasm
- 2. Algor mortis
- 3. Adipocere
- 4. Livor mortis

10)	The	diatamas	ar.	~~~4~~~~~~		:4:	f		•		•
10	11116	uistance (ב בע	gastroesor	magear	Junction	шош	upper	ш	1501	15.

One answer only.

- 1. 15 cm
- 2. 25 cm
- 3. 40 cm
- 4. 60 cm

11) Potassium is maximum in:

One answer only.

- 1. Duodenum
- 2. Ilemu
- 3. Stomach
- 4. Colon

12) Bigelow's ligament is at:

One answer only.

- 1. Knee joint
- 2. Shoulder joint
- 3. Hip joint
- 4. Ankle joint

13) Cryptosporidium mainly infects:

- 1. Liver
- 2. Gut
- 3. Lung
- 4. Brain

14) Sum of all square of deviation from mean is:

One answer only.

- 1. Variance
- 2. Mode
- 3. Mean
- 4. Standard deviation

15) Membranous urethra rupture because of :

One answer only.

- 1. Shortest
- 2. Fixity of urethra
- 3. Narrowest part
- 4. Acute angle

16) Co-enzyme used in transmination

One answer only.

- 1. Albinism
- 2. Alkaptonuria
- 3. Phenylketonuria
- 4. Tyrosinemia

17) Antagonist of Benzodiazepine is:

One answer only.

- 1. Nalorphine
- 2. Carbamazepine
- 3. Naloxone
- 4. Flumazenil

18) In 1991 census population > 60 year is :

IIMS MOCK TEST SIX	
1.6%	
2.9 %	
3. 18 %	
2. 9 % 3. 18 % 4. 24 % 19) Delayed rigor mortis occur with which poisoning: One answer only. 1. Mercury 2. Lead 3. Arsenic 4. Strychnine 20) E.N.L. is seen in which type of leprosy One answer only. 1. BT 2. L.L. 3. TT 4. Indeterminate 21) Type of sensation lost on same side, in Brown Sequard syndrome is: One answer only. 1. Pain 2. Touch 3. propioception	
19) Delayed rigor mortis occur v	with which poisoning:
One answer only.	
1. Mercury	
3. Arsenic	
4. Strychnine	
	of leprosy
1. BT	
3. TT	
4. Indeterminate	
21) Type of sensation lost on san	ne side, in Brown Sequard syndrome is:
One answer only.	
1. Pain	
3. propioception	
4. Temperature	
22) Golden hair is seen in poison	nning with:

One answer only.

Copper
 Arsenic
 Mercury
 Lead

23) '	Which	drug h	as wide	therape	utic	index	:
-------	-------	--------	---------	---------	------	-------	---

One answer only.

- 1. Digoxin
- 2. Lithium
- 3. Phenytion
- 4. Penicillin

24) Target of couple protection rate in WHO goal of 'Health for all' by 2000 A.D. is :

One answer only.

- 1.60
- 2.40
- 3.80
- 4. 100

Test devloped at <u>AIPPG.com</u> with help from Leicester University UK .

Test ©AIPPG.com 2002-3 All Rights Reserved worldwide.

AIIMS section PLAB section ALL INDIA PG 2003 SECTION



AIIMS MOCK TEST SEVEN 24 QUES 30 MIN

1) Iron absorption is increased by:

One answer only.

- 1. Fibre diet
- 2. Vitamin C
- 3. Phosphate
- 4. Phytic acid

2) Least susceptible to gonococcal infection is:

One answer only.

- 1. Anterior urethra
- 2. Testis
- 3. Prostate
- 4. Epididymis

3) Malarial pigment is formed by:

One answer only.

- 1. Parasite
- 2. Bilirubin
- 3. Hemoglobin
- 4. Any of the above

4) Selective 5-HT re uptake blocker is :

- 1. Desipramine
- 2. Amitryptiline
- 3. Fluoxetine
- 4. Dothiepin

_		4 •		•		•	
•	Selective	nrofein	IOSS	15	seen	ın	•
~	DOICCUITO		TODD.	10			•

One answer only.

- 1. Coeliac disease
- 2. Giardiass
- 3. Lymphangiectasis
- 4. Tropical sprue

6) Which of the following amino acid is active at neutral pH;

One answer only.

- 1. Histidine
- 2. Glycine
- 3. Arginine
- 4. Aspertic acid

7) Tumor marker for testicular tumor is :

One answer only.

- 1. Beta HCG
- 2. LH
- 3. LDH
- 4. Testosterone

8) Rich source of Ig is:

One answer only.

- 1. Stomach
- 2. Visceral peritoneam
- 3. Small intestine
- 4. Large intestine

9) Most common cancer reported in India is:

- 1. Cancer Cervix
- 2. Cancer breast
- 3. Cancer oral cavity
- 4. Cancer lung

10) Commonest nerve involved in leprosy is:

One answer only.

- 1. Ulner
- 2. Median
- 3. Radial
- 4. Sciatic

11) Pacinian carpuscles transmits:

One answer only.

- 1. Cold
- 2. Heat
- 3. Touch
- 4. Vibration

12) Drug absolutely contraindicated in pregnancy:

One answer only.

- 1. Nifedipine
- 2. Enalapril
- 3. Diazoxide
- 4. Atenolon

13) All are seen in Colle's fracture, EXCEPT:

- 1. Dorsal angulation
- 2. Proximal shift
- 3. Pronation
- 4. Radial tilt

14) Immune tolerance can be induced by:

One answer only.

- 1. Excess antigen
- 2. Excess antibody
- 3. Excess compliment
- 4. Neo-natal thymectomy

15) B/L Ca breast is:

One answer only.

- 1. Lobular
- 2. Pagets
- 3. Medullary
- 4. None of these

16) Splenic artery is a branch of:

One answer only.

- 1. Abdominal aorta
- 2. Superior mesentric artery
- 3. Coeliac trunk
- 4. Renal artery

17) Chloroquine acts on:

One answer only.

- 1. Merozoites
- 2. Blood schizont
- 3. Tissue schizont
- 4. Gametocytes

18) Spermin in semen is detected by:

- 1. Florence test
- 2. Barberio test
- 3. ELISA test
- 4. Agglutination-Inhibition test

19) Daily additional requirement of protein in lactation is:

One answer only.

- 1. 25 gm
- 2. 15 gm
- 3. 35 gm
- 4. 50 gm

20) Which site of carcinoid tumour is least potential for malignancy:

One answer only.

- 1. Lung
- 2. Stomach
- 3. Small Intestine
- 4. Appendix

21) Which of the following is NOT an amide:

One answer only.

- 1. Niclosamide
- 2. Praziquintal
- 3. Albnendazole
- 4. Flubendazole

22) Florence test is done for:

- 1. Semen
- 2. Blood
- 3. Saliva
- 4. Urine

23) Which is NOT a micro-nutrient:

One answer only.

- 1. Iodine
- 2. Vitamin A
- 3. Iron
- 4. Vitamin C

24) Motality in cells is due to:

One answer only.

- 1. Keratin
- 2. Tubulin
- 3. Nucleus
- 4. Cell wall

Test devloped at <u>AIPPG.com</u> with help from Leicester University UK. Test ©AIPPG.com 2002-3 All Rights Reserved worldwide.

AIIMS section PLAB section ALL INDIA PG 2003 SECTION

nput type="hidden" name="Q23Type" value="mcq">

Test devloped at <u>AIPPG.com</u> with help from Leicester University UK. Test ©AIPPG.com 2002-3 All Rights Reserved worldwide.

AIIMS section PLAB section ALL INDIA PG 2003 SECTION



AIIMS MOCK TEST EIGHT 24 QUES 30 MIN

1) Sperm acquires motility in:

One answer only.

- 1. Seminal vesicles
- 2. Epididymis
- 3. Vas deferens
- 4. Prostate

2) Folding of protein chain is due to:

One answer only.

- 1. Amide boand
- 2. Disulphide bond
- 3. Phosphodiestrase bond
- 4. Vancer wall's bond

3) Halofantrine is used for:

One answer only.

- 1. Falciparum malaria
- 2. Visceral leshmaniasis
- 3. Leprosy
- 4. Amoebiasis

4) Vaccine, contraindicated in pregnancy is :

- 1. Rubella
- 2. Typhoid
- 3. Diphtheria
- 4. Hepatitis B

5) Treatogenecity is caused by:

One answer only.

- 1. Vitamin A
- 2. Vitamin E
- 3. Vitamin D
- 4. Vitamin C

6) The level of tracheal bifurcation is :

One answer only.

- 1. T4-T5
- 2. T5-T6
- 3. T6-T7
- 4. T7-T8

7) The osmoreceptors are located in:

One answer only.

- 1. Wall of the area
- 2. Wall of the virus
- 3. Anterior hypothalamus
- 4. Juxta glomeruler apparatus

8) Treatment of the following is NOT pro drug:

One answer only.

- 1. Ergotamine
- 2. Sumitriptan
- 3. Propanolol
- 4. Paracetamol

9) Which is NOT an oncogenic virus

- 1. HTLV-1
- 2. Herpes simplex
- 3. Papilloma virus
- 4. HBV

10) The first permanent tooth is appear is:

One answer only.

- 1. First molor
- 2. Latera inciser
- 3. Upper canine
- 4. First premolor

11) First commited step in glycolysis is catalysed by:

One answer only.

- 1. Glucokinase
- 2. 2,3 D DPG
- 3. Phosphofructokinase
- 4. Hexokinase

12) Stain used to diagnose Reye's syndrome is :

One answer only.

- 1. PAS stain
- 2. Reticulin stain
- 3. Mustein stain
- 4. Oil-O-red stain

13) Vaccine, contraindicated in pregnancy is:

- 1. Tuberculin
- 2. Typhoid
- 3. Influenza
- 4. HBV

14) Wolf's graft is:

One answer only.

- 1. Split thickness graft
- 2. Full thickness graft
- 3. Partial thickness graft
- 4. Myocutaneous graft

15) Malignant hyperthermia is caused by:

One answer only.

- 1. Suxamethonium
- 2. Ether
- 3. Halothane
- 4. Cyclopropane

16) First dose hypotension is caused by:

One answer only.

- 1. Prazosin
- 2. Clonidine
- 3. Sodium nitropruside
- 4. Propanolol

17) Secondary granules in neutrophil is:

One answer only.

- 1. Lactoferine
- 2. Proteolytic enzymes
- 3. Nucleotidase
- 4. Catalase

18) Cyclodevelopmental stage is seen in:

- 1. Malaria
- 2. Filaria
- 3. Plague
- 4. Cholera

19) All are features of primary Tuberculosis EXCEPT:

One answer only.

- 1. Pleural effusion
- 2. Consolidation
- 3. Pulmonary fibrosis
- 4. Lymphadenopathy

20) In polio, triple arthodesis is not done at later stage due to:

One answer only.

- 1. Fusion will not occur if operated early
- 2. Joints are still growing
- 3. Leg will become too short
- 4. Deformity will reccur

21) Encephalitis is caused by:

One answer only.

- 1. HSV-1
- 2. EBV
- 3. Infectious mononucleosis
- 4. CMV

22) Erythesim is seen in poisoning of:

- 1. Mercury
- 2. Lead
- 3. Arsenic
- 4. Atropine

23) Dancing carotid is seen in:

One answer only.

- 1. Thyrotoxicosis
- 2. Hypothyrodism
- 3. AV fistula
- 4. Blow out carotid

24) Cystometric studies is indicated in :

One answer only.

- 1. Neurogenic bladder
- 2. Stress incontinence
- 3. Fistula
- 4. Urge incontinence

Test devloped at <u>AIPPG.com</u> with help from Leicester University UK .

Test ©AIPPG.com 2002-3 All Rights Reserved worldwide.

AIIMS section PLAB section ALL INDIA PG 2003 SECTION



AIIMS MOCK TEST NINE 24 QUES 30 MIN

1) In H.mole, blood cells does not develop because of lack of-

One answer only.

- 1. Primary ectoderm
- 2. Mesoderm
- 3. Trophoblast
- 4. Endoderm

2) Intercavitary radiotherapy is a treatment modality for-

One answer only.

- 1. CA cervix
- 2. CA oesphagous
- 3. CA stomach
- 4. Renal cell carcinoma

3) Weight gain is seen in all, EXCEPT

One answer only.

- 1. Pheochromocytoma
- 2. Insulinoma
- 3. Myxoedema
- 4. Cushing's disease

4) NOT a feature of dementia is:

- 1. Loss of sensorium
- 2. Wearing of dirty cloths
- 3. Forgetfullness
- 4. Loss of neurons in the brain matter

5) Iı	n which	salivary	gland.	calculus	is	most	common-
u,	, .,	. *********	Builvaly	Sidilu	carcaras	10	HIOSE	COMMITTEE

One answer only.

- 1. Parotid
- 2. Submandibular
- 3. Sublingual
- 4. Palatal

6) Local control of blood flow is seen in

One answer only.

- 1. Muscle
- 2. Splanchnic vessels
- 3. Cerebrum
- 4. Skin

7) Red brown post martum staining seen with poisoning with:

One answer only.

- 1. Phosphorus
- 2. Cyanide
- 3. Carbon monoxide
- 4. Aniline dye

8) Incubation period helps in determining all, EXCEPT

One answer only.

- 1. Period of isolation
- 2. period of quarantine
- 3. Identification of source of infection
- 4. Immunisation

9) Amiodarone causes all, EXCEPT -

- 1. Hyperthyroidism
- 2. Pulmonary fibrosis
- 3. Hyper uricemia
- 4. Hypothyroidism

10) Drug of choice for acute congestive glaucoma is -

One answer only.

- 1. 1-2% pilacarpine
- 2. Timolol
- 3. Betaxolol
- 4. Atropine

11) Collection of urine sample of a patient of TB/kidney is done

One answer only.

- 1. In early morning
- 2. 12 hrs urine
- 3. 24 hrs urine
- 4. Any time

12) Vegetable fat differs from animal oil is being-

One answer only.

- 1. More saturated
- 2. More stable
- 3. More atherosclerotic
- 4. Contains less fat soluble vitamin

13) In hypertensive patient having acute uveitis to decrease the IOP which drug is used-

- 1. Pilocarpine
- 2. Lanatoprost
- 3. Iodine
- 4. Timolol

14)	Kienbock's	disease i	s osteonecto	osis of -
-----	------------	-----------	--------------	-----------

One answer only.

- 1. Lunate
- 2. Navicular
- 3. Tibia condyle
- 4. Neck of femur

15) A child with fever & sore throat developed acute cervical lymphadenopathy, most likely investigation to be done is -

One answer only.

- 1. Neck X-ray
- 2. Open biopsy of node
- 3. Radical neck dissection
- 4. Complete hemogram

16) In lipoprotein lipase deficiency which of the following is increase -

One answer only.

- 1. VLDL
- 2. LDL
- 3. HDL
- 4. Chylomicrons

17) Statin induced myopathy is NOT exacerbated by which of the following drugs

One answer only.

- 1. Nicotinic acid
- 2. Enalapril
- 3. Erythromycin
- 4. Clofibrate

18) Median weight of 100 children was 12kgs. The standard Deviation was 3. Calculate the per cent coefficient of varience -

One answer only.

- 1.25 %
- 2.35 %
- 3.45 %
- 4.55%

19) Widmark's formula is used for measurement of blood levels of -

One answer only.

- 1. Benzodiazepine
- 2. Barbiturates
- 3. Alcohol
- 4. Cannabis

20) Which of the following is NOT a myeloproliferative disease -

One answer only.

- 1. Polycythemia rubra vera
- 2. Acute myeloid leukemia
- 3. Chronic myeliod leukemia
- 4. Essential thrombocytosis

21) The structures piercing the clavipectoral faxcia are all EXCEPT

One answer only.

- 1. Cephalic vein
- 2. Thoraco acromial artery
- 3. Lateral pectoral nerve
- 4. Lateral thoracic artery

22) Right parietal lobe lesions cause all the following EXCEPT

- 1. Ideomotor apraxia
- 2. Self neglect
- 3. Gester man's syndrome
- 4. Agraphia

23) in India all are direct causes of maternal mortality EXCEPT-

One answer only.

- 1. Cardiac disease
- 2. Eclampsia
- 3. Hemorrhage
- 4. Abortion

24) All the following viruses cause stomach and colon cancer EXCEPT-

One answer only.

- 1. H pylori
- 2. EB virus
- 3. HBV
- 4. HIV

Test devloped at <u>AIPPG.com</u> with help from Leicester University UK . Test ©AIPPG.com 2002-3 All Rights Reserved worldwide.

AIIMS section PLAB section ALL INDIA PG 2003 SECTION



PGI MOCK TEST 01-10-03 24 QUES 30 MIN

1) Synnetrical multiple lesions are seen in which leprosy:

One answer only.

- 1. border line
- 2. neuritic
- 3. lepromatous
- 4. tubercular

2) Lepromin test is seen on

One answer only.

- 1. 3rd day
- 2. 7th day
- 3. 2nd week
- 4. 4th week

3) Pathogenisis of PNH is

One answer only.

- 1. Intrensic wall defect
- 2. Autoimmune
- 3. Genetic
- 4. Complement against RBC wall

4) Amount of iron required for fetus in pregnancy tenure is

- 1. 1 gm
- 2. 0.1 gm
- 3. 0.3 gm
- 4. 3 gm

E)	NI	nhuatia	grandromo	ia	hannaa	h
(כ	ME	pmrouc	syndrome	12	causeu	υy

One answer only.

- 1. P.falciparum
- 2. P.Vivax
- 3. P.Ovale
- 4. P.malare

6) All are branches of posterior cord of brachial piexus except

Choose 2 of the following options.

- 1. Thoracodorsal N.
- 2. Ulnar N.
- 3. Suprascapular N.
- 4. Axillary N.

7) Most prominant spinous process is of which vertebra

One answer only.

- 1. C6
- 2. C7
- 3. L1
- 4. T 12

8) Decreas in plasma oncotic presure will cause

One answer only.

- 1. Shift of fluid to ICF
- 2. Shift of fluid to ECF
- 3. Shift of fluid from capillaries to interstitum
- 4. None

9) Frost bergs reverse 3 sign.' is seen in

- 1. Periampullary Ca.
- 2. Ca. Head pancreas
- 3. Anular pancreas ca.
- 4. All

10) Circumvallete papillae of tongue are supplied by which nerve

One answer only.

- 1. Glossopharyngeal
- 2. Facial
- 3. Lingual
- 4. Chorda-tympanae

11) Tributaries of cavernouns sinus are a/e

One answer only.

- 1. Superior ophthlamic vein
- 2. Greater cerebral vein
- 3. Inf.cerebral vein
- 4. Inf. Opththalmic vein

12) Physiological jaundice is treated with

One answer only.

- 1. Metaloporphyrin
- 2. Phenobarbitone
- 3. Phototherapy
- 4. None

13) In which Ca. of thyriod treatment with I131 is required for lymphatic secondaries

- 1. Papillary
- 2. follicular
- 3. anaplastic
- 4. medullary

14) Grasping and hosping is seen in damage to which part of brain

One answer only.

- 1. Temporal
- 2. occipatal
- 3. parietal
- 4. frontal

15) Rectal continence is mainly maintained by

One answer only.

- 1. Lissosphincter
- 2. Puborectalis
- 3. Denonvillers facia
- 4. Elastic tissue

16) Nonsynthetic phase I reaction for drug detoxification is

One answer only.

- 1. glucoronidation
- 2. actetylation
- 3. demethylation
- 4. oxidation

17) Organism multiplying and developing in the hosts is called as

One answer only.

- 1. Cyclopropogative
- 2. Cyclodevelopmental
- 3. Developmental
- 4. All

18) Funnel-shaped pelvis is seen in which variety of pelvis:

- 1. gynacoid
- 2. android
- 3. platypeloid
- 4. anthrapoid

19) ECG showing QRS = 1.3 sec. and positive waves in lead I and V1 with negative waves in V6 - diagnosis is

One answer only.

- 1. Left anterior hemiblock
- 2. LBBB
- 3. RBBB
- 4. Wenckheback phenomenon

20) Relative humidity is determined by

One answer only.

- 1. Kata thermometer
- 2. Anemometer
- 3. Sling Psychrometer
- 4. Gardbad apparatus

21) In spinal anasthesia where the needle piereced upto

One answer only.

- 1. Subdural space
- 2. Extradural space
- 3. Epidural space
- 4. Subrachnoid space

22) Which field of vision is last to go in chronic simple glaucoma?

- 1. Nasal
- 2. Peripheral
- 3. Central
- 4. Temporal

23) Constricting type of colonic carcinoma is seen in

One answer only.

- 1. Left colon
- 2. Right colon
- 3. Transverse colon
- 4. Caecum

24) Ideal substance for measuring GFR should have all characteristics execept

One answer only.

- 1. Should be secreted in tubules
- 2. Should be nontoxic
- 3. Should not remain in the body
- 4. Should not be protein bound

Test devloped at <u>AIPPG.com</u> with help from Leicester University UK. Test ©AIPPG.com 2002-3 All Rights Reserved worldwide.

AIIMS section PLAB section ALL INDIA PG 2003 SECTION

="Q23Type" value="mcq">

Test devloped at <u>AIPPG.com</u> with help from Leicester University UK . Test ©AIPPG.com 2002-3 All Rights Reserved worldwide.

AIIMS section PLAB section ALL INDIA PG 2003 SECTION



PGI FREE MOCK TEST 24 Ques 30 min

1) A lady presents with polyuria of 6L/day. What investigations are to be done:

Choose 2 of the following options.

- 1. Water deprivation test
- 2. Water loading test
- 3. Plasma and urine osmolality
- 4. Plasma osmolality
- 5. Skull X-ray

2) Poor prognostic factors for Hodgkin's disease are:

Choose 4 of the following options.

- 1. Young age
- 2. Systemic manifestations
- 3. Lymphocyte depletion
- 4. Mediastinal involvement
- 5. Stomach involvement

3) In DiGeorge syndrome, there is:

Choose 4 of the following options.

- 1. Neonatal tetany
- 2. Increased susceptibility to fungal infections
- 3. Absence of B and T cells
- 4. Thymic hypoplasia
- 5. Fallot's tetrology.

4) True regarding Turner's syndrome is:

Choose 4 of the following options.

- 1. Karyotype is XO
- 2. Cubitus valgus deformity
- 3. Infertility

- 4. Mental subnormality
- 5. Streak ovaries

5) Retinoblastoma:

Choose 4 of the following options.

- 1. Is the most common intra-ocular tumor in children
- 2. Is not familial
- 3. Presents with leucocoria
- 4. Squint may develop
- 5. May show calcifications

6) Definitive diagonis of celiac disease can be made by:

One answer only.

- 1. Characteristic histology
- 2. Unequivocal improvement on gluten-restriction
- 3. Rice sensitivity
- 4. H/o fat malabsorption
- 5. Improvement on dapsone Rx.

7) Inverted papilloma:

Choose 2 of the following options.

- 1. Is common in children
- 2. Arises from lateral wall
- 3. Always benign
- 4. Can be premalignant
- 5. Causes obstruction

8) Membranous glomerulonephritis is associated with all except:

Choose 2 of the following options.

- 1. Renal venous thrombosis
- 2. Hodgkin's disease
- 3. Subepithelial immune deposits
- 4. Hematuria
- 5. Acute nephritis

9) True regarding bromocriptine all except:

One answer only.

- 1. Natural derivative
- 2. Synthetic derivative
- 3. Has alfa blocking action
- 4. Decreases GI motility
- 5. Acts on both D1 and D2 receptors

10) True about quinsy is:

Choose 2 of the following options.

- 1. Penicillin is used in treatment
- 2. Abscess is located in capsule
- 3. Commonly occurs bilaterally
- 4. Immediate tonsillectomy should be done
- 5. Patient presents with toxic features and drooling.

11) HIV infection is associated with all except:

One answer only.

- 1. A glandular fever like illness
- 2. Generalised lymphadenopathy
- 3. Gonococcal septicemia
- 4. Sinus disease
- 5. Presenile dementia

12) Macrocytic anemia may be seen in:

Choose 4 of the following options.

- 1. Liver disease
- 2. Copper deficiency
- 3. Thiamine difficiency
- 4. Vitamin B12 deficiency
- 5. Orotic aciduria

13) True of testicular feminization syndrome is all except:

Choose 2 of the following options.

- 1. Tests are present
- 2. Female habitus
- 3. XY genotype
- 4. Secondary amenorrhea
- 5. Uterus present

14) Oral contraceptive pills cause:

One answer only.

- 1. Breast ca
- 2. Hepatic adenoma
- 3. Cervical ca
- 4. Endometrial ca
- 5. Ovarian ca

15) Acute epididymitis is:

Choose 3 of the following options.

- 1. Not Caused by chlamydia
- 2. Associated with UTI
- 3. Amiodarone can cause it
- 4. May decrease fertility

16) A lady presents with polyuria of 6L/day. What investigations are to be done:

Choose 2 of the following options.

- 1. Water deprivation test
- 2. Water loading test
- 3. Plasma and urine osmolality
- 4. Plasma osmolality
- 5. Skull X-ray.

17) The visual pathway consists of all of these EXCEPT:

- 1. Optic tract
- 2. Geniculocalcarine tract
- 3. Inferior colliculus
- 4. Lateral geniculate body
- 5. Pretectal region

18) Which of these can cause 3rd nerve paralysis:

Choose 3 of the following options.

- 1. Posterior communicating artery (PCA) aneurysm
- 2. Tolsa Hunt syndrome
- 3. Midbrain infarct
- 4. Pons infarct
- 5. Lateral medullay lesions

19) All of these are correct of renal physiology EXCEPT:

Choose 3 of the following options.

- 1. Sodium absorption occurs in DCT
- 2. Potassium is both secreted and absorbed in tubules
- 3. Glucose is reabsorbed in DCT
- 4. Hb is not excreted as it is a large molecule.
- 5. Amino acids are reabsorbed in CD

20) Which of these can cause both rhabdomyolysis and myoglobinuria:

Choose 2 of the following options.

- 1. Hyperpyrexia
- 2. Viper snake venom
- 3. Multiple hornet stings
- 4. Prolonged coma
- 5. Anemia

21) Regarding VIPOMA, true is:

Choose 4 of the following options.

1. Watery diarrhea

- 2. hypochlorhydria
- 3. flushing
- 4. Hyperkalemia
- 5. Hyperglycemia

22) Inverted papilloma:

Choose 2 of the following options.

- 1. Is common in children
- 2. Arises from lateral wall
- 3. Always begin
- 4. Can be premalignant
- 5. Causes obstruction

23) Genetic abnormality in the fetus can be diagnosed by:

Choose 4 of the following options.

- 1. Maternal serum
- 2. Maternal urine
- 3. Amniotic fluid
- 4. Chorionic villi
- 5. fetal blood

24) Hirschprung disease:

Choose 2 of the following options.

- 1. Is seen in infants and children only
- 2. Absence of ganglia in involved segment
- 3. The involved segment is the dilated colon
- 4. Bleeding PR is a presenting feature
- 5. Surgery is used in therapy

Test devloped at <u>AIPPG.com</u> with help from Leicester University UK . Test ©AIPPG.com 2002-3 All Rights Reserved worldwide.

AIIMS section PLAB section ALL INDIA PG 2003 SECTION

Test devloped at <u>AIPPG.com</u> with help from Leicester University UK . Test ©AIPPG.com 2002-3 All Rights Reserved worldwide.

AIIMS section PLAB section ALL INDIA PG 2003 SECTION



JIPMER MOCK TEST 24 QUES 30 MIN

1) Localised tetanus is seen in

One answer only.

- 1. Local severe trauma
- 2. Atypical clostridial inf.
- 3. Prolonged exposure
- 4. Inadequate treatement

2) Complete name & sex can be told at

One answer only.

- 1. 24 months
- 2, 30 months
- 3. 36 months
- 4. 42 months

3) Fine movements are controlled by which tract

One answer only.

- 1. Tectospinal
- 2. Vestibulospinal
- 3. Lateral corticospinal
- 4. Ventral corticospinal

4) Efferents to hypthalamus a/e.

- 1. Taste
- 2. Hearing
- 3. Smell
- 4. Fine touch

5) "Maculae-Cerulae" are seen i	5
---------------------------------	---

One answer only.

- 1. Ptyriases alba
- 2. Pediculosis Pubis
- 3. P. Corporis
- 4. P. Capitis

6) Most efficiently transmitted virus after needle prick is

One answer only.

- 1. HIV
- 2. Hepatitis-B
- 3. Hepatitis-C
- 4. HSV

7) Karyotype of Turner's syndrome is

One answer only.

- 1. XXY
- 2. XO
- 3. XXX
- 4. XYY

8) To achieve couple protection rate of 1, net reproction rate should be

One answer only.

- 1.60
- 2.70
- 3.80
- 4.90

9) Minimun ANC cheek-ups during pregnency should be

JIPMER MOCK TEST

- 1.3
- 2.6
- 3.9
- 4. 12

10) Rigid flat foot is seen in a/e.

One answer only.

- 1. Calcanium colliation
- 2. Peronius contracture
- 3. Osteoarthritis
- 4. Rheumatiod arthritis

11) Most common anticancerous drug causing cardio toxicity is

One answer only.

- 1. Doxorubicin
- 2.5 FU
- 3. Cisplatin
- 4. Etoposide

12) True about lacunar infarcts is a/e.

One answer only.

- 1. Affects penetrating small cortical arteries
- 2. Lipohylinosis of arteries
- 3. Can cause CVE
- 4. Common in age less than 5 years.

13) Blood flow is altered least to which organ during exerciise

- 1. Kidney
- 2. Heart
- 3. Brain
- 4. Splanchnic

14)	Greater	petrosal	nerve is a	brach of	which nerve
-------------	---------	----------	------------	----------	-------------

One answer only.

- 1. Vagus
- 2. Facial
- 3. Glossopharyngeal
- 4. Trigeminal

15) All are ALDOSE sugars except

One answer only.

- 1. Glucose
- 2. Manose
- 3. Fructose
- 4. Galactose

16) G6PD deficiency is ingerited by

One answer only.

- 1. AR
- 2. AD
- 3. XLR
- 4. XLD

17) All increase during night except

One answer only.

- 1. Cortisol
- 2. GH
- 3. Glucagon
- 4. Insulin

18) All are antiepileptics except

JIPMER MOCK TEST

- 1. Lomotrigine
- 2. Vagabatrine
- 3. Methyl phenindate
- 4. Topiramate

19) Which of the following is not a Beta-blocker

One answer only.

- 1. Cavertilol
- 2. Salmeterol
- 3. Bisoprolol
- 4. Orciprinolol

20) Most common site of Brain h'ge is

One answer only.

- 1. Putamen
- 2. Thalamus
- 3. Cereburm
- 4. Hippocampus

21) Yellow fever in India is Transmitted by

One answer only.

- 1. Ades egypti
- 2. Culex
- 3. Mansonides
- 4. Tick

22) Most common anorectal abscess is

- 1. Perianal
- 2. Rectal
- 3. Ischiorectal
- 4. Anoanal

23) Contents of femoral sheath a/e.

One answer only.

- 1. Femoral @
- 2. Femoral nerve
- 3. Fermoral Vein
- 4. Lymph nodes.

24) Lag - ophthalmos is common in

One answer only.

- 1. DM
- 2. TB
- 3. Trachoma
- 4. Leprosy

Test devloped at <u>AIPPG.com</u> with help from Leicester University UK . Test ©AIPPG.com 2002-3 All Rights Reserved worldwide.

AIIMS section PLAB section ALL INDIA PG 2003 SECTION



AIIMS MOCK TEST ONE 24 Questions 30 Minutes

1) Alveolar arterial O2 tension decreases in all, EXCEPT:

One answer only.

- 1. Diffusion defect
- 2. Hypoventilation
- 3. Right to left Shunt
- 4. Ventilation perfusion abnormality

2) Which of the follwing is NOT depressor of mandible:

One answer only.

- 1. Hyoglossus
- 2. Geniohyoid
- 3. Digestric
- 4. Mylohyiod

3) Which of the following is responsible for oncogenesis:

One answer only.

- 1. IgE
- 2. Colony stimulating factor (CSF)
- 3. Lymphokine
- 4. TAF

4) Arborescent burn is seen in

- 1. Lightening
- 2. Scald
- 3. Electrocution
- 4. Soda Burn

One answer only.

- 1.17%
- 2.33%
- 3.51%
- 4.70%

6) Uterine artery is branch of:

One answer only.

- 1. Internal iliac artery
- 2. Common iliac artery
- 3. Lateral sacral aterty
- 4. External iliac artery

7) Amino acid with is PKR value within physiological range is :

One answer only.

- 1. Histamine
- 2. Lysine
- 3. Arginine
- 4. Glycine

8) Calcitonin is marker of :

One answer only.

- 1. Neuroblastoma
- 2. Paget's disease
- 3. Pheochromocytoma
- 4. Medullary carcinoma thyroid

9) In a case of diabetes mellitus, lactic acidosis in due to:

- 1. Insulin treatment
- 2. Sulfonylureas
- 3. Phenformin
- 4. Metformin

10) Which is TRUE about infectivity of Dihtheria:

One answer only.

- 1. Nasal carries are most important
- 2. Some patients are infectious
- 3. Patients are infectious during first 2-4 week
- 4. Diphtheria has long incubation period

11) Heavy water is used for:

One answer only.

- 1. Extracellular fluid measurement
- 2. Total body water measurement
- 3. Transcellular fluid measurement
- 4. Intracellular fluid measurement

12) TRUE about ureter is:

One answer only.

- 1. Gonadal vessels lie anterior
- 2. It lies in front of great vessels
- 3. About 50 cm. long
- 4. Nerve supply from T8 T10

13) Bence Jones proteins are:

- 1. Cryoglobulins
- 2. Heavy chain Ig
- 3. Light chain Ig
- 4. C reactive proteins

14) Hyperuricemia can be caused by:

One answer only.

- 1. Aspirin
- 2. Pyrizinamide
- 3. Allopurinol
- 4. Sulfinpyrazone

15) Most likely implantation for unstable lie is:

One answer only.

- 1. Fundal
- 2. Coronal
- 3. Lower segment
- 4. Lateral wall

16) Cleft lip results from failure of fusion between:

One answer only.

- 1. Maxillary process with mandibular process
- 2. Maxillary process medial nasal process
- 3. Maxillary process with premaxilla
- 4. Two mandibular processes

17) The following is NOT a pox-virus:

One answer only.

- 1. Chickenpox
- 2. Cowpox
- 3. Molluscum contagiosum
- 4. Smallpox

18) The following vitamin deficiencies are seen in preterm babies, EXCEPT:

AIIMS MOCK TEST ONE 1. Vitamin K 2. Vitamin E 3. Vitamin D 4. Vitamin C 19) The commonest type of intussusception is: One answer only. 1. Ileoileal 2. Ileocolic 3. Ileo-ileocolic 4. Colocolic

20) Neoplasm of minor salivary glands are most frequently seen on the:

One answer only.

- 1. Palate
- 2. Tonsil
- 3. Cheek
- 4. Tongue

21) J-receptor mediates:

One answer only.

- 1. Hypertension
- 2. Tachypnea
- 3. Apnoea
- 4. Bradycardia

22) Flushing on consumption of alcohol seen with:

- 1. Sulfonamide
- 2. Metronidazole
- 3. Phenothiazole
- 4. Penicillin

23) Urine is stored in:

One answer only.

- 1. Formaldehyde
- 2. Normal saline
- 3. Hydrochloric Acid
- 4. Thymol

24) Malignant cold nodules in thyorid are seen in :

One answer only.

- 1. Papillary carcinoma
- 2. Follicular carcinoma
- 3. Multinodular goitre
- 4. None of the above

Test devloped at <u>AIPPG.com</u> with help from Leicester University UK . Test ©AIPPG.com 2002-3 All Rights Reserved worldwide.

AIIMS section PLAB section ALL INDIA PG 2003 SECTION



AIIMS MOCK TEST TWO 24 QUES 30 MIN

1) Lung sequestration occur commonly in which lobe:

One answer only.

- 1. Apical
- 2. Left posterior basel
- 3. Left posterosuperior
- 4. Right lateral basel

2) Type 1 MEN invlove all, EXCEPT

One answer only.

- 1. Pancreas
- 2. Adrenal
- 3. Pitutary
- 4. Parathyroid

3) Most common cause of Non gonoccal urethritis:

One answer only.

- 1. Meningococci
- 2. E.coli
- 3. Chlamydia trachomatis
- 4. Mycoplasma

4) What is mode of action sodium chromoglycate

- 1. Mast cell stabilisation
- 2. Antihistaminic
- 3. Anticholinergic
- 4. None of the Above

5)	All	horizontal	l movements o	f eye	e are	affected	by	lesion	in	the	:
----	-----	------------	---------------	-------	-------	----------	----	--------	----	-----	---

One answer only.

- 1. Cerebellu
- 2. Midbrain
- 3. Cerebrum
- 4. Pons

6) Primary and Secondary palaters are divided by:

One answer only.

- 1. Greater palatine foramen
- 2. Canine
- 3. Alvolar
- 4. Incisive foramen

7) Foamy Liver is characteristic of:

One answer only.

- 1. Adipocere
- 2. Putrefaction
- 3. Mummification
- 4. Drowning

8) Photosenstivity is a side effect of:

One answer only.

- 1. Ofloxacin
- 2. Ciprofloxacin
- 3. Norfloxacin
- 4. Pefloxacin

9) Most common benign tumour in liver is:

- 1. Hepatoma
- 2. Hemangloma
- 3. Hepatic adenmona
- 4. Cholangio adenoma

10) Heller's operation is done by:

One answer only.

- 1. Achlasia cardia
- 2. Pyloric stnosis
- 3. peptic ulcer
- 4. CA oesophagous

11) Major basic protein is formed by:

One answer only.

- 1. Lymophocyte
- 2. Basophill
- 3. Neutrophil
- 4. Eosinophil

12) TRUE about candida albicans is:

One answer only.

- 1. Candida is pathogenic to mice
- 2. It's growth is inhibited by Griseofulvin
- 3. Candida shows mycelia and chlamydospore on corn meal
- 4. Agar candida is present in normal faeces

13) Buprenorphine is partial agonis of:

- 1. Mu (m) receptor
- 2. Delta (d) receptor
- 3. Kappa (k) receptor
- 4. Sigma (s) receptor

14) WRONG about mother and child health programme is:

One answer only.

- 1. Useful for children upto 12 year of age
- 2. It's objective is to prevent against chronic disease
- 3. 100% immunization to be done by 2000 A.D. against six vaccine preventable disease
- 4. To decrease acute respiratory infection

15) Ophiloxemia means:

One answer only.

- 1. Sipder bite
- 2. Tick bite
- 3. Poisoning by snake venom
- 4. Scorpion bite

16) NOT a stimulus for pulmonary vasoconstriction:

One answer only.

- 1. Hypoxemia
- 2. Hypercapnia
- 3. PGI2
- 4. PGE

17) Gonococcus does not involve

One answer only.

- 1. Epididymis
- 2. Testis
- 3. Prostate
- 4. Anterior urethra

18) Chlamydia trachomatis does not cause:

- 3. Ofloxacin
- 4. Ciprofloxacin

20) Variables are arranged in ascending or descending order in order to calculate

One answer only.

- 1. Mean
- 2. Mode
- 3. Median
- 4. Standard deviation

21) Inversion of supinater jerk is seen in :

One answer only.

- 1. C 3-4
- 2. C 4-5
- 3. C 5-6
- 4. C 8-T1

22) Most common cause of perinatal mortality in India is:

- 1. Birth effect
- 2. Prematurity
- 3. G.I. infection
- 4. Asphtxia

23) Recurrent anterior dislocation of shoulder leads to damage to:

One answer only.

- 1. Musculocutaneous nerve
- 2. Radial nerve
- 3. Median nerve
- 4. Axillary nerve

24) Drug of choice in Zollinger Ellison syndrome is :

One answer only.

- 1. Ranitidine
- 2. Omeprazole
- 3. Antacids
- 4. B-blocker

Test devloped at <u>AIPPG.com</u> with help from Leicester University UK . Test ©AIPPG.com 2002-3 All Rights Reserved worldwide.

AIIMS section PLAB section ALL INDIA PG 2003 SECTION



AIIMS MOCK TEST THREE 24 QUES 30 MIN

1) Portal vein is related to all, EXCEPT

One answer only.

- 1. Gall bladder
- 2. Pancreas
- 3. Common bile duct
- 4. Inferior vena cava

2) Simple spirometer cannot measure:

One answer only.

- 1. Tidal volume
- 2. Vital capacity
- 3. Residual volume
- 4. Inspiratory reserve capacity

3) Drug used in Toxoplasmosis is:

One answer only.

- 1. Pyrimethamine
- 2. Ribovarin
- 3. Ganciclovir
- 4. Tetracycline

4) All are features of organophosphours poisoning, EXCEPT:

- 1. Tachycardia
- 2. Sweating
- 3. Miosis
- 4. Respiratory depression

5) Dracunculosis is most common in:

One answer only.

- 1. Gujrat
- 2. Rajasthan
- 3. Madhya Pardes
- 4. Orissa

6) Ventilation perfusion ratio is maximum at:

One answer only.

- 1. Apex of lung
- 2. Base of lung
- 3. Middle zone of lung
- 4. Hilum

7) All of the following causes hyperglycemia EXCEPT:

One answer only.

- 1. Thiazide
- 2. Diazoxide
- 3. Theophylline
- 4. Pentamidine

8) Height to weight is a/an:

One answer only.

- 1. Association
- 2. Correctation
- 3. Proportion
- 4. Index

9) Infection occuring after man's bite is:

- 1. Spirochetes
- 2. Staphylococcus
- 3. Anaerobic Streptococci
- 4. Candida

10) AIDS involves:

One answer only.

- 1. T-helper cells
- 2. T-suppressor cells
- 3. B-lymphocytes
- 4. T-cytotoxic cells

11) True property of spinal cord reflex is all, EXCEPT:

One answer only.

- 1. Memory
- 2. Delay
- 3. Fatigue
- 4. Summation

12) Which bond is the weakest one:

One answer only.

- 1. Vander wall
- 2. Covalant
- 3. Electrostatic
- 4. Hydrogen

13) All are true regarding prazosin, EXCEPT:

- 1. First does effect
- 2. Impaired glucose tolerance
- 3. Selective a, blocker
- 4. Is an antihypertensive drug

4	4	TD 1			•	
	41 1	Preval	an	CO	10	9.
1	т,	1 I C V a	ıan	···	13	а.

One answer only.

- 1. Rate
- 2. Ratio
- 3. Proportion
- 4. Mean

15) Anti-coagulant used for ESR estimation by Wintrobe's method is :

One answer only.

- 1. Heparin
- 2. Citrate
- 3. Oxalate
- 4. EDTA

16) Which parameter does not change in old age:

One answer only.

- 1. Haematocrit
- 2. GFR
- 3. Glucose tolerance
- 4. Blood pressure

17) All of the following are dietary sources of vitamin B12 EXCEPT:

One answer only.

- 1. Fish
- 2. Soyabean
- 3. Liver
- 4. Meat

18) Which of the following is NOT a pro drug:

- 1. Lisinopril
- 2. Enalapril
- 3. Levodopa
- 4. Sulindac

19) Aseptic meningitis is caused by:

One answer only.

- 1. Entero virus
- 2. HIV
- 3. Herpes virus
- 4. Measles

20) Quarantine is related to:

One answer only.

- 1. Minimum incubation period
- 2. Maximum incubation period
- 3. Serial interval
- 4. Generation time

21) Mandibular nerve suplies all, EXCEPT:

One answer only.

- 1. Buccinater
- 2. Tensor palati
- 3. Tensor tympani
- 4. Massater

22) Histone has post translational modification by:

- 1. Methylation
- 2. Acetylation
- 3. Glycosylation
- 4. Ribosylation

23) Erethrism is seen in poisoning with:

One answer only.

- 1. Lead
- 2. Copper
- 3. Mercury
- 4. Arsenic

24) Vitamin D is maximum in:

One answer only.

- 1. Milk
- 2. Fish
- 3. Eggs
- 4. Cod liver oil

Test devloped at <u>AIPPG.com</u> with help from Leicester University UK. Test ©AIPPG.com 2002-3 All Rights Reserved worldwide.

AIIMS section PLAB section ALL INDIA PG 2003 SECTION

nput type="hidden" name="Q23Type" value="mcq">

Test devloped at <u>AIPPG.com</u> with help from Leicester University UK. Test ©AIPPG.com 2002-3 All Rights Reserved worldwide.

AIIMS section PLAB section ALL INDIA PG 2003 SECTION



AIIMS MOCK TEST FOUR 24 QUES 30 MIN

1) Gartner's cyst is seen in:

One answer only.

- 1. Labia
- 2. Fallopian tube
- 3. Vagina
- 4. Uterus

2) Which enzyme is absent in skeletal muscles:

One answer only.

- 1. Glucose 6 phosphatase
- 2. Creatinine phosphokinase
- 3. Hexokinase
- 4. Phosphofructokinase

3) Drug, NOT metabolised by liver is:

One answer only.

- 1. Penicillin G
- 2. Phenytion
- 3. Erythromycin
- 4. Cimetidine

4) All are hypercoagulable states, EXCEPT:

- 1. Protein C resistance
- 2. Protein S deficiency
- 3. Antiphospholipid antibody
- 4. Polycythemia

5) Clara cells are seen in:

One answer only.

- 1. Alveoli
- 2. Bronchos
- 3. Trachea
- 4. Bronchiole

6) Energy mediated/Receptor mediated endocytosis is:

One answer only.

- 1. Porine
- 2. Clathrine
- 3. Vimentin
- 4. Cytocin

7) Molecular size is assessed by

One answer only.

- 1. Sedimentation
- 2. Absorption mass spectroscopy
- 3. Liophilization
- 4. Salting out

8) Drug induced lupus-antibodies seen are:

One answer only.

- 1. Anti-histone antibodies
- 2. DS-DNA
- 3. Anti-Rho
- 4. Anti-Sm

9) Filigree burns is seen in:

3. Vitriolage4. Lightening

10) Asynchronous cardio version is given in:

One answer only.

- 1. AF
- 2. Atrial flutter
- 3. VF
- 4. Ventricular tachycardia

11) A patient Chandu presents with eye deviated laterally and slightly downward. The upward gaze is impaired and medial rotation is not possible. the nerve involved is:

One answer only.

- 1. IVth
- 2. IIIrd
- 3. VIth
- 4. All of the above

12) In inter-segmental reflex, afferent is from-

One answer only.

- 1. Muscle spindle
- 2. Ia fibre
- 3. IIb fibre
- 4. Golgi tendon

13) All of the following drugs are used in pheochromocytoma, EXCEPT

- 1. Prazosine
- 2. Metyrosine
- 3. Atenolol
- 4. Na nitropruside

4 4		4. 4 1		^ 1	P4			D 1 11	•
14	ι Δ	patient deve	ions red eva	' / dave	s atter an	enisade at	malaria	Probable	Called ic .
17	, , ,	panent uc ve	iops icu cy	, = uay	o arter an	chisoac or	maid in	1 I UDADIC	cause is

One answer only.

- 1. Conjunctivitis
- 2. Anterior uveitis
- 3. Viral Keratitis
- 4. End ophthalmitis

15) Gettler test is done for-

One answer only.

- 1. Drowning
- 2. Hanging
- 3. Strangulation
- 4. To different between ante and post-mortem burn

16) Normal PO2 in healthy man is-

One answer only.

- 1.80 mm Hg
- 2. 60 mm Hg
- 3. 45 mm Hg
- 4. 110 mm Hg

17) All of the following are exclusively produced in liver, EXCEPT:

One answer only.

- 1. Factor VII
- 2. Albumin
- 3. Globulin
- 4. Prothrombin

18) After giving treatment for syphilis, the response to treamtment can be best assesse by-

- 1. FTA abs
- 2. VDRL
- 3. TPHA
- 4. Immobilizaion

19) In random sampling chance of being picked us is-

One answer only.

- 1. Same and known
- 2. Not same and not known
- 3. same and not known
- 4. Not same but known

20) Peripheral neuropathy is seen due to prolonged use of all, EXCEPT:

One answer only.

- 1. Zalcitabine
- 2. Didanosine
- 3. Stamvudine
- 4. Lamuvidine

21) Contraction stress test is positive in -

One answer only.

- 1. Early deceleration
- 2. Persistent late deceleration
- 3. Bone Line bradycardia
- 4. All of the above

22) Membranous glomerulonephritis is caused by which component of HBV

- 1. HBsAg
- 2. HBeAg
- 3. HBcAg
- 4. Anti HBsAg antibody.

23) Which of the following inhibits transcription

One answer only.

- 1. Cyclosporin
- 2. Rapamycin
- 3. 5-Flurouracil
- 4. Cyclo phosphamide

24) Total number of cases of guinea worm detected in 1999 are:

One answer only.

- 1. Zero
- 2.7
- 3.215
- 4.315

Test devloped at <u>AIPPG.com</u> with help from Leicester University UK . Test ©AIPPG.com 2002-3 All Rights Reserved worldwide.

AIIMS section PLAB section ALL INDIA PG 2003 SECTION

AIPPG

Pathology Mock Test 24 Quest. / 20 Min.

1) Commonest type of basal cell carcinoma. :	
One answer only.	
Ulcerated	
Cystic	
Morphoeic	
Pigmented	
2) Mc site biopsy in amylodiosis is :	
One answer only.	
Kidney	
Liver	
Heart	
Spleen	
3) Soft, friable node enlargement is seen in : One answer only.	
Typhoid Thaliasemia	
Syphillis Lymphoma	
4) All of the following is correct about thromboxane A2, except :	
One answer only.	
Low dose aspirin inbibits its synthesis	
Causes Vasoconstriction in blood vessels	
Cause bronchoconstriction	
Secreted by macrophages	

5) In clot formation function of fibrin is :

One answer only.

To start bleedings

To stop bleedings

None

Both

6) In which variant of Hodgkin disease lacunar cell is present:

One answer only.

Nodular sclerosis

Lymphocyte Predominant

Mixed cellularity

Lymphocyte depletion

7) Papillary Necrosis of kidney is most common in :

One answer only.

Analgesic Nephropathy

Sickle cell disease

Diabetes Mellitus

Obstruction

8) Mc Ca of which organ cause pseuda myxoma peritonei :

One answer only.

Testis

Lungs

Liver

Appendix

9) Hypertrophic cardiomyopathy left ventricular ejection fraction is :

One answer only.

< 40.1

50-80-1

790.1

25.1

10) Type I rapid proliferative glomerulonephritis :

One answer only.

Good Pasteur syndrome

SLE

Wegners Granulomatosis

Henoch-Schonlein Purpura

11) Spontancus recurrence most common with:

One answer only.

Herpes Genitalis

Herper Labialis

Herper Gladitorum

Zoster

12) Carrier stage of Hepatitis B Virus is for :

One answer only.

6 weeks

3 months

9 months

1 year

13) Haematoxylin is obtained form:

One answer only.

Sea weed

African grass

Wood portion of bee

None of the above

14) Most common cause of renal Infraction is :

One answer only.

Polycythemia

SABE

Renal artery stenosis

Atherosclerosis

15) Most unreliable indicator of Rheumatic fever is :

One answer only.

Fever

Sore throat

Erythiform rash

ASLO titre

16) Pain caused by:

One answer only.

Histamine

Bradykinin

Leukotrienes

Platelet activating factor

17) Which of the following is not a primitive neuroectodermal tumours :

One answer only.

Neuroblastoma

Glioblastoma

Medulloblastoma

All of the above

18) Feature of membranous glomerulonephritis is :

One answer only.

Diffuse capillary well thickening Hypercellular glomeruli

Subendothelial deposits

Neutrophil infiltration of glomerular tufs

19) Best test for liver cell dysfunction is :

One answer only.

SGPG

S. Bilirubin

Prothrombim time

S. Albumin

20) Most useful test in diatebes mellitus is :

One answer only.

Urine sugar

Glycosylatd Haemoglobin

Glucose tolerance

Post prandial blood sugar

21) Crescent formtion is seen in:

One answer only.

Acute GN

RP GN

Membraonous GN

MP GN

22) Pleural calcification is seen in:

One answer only.

Asbestosis

Silicosis

Anthroacosis

Byssinosis

23) All are true about granuloma except:

One answer only.

Langhans gaint cells present Foreign Body gaint cells present CAseation seen Asteroid body seen

24) cPN is most commonly caused by:

One answer only.

Post steptococal Reflux Nephrophaty Analgesic Nephropathy Diabetic Nephropathy

This test has been created at AIPPG.COM

Test ©AIPPG.com 2001-5 All Rights Reserved worldwide.

AIIMS section PLAB section FORUMS

AIPPG

PAEDIATRICS MOCK TEST 24 Quest. / 20 Min.

1) To differentiate between osmotic and secretory diarrhea it is best to measure :

One answer only.

The stool osmolol gap

The stool and plasma osmolality

The stool anion gap

The water content of the stools

2) The best way to gauge the IQ of a child is by looking which development:

One answer only.

Gross motor

Fine motor

Psychosocial

Language

3) Narrow anterior fontanelle in children is seen in :

One answer only.

Hydrocephalus

Craniostenosis

Cleidocranial dysostosis

Vitamin deficiency rickets

4) The iron content of breast milk in mg/L is:

One answer only.

 $0.1 \, \text{mg}$

0.2 mg

0.3 mg

0.4 mg

5) Cleft lip is associated with:

9) A 2-year-old child with minimal cyanosis has a quadruple rhythm, a systolic murmur in the pulmonic area and mid diastolic murmur along the lower left sternal border. An electrocardiogram shows right atrial hypertrophy and a ventricular block pattern in the right chest leads. The child most likely has.:

One answer only.

Pulmonic stenosis and a ventricular septal defect(tetralogy of fallot)

Tricuspid regurgitation and pulmonic stenosis Ebstein's anomaly An atrioventricular canal

10) Human parvovirus B-19 infection causes each of following except:

One answer only.

Roseola

Erythema infectiosum

Persistent infection in patients with immunodeficiency

Transient aplastic anemia

11) Infections with mycoplasma pneumonia can produce each of the following except:

One answer only.

Lobar and bronchopneumonia Guillain-Barr's syndrome Tracheobronchitis

Glomerulonephritis

12) Fragile X-syndrome is the most common inherited form of mental retardation. Each of the following is suggestive of this syndrome except:

One answer only.

Autism

Micropenis

Lax joints

Large testes

13) A 2-year-old patient has microscopic and occasionally gross hematuria. His father has hearing loss and end stage renal disease. The most likely cause of this child's hematuria is :

One answer only.

Berger nephropathy

Alport syndrome

Goodpasture's disease

Idiopathic hypercalcimia

14) Thrombocytopenia in the newborn is associated with all the following except:

One answer only.

Absence of radii in the infant Congenital cytomegalovirus infection Maternal ingestion of aspirin Perinatal aspiration syndrome

15) Hypertonic type of diarrhoea occurs when child is:

One answer only.

Treated with ORT rich in potassium
Given excess of glucose
Treated with very diulte ORS
Treated with fluid containing for too much of sodium

16) Evaluation of cerebrospinal fluid is critical in evaluating children of all ages for possible infection of the central nervous system. Normally the CSF should contain no more than 5 leukocytes and the protein should be 10 to 30 mg/dL. However in newborns the values are different. Which of the following combinations is most typical?

One answer only.

Upto 5 leukocytes, 5000 red cells, and 300 mg/dL of protein

Upto 5 leukocytes and less than 10mg/dL protein

Upto 5 leukocytes, 500 red cells, and 100mg/dL of protein

Zero cells and 100mg/dL protein

17) An infant who sits with only minimal support, attempts to attain a toy beyond reach, and rolls over from the supine to prone position and does not have a pincer grasp is at a developmental level of:

One answer only.

4 months

6 months

9 months

One year

AEDIATRICS MOCK TEST					
18) Late pulmonary emplications of bronchopulmonary dysplasia include primarily:					
One answer only.					
Large airway disease					
Small airway disease					
Interstitial emphysema					
Decreased total pulmonary resistance					
19) Predominant bottle feeding is associated with deficiency of :					
One answer only.					
Vit. A					
Vit. C					
Thiamin					
Vit. D					
20) In the newborn period which of the following is the least common sign on meningitis ?					
One answer only.					
Vomiting					
Nuchal rididity					
Jaundice					
Hypothermia					
21) When an infant with diarrhoea has lost about 5 to 10 prcent of his body weight over 2 days, all the following may be expected except for :					
One answer only.					
Depressed fontanelle					
Techycardia					

22) A 13-year-old boy is below the 3rd percentile for height (50th percentile for age 9) which of the following would give him the best prognosis for normal adult height?

One answer only.

Sunken eyes Moribund state A bone age of 9 years

A bone age of 14 years

A bone age of 16 years

Being at the 50th percentile for adult

23) During first year of a child's life, all of following increase except:

One answer only.

Glomerular fillration rate

Nephron number

Tubular reabsorptive capacity

Tubular secretory capacity

24) A child who is 13 years of age presents with precocious puberty. You will warn the parents about :

One answer only.

Sexual derivation towards homosexuality

Short stature

Mental retardation

Tall statures

This test has been created at AIPPG.COM

Test ©AIPPG.com 2001-5 All Rights Reserved worldwide.

AIIMS section PLAB section FORUMS

AIPPG

Obstertrics and Gynaecology Mock Test 24 Quest. / 20 Min.

1) Hyperemesis gravidarium in 1st trimeste	r is seen with increased free	quency in all of the following except
--	-------------------------------	---------------------------------------

One answer only.

H. Mole

Twins

Pre-eclampsia

Primigravida

2) Which of the follwing is responsible for inability to rotate anteriorly in the occipitoposterior position:

One answer only.

Moderate size fetus

Gynecoid pelvis

Weak uterine contractions

Good levator ani muscle contractions

3) Current modes of investigation for infertility to check functioning of tubes are all of the following execpt:

One answer only.

Air insufflation

Sonosalpingography

Hysterrosalpingography

Laparoscopic chromotubation

4) A 30 year old female was brought to the OPD on the 4th day after deliver. She was showing mood changes, irritability, fearfullness and anxiety about her baby, had fight with relatives and remained tearful. She is suffering most probably from:

One answer only.

Postpartum depression

Postnatal blues

Puerperal psychosis

None of the above

ssterifies and Gynaecology Mock Test	
5) In a pregnant female which of the following depicts the level of storage of iron :	
One answer only.	
Tansferrin level	
Serum ferittin level	
Haemoglobin level	
Iron binding capacity	
6) Genital abnormality is seen in which of following ovarian tumors?	
One answer only.	
Granulosa cell tumour	
Theca cell tumour	
Dermoid cyst	
Dysgeminoma	
7) According to WHO, anaemia in pregnancy is present when Hb concentration in peripheral blood is I than gram%:	less
One answer only.	
< 10	
< 11	
< 12	
< 9	
8) Time required for spermatogonium to develop into spermatozoon in sperm formation is :	
One answer only.	
52 days	
62 days	
72 days	
82 days	

9) Congenital toxoplasmosis true A/E:

One answer only.

75% of infants infected in first trimester

65% foetuses involved in first trimester Perinatal mortality rate is 5-10% IgM is seen in 80% of months

10) Ligation of anterior division of internal iliac artery stops intractable pelvic haemorrhage because of :

One answer only.

Lack of collateral circulation Shuting off of blood flow Decrease in arterial pulse pressure Increased capillary clotting

11) A 36-year old lady is in labour with 5 cm dilatation and fetal distress. It is decided to take the patient for cesarian section which of the following resuscitative measures you would do except?

One answer only.

Increase the IV fluids

Make the patient to lie in supine position

Oxygen inhalation

Amino infusion

12) A 40-years-old female with history of fibroid on investigation showed CIN-2 changes. Treatment of choice in this case is :

One answer only.

Hysterectomy

Conization

Cryotherapy

Laser ablation

13) A multiparous woman aged 40 years, presents with menorahagia and progressively increasing dysmenorrhoea. Most probable diagnosis is:

One answer only.

Ca Cervix

Ca Endometrium

Adenomyosis

DUB

14) Medical treatment of ectopic gestation involves use of all the following drugs except:

One answer only.

Prostaglandins

RU-486

Methotrexate

Dexamethasone

15) Commonest mode of contraception in INDIA:

One answer only.

Intra uterine device

Condoms

Sterilization

Oral contraceptive pills(OCP)

16) Ectopic pregnancy is differentiated from abortion by the fact that in ectopic pregnancy:

One answer only.

Pain appears after vaginal bleeding

There is slight amount of bleeding

No enlargement of uterus

Histological examination of products of expulsion shows villi:

17) Dysfuctional uterine bleeding is said to present when there is bleeding due to :

One answer only.

Fibroid

Endometriosis

Irregular ripening and irregular shedding

Chronic endometritis

18) Following a vaginal delivery, a woman develops a fever, lower abdominal pain and ulterine tenderness. She is alert, and her blood pressure and urine output are good. Large gram positive rods suggestive of

1 4 1 10		•								
CIACTRICIA	OPO COON	เท ก	cmoor of	COPUL	managamant	Chan		Inchi		OVCONT
Ciusu iuia	al C SCCII	ш а	SIIICAI VI	CCI VIX.	management	SHUU	ıu	HILLIU	luc all	CALCUL

One answer only.

Immediate radiographic examination for gas in uterus High dose antibiotic therapy Hysterectomy close observation for renal failure or hemolysis

19) In the treatment of stress incontinence, the disadvantages of the Marshall-Marchetti Krantz procedure compared with other surgical alternative include:

One answer only.

Osteitis pubis

High failure rate

Urinary retention

Increased incidence of urinary tract infections

20) In a community of 3000 people, 80% are Hindus, 10% Muslims, 6% Sikhs, 3% Christians and 1% Jains. To select a sample of 300 people to analyse food habits, ideal sample would be :

One answer only.

Simple random

Inverse sampling

Stratified random

Systematic random

21) Engaging diam, in fully extended head:

One answer only.

Mento occipital Submento bregmatic Biparietal

Mentovertical

22) Caesarean section has to be done in which of the following conditions:

One answer only.

Previous LSCS of transverse lie Previous LSCS for ante partum haemorrhage Previous LSCS for myomectomy scar 2 years back Previous vesicovaginal repair

23) A 38-year-old lady on colposcopic examination is negative for cervical intra epithelial neoplasia but endocervical curettage shows malignant cells. Next step in the management is:

One answer only.

Vaginal hysterectomh Repeat colposcopy Diagnostic conistion Total hysterectomy

24) Which of the following is true regarding renal clearance?

One answer only.

Renal blood flow is 400 ml/minute Inulin is very useful for determination of renal blood flow. Para amino hippuric acid is used for measuring renal plasma flow Normal value of inulin clearance is 1.25 litres/minute

This test has been created at AIPPG.COM

Test ©AIPPG.com 2001-5 All Rights Reserved worldwide.

AIIMS section PLAB section FORUMS

AIPPG

Obstertrics and Gynaecology Mock Test 24 Quest. / 20 Min.

1	According	to MTP	Act. 2	doctor's o	pinion is	required	when	pregnancy	is '	:
-	, riccol ullig	, to make	1100, -	doctor b	PILITOIL IS	I cquii cu	*****	programme	10	

One answer only.

10 weeks

6 weeks

>12 weeks

>20 weeks

8 weeks

2) A 30 yrs. old multigravida presented with transverse lie with hand prolapse in IInd stage of labour with dead fetus. The treatment is :

Choose 2 of the following options.

Chemical caesarean section

LSCS

Craniotomy

Decapitation

Cleidotomy

3) A 26 year lod female with 3 living issue having cervical erosion which bleeds to touch, diagnosis can be done by :

Choose 2 of the following options.

Pap smear

Excision biopsy

Hysteroscopy

Colposcopy

4) During cervical CA surgery to prevent the complication the vault prolapse, should treated with:

Choose 3 of the following options.

Total Hysterectomy

Vaginal hysterectomy

Subtotal hysterectomy

Abdominal Hysterectomy

5) Sexual development in the adolescent girls occur in the following order:

One answer only.

Thelarche, puberche, growth, menarche Puberty, thelarche, menarche, growth Growth, thelarche, puberche

6) A lady presents with 16 weeks pregnancy with acute appendicitis. Management includes:

One answer only.

Conservative

Do early surgery

Appendicectomy with MTP

Appendicectomy after childbirth

Medical therapy and appendicectomy on recurrence

7) Regarding idiopathic cholestasis of pregnancy:

Choose 3 of the following options.

Deep jaundice is present
Pruritus is the first symptom
Maximum incidence during III trimester
Increased liver transaminase
Hepatic necrosis present

8) Fetal heart activity can be detected by sonography at about :

One answer only.

- 5 weeks
- 6 weeks
- 7 weeks
- 8 weeks
- 9 weeks

9) In a patient with peivic inflammatory disease due to tuberculosis, which of the following statements is true

Choose 3 of the following options.

Mycobacterium can be grown from menstrual blood Associated with infertility Ectopic pregnancy is common Dysmenorrhea is a common presentation

10) A patient with amenorrhea had bleeding after giving a trial of progesterone. This implies :

Choose 4 of the following options.

Sufficient estrogen Sufficient progesterone Normal ovarian function Intact endometrium Intact pituitary axis

11) In polycystic ovarian diseases, all of the following are seen except:

Choose 2 of the following options.

Endometrial carcinoma Increased FSH Streak ovaries Insulin resistance Hirsutism

12) True about indications for prevention of Rhisoimmunization :

One answer only.

Given to the newborn within 72 hrs. of birth Required when baby is Rh+ & mother Rh-Can be helpful in ABO incompatibility
Can be given upto one month of age f baby

13) Treatment for 32 ys. old multipara with dysfunctional uterine bleeding (DUB) is :

One answer only.

Progestrogens Danazol Prostaglandins Endometrial ablation Hysteretomy

14)	Cardiac activit	v of fetus by	transabdominal	USG is seen	earliest at	what 9	gestational	as	g	e

One answer only.

5th week

6th week

8th week

9th week

15) Which of the following cardiovascular change is abnormal in pregnancy:

Choose 2 of the following options.

Enlarged cardiac shilhoute Increased S1 split Right axis deviation on ECG Early diastoic murmur HR incrased by 10 to 15 per minute

16) yrs. female, mass in pelvis detected clinically, following investigations should be done except:

One answer only.

CT

Laparoscopy

PAP smear

USG

17) In transvaginal ultrasund, earliest detection of gestation sac is by :

One answer only.

- 21 days after ovulation
- 21 days after implantation
- 28 days post ovulation
- 14 days after ovulation

18) All are seen in testicular feminization syndrome	except	:
--	--------	---

One answer only.

46 XY

Primary amenorrhoea

Short stature

Vagina may present

19) Cause of decubitus ulcer in uterine proplase is :

One answer only.

Friction

Venous congestion

Intercourse

Trauma

20) A 35 year old woman with dysmenorrhea and menorrhagia of 6 months duration showed an enlarged uterus of 20 weeks which was tender, the possible diagnosis is :

One answer only.

Adenomyosis

Fibroid

Carcinoma endometrium

PID

21) Among the following, which is a feature of testicular feminization syndrome :

One answer only.

XX pattern

Commonly reared as male

Well formed female internal genitalia

High testosterone levels

22) A 50 year old woman, nulliparous, diabetic and obese presenting with post-menopausal bleeding can be any of the following except:

One answer only.

Carcinoma in situ of cervix Carcinoma endometrium DUB

None of the above

23) OC pills intake cause psychiatric symptoms, and abdominal pain. Diagnosis is :

One answer only.

Acute intermittent porphyria Systemic lupus Thromobosis Anemia

24) A lady with IUCD becomes pregnant with tail of IUCD being seen next course of action is :

One answer only.

MTP
Remove the IUCD
Continue the pregnancy
Remove IUCD and terminate pregnancy

This test has been created at AIPPG.COM

Test ©AIPPG.com 2001-5 All Rights Reserved worldwide.

AIIMS section PLAB section FORUMS



hosting site builder email marketing web apps domains

A Problem Occurred While Processing Your Request

For additional assistance, please visit our Help Center

Sorry, but this account has been suspended and cannot be accessed.

This account and all its services have been suspended for violating the Bravenet Terms of Service Agreement.

If you own this account, you may login to this member account and use the service managers in the Members Area to edit and remove the violation from your service(s).

Once you are certain that the problem has been resolved, contact the Support Center and our staff will be happy to review your changes and re-activate your account.

If you would like to review the Terms of Service agreement, click here.

If you do not own this account, use your Back button to return to the previous page.

Web A	lgg	licati	ons
	РР.		

Blogs / Journals Guestbooks **Email Forms** Message Forums Hit Counters Photo Albums Online Calendars

Hosting Solutions

Build a Website Register a Domain Web Hosting **Email Hosting** Databases PHP / Apache WYSIWYG Builder Webmail

Build a Subscriber List Create a Newsletter

Online Marketing

Email Marketing

Advertisers **Publishers** Affiliate Programs

Help

Help / Support Webmaster Resources Sitemap

Bravenet

About Bravenet Terms / Privacy Careers

Partner Tools

Build a Toolbar Free Business Cards Website Templates Accept Credit Cards One-Click Advertising Deals for Small Business Website Ads Speaking Characters

AIPPG

PLAB Exam / Test Preparation and Guidance

PLAB Home Part 1

Part 2 Books Order Now

PLAB EXAM

Introduction: PLAB Examination: What is this examination, who all can appear for this test/ Exam

PLAB part 1 Details: Find all details about Part one here: format of examination, suggested syllabus of exam, marking method- Angoff's Method and more. Updated: the new changed mcg and emg format of the test(Implications of this)

PLAB part 2 Details: The OSCE examination: Objective structured clinical examination is the practical part of this exam held only in UK.All information about books, courses. (clinical)

PLAB Books List: How to prepare, what all books to read, which EMQs to solve and how to buy these EMQ books. Read more...

Links useful for candidates: Follow these links to find out more about the test, job search after clearing the examination and also some general info on Health Sciences in UK. Accommodation

Download Past PLAB EMQS: Previously asked EMQs in part one exam as recollected by students. (To contribute questions mail to contribute[at] aippg.com). Past osce stations, mock themes, pdf files for part 2 and more material. See aippg.net for latest papers. available (free!) (July 2004 emgs added) (NHS) course

<u>Visit our PLAB forum</u>: Ask and answer queries, questions about the exam.



Last Posts in AIPPG PLAB Forums

Success in MRCP PACES

Get the right preparation method. Succeed with the correct approach. www.e-paces.com

VT By Assessment

Save time, complete your portfolio of evidence for ORE online! www.vtbyassessment.com AdChoices D

Viewers are requested to consult GMC, PLAB exam section for new dates & announcements. exams dates, Also visit our post plab forum for Doctors Jobs, Locums, HSMP options, what is the situation there? Read in forums.

©www.AIPPG.com 2001-5disclaimer/terms of use

Feedback / Contact us by this form or mailto aippg@aippg.com

Last Changed October 31st 2005



High-Yield USMLE Q Banks

For Step 1 and Step 2 CK only from the FIRST AID Authors! www.UsmleRx.com

TOEIC Bangkok

600+ TOEIC course that guarantees you get 600+ points! www.thaitoeic.com

A320,B737, **ERJ145,EMB170**

JAA / DGCA Type Ratings in Dubai fr14.900Euro incl. Free MCC www.rjflightacademy.com

MRCPsych preparation

Online MCQs for the MRCPsych exams Practice previous exam questions www.mrcpsychmentor.com

Free English **Courses**

World-Class English Courses Include Free & Paid Course Material. www.Livemocha.com

At AIPPG we would like everyone to view the forums regarding the tough job situation in Britain for overseas doctors after this exam.

★ Home ♦ Home

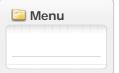
MRCOG & DRCOG Courses MCQ, EMQ, SAQ and OSCE courses Exam oriented - in Birmingham www.acecourses.co.uk
American M.D. Curriculum
Study at Manipal Campus, Practise Medicine in the U.S. Apply Today! www.AUAMed.org

TOEIC Bangkok 600+ TOEIC course that guarantees you get 600+ points! www.thaitoeic.com

< >

AdChoices D

If this is your first visit, be sure to check out the **FAQ** by clicking the link above. You may have to **register** before you can post: click the register link above to proceed. To start viewing messages, select the forum that you want to visit from the selection below.



HOME

My USMLE step one experience

by Published on 07-17-2011 12:38 AM Categories: USMLE,

Ηi

This is Rabia from pakistan. I m not a member of this forum but i have been benefitting from this forum as a guest ...

Read More 🖈

How to match Headings to Paragraphs in IELTS Reading (Part III)

by saru74 Published on 06-27-2011 08:49 AM Categories: IELTS,

Hi again! This week has been very cold in the beautiful Brizzy (Brisbane) but today there is a shiny sun in the sky. I ...

Read More 🖈

FMGE screening exam Syllabus

by AIPPGSupport Published on 05-28-2011 04:10 AM

Syllabus For FMGE (Screening Test for Indian Nationals with Foreign Medical Qualifications)

[url]http://NATBOARD.edu.in[/url] ...

1 Comment

Read More 🗪

Australian Dental Council Exams

by Published on 05-22-2011 11:51 AM

ADC exam is conducted in 2 parts.

ADC part 1 consists of 160 MCQ and Three (3) short answer questions (SAQ) ...

1 Comment

Read More 🗩

my IELTS experience (band 8.5 overall)

by Published on 05-21-2011 10:19 AM Categories:

IELTS,

indica Guest

Posted: Tue Mar 15, 2005 6:18 pm Post subject:

I would like to ...

Read More :

AIPGMEE 2005

by AIPPGSupport Published on 05-20-2011 08:22 AM <head> <meta http-equiv="Content-Type" content="text/html; charset=windows-1252"> <title>All india 2005 aipgme...

MRCOG & DRCOG Courses MCQ, EMQ, SAQ and OSCE courses Exam oriented - in Birmingham www.acecourses.co.uk

TOEIC Bangkok 600+ TOEIC course that guarantees you get 600+ points! www.thaitoeic.com

A320,B737, ERJ145,EMB170 JAA / DGCA Type Ratings in Dubai fr14.900Euro incl. Free MCC www.riflightacademy.com

AdChoices ▶

Contact Us AIPPG Forums Archive Top

All times are GMT. The time now is 12:15 PM.

Powered by vBulletin a Version 4.1.3 Copyright © 2011 vBulletin Solutions, Inc. All rights reserved.

1 2 3 4 5 6 7 8 9 10 11 12 13 14 15 16 17 18 19 20 21 22 23 24 25 26 27 28 29 30 31 32 33

Embedded Secure Document

The file http://www.aippg.com/pg_pdf/USMLE_named_diseases.pdf is a secure document that has been embedded in this document. Double click the pushpin to view.





MEDICAL STUDENTS SECTION : AIPPG.com Contribute at contribute@aippg.com

"PPG LISTS" © SOME COMMON LABORATORY TESTS GUIDE

a-1 FETOPROTEIN (ALPHA-I-FETOPROTEIN) Elevated in: Hepatocellular carcinoma (usually values >1000 ng/ml), germinal neoplasms (testis, ovary, mediastinum, retroperitoneum), liver disease (alcoholic cirrhosis, acute hepatitis, chronic active hepatitis), fetal anencephaly, spina bifida ______ **ACETONE** (serum or plasma) **Elevated in:** DKA, starvation, isopropanol Ingestion ACID PHOSPHATASE (serum) **Elevated in:** Carcinoma of prostate, other neoplasms (breast, bone), Paget's disease, osteogenesis imperfecta, malignant invasion of bone, Gaucher's disease, multiple myeloma, myeloproliferative disorders, benign prostatic hypertrophy, prostatic palpation or surgery, hyperparathyroidism, liver disease, chronic renal failure ALANINE AMINOTRANSFERASE (ALT, SGPT) **Elevated in:** Liver disease (hepatitis, cirrhosis, Reye's syndrome), hepatic congestion, infectious mononucleosis, MI, myocarditis, severe muscle trauma, dermatomyositis/polymyositis, muscular dystrophy, drugs (antibiotics, narcotics, antihypertensive agents, heparin, labetalol, lovastatin, NSAIDs, amiodarone, chlorpromazine, phenytoin), malignancy, renal and pulmonary infarction, convulsions, eclampsia, shock liver **ALBUMIN** (serum) **Elevated in: Dehydration** Decreased in: Liver disease, nephrotic syndrome, poor nutritional status, rapid IV hydration, protein-losing enteropathies (inflammatory bowel disease), severe bums, neoplasia, chronic inflammatory diseases, pregnancy, oral contraceptives, prolonged immobilization ALDOLASE (serum) **Elevated in:** Muscular dystrophy, rhabdomyolysis, dermatomyositis/polymyositis, trichinosis, acute hepatitis and other liver diseases, Ml, prostatic carcinoma, hemorrhagic pancreatitis, gangrene, delirium tremens

Decreased in:

Loss of muscle mass, late stages of muscular dystrophy
ALKALINE PHOSPHATASE (serum)
Elevated in:
Biliary obstruction, cirrhosis (particularly primary biliary cirrhosis), liver disease (hepatitis, infiltrative liver diseases, fatty metamorphosis), Paget's disease of bone, osteitis deformans, rickets, osteomalacia, hypervitaminosis D, hyperparathyroidism, hyperthyroidism, ulcerative colitis, bowel perforation, bone metastases, healing fractures, bone neoplasms, acromegaly, infectious mononucleosis, CMV infections, sepsis, pulmonary infarction, CHF, hypernephroma, leukemia, myelofibrosis, multiple myeloma, drugs (estrogens, albumin, erythromycin and other antibiotics, cholestasis-producing drugs [phenothiazines])
Decreased in:
Hypothyroidism, pernicious anemia, hypophosphatemia, hypervitaminosis D, malnutrition
AMMONIA (serum)
Elevated in:
Hepatic failure, hepatic encephalopathy, Reye's syndrome, portacaval shunt, drugs (diuretics, polymyxin B. methicillin)
Decreased in:
Drugs (neomycin, lactulose, tetracycline), renal failure
AMYLASE (serum)
Elevated in:
Acute pancreatitis, pancreatic neoplasm, abscess, pseudocyst, ascites, macroamylasemia, perforated peptic ulcer, intestinal obstraction, intestinal infarction, acute cholecyshtis, appendicitis, ruptured ectopic pregnancy, salivary gland inflammation, peritonitis, burns, diabetic ketoacidosis, renal insufficiency, drugs (morphine), carcinomatosis of lung, esophagus, ovary, acute ethanol ingestion
Decreased in:
Advanced chronic pancreatitis, hepatic necrosis
ANGIOTENSIN CONVERTING ENZYME (ACE level)
Elevated in:
Sarcoidosis, primary biliary cirrhosis, alcoholic liver disease, hyperthyroidism, hyperparathyroidism, diabetes mellitus, amyloidosis, multiple myeloma, lung disease (asbestosis, silicosis, berylliosis, allergic alveolitis, coccidioidomycosis), Gaucher's disease, leprosy
ANION GAP
Elevated in:
Lactic acidosis
Ketoacidosis (DKA, alcoholic starvation)
Uremia (chronic renal failure)
Ingestion of toxins (paraldehyde, methanol, salicylates, ethylene glycol)
Decreased in:

Hypoalbum nemia, severe hypermagnesem a, IgG myeloma, littaum toxicity, lab error (falsely
Decreased sodium or overestimation of bicarbonate or chloride)
ANTI-DNA
Present in:
SLE, chronic active hepatitis, infectious mononucleosis, biliary cirrhosis
ANTI-STREPTOLYSIN O TITER (STREPTOZYME, ASLO titer)
Elevated in:
Streptococcal upper airway infection, acute rheumatic fever, acute glomerulonephritis, increased levels of B-lipoprotein
NOTE: A fourfold increase in titer between acute and convalescent specimens is diagnostic of streptococcal upper airway infection regardless of the initial titer.
ANTIMITOCHONDRIAL ANTIBODY
Elevated in:
Primary biliary cirrhosis (85-95%), chronic active hepatitis (25%-30%) cryptogenic cirrhosis (25-30%)
ANTINUCLEAR ANTIBODY (ANA)
Positive test:
SLE (more significant if titer >1: 160), drugs (phenytoin, ethosuximide, pnmudone, methyldopa, hydralazine, carbamazepine, penicillin, procainamide, chlorpromazine, griseofulvin, thiazides), chronic active hepatltis, age over 60 yr (particularly age over 80), rheumatoid arthritls, scleroderma, mixed connective tissue disease, necrotizing vasculitis, Sjogren's syndrome (SS), tuberculosis, pulmonary interstitial fibrosis
ANTITHROMBIN III
Decreased in:
Hereditary deficiency of antithrombin III, DIC, pulmonary embolism, cirrhosis, thrombolytic therapy, chronic liver failure, post-surgery, third trimester of pregnancy, oral contraceptives, nephrotic syndrome, IV heparin >3 days, sepsis
Elevated in:
Warfarin drugs, post-MI
ASPARTATE AMINOTRANSFERASE (AST, SGOT)
Elevated in:
Liver disease (hepatitis, cirrhosis, Reye's syndrome), hepatic congestion, infectious mononucleosis, MI, myocarditis, severe muscle trauma, dermatomyositis/polymyositis, muscular dystrophy, drugs (antibiotics, narcotics, antihypertensive agents, heparin, labetalol, lovastatin, NSAIDs, phenytoin, amiodarone, chlorpromazine), malignancy, renal and pulmonary infarction, convulsions, eclampsia
BASOPHIL COUNT
Elevated in:

Leukemia, inflammatory processes, polycythemia vera, Hodgkin's Iymphoma, hemolytic anemia, after splenectomy, myeloid metaplasia
Decreased in:
Stress, hypersensitivity reaction, steroids, pregnancy, hyperthyroidism
BILIRUBIN, DIRECT (conjugated bilirubin)
Elevated in:
Hepatocellular disease, biliary obstruction, drug-induced cholestasis, hereditary disorders (Dubin-Johnson syndrome, Rotor's syndrome)
BILIRUBIN, INDIRECT (unconjugated bilirubin)
Elevated in:
Hemolysis, liver disease (hepatitis cirrhosis, neoplasm), hepatic congestion secondary to congestive heart failure, heredltary dlsorders (Gilbert's disease, Crigler-Najjar syndrome)
BILIRUBIN, TOTAL
Elevated in:
Liver disease (hepatitis, cirrhosis, cholangitis, neoplasm, biliary obstruction, infectious mononucleosis), hereditary disorders (Gilbert's dsease, Dubin-Johnson syndrome), drugs (steroids, diphenylhydanton, phenothiazines, penicillin, erythromycin, clindamycin, captopril, amphotericin B. sulfonamides, azathioprine, isoniazid, 5-aminosalicylic acid, allopurinol, methyldopa, indomethacin, halothane, oral contracepuves, procainamide, tolbutamide, labetalol), hemolysis, pulmonary embolism or infarct, hepatic congestion secondary to CHF
BLEEDING TIME (modified Ivy method)
Elevated in:
Thrombocytopenia, capillary wall abnormalities, platelet abnormalities (Bernard-Soulier, Glamzmann's), drugs (aspirin, warfarin, antinflammatory medications, streptokinase, urokinase, dextran, B lactam antibiotics, moxalactam), DIC, cirrhosis, uremia, myeloproliferative dlsorders, Von Willebrand's
C-REACTIVE PROTEIN
Elevated in:
Rheumatoid arthritis, rheumatic fever, inflammatory bowel disease, bacterial infections, MI, oral contraceptives, third trimester of pregnancy (acute phase reactant), inflammatory and neoplastic diseases
CALCITONIN (serum)
Elevated in:
$Medullary\ carcinoma\ of\ the\ thyroid\ (particularly\ if\ level>1500\ pg/ml),\ carcinoma\ of\ the\ breast,\ APUDomas,\ carcinolds,\ renal\ failure,\ thyroiditis$
CALCIUM (serum)
Increased in:

-Hyperparathyroidism, primary (due to hyperplasia or adenoma of parathyroids) or secondary
-Hyperparathyroidism due to parathormone-secreting cancer -Hematologic malignancies (e.g., myeloma, lymphoma, leukemia)
-Excess vitamin D intake
-Bone tumor (Metastatic carcinoma (10% of patients))
-Acute osteoporosis (e.g., immobilization of young patients or in Paget's disease)
-Milk-alkali (Burnett's) syndrome
-Idiopathic hypercalcemia of infants
-Infantile hypophosphatasia
-Berylliosis
-Hyperthyroidism (some patients)
-Cushing's syndrome (some patients)
-Addison's disease (some patients)
-Myxedema (some patients)
-Hyperproteinemia (Sarcoidosis, -Multiple myeloma (some patients))
-Thiazide drugs
-Artifactual (e.g., venous stasis during blood collection, use of cork-stoppered test tubes)
Decreased in:
-Hypoparathyroidism (Surgical; Idiopathic; Pseudohypoparathyroidism)
-Malabsorption of calcium and vitamin D (Obstructive jaundice)
-Hypoalbuminemia (Cachexia, Nephrotic syndrome, Sprue, Celiac disease, Cystic fibrosis of pancreas)
-Chronic renal disease with uremia and phosphate retention
-Acute pancreatitis with extensive fat necrosis
-Insufficient calcium, phosphorus, and vitamin D ingestion (Bone disease (osteomalacia, rickets); Starvation; Late pregnancy)
Total serum protein should always be known for proper interpretation of serum calcium levels.
CARBOXYHEMOGLOBIN (CARBON MONOXIDE; CO)
Elevated in:
Smoking, exposure to smoking, exposure to automobile exhaust fumes malfunctioning gas-burning appliances
CARCINOEMBRYONIC ANTIGEN (CEA)
Elevated in:
Colorectal carcinomas, pancreatic carcmomas, and metastatic disease usually produce higher elevations (>20 ng/ml)
Carcinomas of the esophagus, stomach, small intestine, liver, breast ovary, lung and thyroid usually produce lesser elevations
Benign conditions (smoking, inflammatory bowel disease hypothyroidism, cirrhosis, pancreatitis, infections) usually produce ievels <10 ng/ml

Detected in:

SLE, drug-induced lupus, long-term phenothiazine therapy, multiple myeloma, ulcerative colhis, rheumatoid arthritis, postpartum, hemophilia, neoplasms, chronic inflammatory states

COLD AGGLUTININS TITER
Elevated in:
Primary atypical pneumonia (mycoplasma pneumonia), infectious mononucleosis, CMV infection
Other: hepatic cirrhosis, acquired hemolytic anemia, frostbite, multiple myeloma, Iymphoma, malaria
COMPLEMENT (C3, C4)
C3 is increased in:
Acute and chronic inflammation (slightly), obstructive jaundice
C3 is decreased in:
Acute glomerulonephritis, systemic lupus erythromatosis
COOMBS, DIRECT
Positive:
Autoimmune hemolytic anemia, erythroblastosis fetalis, transfusion reactions, drugs (a-methyldopa, peniecllins, tetraeyeline, sulfonamides, levodopa, cephalosporins, quinidine, insulin)
False positive:
May be seen with cold agglutinins
COOMBS, INDIRECT
Positive:
Acquired hemolytic anemia, incompatible cross-matched blood, anti-Rh antibodies, drugs (methyldopa, mefenamic acid, levodopa)
COPPER (serum)
Increased in:
-Anemias (Pernicious anemia, Megaloblastic anemia of pregnancy, Iron deficiency anemia, Aplastic anemia, Leukemia, acute and chronic, Infection, acute and chronic, Malignant lymphoma, Hemochromatosis)
-Collagen diseases (including SLE, rheumatoid arthritis, acute rheumatic fever, glomerulonephritis)
-Hypothyroidism
-Hyperthyroidism
-Frequently associated with increased C-reactive protein
Decreased in:
-Nephrosis (ceruloplasmin lost in urine)
-Wilson's disease
-Acute leukemia in remission
-Some iron deficiency anemias of childhood (that require copper as well as iron therapy)
-Kwashiorkor

-Ectopic ACTH production (i.e., oat cell carcinoma of lung), loss of normal diurnal variation, pregnancy, chronic renal failure Primary adrenocortical insufficiency, anterior pituitary hypofunction, secondary adrenocortical insufficiency, adrenogenital **Elevated in:** MI, myocarditis, rhabdomyolysis, myositis, crush injury/trauma, polymyositis, dermatomyositis, vigorous exercise, muscular dystrophy, myxedema, seizures, malignant hyperthermia syndrome, IM injections, CVA, pulmonary embolism and infarction, acute dissection of aorta Decreased in: Steroids, decreased muscle mass, connective tissue disorders, alcoholic liver disease, metastatic neoplasms **CREATINE KINASE ISOENZYMES CK-MB** Elevated in: Mi, myocarditis, pericarditis, muscular dystrophy, cardiac defibrillation, cardiac surgery, extensive rhabdomyolysis, strenuous exercise (marathon runners), mixed conmective tissue disease, cardiomyopathy, hypothermia CK-MM Elevated in: crush injury, seizures, malignant hyperthermia syndrome, rhabdomyolysis, myositis, polymyositis, dermatomyositis, vigorous exercise, muscular dystrophy, IM injections, acute dissection of aorta CK-BB Elevated in: CVA, subarachnoid hemorrhage, neoplasms (prostate, Gl tract, brain, ovary, breast, lung), severe shock, bowel infarction, hypothermia ______ **CREATININE** (serum) Elevated in: Renal insufficiency (acute and chronic), Decreased renal perfusion (hypotension, dehydration, CHF), urinary tract infection, rhabdomyolysis, ketonemia Drugs (antibiotics [aminoglycosides, cephalosporins], hydantoin, diuretics, methyldopa) Falsely elevated in: DKA, administration of some cephalosporins (e.g., cefoxitin, cephalothin) Decreased in:

Decreased muscle mass (including amputees and older persons), pregnancy, prolonged debilitation

http://www.aippg.com/tests.htm[12/09/2011 19:19:10]

CREATININE CLEARANCE

FERRITIN (serum) **Elevated in:** Hyperthyroidism, inflammatory states, liver disease (ferritin elevated from necrotic hepatocytes), neoplasms (neuroblastomas, Iymphomas, leukemia, breast carcinoma), iron replacement therapy, hemochromatosis Decreased in: Iron deficiency anemia http://www.aippg.com/tests.htm[12/09/2011 19:19:10]

Glucose intolerance, diabetes mellitus, Cushing's syndrome, acromegaly, pheochromocytoma
GLUCOSE, FASTING
Elevated in:
Diabetes mellitus, stress, infections, MI, CVA, Cushing's syndrome, acromegaly, acute pancreatitis, glucagonoma, hemocbromatosis, drugs (glucocorticoids, diuretics [thiazides, loop diuretics]), glucose intolerance
GLUCOSE, POSTPRANDIAL
Elevated in:
Diabetes mellitus, glucose intolerance
Decreased in:
Post-gastrointestinal resection, reactive hypoglycemia, hereditary fructose intolerance, galactosemia, leucine sensitivity
GLYCATED (GLYCOSYLATED) HEMOGLOBIN (HbA1c)
Elevated in:
Uncontrolled diabetes mellitus (glycated hemoglobin levels reflect the level of glucose control over the preceding 120 days)
Decreased in:
Hemolytic anemias,
Decreased RBC survival, pregnancy, chronic blood loss, chronic renal failure, insulinoma
HAM TEST (acid serum test)
Positive in:
Paroxysmal nocturnal hemoglobinuria (PNH)
False positive in:
Hereditary or acquired spherocytosis, recent transfusion with aged RBC, aplastic anemia, myeloproliferative syndromes, leukemia, hereditary dyserythropoietic anemia type II (HEMPAS)
HAPTOGLOBIN (serum)
Elevated in:
Inflammation (acute phase reactant), collagen-vascular diseases, infections (acute phase reactant), drugs (androgens)
Decreased in:
Hemolysis (intravascular > extravascular), megaloblastic anemia, severe liver disease, large tissue hematomas, infectious mononucleosis, drugs (oral contraceptives)
HEMATOCRIT
Elevated in:
Polycythemia vera, smoking, COPD, high altitudes, dehydration, hypovolemia

Decreased in:
Blood loss (GI, GU), anemia, pregnancy
HEMOGLOBIN
Elevated in:
Hemoconcentration, dehydration, polycythemia vera, COPD, high altitudes, false elevations (hyperlipemic plasma, WBC >50,000 mm3), stress
Decreased in:
Hemorrhage (GI, GU), anemia
HEPATITIS A ANTIBODY
Present in:
Viral hepatitis A, can be IgM or IgG (if IgM, acute hepatitis A; if IgG, previous infection with hepatitis A)
HEPATITIS B SURFACE ANTIGEN (HBsAg)
Detected in:
Acute viral hepatitis Type B. Chronic hepatitis B
HIGH DENSITY LIPOPROTEIN (HDL) CHOLESTEROL
Increased:
Use of gemfibrozil, nicotinic acid, estrogens, regular aerobic exercise, small (1 oz) daily alcohol intake
Decreased:
Deficiency of apoproteins, liver disease, probucol ingestion, Tangier disease
NOTE: A cholesterol/HDL ratio >4.5 is associated with increased risk of coronary artery disease.
IMMUNE COMPLEX ASSAY
Detected in:
Collagen-vascular disorders, glomerulonephritis, neoplastic diseases, malaria, primary biliary cirrhosis, chronic acute hepatitis, bacterial endocarditis, vasculitis
IMMUNOGLOBULINS
Elevated in:
-IgA: Iymphoproliferative disorders, Berger's nephropathy, chronic infections, autoimmune disorders, liver disease
-IgE: allergic disorders, parasitic infections, immunological disorders IgE myeloma
-IgG: chronic granulomatous infections, infectious diseases, inflammation, myeloma, liver disease
-IgM: primary biliary cirrhosis, infectious diseases (brucellosis, malaria), Waldenstrom's macroglobulinemia, liver disease

-IgA: nephrotic syndrome, protein-losing enteropathy, congenital deficiency, Iymphocytic leukemia, ataxia-telengiectasia, chronic eosinopulmonary disease
-IgE: hypogammaglobulinemia, neoplasm (breast, bronchial, cervical) ataxia, telengiectasia
-IgG: congenital or acquired deficiency, Iymphocytic leukemia, phenytoin, methylprednisolone, nephrotic syndrome, protein-losing enteropathy
-IgM: congenital deficiency, lymphocytic leukemia, nephrotic syndrome
IRON-BINDING CAPACITY (TIBC)
Elevated in:
Iron deficiency anemia, pregnancy, polycythemia
Decreased in:
Anemia of chronic disease, hemochromatosis, chronic liver disease, hemolytic anemias, malnutrition (protein depletion)
LACTATE (blood)
Increased in:
(Without signifigant acidosis): Muscular exercise, hyperbentilation, glucaon, glycogen storage disease, severe anemia, pyruvate infusion, HCO3 infusion, glucose and insulin infusion.
(With hypoxia and acidosis): Acute hemorrage, circulatory collapse, cyanotic heart disease, severe acute CHF, acute anoxemia, extracorpeal circulation, epinephrine
(Idiopathic): Mild uremia, infections (esp. pyelonephritis), septicemia, cirrhosis, acute pancreatitis (+/-), third trimester of pregnancy, severe vascular disease, leukemia, anemia, chronic alcoholism, subacute bacterial endocarditis, poliomyelitis
LACTATE DEHYDROGENASE (LDH)
Elevated in:
Infarction of myocardium, lung, kidney
Diseases of cardiopulmonary system, liver, collagen, CNS
Hemolytic anemias, megaloblastic anemias, transfusions, seizures, muscle trauma, muscular dystrophy, acute pancreatitis hypotension shock, infectious mononucleosis, inflammation, neoplasia, intestinai obstruction, hypothyroidism
LACTATE DEHYDROGENASE ISOENZYMES
Abnormal values:
LDH1 > LDH2: MI (can also be seen with hemolytic anemias, pernicious anemia, folate deficiency, renal infarct)
LDH5 > LDH4: liver disease (cirrhosis, hepatitis, hepatic congestion)
LEGIONELLA TITER
Positive in:
Legionnaire's disease (presumptive: > 1:256 titer; definitive: fourfold titer increase to >1: 128)

LEUKOCYTE ALKALINE PHOSPHATASE (LAP SCORE)
Elevated in:
Leukemoid reactions, neutrophilia secondary to infections (except in sickle cell crisisf€no significant increase in LAP score), Hodgkin's disease, polycythemia vera, hairy cell leukemia, aplastic anemia, Down's syndrome, myelofibrosis
Decreased in:
Acute and chronic granulocytic leukemia, thrombocytopenic purpura, paroxysmal nocturnal hemoglobinuria (PNH), hypophosphatemia, collagen disorders
LIPASE
Elevated in:
Acute pancreatitis, perforated peptic ulcer, carcinoma of pancreas (early stage), pancreatic duct obstruction
LOW DENSITY LIPOPROTEIN (LDL) CHOLESTEROL
Elevated in:
Primary hyperlipoproteinemia, diet high in saturated fats, acute MI, hypothyroidism, primary biliary cirrhosis, nephrosis, driabetes mellitus
Decreased in:
Abetalipoproteinemia, advanced liver disease, malabsorption, malnutrition
LYMPHOCYTES
Elevated in:
Chronic infections, infectious mononucleosis and other viral infections, CLL, Hodgkin's disease, ulcerative colitis, hypoadrenalism, ITP
Decreased in:
AIDS, ARC, bone marrow suppression from chemotherapeutic agents or chemotherapy, aplastic anemia, neoplasms, steroids, adrenocortical hyperfunction, neurologic disorders (multiple sclerosis, myasthenia gravis, Guillain-Barre syndrome)
MAGNESIUM (serum)
Increased in:
-Renal failure
-Diabetic coma before treatment
-Hypothyroidism
-Addison's disease and after adrenalectomy
-Controlled diabetes mellitus in older patients
-Administration of antacids containing magnesium
Decreased in:
-GI disease showing malabsorption and abnormal loss of GI fluids (e.g., nontropical sprue, small bowel resection, biliary and intestinal fistulas, abdominal irradiation, prolonged aspiration of intestinal contents, celiac disease and other causes of steatorrhea)
- Acuta alcahalism and alcahalic cirrhasis

-Insulin treatment oof diabetic coma
-Hyperthyroidism
-Aldosteronism
-Hyperparathyroidism
-Lytic tumors of bone
-Diuretic drug therapy (e.g., ethacrynic acid, furosemide)
-Some cases of renal disease (e.g., glomerulonephritis, pyeloneI phritis, renal tubular acidosis)
-Acute pancreatitis
-Excessive lactation
-Idiopathic disorders
Magnesium deficiency may cause apparently unexplained hypocalcemia and hypokalemia; the patients may have neurologic and GI symptoms
MEAN CORPUSCULAR VOLUME (MCV)
Elevated in:
Vitamin B12 deficiency, folic acid deficiency, liver disease, alcohol abuse, reticulocytosis, hypothyroidism, marrow aplasia, myelofibrosis
Decreased in:
Iron deficiency, thalassemia syndrome and other hemoglobinopathies, anemia of chronic disease, sideroblastic anemia, chronic renal failure, lead poisoning
MONOCYTE COUNT
Elevated in:
Viral diseases, parasites, infections, neoplasms, inflammatory bowel disease, monocytic leukemia, Iymphomas, myeloma, sarcoidosis
Decreased in:
Aplastic anemia, Iymphocytic leukemia, glucocorticoid administration
NEUTROPHIL COUNT
Elevated in:
Acute bacterial infections, acute MI, stress, neoplasms, myelocytic leukemia
Decreased in:
Viral infections, aplastic anemias, immunosuppressive drugs, radiation therapy to bone marrow, agranulocytosis, drugs (antibiotics, antithyroidals), Iymphocytic and monocytic leukemias
OSMOLALITY, SERUM
It can be estimated by the following formula:
2([Na] + [K]) + Glucose/18 + BUN/2.8

-Childhood

-Myelogenous leukemia

-Acute yellow atrophy
-High intestinal obstruction
-Sarcoidosis (some patients)
-Milk-alkali (Burnett's) syndrome (some patients)
-Artifactual increase by hemolysis of blood
Decreased in
-Alcoholism*
-Diabetes mellitus*
-Hyperalimentation*
-Nutritional recovery syndrome* (rapid refeeding after prolonged starvation)
-Alkalosis, respiratory (e.g., gram-negative bacteremia) or metabolic
-Acute gout
-Salicylate poisoning
-Administration of glucose intravenously (e.g., recovery after severe burns, hyperalimentation)
-Administration of anabolic steroids, androgens, epinephrine, glucagon, insulin
-Acidosis (especially ketoacidosis)
-Hyperparathyroidism
-Renal tubular defects (e.g., Fanconi syndrome)
-Hypokalemia
-Hypomagnesemia
-Administration of diuretics
-Prolonged hypothermia (e.g., open heart surgery)
-Malabsorption
-Vitamin D deficiency and/or resistance, osteomalacia
-Malnutrition, vomiting, diarrhea
-Administration of phosphate-binding antacids*
-Primary hypophosphatemia
*Indicates conditions associated with severe hypophosphatemia.
Mechanisms of hypophosphatemia are intracellular shift of phosphate, increased loss (via kidney or intestine), or decreased intestinal absorption; usually associated with prior phosphorus depletion. Often, more than one mechanism is operative.
PLATELET COUNT
Elevated in:
Neoplasms (GI tract), CML, polycythemia vera, myelofibrosis with myeloid metaplasia, infections, after splenectomy, postpartum, after hemorrhage, hemophilia, iron deficiency, pancreatitis, cirrhosis
POTASSIUM (serum)

Increased in:

- -Renal failure: (Acute with oliguria or anuria; Chronic end-stage with oliguria (glomerular filtration rate <3-5 ml/minute); Chronic nonoliguric associated with dehydration, obstruction, trauma, or excess potassium)
- -Decreased mineralocorticoid activity: (Addison's disease; Hypofunction of renin-angiotensin-aldosterone system; Pseudohypoaldosteronism; Aldosterone antagonist (e.g., spironolactone))
- -Increased supply of potassium: (Red blood cell hemolysis (transfusion reaction, hemolytic anemia); Excess dietary intake or rapid potassium infusion; Striated muscle (status epilepticus, periodic paralysis); Potassium-retaining drugs (e.g., triamterene); Fluid-electrolyte imbalance (e.g., dehydration, acidosis))
- -Laboratory artifacts (e.g., hemolysis during venipuncture, conditions associated with thrombocytosis, incomplete separation of serum and clot)

Decreased in:

- -Renal and adrenal conditions with metabolic alkalosis: (Administration of diuretics, Primary aidosteronism, Pseudoaldosteronism, Salt-losing nephropathy, Cushing's syndrome)
- -Renal conditions associated with metabolic acidosis: (Renal tubular acidosis, Diuretic phase of acute tubular necrosis, Chronic pyelonephritis, Diuresis following relief of urinary tract obstruction)
- -Gastrointestinal conditions: (Vomiting, gastric auctioning; Villous adenoma; Cancer of colon; Chronic laxative abuse; Zollinger-Ellison syndrome; Chronic diarrhea; Ureterosigmoidostomy)

.....

PROLACTIN

Elevated in:

Prolactinomas (level >200 highly suggestive), drugs (phenothiazines, cimetidine, tricyclic antidepressants, metoclopramide, estrogens, antihypertensives [methyldopa], verapamil, haloperidol), postpartum, stress, hypoglycemia, hypothyroidism

PROTEIN (serum)

Elevated in:

Dehydration, multiple myeloma, Waldenstrom's macroglobulinemia, sarcoidosis, collagen-vascular diseases

Decreased in:

Malnutrition, low-protein diet, overhydration, malabsorption, pregnancy, severe bums, neoplasms, chronic diseases, cirrhosis, nephrosis

.....

PROTEIN ELECTROPHORESIS (serum)

Elevated:

- -Albumin: dehydration
- -a-l: neoplastic diseases, inflammation
- -a-2: neoplasms, inflammation, infection, nephrotic syndrome
- -b: hypothyroidism, biliary cirrhosis, diabetes mellitus
- -y: see IMMUNOGLOBULINS

Decreased:

- -Albumin: malnutrition, chronic liver disease, malabsorption, nephrotic syndrome, burns, SLE
- -a-I: emphysema (a-l antitrypsin deficiency), nephrosis

Polycythemia vera, hypoxia (smokers, high altitude, cardiovascular disease), hemoglobinopathies with high 2B affinity,

erythropoietin-producmg tumors (renal cell carcinoma)

Elevated in:

Decreased in:
Hemorrhage, chronic disease, failure of marrow production anemias, hemolysis
RETICULOCYTE COUNT
Elevated in:
Hemolytic anemia (sickle cell crisis, thalassemia major, autoimmune hemolysls, hemorrhage, postanemia therapy (folic acid, ferrous sulfate, vitamin B12)
Decreased in:
Aplastic anemia, marrow suppression (sepsis, chemotherapeutic agents radiation), hepatic cirrhosis, blood transfusion, anemias of disordered maturation (iron deficiency anemia, megaloblastic anemia, sideroblastic anemua, anemna of chronic disease)
RHEUMATOID FACTOR
Present in titer >1:20:
Rheumatoid arthritis, SLE, chronic inflammatory processes, old age, infection, liver disease
SMOOTH MUSCLE ANTIBODY (ANTI- SMOOTH MUSCLE ANTIBODY)
Present in:
Chronic active hepatitis (>1:80), primary biliary cirrhosis (<1:80), infectious mononucleosis
SODIUM (serum)
Increased in:
Excess loss of water
-Conditions that cause loss via gastrointestinal tract (e.g., in vomiting), lung (hyperpnea), or skin (e.g., in excessive sweating)
-Conditions that cause diuresis (Diabetes insipidus, Nephrogenic diabetes insipidus, Diabetes mellitus, Diuretic drugs, Diuretic phase of acute tubular necrosis, Diuresis following relief of urinary tract obstruction, Hypercalcemic nephropathy, Hypokalemic nephropathy)
Excess administration of sodium (iatrogenic), e.g., incorrect replacement following fluid loss.
""Essential"" hypernatremia due to hypothalamic lesions
Decreased in (serum osmolality is decreased):
-Dilutional: (e.g., congestive heart failure, nephrosis, cirrhosis with ascites)
-Sodium depletion: (Loss of body fluids (e.g., vomiting, diarrhea, excessive sweating) with incorrect or no therapeutic replacement, diuretic drugs (e.g., thiazides); Adrenocortical insufficiency; Salt-losing nephropathy; Inappropriate secretion of antidiuretic hormone)
-Spurious (serum osmolality is normal or increased): (Hyperlipidemia; Hyperglycemia (serum sodium decreases 3 mEq/L for every increase of serum glucose of 100 mg/100 ml))
SUCROSE HEMOLYSIS TEST (sugar water test)
Positive in:
Paroxysmal nocturnal hemoglobinuria (PNH)

False positive: autoimmune hemolytic anemia, megaloblastic anemnas
False negative: may occur with use of heparin or EDTA
T3 (TRIIODOTHYRONINE)
Decreased in:
Starvation, trauma, surgery, may be an adaptive response to illness, drugs (PTU)
T3 RESIN UPTAKE (T3RU)
This test should be used only with a simultaneous measurement of serum T4 to exclude the possibility that an increased T4 is due to an increase in T4-binding globulin. Measurement of serum T-3 concentration should be done by radioimmunoassay for diagnosis of hyperthyroidism
Increased in:
-Hyperthyroidism
-Certain drugs (e.g., testosterone, androgens, anabolic steroids, prednisone, heparin, Dicumarol, salicylates, Butazolidin, penicillin, Dilantin)
-Threatened abortion
-Infants (up to about age 2 months)
-Severe nephrosis
-Metastatic neoplasms
Decreased in_
-Hypothyroidism
-Pregnancy (from about tenth week of pregnancy until up to 12th week postpartum)
-Certain drugs (e.g., estrogens alone or in birth control pills, large amounts of iodine, propylthiouracil in hyperthyroidism)
Normal in:
-Pregnancy with hyperthyroidism
-Nontoxic goiter
-Carcinoma of thyroid
-Diabetes mellitus
-Addison's disease
-Anxiety
-Certain drugs (mercurials, iodine)
Variable in:
Liver disease
T4, FREE (free thyroxine)
This determination gives corrected values in patients in whom the total thyroxine (T-4) is altered on account of changes in serum proteins or in binding sites. (Pregnancy; Drugs (e.g., androgens, estrogens, birth control pills, Dilantin); Altered levels of serum

proteins (e.g., nephrosis))

This is the best single screening test for thyroid dysfunction. It is paralleled by the free thyroxine factor.
Increased in:
-Hyperthyroidism
-Hypothyroidism treated with thyroxine -Very ill euthyroid patients (frequently)
Decreased in:
-Hypothyroidism
-Hypothyroidism treated with triiodothyronine
THROMBIN TIME (TT)
Elevated in:
Thrombolytic and heparin therapy, DIC, hypofibrinogenemia, dysfibrinogenemia
THYROID STIMULATING HORMONE (TSH)
Elevated in:
Hypothyroidism, drugs (haloperidol, chlorpromazme, metoclopramide, domperidone), TSH antibodies, pituitary resistance to thyroid hormone
Decreased in:
Hyperthyroidism, acute medical illness, drugs (dopamine, corticosteroids, bromocriptine, levodopa, pyridoxine), hyponatremia, malnutrition
Normal in:
Cushing's syndrome
Acromegaly
Pregnancy at term
THYROXINE-BINDING GLOBULIN (TBG)
Increased in:
-Pregnancy
-Excess TBG, genetic or idiopathic -Hypothyroidism (sorr-te patients)
-Certain drugs (estrogens, birth control pills)
-Gross iodine contamination
-Acute intermittent porphyria
Decreased in:
-Nephrosis and other causes of marked hypoproteinemia Deficiency of TBG, genetic or idiopathic
-Certain drugs (androgenic and anabolic steroids)
An increase of TBG is associated with an increase in PBI, BEI, and T-4 by column and a decrease in T-3; converse association for decrease of TBG.

THYROXINE (T4)
Increased in:
-Hyperthyroidism
-Pregnancy
-Certain drugs (estrogens, birth control pills, d-thyroxine, thyroid extract, TSH)
Decreased in:
-Hypothyroidism
-Hypoproteinemia
-Certain drugs (phenytoin sodium [Dilantin], triiodothyronine, testosterone, ACTH, corticosteroids)
Not affected by:
-Radiopaque substances for x-ray studies -Mercurial diuretics
-Nonthyroidal iodine
TRANSFERRIN
Elevated in:
Iron deficiency anemia, oral contraceptive administration, viral hepatitis
Decreased in:
Nephrotic syndrome, liver disease, hereditary deficiency, protein malnutrition, neoplasms, chronic inflammatory states, chronic illness thalassemia
TRIGLYCERIDES
Elevated in:
Hyperlipoproteinemias (Types I, IIb, III, IV, V), hypothyroidism, pregnancy, estrogens, acute MI, pancreatitis, alcohol intake, nephrotic syndrome, diabetes mellitus, glycogen storage disease
Decreased in:
Malnutrition, congenital abetalipoproteinemias, drugs (e.g., gemfibrozil, nicotinic acid, clofibrate)
UREA NITROGEN (BUN)
Elevated in:
-Drugs (aminoglycosides and other antibiotics, diuretics, lithium, corticosteroids), dehydration, gastrointestinal bleeding,
-Decreased renal blood flow (shock, CHF, MI), renal disease (glomerulonephritis pyelonephritis, diabetic nephropathy), urinary tract obstruction (prostatic hypertrophy)
Decreased in:
Liver disease, malnutrition, third trimester of pregnancy, overhydration
URIC ACID (serum)
Elevated in:

Renal failure, gout, excessive cell Iysis (chemotherapeutic agents, radiation therapy, leukemia, Iymphoma, hemolytic anemia), hereditary enzyme deficiency (hypoxanthine-guanine-phosphoribosyl transferase) acidosis, myeloproliferative disorders, diet high in purines or protein drugs (diuretics, low doses of ASA, ethambutol, nicotinic acid), lead poisoning, hypothyroidism, Addison's disease, nephrogenic diabetes insipidus, active psoriasis, polycystic kidneys
Decreased in:
Drugs (allopurinol, high doses of ASA, probenecid, warfarin, corticosteroid), deficiency of xanthine oxidase, SIADH, renal tubular deficits (Fanconi's syndrome), alcoholism, liver disease, diet deficient in protein or purines, Wilson's disease, hemochromatosis
URINE 5-HYDROXYINDOLE-ACETIC ACID (URINE 5-HIAA)
Elevated in:
Carcinoid tumors, after ingestion of certain foods (bananas, plums, tomatoes, avocados, pineapples, eggplant, walnuts), drugs (MAO inhibitors, phenacetin, methyldopa, glycerol guaiacolate, acetaminophen, salicylates, phenothiazines, imipramine, methocarbamol, reserpine, metamphetamine)
URINE AMYLASE
Elevated in:
Pancreatitis, carcinoma of the pancreas
URINE BILE (BILIRUBIN, URINE)
Abnormal:
Urine bilirubin: Hepatitis (viral, toxic, drug-induced), biliary obstruction
Urine urobilinogen: Hepatitis (viral, toxic, drug-induced), hemolytic jaundice, liver cell dysfunction (cirrhosis, infection, metastases)
URINE CALCIUM
Elevated in:
Primary hyperparathyroidism, hypervitaminosis D, bone metastases multlple myeloma, increased calcium intake, steroids, prolonged immobilization, sarcoidosis, Paget's disease, idiopathic hypercalciuria renal tubular acidosis
Decreased in:
Hypoparathyroidism, pseudohypoparathyroidism, vitamin D deficiency vitanun D-resistant rickets, diet low in calcium, drugs (thiazide diuretics, oral contraceptives), familial hypocalciuric hypercalcemia, renal osteodystrophy
URINE CATECHOLAMINES
Elevated in:
Pheochromocytoma, neuroblastoma, severe stress
URINE CHLORIDE
Elevated in:
Corticosteroids, Bartter's syndrome
Decreased in:

Pheochromocytoma, neuroblastoma, drugs (caffeine, phenothiazines, MAO inhibitors), stress

URINE METANEPHRINES

Elevated in:

Waldenstrom's macroglobulinemia

Read our disclaimer/Terms of use of AIPPG.com
ALL RIGHTS RESERVED WORLDWIDE
©2001-2003 www.AIPPG.com

PLAB INFORMATION AIIMS SECTION UNIFIED MEDICAL PG /PLAB DOWNLOAD ALL CONTRIBUTIONS WILL BE FULLY ACKNOWLEDGED. mail at Contribute@aippg.com



Characterstic Drug Toxicities Revision List

Visit our forums for the largest community of medical students online at www.aippg.com/messageboard.html
Discuss difficult questions at Question fourm at www.aippg.net
AIPPG.com Medical PG Entrance Made Easy©

This list in its present format is ©AIPPG.com

Agranulocytosis	• Clozapine
Aplastic Anemia	Chloramphenicol
	• NSAIDs
	• Benzene
Atropine-like Side Effects	Tricyclics
Cardiotoxicity	Doxorubicin
	Daunorubicin
Cartilage Damage in children	Fluoroquinolones (Ciprofloxacin & Norfloxacin)
Cinchonism	Quinidine
Coronary Steal Phenomenon	Dipyridamole
Corneal micro deposits	Amiodarone
Cough	• ACE Inhibitors
Diabetes Insipidus	• Lithium
Disulfiram-like effect	Metronidazole
	• Sulfonylureas (1 st generation)
Extrapyramidal Side Effects	Antipsychotics (Thioridazine, Haloperidol, Chlorpromazine)
Fanconi's Syndrome	Tetracycline
Fatal Hepatotoxicity (necrosis)	Valproic Acid
, , , , , ,	Halothane
	• Acetaminophen
Gingival Hyperplasia	• Phenytoin
Gray Baby Syndrome	Chloramphenicol
Gynecomastia	• Cimetidine
	• Azoles
	Spironolactone
	• Digitalis
	• Estrogen & testosterone
	• INH & ethionamide
	• Clomiphine
	• Phenytoin
	Reserpine & Methyldopa
Hand Foot Syndrome	• 5-Flurouracil (5-FU)
Hemolytic Anemia in G6PD-	• Sulfonamides
deficiency	• Isoniazid
	• Aspirin
	• Ibuprofen
	• Primaquine
Hemorrhagic Cystitis	Cyclophosphamide
	• Ifosamide (Treat by Mesna & Acetylcysteine Bladder Wash)
Hepatitis	• Isoniazid
Hot Flashes, Flushing	• Niacin
	Tamoxifen
	• Ca ⁺⁺ Channel Blockers
Hypertension: Postural	Prazocin
Hypertension: Rebound	Clonidine withdrawal
Increased intra cranial tension (• Amiodarone

ICT)	Hypervitaminosis A
	• OCP's
	Tetracycline
	• Quinolones
Induce CP450	Barbiturates
	• Phenytoin
	Carbamazepine
	Rifampin
Inhibit CP450	Cimetidine
	Erythromycin
	Ketoconazole
	Isoniazid (INH) [remember CEKI]
Interstitial Nephritis	Methicillin
	NSAIDs (except Aspirin)
	Furosemide
	Sulfonamides
Milk Alkali Syndrome	Calcium Carbonate (CaCo3)
Monday Disease	Nitroglycerin Industrial exposure ® tolerance during week ® loss of tolerance
	during weekend ® headache, tach, dizziness upon re-exposure
Nephrotoxicity	Cephaloridine
	• Gentamycin
	Amphotericin
Orange Body Fluids	Rifampin
Osteoporosis	Heparin
	• Corticosteroids
Pancreatitis	• L-Asparginase
	Glucocorticoids
Photosensitivity	Lomefloxacin
	Pefloxacin
Positive Coombs' Test	Methyldopa
Pulmonary Fibrosis	Bleomycin
	Amiodarone
Rabbit Syndrome (Perioral tremors)	Phenothiazines
Red Man Syndrome	Vancomycin (rapid IV)
Severe HTN with Tyramine	• MAOIs
SLE- Drug Induced	Chloropromazine
[Anti Histone Antibody	Hydralazine
Characteristic of this]	• Isoniazid
	• Methyldopa
	• Procainamide
	• Quinidine [remember CHIMP -Q]
Tardive Dyskinesia	Antipsychotics (Thioridazine, Haloperidol, Chlorpromazine)
Tinnitus	• Aspirin
	• Quinidine
Torsades de Pontis	Terfanadine

This list in its present format is **©**AIPPG.com

You are permitted to print one copy of this list for non commercial personal use only.

More Downloads accessible at www.aippg.com/pg

AIPPG.com-We care for your PG Seat!©TM

Visit our plab section at www.aippg.com/plab-uk/



Most Common's in medical science: PG Lists©

Visit our forums for the largest community of medical students online at www.aippg.com/messageboard.html
Discuss difficult questions at Question fourm at www.aippg.net
AIPPG.com Medical PG Entrance Made Easy®

1° Tumor arising from bone in adults	Multiple Myeloma
Adrenal Medullary Tumor - Adults	Pheochromocytoma
Adrenal Medullary Tumor - Children	Neuroblastoma
Bacterial Meningitis - adults	⟨ Neisseria meningitidis
Bacterial Meningitis - elderly	⟨ Strep pneumoniae
Bacterial Meningitis - newborns	(E. coli
Bacterial Meningitis - toddlers	• Hib
Bone Tumors	Metasteses from Breast & Prostate
Brain Tumor - Child	Medulloblastoma (cerebellum)
Brain Tumor -Adult	Astrocytoma (including Glioblastoma Multiforme) then: mets,
	meningioma, Schwannoma
Breast Carcinoma	Invasive Duct Carcinoma
Breast Mass	Fibrocystic Change (Carcinoma is the most common is post-
	menopausal women)
Bug in Acute Endocarditis	⟨ Staph aureus
Bug in debilitated, hospitalized pneumonia pt	⟨ Klebsiella
Bug in Epiglottitis	• Hib
Bug in GI Tract	• Bacteroides (2 nd - E. coli)
Bug in IV drug user bacteremia / pneumonia	⟨ Staph aureus
Bug in PID	N. Gonnorrhoeae
Bug in Subacute Endocarditis	⟨ Strep Viridans
Cardiac 1° Tumor – Adults	Myxoma "Ball Valve"
Cardiac 1° Tumor - Child	Rhabdomyoma
Cardiac Tumor - Adults	Metasteses
Cardiomyopathy	Dilated (Congestive) Cardiomyopathy
Cause of 2° HTN	Renal Disease
Cause of Addison's	Autoimmune (2 nd - infection)
Cause of Congenital Adrenal Hyperplasia	21-Hydroxylase Deficiency (then, 11-)
Cause of Cushings	Exogenous Steroid Therapy (then, 1°)
cause of cushings	• Exogenous Steroid Therapy (then, 1° Ectopic ACTH)
Cause of death in Alzheimer pts	Pneumonia
Cause of death in Diabetics	• MI
Cause of Death in SLE pts.	
· · · · · · · · · · · · · · · · · · ·	Lupus Nephropathy Type IV (Diffuse Proliferative)
Cause of Dementia	• Alzheimer's
Cause of Dementia (2 nd most common)	Multi-Infarct Dementia
Cause of food poisoning	⟨ Staph aureus
Cause of mental retardation	• Down's
Cause of mental retardation (2 nd most common)	Fragile X
Cause of preventable blindness	Chlamydia
Cause of Pulmonary HTN	• COPD
Cause of SIADH	Small Cell Carcinoma of the Lung
Chromosomal disorder	Down's
Congenital cardiac anomaly	VSD (membranous > muscular)
Congenital early cyanosis	Tetralogy of Fallot
Coronary Artery thrombosis	• LAD
Demyelinating Disease	Multiple Sclerosis
Dietary Deficiency	• Iron
Disseminated opportunistic infection in AIDS	• CMV (Pneumocystis carinii is most common overall)

Fatal genetic defect in Caucasians	Cystic Fibrosis
Female Tumor	• Leimyoma
Form of Amyloidosis	Immunologic (Bence Jones protein in multiple myeloma is also called the Amyloid Light Chain)
Form of Tularemia	Ulceroglandular
Gynecologic malignancy	Endometrial Carcinoma
Heart Murmur	Mitral Valve Prolapse
Heart Valve in bacterial endocarditis	Mitral
Heart Valve in bacterial endocarditis in IV drug	Tricuspid
users	- Tricuspiu
Heart Valve involved in Rheumatic Fever	Mitral then Aortic
Hereditary Bleeding Disorder	Von Willebrand's Disease
Liver 1° Tumor	Hepatoma
Liver Disease	Alcoholic Liver Disease
Location of Adult brain tumors	Above Tentorium
Location of Childhood brain tumors	Below Tentorium
Lysosomal Storage Disease	Gaucher's
Motor Neuron Disease	• ALS
Neoplasm - Child	Leukemia
Neoplasm - Child (2 nd most common)	Medulloblastoma of brain (cerebellum)
Nephrotic Syndrome	Membranous Glomerulonephritis
Opportunistic infection in AIDS	• PCP
Ovarian Malignancy	Serous Cystadenoma
Ovarian Tumor	Hamartoma
Pancreatic Tumor	Adeno (usually in the head)
Patient with ALL / CLL / AML / CML	• ALL - Child / CLL - Adult over 60 / AML - Adult over 60 / CML - Adult 35-50
Patient with Goodpasture's	Young male
Patient with Reiter's	Male
Pituitary Tumor	Prolactinoma (2 nd - Somatotropic "Acidophilic" Adenoma)
Primary Hyperparathyroidism	Adenomas (followed by: hyperplasia, then carcinoma)
Pt. With Hodgkin's	Young Male (except Nodular Sclerosis type - Female)
Pt. With Minimal Change Disease	Young Child
Secondary Hyperparathyroidism	Hypocalcemia of Chronic Renal Failure
Sexually transmitted disease	Chlamydia
Site of Diverticula	Sigmoid Colon
Site of metastasis	Regional Lymph Nodes
Site of metastasis (2 nd most common)	• Liver
Sites of atherosclerosis	Abdominal aorta > coronary > popliteal > carotid
Skin Cancer	Basal Cell Carcinoma
Stomach cancer	• Adeno
Testicular Tumor	Seminoma
Thyroid Cancer	Papillary Carcinoma
Tracheoesophageal Fistula	Lower esophagus joins trachea / upper esophagus - blind pouch
Tumor of Infancy	Hemangioma
Type of Hodkin's	Mixed Cellularity (versus: lymphocytic predominance,
	lymphocytic depletion, nodular sclerosis)
Type of Non-Hodgkin's	Follicular, small cleaved
Vasculitis (of medium & small arteries)	Temporal Arteritis
Viral Encephalitis	• HSV

More Downloads accessible at www.aippg.com/pg AIPPG.com-We care for your PG Seat!©TM2001-3 Visit our plab section at www.aippg.com/plab-uk/



Hallmark Findings

Visit our forums for the largest community of medical students online at www.aippg.com/messageboard.html
Discuss difficult questions at Question fourm at www.aippg.net
AIPPG.com Medical PG Entrance Made Easy®

Albumino-Cytologic Dissociation	• Guillain-Barre (markedly increased protein in CSF with only modest increase in cell count)
Antiplatelet Antibodies	idiopathic thrombocytopenic purpura
Arachnodactyly	Marfan's
Aschoff Bodies	• rheumatic fever
Auer Rods	• acute promyelocytic leukemia (AML type M ₃)
Autosplenectomy	• sickle cell anemia
Babinski	UMN lesion
Basophilic Stippling of RBCs	• lead poisoning
Bence Jones Protein	multiple myeloma free light chains (either kappa or lambda)
	Waldenstrom's macroglobinemia
Birbeck Granules	histiocytosis X (eosinophilic granuloma)
Blue Bloater	Chronic Bronchitis
Boot-Shaped Heart	Tetralogy of Fallot
Bouchard's Nodes	osteoarthritis (PIP)
Boutonniere's Deformity	rheumatoid arthritis
Brown Tumor	hyperparathyroidism
Brushfield Spots	• Down's
Call-Exner Bodies	granulosa cell tumor
Cardiomegaly with Apical Atrophy	Chagas' Disease
Chancre	• 1° Syphilis
Chancroid	Haemophilus ducreyi
Charcot Triad	multiple sclerosis (nystagmus, intention tremor, scanning speech)
Charcot-Leyden Crystals	• bronchial asthma
Cheyne-Stokes Breathing	• cerebral lesion
Chocolate Cysts	• endometriosis
Chvostek's Sign	Hypocalcemia facial spasm in tetany
Clue Cells	Gardnerella vaginitis
Codman's Triangle	• osteosarcoma
Cold Agglutinins	Mycoplasma pneumoniae
33	• infectious mononucleosis
Condyloma Lata	• 2 ° Syphilis
Cotton Wool Spots	• HTN
Councilman Bodies	dying hepatocytes
Crescents In Bowman's Capsule	rapidly progressive (crescentic glomerulonephritis)
Currant-Jelly Sputum	⟨ Klebsiella
Curschmann's Spirals	bronchial asthma
Depigmentation Of Substantia Nigra	Parkinson's
Donovan Bodies	• granuloma inquinale (STD)
Eburnation	osteoarthritis (polished, ivory-like appearance of bone)
Ectopia Lentis	Marfan's
Erythema Chronicum Migrans	• Lyme Disease
Fatty Liver	• Alcoholism
Ferruginous Bodies	• asbestosis
Ghon Focus / Complex	Tuberculosis (1 ° & 2 ° , respectively)
Gower's Maneuver	Duchenne's MD use of arms to stand
	and the second s

Heinz Bodies	G6PDH Deficiency
Hemorrhagic Urticaria	Henoch-Schonlein
Heterophil Antibodies	infectious mononucleosis (EBV)
lid windowtext .75pt; mso-	
border-top-alt:solid windowtext	
.75pt;mso-border-left-alt:solid	
windowtext .75pt; padding:0in	
5.4pt 0in 5.4pt">	
• infectious mononucleosis (EBV)	<u> </u>
Hirano Bodies	• Alzheimer's
Hypersegmented PMNs	Megaloblastic anemia
Hypochromic Microcytic RBCs	iron-deficiency anemia
Jarisch-Herxheimer Reaction	/ Syphilis over-aggressive treatment of an asymptomatic pt. that causes
Joint Mice	symptoms 2° to rapid lysis
	osteoarthritis (fractured osteophytes)
Kaussmaul Breathing	• acidosis
Keratin Pearls	• SCCA
Keyser-Fleischer Ring	• Wilson's
Kimmelstiel-Wilson Nodules	diabetic nephropathy
Koilocytes	• HPV
Koplik Spots	• measles
Lewy Bodies	Parkinson's (eosinophilic inclusions in damaged substantia nigra cells)
Lines of Zahn	arterial thrombus
Lisch Nodules	neurofibromatosis (von Recklinhausen's disease)
Lumpy-Bumpy IF Glomeruli	poststreptococcal glomerulonephritis
McBurney's Sign	• appendicitis (McBurney's Point is 2/3 of the way from the umbilicus to anterior superior iliac spine)
Michealis-Gutmann Bodies	Malakoplakia
Monoclonal Antibody Spike	multiple myeloma this is called the M protein (usually IgG or IgA)
Monocional Antibody Spine	MGUS
Myxedema	hypothyroidism
Negri Bodies	• rabies
Neuritic Plaques	Alzheimer's
Neurofibrillary Tangles	Alzheimer's
Non-pitting Edema	Myxedema
	Anthrax Toxin
Notching of Ribs	Coarctation of Aorta
Nutmeg Liver	• CHF
Painless Jaundice	• pancreatic CA (head)
Pannus	rheumatoid arthritis
Pautrier's Microabscesses	mycosis fungoides (cutaneous T-cell lymphoma)
Philadelphia Chromosome	• CML
	• ALL
Pick Bodies	Pick's Disease
Pink Puffer	• Emphysema Centroacinar - smoking Panacinar - a1-antitrypsin deficiency
Podagra	• gout (MP joint of hallux)
Port-Wine Stain	Hemangioma
Posterior Anterior Drawer Sign	Hemangioma
Posterior Anterior Drawer Sign	• tearing of the ACL
Psammoma Bodies	Papillary adenocarcinoma of the thyroid
	Serous papillary cystadenocarcinoma of the ovary
	Meningioma
	Mesothelioma
Pseudohypertrophy	Duchenne muscular dystrophy

Punched-Out Bone Lesions	multiple myeloma
Rash on Palms & Soles	• 2° Syphilis
	• RMSF
Red Morning Urine	paroxysmal nocturnal hemoglobinuria
Reed-Sternberg Cells	Hodgkin's Disease
Reid Index Increased	chronic bronchitis
Reinke Crystals	Leydig cell tumor
Rouleaux Formation	multiple myeloma RBC's stacked as poker chips
53 Heart Sound	• L®R Shunt (VSD, PDA)
	Mitral Regurg
	LV Failure
S4 Heart Sound	Pulmonary Stenosis
	Pulmonary HTN
Schwartzman Reaction	〈 Neisseria meningitidis impressive rash with bugs
Simian Crease	• Down's
Smith Antigen	SLE (also anti-dsDNA)
Soap Bubble on X-Ray	giant cell tumor of bone
Spike & Dome Glomeruli	membranous glomerulonephritis
String Sign on X-ray	Crohn's bowel wall thickening
Target Cells	Thalassemia
Tendinous Xanthomas	Familial Hypercholesterolemia
Thyroidization of Kidney	chronic pyelonephritis
Tophi	• gout
Tram-Track Glomeruli	membranoproliferative glomerulonephritis
Trousseau's Sign	visceral ca, classically pancreatic (migratory thrombophlebitis)
	hypocalcemia (carpal spasm)
	These are two entirely different disease processes and different signs, but they
Virchow's Node	unfortunately have the same name.
Warthin-Finkeldey Giant Cells	supraclavicular node enlargement by metastatic carcinoma of the stomach Measles
WBC Casts	
Wire Loop Glomeruli	• pyelonephritis
AFP in amniotic fluid or mother's	• lupus nephropathy, type IV
serum	• Spina Bifida
Uric Acid	Anencephaly Gout
Of ic Acid	
	Lesch Nyhan Avalennelifenetive Digendens
	 Myeloproliferative Disorders Diuretics (Loop & Thiazides)
_ FEV./FVC	Diuretics (Loop & Inidzides) COPD
⁻ FEV ₁ /FVC	■ COFU

More Downloads accessible at www.aippg.com/pg
AIPPG.com-We care for your PG Seat!©TM
Visit our plab section at www.aippg.com/plab-uk/

"mso-bidi-font-size: 10.0pt; font-family: Symbol"> · COPD

More Downloads accessible at www.aippg.com/pg
AIPPG.com-We care for your PG Seat!©TM
Visit our plab section at www.aippg.com/plab-uk/

${\mathcal A}{\mathcal I}{\mathcal P}{\mathcal P}{\mathcal G}$ PPG LISTS:Named Diseases List

visit www.aippg.com for PG ENTRANCE PAPERS / INFORMATION visit www.aippg.com/pg/ For our unified Download system

Addison's Disease	primary adrenocortical deficiency
Addisonian Anemia	• pernicious anemia (antibodies to intrinsic factor or parietal cells ® TF ® Vit B12 ® megaloblastic anemia)
Albright's Syndrome	polyostotic fibrous dysplasia, precocious puberty, café au lait spots, short stature, young girls
Alport's Syndrome	hereditary nephritis with nerve deafness
Alzheimer's	progressive dementia
Argyll-Robertson Pupil	 loss of light reflex constriction (contralateral or bilateral) "Prostitute's Eye" - accommodates but does not react Pathognomonic for 3°Syphilis
Arnold-Chiari Malformation	cerebellar tonsil herniation
Barrett's	columnar metaplasia of lower esophagus (risk of adenocarcinoma)
Bartter's Syndrome	• hyperreninemia
Becker's Muscular Dystrophy	similar to Duchenne, but less severe (deficiency in dystrophin protein)
Bell's Palsy	CNVII palsy (entire face; recall that UMN lesion only affects lower face)
Berger's Disease	IgA nephropathy
Bernard-Soulier Disease	defect in platelet adhesion (abnormally large platelets & lack of platelet-surface glycoprotein)
Berry Aneurysm	circle of Willis (subarachnoid bleed) often associated with ADPKD
Bowen's Disease	
Briquet's Syndrome	carcinoma in situ on shaft of penis (risk of visceral ca) somatization disorder
,	 somatization disorder psychological: multiple physical complaints without physical pathology
Broca's Aphasia	Motor Aphasia intact comprehension
Brown-Sequard	• hemisection of cord (contralateral loss of pain & temp / ipsilateral loss of fine touch, UMN)
Bruton's Disease	X-linked agammaglobinemia
Budd-Chiari	• post-hepatic venous thrombosis
Buerger's Disease	• acute inflammation of small, medium arteries ® painful ischemia ® gangrene
Burkitt's Lymphoma	small noncleaved cell lymphoma EBV 8:14 translocation
Caisson Disease	• gas emboli
Chagas' Disease	Trypansoma infection sleeping disease, cardiomegaly with apical atrophy, achlasia
Chediak-Higashi Disease	Phagocyte Deficiency: neutropenia, albinism, cranial & peripheral neuropathy repeated infections
Conn's Syndrome	primary aldosteronism
Cori's Disease	glycogen storage disease (debranching enzyme deficiency)
Creutzfeldt-Jakob	prion infection ® cerebellar & cerebral degeneration
Crigler-Najjar Syndrome	congenital hyperbilirubinemia (unconjugated) glucuronyl transferase deficiency
Crohn's	 IBD; ileocecum, transmural, skip lesions, lymphocytic infiltrate, granulomas (contrast to UC: limited to colon, mucosa & submucosa, crypt abscesses, pseudopolyps, colon cancer risk)
Curling's Ulcer	acute gastric ulcer associated with severe burns
Cushing's	 Disease: hypercorticism 2 ° to ACTH from pituitary (basophilic adenoma) Syndrome: hypercorticism of all other causes (1 ° adrenal or ectopic)
Cushing's Ulcer	acute gastric ulcer associated with CNS trauma
de Quervain's Thyroiditis	self-limiting focal destruction (subacute thyroiditis)
DiGeorge's Syndrome	thymic hypoplasia ® T-cell deficiency
	hypoparathyroidism
Down's Syndrome	trisomy 21 or translocation
Dressler's Syndrome	Post-MI Fibrinous Pericarditis autoimmune
Dubin-Johnson Syndrome	 congenital hyperbilirubinemia (conjugated) striking brown-to-black discoloration of the liver (centilobular portion)

Duchenne Muscular Dystrophy	deficiency of dystrophin protein ® MD X-linked recessive		
Edwards' Syndrome	• trisomy 18		
	rocker-bottom feet, low ears, heart disease		
Ehler's-Danlos	defective collagen		
Eisenmenger's Complex	• late cyanotic shunt (R®L) pulmonary HTN & RVH 2° to long-standing VSD, ASD, or PDA		
Erb-Duchenne Palsy	trauma to superior trunk of brachial plexus Waiter's Tip		
Ewing Sarcoma	undifferentiated round cell tumor of bone		
Eyrthroplasia of Queyrat	• carcinoma in situ on glans penis		
Fanconi's Syndrome	• impaired proximal tubular reabsorption 2 ° to lead poisoning or Tetracycline (glycosuria,		
	hyperphosphaturia, aminoaciduria, systemic acidosis)		
Felty's Syndrome	rheumatoid arthritis, neutropenia, splenomegaly		
Gardner's Syndrome	adenomatous polyps of colon plus osteomas & soft tissue tumors		
Gaucher's Disease	Lysosomal Storage Disease glucocerebrosidase deficiency		
	hepatosplenomegaly, femoral head & long bone erosion, anemia		
Gilbert's Syndrome	benign congenital hyperbilirubinemia (unconjugated)		
Glanzmann's Thrombasthenia	defective glycoproteins on platelets		
Goodpasture's	autoimmune: ab's to glomerular & alveolar basement membranes		
Grave's Disease	autoimmune hyperthyroidism (TSI)		
Guillain-Barre	• idiopathic polyneuritis (ascending muscle weakness & paralysis; usually self-limiting)		
Hamman-Rich Syndrome	idiopathic pulmonary fibrosis		
Hand-Schuller-Christian	chronic progressive histiocytosis		
Hashimoto's Thyroiditis	autoimmune hypothyroidism		
Hashitoxicosis	• initial hyperthyroidism in Hashimoto's Thyroiditis that precedes hypothyroidism		
Henoch-Schonlein purpura	hypersensivity vasculitis		
	 hemmorhagic urticaria (with fever, arthralgias, GI & renal involvement) 		
	associated with upper respiratory infections		
Hirschprung's Disease	aganglionic megacolon		
Horner's Syndrome	• ptosis, miosis, anhidrosis (lesion of cervical sympathetic nerves often 2 to a pancoaset tumour)		
Huntington's	• progressive degeneration of caudate nucleus, putamen & frontal cortex; AD		
Jacksonian Seizures	epileptic events originating in the primary motor cortex (area 4)		
Job's Syndrome	immune deficiency: neutrophils fail to respond to chemotactic stimuli		
Kaposi Sarcoma	malignant vascular tumor (HHV8 in homosexual men)		
Kartagener's Syndrome	• immotile cilia 2° to defective dynein arms infection, situs inversus, sterility		
Kawasaki Disease	mucocutaneous lymph node syndrome (lips, oral mucosa)		
Klinefelter's Syndrome	• 47, XXY		
Kluver-Bucy	bilateral lesions of amygdala (hypersexuality; oral behavior)		
Krukenberg Tumor	adenocarcinoma with signet-ring cells (typically originating from the stomach) metastases to the		
3	ovaries		
Laennec's Cirrhosis	alcoholic cirrhosis		
Lesch-Nyhan	HGPRT deficiency		
	• gout, retardation, self-mutilation		
Letterer-Siwe	acute disseminated Langerhans' cell histiocytosis		
Libman-Sacks	 endocarditis with small vegetations on valve leaflets associated with SLE 		
Lou Gehrig's	Amyotrophic Lateral Sclerosis degeneration of upper & lower motor neurons		
Mallory-Weis Syndrome	bleeding from esophagogastric lacerations 2 ° to wretching (alcoholics)		
Marfan's	• connective tissue defect		
McArdle's Disease	glycogen storage disease (muscle phosphorylase deficiency)		
Meckel's Diverticulum	 rule of 2's: 2 inches long, 2 feet from the ileocecum, in 2% of the population embryonic duct origin; may contain ectopic tissue (gastric, pancreatic, etc.) 		
Meig's Syndrome	Triad: ovarian fibroma, ascites, hydrothorax		
Menetrier's Disease	giant hypertrophic gastritis (enlarged rugae; plasma protein loss)		
Monckeberg's Arteriosclerosis	calcification of the media (usually radial & ulnar aa.)		
Munchausen Syndrome	factitious disorder (consciously creates symptoms, but doesn't know why)		
manoriauson synai onie	- racinious disorder (consciously creates symptoms, but doesn't know why)		

Nelson's Syndrome	• 1° Adrenal Cushings ® surgical removal of adrenals ® loss of negative feedback to pituitary ® Pituitary Adenoma
Niemann-Pick	Lysosomal Storage Disease sphingomyelinase deficiency "foamy histiocytes"
Osler-Weber-Rendu Syndrome	Hereditary Hemorrhagic Telangiectasia
Paget's Disease	abnormal bone architecture (thickened, numerous fractures ® pain)
Pancoast Tumor	bronchogenic tumor with superior sulcus involvement ® Horner's Syndrome
Parkinson's	dopamine depletion in nigrostriatal tracts
Peutz-Jegher's Syndrome	melanin pigmentation of lips, mouth, hand, genitalia plus hamartomatous polyps of small intestine
Peyronie's Disease	subcutaneous fibrosis of dorsum of penis
Pick's Disease	progressive dementia similar to Alzheimer's
Plummer's Syndrome	 hyperthyroidism, nodular goiter, absence of eye signs (Plummer's = Grave's - eye signs)
Plummer-Vinson	esophageal webs & iron-deficiency anemia, SCCA of esophagus
Pompe's Disease	glycogen storage disease ® cardiomegaly
Pott's Disease	tuberculous osteomyelitis of the vertebrae
Potter's Complex	• renal agenesis ® oligohydramnios ® hypoplastic lungs, defects in extremities
Raynaud's	Disease: recurrent vasospasm in extremities
·	Phenomenon: 2 ° to underlying disease (SLE or scleroderma)
Reiter's Syndrome	 urethritis, conjunctivitis, arthritis non-infectious (but often follows infections), HLA-B27, polyarticular
Reye's Syndrome	microvesicular fatty liver change & encephalopathy
	$ullet$ 2 $^\circ$ to aspirin ingestion in children following viral illness
Riedel's Thyroiditis	idiopathic fibrous replacement of thyroid
Rotor Syndrome	congenital hyperbilirubinemia (conjugated)
	• similar to Dubin-Johnson, but no discoloration of the liver
Sezary Syndrome	leukemic form of cutaneous T-cell lymphoma (mycosis fungoides)
Shaver's Disease	aluminum inhalation ® lung fibrosis
Sheehan's Syndrome	postpartum pituitary necrosis
Shy-Drager	parkinsonism with autonomic dysfunction & orthostatic hypotension
Simmond's Disease	pituitary cachexia
Sipple's Syndrome	MEN type IIa (pheochromocytoma, thyroid medulla, parathyroid)
Sjogren's Syndrome	• triad: dry eyes, dry mouth, arthritis risk of B-cell lymphoma
Spitz Nevus	juvenile melanoma (always benign)
Stein-Leventhal	polycystic ovary
Stevens-Johnson Syndrome	• erythema multiforme, fever, malaise, mucosal ulceration (often 2° to infection or sulfa drugs)
Still's Disease	juvenile rheumatoid arthritis (absence of rheumatoid factor)
Takayasu's arteritis	aortic arch syndrome
	loss of carotid, radial or ulnar pulses
Tay-Sachs	• gangliosidosis (hexosaminidase A deficiency ® G _{M2} ganglioside)
Tetralogy of Fallot	VSD, overriding aorta, pulmonary artery stenosis, right ventricular hypertrophy
Tourette's Syndrome	involuntary actions, both motor and vocal
Turcot's Syndrome	adenomatous polyps of colon plus CNS tumors
Turner's Syndrome	• 45, XO
Vincent's Infection	"trench mouth" - acute necrotizing ulcerative gingivitis
von Gierke's Disease	glycogen storage disease (G6Pase deficiency)
von Hippel-Lindau	hemangioma (or hemangioblastoma) adenomas of the viscera, especially renal cell carcinoma
von Recklinghausen's	neurofibromatosis & café au lait spots
von Recklinghausen's Disease of	osteitis fibrosa cystica ("brown tumor") 2 ° to hyperparathyroidism
Bone von Willebrand's Disease	
Waldenstrom's macroglobinemia	defect in platelet adhesion 2 ° to deficiency in vWF proliferation of ToM producing lymphoid cells
Wallenberg's Syndrome	 proliferation of IgM-producing lymphoid cells Posterior Inferior Cerebellar Artery (PICA) thrombosis "Medullary Syndrome"
- ,	Ipsilateral: ataxia, facial pain & temp; Contralateral: body pain & temp
Waterhouse-Friderichsen	• catastrophic adrenal insufficiency 2 ° to hemorrhagic necrosis (eg, DIC)

	• often 2 ° to meningiococcemia		
Weber's Syndrome	Paramedian Infarct of Midbrain		
	Ipsilateral: mydriasis; Contralateral: UMN paralysis (lower face & body)		
Wegener's Granulomatosis	necrotizing granulomatous vasculitis of paranasal sinuses, lungs, kidneys, etc.		
Weil's Disease	• leptospirosis		
Wermer's Syndrome	MEN type I (thyroid, parathyroid, adrenal cortex, pancreatic islets, pituitary)		
Wernicke's Aphasia	Sensory Aphasia impaired comprehension		
Wernicke-Korsakoff Syndrome	• thiamine deficiency in alcoholics; bilateral mamillary bodies (confusion, ataxia, ophthalmoplegia)		
Whipple's Disease	malabsorption syndrome (with bacteria-laden macrophages) & polyarthritis		
Wilson's Disease	hepatolenticular degeneration (copper accumulation & decrease in ceruloplasmin)		
Wiskott-Aldrich Syndrome	• immunodeficiency: combined B- &T-cell deficiency (thrombocytopenia & eczema)		
Wolff-Chaikoff Effect	high iodine level (-)'s thyroid hormone synthesis		
Zenker's Diverticulum	esophageal; cricopharyngeal muscles above UES		
Zollinger-Ellison	• gastrin-secreting tumor of pancreas (or intestine) ® acid ® intractable ulcers, Increased gastrin + Increased Acid Output.		

Visit our "message boards" for any query on PG entrance, For difficult questions visit our "Question Forum"

<u>AIPPG.com</u> Medical PG entrance Made easy©

PLAB section at www.aippg.com/plab-uk



"PPG LISTS" © QUICK REVISION TABLES SELECTED GENETIC DISORDERS

English for Students, UK

Academic English in Central London Prepare to Study in the UK, Apply! SchoolOfEnglish.org.uk/Academic

Complete CCNA Training

Instant access to 900+ hours of Cisco training videos. Only \$159

www.INE.com/CCNA

AdChoices

Disease	Category	Pathogenesis / Heredity	Pathology, Cardinal Symptoms
Cystic Fibrosis		Autosomal Recessive. CFTR gene defect on Chrom 7> No Cl ⁻ transport and failure to hydrate mucous secretions (no NaCl transport)> excessively viscous mucoid exocrine secretions	Meconium ileus (caused by thick, mucoid meconium), respiratory bronchiectasis, <i>Pseudomonas</i> pneumonia, pancreatic insufficiency, hypertonic (high Cl ⁻ concentration) sweat.
Fanconi Anemia		Autosomal Recessive congenital pancytopenia.	Normocytic anemia with neutropenia. Short stature, microcephaly, hypogenitalism, strabismus, anomalies of the thumbs, radii, and kidneys, mental retardation, and microphthalmia.
Hartnup's Disease		Autosomal Recessive. Defect in GI uptake of neutral amino acids> malabsorption of tryptophan (niacin precursor)> niacin deficiency among other things.	Pellagra-like syndrome (diarrhea, dementia, dermatitis), light-sensitive skin rash, temporary cerebellar ataxia.
Kartagener's Syndrome		Autosomal Recessive. Defect in dynein arms> lost motility of cilia	Recurrent sinopulmonary infections (due to impaired ciliary tract). Situs inversus, due to impaired ciliary motion during embryogenesis: lateral transposition of lungs, abdominal and thoracic viscera are on opposite sides of the body as normal. Possible dextrocardia, male sterility.
Pyruvate Dehydrogenase Deficiency		Autosomal Recessive. Pyruvate Dehydrogenase deficiency> buildup of lactate and pyruvate> lactic acidosis.	Neurologic defects. Treatment: Increase intake of ketogenic nutrients (leucine, lysine)> increase formation of Acetyl-CoA from other sources.
Xeroderma Pigmentosum		Autosomal Recessive. Defect in DNA repair, inability to repair thymine	Dry skin, melanomas, pre- malignant lesions, other

		dimers resulting from UV-light exposure> excessive skin damage and skin cancer.	cancers. Ophthalmic and neurologic abnormalities.
Familial Hypercholesterolemia	Autosomal Dominant Disorders	Autosomal Dominant. LDL-Receptor defect.	Heterozygous: accelerated atherosclerosis. Homozygous: accelerated atherosclerosis, MI by age 35, xanthomas.
Hereditary Hemorrhagic Telangiectasia (Osler- Weber-Rendu Syndrome)	Autosomal Dominant Disorders	Autosomal Dominant.	Telangiectasias of skin and mucous membranes.
Hereditary Spherocytosis	Autosomal Dominant Disorders	Autosomal Dominant. Band-3 deficiency in RBC membrane> spherical shape to cells. Other RBC structural enzyme deficiencies can cause it, too.	Sequestration of spherocytes in spleen> hemolytic anemia.
Huntington's Disease	Autosomal Dominant Disorders	Autosomal Dominant, 100% penetrance. Genetic defect on Chrom 4> atrophy of caudate nuclei, putamen, frontal cortex.	Progressive dementia with onset in adulthood, choreiform movements, athetosis.
Marfan's Syndrome	Autosomal Dominant Disorders	Autosomal Dominant. Fibrillin deficiency> faulty scaffolding in connective tissue (elastin has no anchor).	Arachnodactyly, dissecting aortic aneurysms, ectopia lentis (subluxation of lens), mitral valve prolapse.
Neurofibromatosis (Von Recklinghausen Disease)	Autosomal Dominant Disorders	Autosomal Dominant. NF1 gene defect (no GTPase protein)> dysregulation of <i>Ras</i> tumor-suppressor protein.	Multiple neurofibromas (Café au Lait spots) which may become malignant, Lisch nodules (pigmented hamartomas of the iris). Increased risk for tumors: pheochromocytoma, Wilms tumor, Rhabdomyosarcoma, leukemias.
Tuberous Sclerosis	Autosomal Dominant Disorders	Autosomal Dominant.	Tubers (glial nodules), seizures, mental retardation. Associated with adenoma sebaceum (facial lesion), myocardial rhabdomyomas, renal angiomyolipomas.
Von Hippel-Lindau Syndrome	Autosomal Dominant Disorders	Autosomal Dominant, short arm of chromosome 3. Same genetic region is associated with incidence of renal cell carcinoma .	(1) Hemangioblastomas of cerebellum, medulla, or retina, (2) adenomas, (3) cysts in visceral organs. High risk for renal cell carcinoma.
Congenital Fructose Intolerance	Carbohydrate Metabolism Defect	Autosomal Recessive. Aldolase B deficiency> buildup of Fructose-1-Phosphate in tissues> inhibit	Severe hypoglycemia . Treatment: <i>Remove</i> fructose from diet.

		glycogenolysis and gluconeogenesis.	
Galactosemia	Carbohydrate Metabolism Defect	Autosomal Recessive. Inability to convert galactose to glucose> accumulation of galactose in many tissues. (1) Classic form: Galactose-1-phosphate Uridyltransferase deficiency. (2) Rarer form: Galactokinase deficiency.	Failure to thrive, infantile cataracts, mental retardation. Progressive hepatic failure, cirrhosis , death. Galactokinase-deficiency: infantile cataracts are prominent. Treatment: in either case, remove galactose from diet.
Angelman Syndrome	Chromosomal	Deletion of part of short arm of chromosome 15, maternal copy. An example of genomic imprinting.	Mental retardation, ataxic gait, seizures. Inappropriate laughter.
Cri du Chat Syndrome	Chromosomal	5p- , deletion of the long arm of chromosome 5.	"Cry of the cat." Severe mental retardation, microcephaly, cat-like cry. Low birth-weight, roundface, hypertelorism (wideset eyes), low-set ears, epicanthal folds.
Down Syndrome (Trisomy 21)	Chromosomal	Trisomy 21, with risk increasing with maternal age. Familial form (no ageassociated risk) is translocation t(21,x) in a minority of cases.	Most common cause of mental retardation. Will see epicanthal folds, simian crease, brushfield spots in eyes. Associated syndromes: congenital heart disease, leukemia, premature Alzheimer's disease (same morphological changes).
Edward's Syndrome (Trisomy 18)	Chromosomal	Trisomy 18	Mental retardation, micrognathia, rocker- bottom feet, congenital heart disease, flexion deformities of fingers. Death by 1 year old.
Patau's Syndrome (Trisomy 13)	Chromosomal	Trisomy 13	Mental retardation, microphthalmia, cleft lip and palate , polydactyly, rocker-bottom feet, congenital heart disease. Similar to and more severe than Edward's Syndrome. Death by 1 year old.
Prader-Willi Syndrome	Chromosomal	Deletion of part of short arm of chromosome 15, paternal copy. An example of genomic imprinting.	Mental retardation, short stature, hypotonia, obesity and huge appetite after infancy. Small hands and feet, hypogonadism.
Fragile-X Syndrome	Chromosomal	Progressively longer tandem repeats on	Second most common

	Sex chromosome	the long arm of the X-chromosome. The longer the number of repeats, the worse the syndrome. Tandem repeats tend to accumulate through generations.	cause of mental retardation next to Down Syndrome. Macro- orchidism (enlarged testes) in males.
Klinefelter's Syndrome (XXY)	Chromosomal Sex chromosome	Non-disjunction of the sex chromosome during Anaphase I of meiosis> Trisomy (47,XXY)	Hypogonadism, tall stature, gynecomastia. Mild mental retardation. Usually not diagnosed until after puberty. One Barr body seen on buccal smear.
Turner's Syndrome (XO)	Chromosomal Sex chromosome	Non-disjunction of the sex chromosome during Anaphase I of meiosis> Monosomy (45,X)	Streak gonads, primary amenorrhea, webbed neck, short stature, coarctation of Aorta, infantile genitalia. <i>No mental retardation</i> . No Barr bodies visible on buccal smear.
XXX Syndrome	Chromosomal Sex chromosome	Trisomy (47,XXX) and other multiple X-chromosome abnormalities.	Usually phenotypically normal. May see menstrual abnormalities or mild mental retardation in some cases.
Ehlers-Danlos Syndrome	Connective Tissue disease	Various defects in collagen synthesis. • Type-I: Autosomal dominant, mildest form. • Type-IV: autosomal dominant. Defect in reticular collagen (type-III) • Type-VI: autosomal-recessive. • Type-VII: Defect in collagen type I • Type-IX: X-linked recessive	Laxity of joints, hyperextensibility of skin, poor wound healing, aneurysms. • Type-I: Diaphragmatic hernia. Common, normal life- expectancy. • Type-IV: Ecchymoses, arterial rupture. Dangerous due to rupture aneurysms. • Type-VI: Retinal detachment, corneal rupture
Osteogenesis Imperfecta	Connective tissue disease	Defects in Collagen Type I formation.	Multiple fractures after birth, blue sclerae, thin skin, progressive deafness in some types (due to abnormal middle ear ossicles). Type-I is most common; Type-II is most severe; Type-IV is mildest form.
Cori's Disease	Glycogen	Autosomal Recessive. Debranching	Stunted growth,

(Glycogen Storage Disease Type III)	Storage Disease	enzyme deficiency (can only break down linear chains of glycogen, not at branch points)> accumulate glycogen in liver, heart, skeletal muscle.	hepatomegaly, hypoglycemia.
McArdle's Disease (Glycogen Storage Disease Type V)	Glycogen Storage Disease	Autosomal Recessive. muscle phosphorylase deficiency (cannot utilize glycogen in skeletal muscle)	Muscle cramps, muscle weakness, easy fatigability. Myoglobinuria with strenuous exercise.
Pompe's Disease (Glycogen Storage Disease Type II)	Glycogen Storage Disease	Autosomal Recessive. alpha-1,4-Glucosidase deficiency (cannot break down glycogen)> accumulate glycogen in liver, heart, skeletal muscle.	Cardiomegaly, hepatomegaly, and systemic findings, leading to early death.
Von Gierke's Disease (Glycogen Storage Disease Type I)	Glycogen Storage Disease	Autosomal Recessive. Glucose-6- Phosphatase deficiency (cannot break down glycogen)> accumulate glycogen in liver and kidney.	Severe fasting hypoglycemia, hepatomegaly from lots of glycogen in liver.
Hemophilia A (Factor VIII Deficiency)	Hemophilia	X-Linked Recessive. Factor VIII deficiency	Hemorrhage, hematuria, hemarthroses. Prolonged PTT.
Hemophilia B (Factor IX Deficiency)	Hemophilia	X-Linked Recessive. Factor IX deficiency.	Milder than Hemophilia A. Hemorrhage, hematuria, hemarthroses. Prolonged PTT.
Von Willebrand Disease	Hemophilia	Autosomal dominant and recessive varieties. Von Willebrand Factor deficiency> defect in initial formation of platelet plugs, and shorter half-life of Factor VIII in blood.	Hemorrhage, similar to hemophilia. Type-I: Most mild. Type-II: Intermediate. Type-III: most severe, with recessive inheritance (complete absence).
Ataxia-Telangiectasia	Immune deficiency Combined Deficiency	Autosomal Recessive. Unknown. Numerous chromosomal breaks and elevated AFP is found. Symptomatic by age 2 years.	Cerebellar ataxia, telangiectasia (enlarged capillaries of face and skin), B and T-Cell deficiencies , IgA deficiency.
Chédiak-Higashi Syndrome	Immune deficiency Phagocyte Deficiency	Defect in polymerization of microtubules in neutrophils> failure in neutrophil migration and phagocytosis. Also results in failure in lysosomal function in neutrophils.	Recurrent pyogenic infections, Staphylococcus, Streptococcus.
Chronic Granulomatous Disease	Immune deficiency Phagocyte Deficiency	X-Linked (usually) NADPH Oxidase deficiency> no formation of peroxides and superoxides> no oxidative burst in phagocytes.	Failure of phagocytes leads to susceptibility to infections, especially <i>Staph Aureus</i> and <i>Aspergillus</i> spp. B and T cells usually remain normal.
Chronic Mucocutaneous	Immune deficiency	T-Cell deficiency specific to Candida.	Selective recurrent <i>Candida</i> infections. Treat

Candidiasis	T-Cell Deficiency		with anti-fungal drugs.
Job's Syndrome	Immune deficiency Phagocyte Deficiency	A failure to produce gamma-Interferon by T-Helper cells, leading to an increase in T _H 2 cells (no negative feedback)> excessively high levels of IgE .	High histamine levels, eosinophilia. Recurrent cold (non-inflammatory) Staphylococcal abscesses (resulting from high histamine), eczema.
Selective IgA Deficiency	Immune deficiency B-Cell Deficiency	IgA deficiency may be due to a failure of heavy-chain gene switching.	The most common congenital immune deficiency. There also exists selective IgM and IgG deficiencies, but they are less common.
Severe Combined Immunodeficiency (SCID)	Immune deficiency Combined Deficiency	Autosomal Recessive. Adenosine Deaminase deficiency> accumulation of dATP> inhibit ribonucleotide reductase> decrease in DNA precursors	Severe deficiency in both humoral and cellular immunity, due to impaired DNA synthesis. Bone marrow transplant may be helpful in treatment.
Thymic Aplasia (DiGeorge Syndrome)	Immune deficiency T-Cell Deficiency	Failure of development of the 3 rd and 4 th Pharyngeal Pouches> agenesis of the thymus and parathyroid glands.	T-Cell deficiency from no thymus. Hypocalcemic tetany from primary parathyroid deficiency.
Wiskott-Aldrich Syndrome	Immune deficiency Combined Deficiency	Inability to mount initial IgM response to the capsular polysaccharides of pyogenic bacteria.	In infancy, recurrent pyogenic infections, eczema, thrombocytopenia, excessive bleeding. IgG levels remain normal.
X-Linked Agammaglobulinemia (Bruton's Disease)	Immune deficiency B-Cell Deficiency	X-Linked. Mutation in gene coding for tyrosine kinase causes failure of Pre-B cells to differentiate into B-Cells.	Recurrent pyogenic infections after 6 months (when maternal antibodies wear off). Can treat with polyspecific gamma globulin preparations.
Fabry's Disease	Lysosomal Storage Disease	X-Linked Recessive. alpha-Galactosidase A deficiency> buildup of ceramide trihexoside in body tissues.	Angiokeratomas (skin lesions) over lower trunk, fever, severe burning pain in extremities, cardiovascular and cerebrovascular involvement.
Gaucher's Disease	Lysosomal Storage Disease	Autosomal Recessive. Glucocerebrosidase deficiency> accumulation of glucocerebrosides (gangliosides, sphingolipids) in lysosomes throughout the body.	Type-I: Adult form. 80% of cases, retain partial activity. Hepatosplenomegaly, erosion of femoral head, mild anemia. Normal lifespan with treatment. Type-II: Infantile form. Severe CNS

			involvement. Death before age 1. • Type-III: Juvenile form. Onset in early childhood, involving both CNS and viscera, but less severe than Type II.
Niemann-Pick Lipidosis	Lysosomal Storage Disease	Autosomal Recessive. Sphingomyelinase deficiency> accumulation of sphingomyelin in phagocytes.	Sphingomyelin-containing foamy histiocytes in reticuloendo-thelial system and spleen. Hepatosplenomegaly, anemia, fever, sometimes CNS deterioration. Death by age 3.
Hunter's Syndrome	Lysosomal Storage Disease	X-Linked Recessive. L-iduronosulfate sulfatase deficiency> buildup of mucopolysaccharides (heparan sulfate and dermatan sulfate)	Similar to but less severe than Hurler Syndrome. Hepatosplenomegaly, micrognathia, retinal degeneration, joint stiffness, mild retardation, cardiac lesions.
Hurler's Syndrome	Lysosomal Storage Disease	Autosomal Recessive. alpha-L-iduronidase deficiency> accumulation of mucopolysaccharides (heparan sulfate, dermatan sulfate) in heart, brain, liver, other organs.	Gargoyle-like facies, progressive mental deterioration, stubby fingers, death by age 10. Similar to Hunter's Syndrome.
Tay-Sachs Disease	Lysosomal Storage Disease	Autosomal Recessive. Hexosaminidase A deficiency> accumulation of G_{M2} ganglioside in neurons.	CNS degeneration, retardation, cherry red-spot of macula, blindness (amaurosis). Death before age 4.
Albinism	Nitrogen Metabolism Defect	Autosomal Recessive. Tyrosinase deficiency> inability to synthesize melanin from tyrosine. Can result from a lack of migration of neural crest cells.	Depigmentation, pink eyes, increased risk of skin cancer.
Alkaptonuria	Nitrogen Metabolism Defect	Autosomal Recessive. Homogentisic Oxidase deficiency (inability to metabolize Phe and Tyr)> buildup and urinary excretion of homogentisic acid.	Urine turns dark and black on standing, ochronosis (dark pigmentation of fibrous and cartilage tissues), ochronotic arthritis, cardiac valve involvement. Disease is generally <i>benign</i> .
Homocystinuria	Nitrogen Metabolism Defect	Autosomal Recessive. Cystathionine synthase defect (either deficiency, or lost affinity for pyridoxine, Vit. B ₆)> buildup of homocystine and deficiency of cysteine.	Mental retardation, ectopia lentis, sparse blond hair, genu valgum, failure to thrive, thromboembolic episodes, fatty changes of

			liver. Treatment: Cysteine supplementation, give excess pyridoxine to compensate for lost pyridoxine affinity.
Lesch-Nyhan Syndrome	Nitrogen Metabolism Defect	X-Linked Recessive. Hypoxanthine- Guanine Phosphoribosyltransferase (HGPRT) deficiency> no salvage pathway for purine re-synthesis> buildup of purine metabolites	Hyperuricemia (gout), mental retardation, self- mutilation (autistic behavior), choreoathetosis, spasticity.
Maple Syrup Urine Disease	Nitrogen Metabolism Defect	Autosomal Recessive. Deficiency of branched chain keto-acid decarboxylase> no degradation of branched-chain amino acids> buildup of isoleucine, valine, leucine.	Severe CNS defects, mental retardation, death. Person smells like maple syrup or burnt sugar. Treatment: remove the amino acids from diet.
Phenylketonuria (PKU)	Nitrogen Metabolism Defect	Autosomal Recessive. Phenylalanine hydroxylase deficiency (cannot break down Phe nor make Tyr)> buildup of phenylalanine, phenyl ketones (phenylacetate, phenyl lactate, phenylpyruvate) in body tissues and CNS.	Symptoms result from accumulation of phenylalanine itself. Mental deterioration, hypopigmentation (blond hair and blue eyes), mousy body odor (from phenylacetic acid in urine and sweat). Treatment: remove phenylalanine from diet.
Glucose-6-Phosphate Dehydrogenase (G6PD) Deficiency	RBC Disease	X-Linked Recessive. Glucose-6- Phosphate Dehydrogenase (G6PD) deficiency> no hexose monophosphate shunt> deficiency in NADPH> inability to maintain glutathione in reduced form, in RBC's	Susceptibility to oxidative damage to RBC's, leading to hemolytic anemia. Can be elicited by drugs (primaquine, sulfonamides, aspirin), fava beans (favism). More prevalent in blacks.
Glycolytic enzyme deficiencies	RBC Disease	Autosomal Recessive. Defect in hexokinase, glucose-phosphate isomerase, aldolase, triose-phosphate isomerase, phosphate-glycerate kinase, or enolase. Any enzyme in glycolysis pathway.	Hemolytic anemia results from any defect in the glycolysis pathway, as RBC's depend on glycolysis for energy.
Autosomal Recessive Polycystic Kidney Disease (ARPKD)	Renal	Autosomal Recessive.	Numerous, diffuse bilateral cysts formed in the collecting ducts. Associated with hepatic fibrosis.
Bartter's Syndrome	Renal	Juxtaglomerular Cell Hyperplasia, leading to primary hyper-reninemia.	Elevated renin and aldosterone, hypokalemic alkalosis. <i>No hypertension</i> .
Fanconi's Syndrome	Renal	Autosomal Recessive. Deficient	(1) Cystine deposition

Type I (Child-onset cystinosis)		resorption in proximal tubules.	throughout body, cystinuria. (2) Defective tubular resorption leads to amino-aciduria, polyuria, glycosuria, chronic acidosis; Hypophosphatemia and Vitamin-D-resistant Rickets.
Fanconi's Syndrome II (Adult-onset)	Renal	Autosomal Recessive. Defective resorption in proximal tubules.	Similar to Fanconi Syndrome Type I, but without the cystinosis. Adult onset osteomalacia , amino-aciduria, polyuria, glycosuria.
Autosomal Dominant Polycystic Kidney Disease (ADPKD)	Renal Autosomal Dominant Disorders	Autosomal Dominant.	Numerous, disparate, heterogenous renal cysts occurring bilaterally. Onset in adult life. Associated with liver cysts.

www.aippg.com "Medical PG Entrance Made Easy" ©
Visit PLAB section at www.aippg.com/plab-uk
Discuss PG Preparation Tactics with the largest community of PG aspirants at our "message board"
Ask, Answer or discuss Difficult Questions at our "Question Forum"

AIPPG

ALL INDIA 2005 (AIPGE 2005 January, Answers, Explanation and Notes)

(By Dr Varun Singhal MD Std., Top Ranker All India 2003, 4, All Rights reserved AIPPG).

<u>Discuss controversial questions in Question Forum</u>

- Q.1 The parvocellular pathway from lateral geniculate nucleus to visual cortex is most sensitive for the stimulus of:
- 1. Color contrast.
- 2. Luminance contrast.
- 3. Temporal frequency.
- 4. Saccadic eye movements.

Answer Is 1

GANONG, S REVIEW OF PHYSIOLOGY ED 19 Pg- 163

- Q.2 The fibers from the contralateral nasal hemiretina project to the following layers of the lateral geniculate nucleus:
- 1.Layers 2, 3 & 5.
- 2.Layers 1, 2 & 6
- 3.Layers 1, 4 & 6
- 4.Layers 4, 5 & 6

Answer is 3

GANONG, S REVIEW OF PHYSIOLOGY ED 19-163

- Q.3 All endothelial cells produce thrombomodulin except those found in:
- 1. Hepatic circulation.
- 2. Cutaneous circulation
- 3. Cerebral microcirculation.
- 4. Renal circulation.

Answer is 3

GANONG, S REVIEW OF PHYSIOLOGY ED 19 Pg- 546

- Q.4 S.A. node acts as a pacemaker of the heart because of the fact that it:
- 1. Is capable of generating impulses spontaneously.
- 2. Has rich sympathetic innervations.
- 3. Has poor cholinergic innervations.
- 4. Generates impulses at the highest rate.

Answer is 4

GANONG, S REVIEW OF PHYSIOLOGY ED 19 Pg-549

- Q.5 The first physiological response to high environmental temperature is:
- 1 Sweating
- 2 Vasodilation
- 3 Decreased heat production
- 4 Non-shivering thermogenesis

Answer is 2

GANONG, S REVIEW OF PHYSIOLOGY ED 19 Pg-257, 599

- Q.6 All of the following factors normally increase the length of the ventricular cardiac muscle fibres except:
- 1. Increased venous tone.
- 2. Increased total blood volume.
- 3. Increased negative intrathoracic pressure.
- 4. Lying-to-standing change in posture.

Answer is 4

- Q.7 The vasodilatation produced by carbon dioxide is maximum in one of the following
- 1. Kidney
- 2. Brain
- 3. Liver.
- 4. Heart.

Answer is 2

GANONG, S REVIEW OF PHYSIOLOGY ED 19 Pg-599

- Q.8 Which one of the following statements regarding water reabsorption in the tubules?
- 1. The bulk of water reabsorption occurs secondary to Na+ reabsorption.
- 2. Majority of facultative reabsorption occurs in proximal tubule.
- 3. Obligatory reabsorption is ADH dependent.

4. 20% of water is always reabsorbed irrespective of water balance.

Answer is 1

GANONG, S REVIEW OF PHYSIOLOGY ED 19 Pg-717

- Q.9 Urinary concentrating ability of the kidney is increased by:
- 1. ECF volume contraction.
- 2. Increase in RBF.
- 3. Reduction of medullary hyperosmolarity
- 4. Increase in GFR.

Answer is 1

GANONG, S REVIEW OF PHYSIOLOGY ED 19 Pg-722

Q.10 Distribution of blood flow is mainly regulated by the:

- 1 Arteries
- 2 Arterioles
- 3 Capillaries
- 4 Venules

Answer is 2

GANONG, S REVIEW OF PHYSIOLOGY ED 19 Pg-579

Blood flow in the vessels primarily due to pumping action of the heart

Other factors are diastolic recoil of walls of arteries, pumping action skeletal muscle on veins and negative intrathoracic pressure

Regulation of Blood flow to each tissue is depends on the diameter of the vessels principally of arterioles. Resistance to flow mostly depends on diameter of arterioles and to a minor degree on the viscosity of the blood. Arterioles are the major site of the resistance to blood flow and small change in their caliber causes large change in the total peripheral resistance.

Q.11 In which of the following a reduction in arterial oxygen tension occurs?

- 1. Anaemia.
- 2. CO poisoning.
- 3. Moderate exercise
- 4. Hypoventilation.

Answer is 3

Harrison priciple of internal medicine 15th ed/209,1502

PaO2 is normal in

Anemic Hypoxia

Carbon Monoxide Intoxication

Histotoxic hypoxia

Anemic Hypoxia

There is Decline in the O2-carrying capacity of the blood.

In anemic hypoxia, the PaO2 is normal

Carbon Monoxide Intoxication

Carbon monoxide preferentially displaces O2 from hemoglobin, essentially making a portion of hemoglobin unavailable for binding to O2. In this circumstance, carbon monoxide saturation is high and O2 saturation is low, even though the driving pressure for O2 to bind to hemoglobin,

reflected by PO2, is normal.

Respiratory Hypoxia? The most common cause of respiratory hypoxia is ventilation-perfusion mismatch. It also caused by hypoventilation, and it is then associated with an elevation of PaCO2 and low PaO2.

In moderate exercises? po2 is decreased (ganong)

Q.12 Neuronal degeneration is seen in all of the following except:

- 1. Crush nerve injury
- 2. Fetal development.
- 3. Senescence
- 4. Neuropraxia.

Answer is 4

Apley,s orthopedics 8th ed/230

Maheshwari essential orthopedics 2nd ed/51 (table 10.1)

Neuropraxia- is a reversible physiological nerve conduction block in which spontaneous complete recovery occurs and there is no chances of degeneration.

Axonotmesis –degeneration occurs distal to the lesion and for a few mm retrograde. The axon

disintegrates and is resorbed by phagocytes called WALLERIAN DEGENERATION.

In fetal development degeneration is by mechanism of apoptosis

In senescence nerve starts degenerate because of no use of nerve.

Q.13 With which one of the following Lower motor neuron lesions are associated?

- 1. Flaccid paralysis.
- 2. Hyperactive stretch reflex.
- 3. Spasticity.
- 4. Muscular in coordination.

Answer is 1

Harrison principle of internal medicine 15th Ed /134

Lower Motor Neuron Weakness

Lesion of ant. Horn cell or cranial nerve nuclei.

Flaccid weakness of muscle

Loss of deep tendon reflexes

Fasciculation of muscle fibers

Atrophy of muscle

Lesion of the cell bodies of brainstem motor cranial nerve nuclei and the anterior horn of the spinal cord. Or from dysfunction of the axons of these neurons as they reaches to skeletal muscle.

Spasticity	Upper motor neuron disease
Rigidity	Extrapyramidal disorders
Lead pipe" or "plastic" stiffness	Red nucleus
Cogwheel	Parkinson's disease
Paratonia (gegenhalten)	Disease of the frontal lobes
Flaccidity	Lower motor neuron lesion

Q.14 Aspermia is the term used to describe:

- 1. Absence of semen.
- 2. Absence of sperm in ejaculate.
- 3. Absence of sperm motility.
- 4. Occurrence of abnormal sperm.

Answer is 1

DORLAND DICTIONARY

ASPERMIA is absence of semen

AZOOSPERMIA mean absence of sperm

OLIGOZOOSPERMIA IS less than 20 millon sperm per ml of semen.

Q.15 Which of the following statements can be regarded as primary action of Inhibin?

- 1. It inhibits secretion of prolactin.
- 2. It stimulates synthesis of estradiol
- 3. It stimulates secretion of TSH.
- 4. It inhibits secretion of FSH.

Answer is 4

Harrison priciple of internal medicine 15th ed /2157

GANONG REVIEW OF PHYSIOLOGY 19TH EDITION/127

Inhibin inhibits the release of FSH by the hypothalamic-pituitary unit.

Activin enhance FSH secretion as well as having local effects on ovarian steroidogenesis.

Follistatin attenuates the actions of Activin and other members of the transforming growth factor (TGF) family.

Q.16 A 40 year old male, with history of daily alcohol consumption for the last 7 years, is brought to the hospital emergency room with acute onset of seeing snakes all around him in the room, not recognizing family members, violent behavior and tremulousness for few hours. There is history of his having missed the alcohol drink since 2 days. Examination reveals increased blood pressure, tremors, increased psychomotor activity, fearful affect, hallucinatory behavior, disorientation,

impaired judgement and insight. He is most likely to be suffering from:

- 1. Alcoholic hallucinosis.
- 2. Delirium tremens.
- 3. Wernicke encephalopathy.
- 4. Korsakoff's psychosis.

Answer is 2

Harrison priciple of internal medicine 15th ed/2565

All India repeat Q of 2003

When a chronic alcoholic stops taking alcohol then withdrawal symptoms generally begin within 5 to 10 h of decreasing ethanol intake, peak in intensity on day 2 or 3, and improve by day 4 or 5.

Features include tremor of the hands (shakes or jitters); agitation and anxiety; autonomic nervous system over activity. The term delirium tremens (DTs) refers to delirium (mental confusion with fluctuating levels of consciousness) along with a tremor, severe agitation, and autonomic over activity). It is to be noted that only 5 to 10% of alcohol-dependent individuals ever experience DTs.

Q.17 A 45 year male with a history of alcohol dependence presents with confusion, nystagmus and ataxia. Examination reveals 6th cranial nerve weakness. He is most likely to be suffering from:

- 1. Korsakoff's psychosis.
- 2. Wernicke's encephalopathy.
- 3. De Clerambault syndrome.
- 4. Delirium tremens.

Answer is 2

Harrison principle of internal medicine 15th ed /2562

All India repeat Q of 2004

Wernicke's disease is a common and preventable disorder due to a deficiency of thiamine vitamin.

Alcoholic's account for most of the cases of it. The characteristic clinical triad is that of ophthalmoplegia, ataxia, and global confusion. However, only one -third of patients of

Wernicke's disease have this classic clinical triad.

Ocular motor abnormalities include horizontal nystagmus on lateral gaze, lateral rectus palsy (usually bilateral), conjugate gaze palsies, and rarely ptosis.

The pupils are usually spared, but they may become miotic with advanced disease.

Atrophy of the Mamillary bodies is seen in most chronic cases.

Q.18 A 25year old female presents with 2year history of repetitive, irresistible thoughts of contamination with dirt associated with repetitive hand washing. She reports these thoughts to be her own and distressing; but is not able to overcome them along with medications. She is most likely to benefit from which of the following therapies:

- 1. Exposure and response prevention.
- 2. Systematic desensitization.
- 3. Assertiveness training.
- 4. Sensate focusing.

Answer is 1

New oxford textbook of psychiatry 1st ed/827-828

Although it is a repeat question, many guides has been given the answer systemic desensitizationBut according to oxford "the behavioral therapy is as effective as pharmacotherapy in O.C.D.

Recently 2 neuroimaging studies found that patient with O.C.D., who are successfully treated with behavioral therapy shows changes in cerebral metabolism similar to those found by successful treatment with S.S.R.I." The principle behavioral approach in O.C.D. is exposure for obsession and response prevention for virtual. Desensitization, thought stopping, flooding, implosion therapy and aversion conditioning have also been used in-patient with O.C.D.

Q 19 An 18 year old boy came to the Psychiatry OPD with a complaint of feeling changed from inside. He described himself as feeling strange as if he is different from his normal self. He was very tense and anxious yet could not point out the precise change in him. This phenomena is best called as:

- 1. Delusional mood.
- 2. Depersonalization.
- 3. Autochthonous delusion.
- 4. Over valued idea.

Answer is 2

Neeraj ahuja psychiatry 5th ed/113

Charlis G Morris psychology 10th ed/522

Essential feature of depersonalization is that person suddenly feels changed or different in a strange way. This kind of feeling is especially common during adolescence and young adult E.g. A 20 yr old college student sought professional help experiencing episodes of feeling outside of himself for 2 yr. At these times he felt groggy, dizzy, and preoccupied.

Delusion mood and autochthonous delusion are the false belief as per definition, but this boy doesn't have false belief

Q.20 The major difference between typical and atypical antipsychotics

is that:

- 1. The latter cause minimal or no increase in prolactin.
- 2. The former cause tardive dyskinesia.
- 3. The former area available as parenteral preparation.
- 4. The latter cause substantial sedation.

Answer is 2

K.D.T. Essential of pharmacology p396

Atypical anti psychotic

Clzapine	Tardive dyskinesia rase	Prolactin level
Resperidone	Tardive dyskinesia rase	prolaction level
Olanapine	Tardive dyskinesia rase	little in prolactin level

So main difference between typical and atypical antipsychotic is lack of Tardive dyskinesia in atypical

antipsychotic.

Q.21 Dry mouth during antidepressant therapy is caused by blockade of:

- 1. Muscarinic acetylcholine receptors.
- 2. Serotonergic receptors.
- 3. Dopaminergic receptors.
- 4. GABA receptors.

Answer is 1

K.D.T. Essential of pharmacology p410

Anticholinergic side effect of antidepressant leads to dry mouth in the patients on these drugs.

Dry mouth is due to the Muscarinic acetylcholine receptor antagonism of these drugs.

Q.22 All of the following are hallucinogens, except:

- 1. LSD.
- 2. Phenylcyclidine.
- 3. Mescaline
- 4. Methylphenidate.

Answer is 4

Charlis G Morris psychology 10th ed/175

Hallucinogen

LSD

Mescaline

Psilocybin

Phenylcyclidine

Peyote

Phenylcyclidine is also known as angel dust.? Methylphenidate is not a hallucinogen. It is a CNS stimulant and used in treatment of narcolepsy.

Q.23 An 18-year-old student complains of lack of interest in studies for last 6 months. He has frequent quarrels with his parents and has frequent headaches. The most appropriate clinical approach would be to:

- 1. Leave him as normal adolescent problem.
- 2. Rule out depression.
- 3. Rule out migraine.
- 4. Rule out an oppositional defiant disorder.

Answer is 1

Charlis G Morris psychology 10th ed/416

Adolescence is a period of storm and stress, fraught with suffering, passion, and rebellion against adult authority (so they may have frequent quarrels with his parents). Between 15-30% of adolescent student dropout of high school, many regularly abuse drugs. So the problem of in this q. is a normal adolescent problem.

There is no sadness in mood. So it excludes depression

Frequent quarrels and loss of interest in studies only, exclude Migraine.

Oppositional defiant disorder- age group is 8-12 yr.

Q.24 Preservation is:

- 1. Persistent and inappropriate repletion of the same thoughts.
- 2. When a patient feels very distressed about it.
- 3. Characteristic of schizophrenia.
- 4. Characteristic of obsessive compulsive disorder (OCD)

Answer is 1

New oxford textbook of psychiatry 1st ed/63

Neeraj ahuja psychiatry 5th ed/13

Perservation is found in many organic mental disorders, it is not characteristic of schizophrenia.

It is defined as an inability to shift from one theme to another one. A thought is retained long after it has become inappropriate in the given context. For e.g. a patient may give a correct answer to the first question, but repeats the same response to a subsequently completely different question.

Q.25 One of the following usually differentiates hysterical symptoms from hypochondriacal symptoms:

- 1. Symptoms do not normally reflect understandable physiological or pathological mechanisms.
- 2. Physical symptoms are prominent which are not explained by organic factors.
- 3. Personality traits are significant.
- 4. Symptoms run a chronic course.

Answer is 1

- Q.26 Which one of the following is the investigation of choice for evaluation of suspected Perthe's disease?
- 1) Plain X-ray
- 2) Ultrasonography (US)

- 3) Computed Tomography (CT)
- 4) Magnetic Resonance Imaging.

Answer is 4 Dahnert Radiological review manual, 5th Ed, Pg-49

Haaga; CT/MRI of whole body

MRI is 90-100 sensitive and 85-90% specific for diagnosis of Perthe's disease and avascular necrosis (Haaga). MRI can detect the earliest changes in signal intensity of tissues. Edema seen as a high-signal-intensity

(bright) on MRI T2 weighted image as earliest sign of inflammation.

So it is the investigation of choice in evaluation of suspected Perthe"s disease

If Question were - Next step in evaluation of patient, or what will be the first investigation of choice? Then answer will be - Plain X-ray

PEARL POINTS about Legg-Calve-Perthe's disease- Coxa plana

- -It is idiopathic avascular necrosis of femur head
- -Only 10% cases are bilateral,
- -M: F ratio 5:1, but in bilateral cases M: F is 2:1
- -When occur In adults it is called Chandler's disease
- -Loss of "asterisk" sign seen on CT/MRI
- -Double line sign (in 80% of cases) seen on MRI

Q.27. Eisenmenger syndrome is characterized by all except:

- 1. Return of left ventricle and right ventricle to normal size.
- 2. Pulmonary veins not distended.
- 3. Pruning of peripheral pulmonary arteries.
- 4. Dilatation of central pulmonary arteries.

Answer is 1 Dahnert Radiological review manual, 5th Ed, Pg -627-628

CXR findings of Eisenmenger syndrome

- Pronounced dilatation of central pulmonary arteries
- Pruning of peripheral pulmonary arteries
- Enlarged RV+ RA
- Return of LA +LV to normal size
- Normal pulmonary vein
- No redistribution of pulmonary vein (normal venous pressure).

Q.28 In which one of the following conditions the Sialography is contraindicated?

- 1. Ductal calculus.
- 2. Chronic parotitis
- 3. Acute parotitis
- 4. Recurrent sialadenitis.

Answer is 3

LB 24TH/728

Mumps is the most common cause of acute painfull parotid swelling, that predominantly affect the children acute bacterial parotitis is most commonly caused by staph. Aureus. Sialography is absolutely contraindicated in acute infection.

Q.29 The most common site of leak in CSF rhinorrhea is:

- 1. Sphenoid sinus.
- 2. Frontal sinus.
- 3. Cribriform plate.
- 4. Tegmen tympani.

Answer is 3 Snell's clinical anatomy 7th Ed, Pg-802

Harrison principle of internal medicine 15th Ed

Cribriform plate of the ethmoid bone may be damaged in the fractures of ant. cranial fossa. The patient will be having epistaxis and CSF rhinorrhea. CSF may also leak through the adjacent sinus. Persistent rhinorrhea and recurrent meningitis are indications for surgical repair of torn dura and underlying fracture.

Pearl points about head injury. (Bailey and love's 24th ed/596)

Glial and macrophage reactions begin within 2 days after brain contusion and result in scarred, hemosiderinstained depressions on the surface (plaques jaunes) after years. Those are one

source of posttraumatic epilepsy that occurs after years of the head injury. Administration of prophylactic antibiotic in fracture base of skull gives no benefit.

Even it can increase morbidity and mortality.

Dexamethasone having controversial role in treating raised I.C.T. in-patient of head

injury. But it has a definite role in raised ICT due to other reason.

Fluid leaking from nose and ear should be screened for ?-transferrin (tau protein) to confirm the CSF.

Fresh blood clot and coagulopathic proteins gives mixed density on CT called SWIRL sign

Blow out fracture is fracture of orbital floor gives TEAR DROP sign on CT.

Q.30 Which of the following is the most common renal cystic disease in infants is?

- 1. Polycystic kidney.
- 2. Simple renal cyst.
- 3. Unilateral renal dysplasia.
- 4. Calyceal cyst.

Answer is 3

Current pediatric diagnosis and treatment, 11th Ed, Pg-15; Dahnert Radiological review, 5th Ed, Pg-928-929

- -Most abdominal masses in the newborn are associated with the kidneys (multicystic dysplastic kidney, hydronephrosis, etc)
- -MCDK -is Potter type II cyst
- -It is second most common cause of an abdominal mass in neonate (after hydronephrosis)
- -It is most common form of cystic disease in infants
- U/L MCDK is the most common form of multicystic dysplastic kidney (80-90%). Lt: Rt ratio 2:1
- -Nuclear studies (99m-Tc MAG3) preferred over IVP for evaluation of the function of kidneys, because in first month of life the concentrating ability of even normal neonatal kidneys is suboptimal.

Q.31 The most common type of total anomalous pulmonary venous connection is:

- 1. Supracardiac.
- 2. Infracardiac
- 3. Mixed.
- 4. Cardiac.

Answer is 1 Ref- C.P.D.T; 11Ed / 557 Dahnert Radiological review, 5th Ed, Pg-603

TAPVC -It is classified according to the site of entry of pulmonary vein into the right of the heart

Type 1 – (55%) entry into left SVC or Rt SVC (Supracardiac)

Type 2 - entry into Rt atrium or coronary (cardiac)

Type 3 - entry in portal vein (Infracardiac)

Type 4 – mixed

Q.32 Which one of the following is the most common location of hypertensive bleed in the brain?

- 1. Putamen/external capsule.
- 2. Pons.
- 3. Ventricles.
- 4. Lobar white matter.

Answer is 1 Harrison principle of internal medicine 15th ed/2386

Intraparenchymal hemorrhage is most common type of intracranial hemorrhage. Hypertension, trauma, and cerebral amyloid angiopathy are among the imp. causes. Advanced age and heavy alcohol consumption also increase the risk. Cocaine use is one of the most important causes of it in the young adults.

The most common sites of Intraparenchymal bleed are the basal ganglia (Putamen, thalamus, and adjacent deep white matter), deep cerebellum, and Pons. The Putamen is the most common site for hypertensive hemorrhage

Q.33 Which one of the following is the most preferred route to perform cerebral angiography?

- 1) Transfemoral route
- 2) Transmaxillary route
- 3) Direct Carotid Puncture
- 4) Transbranchial route.

Grainger and Allison's Diagnostic Radiology 4th ed./150

Harrison internal medicine 15th ed/.

It is possible to opacity arteries in many areas of the body using a direct percutaneous needle puncture.

The common carotid and vertebral arteries can be punctured in the neck using an anterior approach to obtain arteriograms of the carotid and vertebrobasilar systems; the subclavian, axillary or brachial arteries can be punctured for upper limb arteriography, the abdominal aorta (high or low) for lumbar, pelvic and leg arteriography; and the femoral artery for single leg studies.

But now Percutaneous studies in the head and neck and upper limb have been largely supplanted by the transfermoral catheter method.

Grainger and Allinson Diagnostic Radiology 4th ed.

Harrison internal medicine 15th ed/.

Q.34 Which one of the following soft tissue sarcomas frequently metastasizes to lymph nodes?

- 1. Fibrosarcoma.
- 2. Osteosarcoma.

- 3. Embryonal Rhabdomyosarcoma.
- 4. Alveolar soft part sarcoma.

Answer is 3

Harrison principle of internal medicine 15th ed/626

Sarcomas tend to metastasize through the blood rather than the lymphatic system; lymph node metastases occur in 5% of cases.

Exceptions are

Synovial and epithelioid sarcomas,

Clear-cell sarcoma (melanoma of the soft parts),

Angiosarcoma, and

Rhabdomyosarcoma

Where nodal spread may be seen in 17%

The pulmonary parenchyma is the most common site of metastases in

sarcomas. Exceptions are

Leiomyosarcomas of GIT	Liver
Myxoid liposarcomas	Seek fatty tissue
Clear-cell sarcomas	Bones
Alveolar soft part sarcoma	CNS

The histological grade is the most important prognostic factors OF SARCOMAS.

In the treatment of sarcomas Doxorubicin (Adriamycin is trade name) -based chemotherapy is favored (as in Leiomyosarcomas).

Q.35 Which one of the following radioisotope is not used as permanent implant?

- 1 Iodine-125
- 2. Palladium-103.
- 3. Gold-198.
- 4. Caesium-137.

Regional therapy of advanced carrier, Michael T. Lutze. Jushua T. Rubin. Ist ed/184.

R.C.S. Pointon, The Radiotherapy of malignant Disease 2nd ed/7.

Radioisotopes used, as permanent implant is known as brachytherapy.

Brachytherapy sources. Some of these radionuclides, e.g. radium-226, are accompanied by an equilibrium amount of one or more radioactive daughter products, which have different half-lives and emit different radiations.

Radionuclide	Radiation emitted	Half-life
Radium-226	Gamma rays	Gamma rays
Caesium-137	Gamma rays	30 years
Cobalt-60	Gamma rays	5.26 years
Indium-192	Gamma rays	74 days
Gold-198	Gamma rays	2.7 days
Strontium-90	Beta rays	28.1 years
Yttrium-90	Beta rays	64 hours

- Caesium 137 source are now more commonly used.
- Gold 198 is used for Permanent gold seed implant.
- Stronum 90 Bone

Yitrium 90 - Pituitary gland

Iodine 125 - CNS metastasis (RUBIN)

Q.36 Which one of the following tumors shows calcification on CT scan?

- 1. Ependymoma
- 2. Meduloblastoma.
- 3. Meningioma.
- 4. CNS lymphoma.

Answer is 3

Dahnert; Radiological review manual 5th Ed /299

CT findings of Meningioma-

- 1.Sharply demarcated well circumcised slowly growing mass
- 2. Wide attachment to adjacent dura mater
- 3. Cortical buckling of underlying brain
- 4. Hyperdense (70-75% due to psammomatous calcification) lesion on NECT
- 5. Calcification as circular/radial pattern seen on CT in 20-25% cases

6. Hyperostosis of adjacent bone (in 18%)

<u></u>	
MRI findings—	Angiography –mother in law phenomenon
1 Dural tail sign in 60 % of cases	1 Sunburst or spoke-wheel pattern of vascularity,
2 Hypervascularity	2 Early draining vein

Fine punctuate multifocal calcification occurs in 25- 50% of Ependymoma. But these are not clearly evident on

CT scan.

D / D of suprasellar mass with calcification

- Craniopharyngioma (90% have calcification)
- -Meningioma (25 % calcified as seen on CT)
- -Granuloma
- -Dermoid / Teratoma
- -Rarely hypothalamic Glioma or Optic Glioma

Q.37 The technique employed in radiotherapy to counteract the effect of tumor motion due to breathing is known as:

- 1. Arc technique.
- 2. Modulation.
- 3. Gating.
- 4. Shunting.

Answer is 3

Grainger and Allison's, diagnostic radiology 4th ed/143 Gated imaging

When any motion of body produces disturbance and motion related artifact in images in Radiology or during radiotherapy, then gating is done to reduce the motion related artifacts.

If cardiac motion - ECG gating done

If respiratory motion - Diaphragmatic gating done.

Q.38 In which of the following diseases, the overall survival is increased by screening procedure?

- 1 Prostate cancer.
- 2 Lung cancer.
- 3 Colon cancer.
- 4 Ovarian cancer.

Answer is 3

Harrison principle of internal medicine 15th ed/501

Widespread screening for breast, cervical, and colon cancer is beneficial for certain age groups

Breast Cancer Annual or biennial screening with mammography or mammography plus clinical breast examination in women over the age of 50 saves lives.	Lung Cancer Screening • chest radiographs and sputum cytology has been evaluated as methods for lung cancer screening. No reduction in lung cancer mortality has been found
Colorectal Cancer ® Annual fecal occult blood testing using hydrated specimens could reduce colorectal cancer mortality by a third. Two case-control studies suggest that regular screening of people over 50 with sigmoidoscopy decreases mortality.	Cervical Cancer Screening with Papanicolaou smears decreases cervical cancer mortality. Guidelines recommend regular Pap testing for all women who are sexually active or have reached the age of 18. The recommended interval for Pap screening varies from 1 to 3 years

Q.39 Gamma camera in Nuclear Medicine is used for:

- 1 Organ imaging.
- 2 Measuring the radioactivity.
- 3 Monitoring the surface contamination.
- 4 RIA.

Answer is 2 Walter – Miller, Textbook of Radiotherapy; Pg -112

Grainger and Allison diagnostic radiology 4th Ed/141

Gamma camera is the devices used to observe the distribution of an isotope in an organ, or in a part of the body. It receives the gamma ray photons from patient through a grid of thousands of holes drilled parallel to each other. Gamma camera measures the radioactivity in body then forms a image

GAMMA CAMERA IS Used for detection of radioactivity IN BODY. The M/C used detector is scintillation detector.

Scintillators - when these are struck by a photon of X-ray or gamma ray they scintillate (released as a flash of light). In gamma camera - Scintillator used is made upto NaI crystal.

Q.40 At t=0 there are 6x1023 radioactive atoms of a substance, which decay with a disintegration constant () equal to 0.01/sec. What would be the initial decay rate?

1 6x 1023

2 6x1022

3 6x 1021

4 6x1020

Answer is 3

Grainger and Allison's. Diagnostic radiology 4th ed/140.

1

Radioactive decay -

- dN

$$\begin{array}{lll} l = & - & & dt & N \\ l = & is \ decay \ constant \\ & \frac{dN}{dt} = & is \ decay \ rate. \ It \ dt = is \ from \ starting \ (dt = T_2 - T_1) \\ dt & it \ T1 \ is \ 0 \ than \ dt = t \end{array}$$

When T1 is 0 - it is called initial decay dN = is called initial decay rate.

So initial decay role dN = -1XN =
$$\begin{array}{c} t \\ .001 \text{ x } 6 \text{ x } 10^{23} \\ \\ = 10^{-2} \text{ x } 6 \text{ x } 10^{23} \\ \\ = 6 \text{ x } 10^{21} \text{ is the answer} \end{array}$$

- Initial decay rate = radioactive atoms initially x disintegration constant

Q.41 An 18-year-old boy comes to the eye casualty with history of injury with a tennis ball. On examination there is no perforation but there is hyphaema. The most likely source of the blood is

- 1 Iris vessels.
- 2 Circulus iridis major.
- 3 Circulus iridis minor.
- 4 Short posterior ciliary vessels.

Parson disease of eye 19th ed/16,407 Answer is 2

Circulus Arteriosus major situated along the base of iris in the ciliary body.

Circulus arteriosus minor along papillary margin

A concussion injury to iris, especially angle resection leads to hemorrhage in the ant.

Chamber called hyphaema.

A 25-year-old male gives history of sudden painless loss of vision in one eye for the past 2 weeks.

There is no history of trauma. On examination the anterior segment is normal but there is no fundal glow.

Which one of the following is the most likely cause?

- 1 Vitreous haemorrhage.
- 2 Optic atrophy.
- 3 Developmental cataract.
- 4 Acute attack of angle closure glaucoma.

Answer is 1

Parson disease of eye 19th ed/360

A. K. Khurana ophthalmology 2nd ed/11

6,7		
	Optic atrophy	Painless but gradual loss of vision
	Developmental cataract	Painless but gradual loss of vision
	Acute attack of angle closure glaucoma	Painful, sudden loss of vision
	Vitreous hemorrhage	Painless, sudden onset fall in vision

- Q.43 The mother of a one and a half year old child gives history of a white reflex from one eye for the past 1 month. On computed tomography scan of the orbit there is calcification seen within the globe. The most likely diagnosis is:
- 1 Congenital cataract.
- 2 Retinoblastoma.
- 3 Endophthalmitis.
- 4 Coats of disease.

Answer is 2

Wolfgang Dahnert Radiology Review Manual 5th ed/345

Kanski's Clinical Ophthalmology Pg-338.

- Leukocoria (white papillary reflex) is most common sign (in about 60% of cases).
- Strabismus 2nd most common sign (20% of cases).
- Anterior segment invasion by Retinoblastoma is a rare presentation, if it occurs, is seen in older children with an average age > 6 yrs.
- Metastasis seen to the regional lymph nodes and brain.
- USG detect the presence of calcification at calculates tumor dimension
- CT can also detect calcification; also detect gross involvement of optic nerve, orbital and CNS extension.
- MRI is more useful for optic nerve evaluation.
- Q.44 Enlarged corneal nerves may be seen in all of the following except:

- 1 Keratoconus.
- 2 Herpes simplex keratitis.
- 3 Leprosy.
- 4 Neurofibromatosis.

Answer Is 2

Ref. Grayson's Diseases of the Cornea, 4th Ed pg-50

Corneal nerves may be seen in normal eyes as fine branching white lines.

That originates at the limbus in the mid stroma and become more anterior centrally. Corneal nerves are visualized more clearly when they are thickened.

-Causes of thickened corneal nerves are -

Fuch's dystrophy

Keratoconus

Neurofibromatosis

Refsum's disease

Ichthyosis Leprosy

Congenital glaucoma

Multiple Endocrine neoplasia

Use of Cannabis Sativa

Aging

Q.45 Under the WHO 'Vision 2020' programme, the 'SAFE' strategy is adopted for which of the following diseases?

- 1 Trachoma.
- 2 Glaucoma.
- 3 Diabetic retinopathy.
- 4 Onchocerciasis.

Answer is 1 (trachoma) WHO MANNUAL OF OPHTH.

It is a repeat question

GET 2020 (global elimination of glaucoma) was launched under leadership of W.H.O. in 1997. Through this the primary health care approaches are based on evidence based SAFE strategy.

S surgery

A antibiotic

F facial cleanness

E environmental changes

Q.46 Type I hypersensitivity is mediated by which of the following immunoglobulins?

1 Ig A.

2 Ig G.

3 Ig M.

4 Ig E.

Answer is 4 H15TH /1827

Type I Immediate Reaction Hypersensitivity

1 First exposure sensitizes host

- 2 Macrophages and B cells present epitopes to Th2 cells, which produce interleukin (IL)-4
- 3 IL-4 causes class switch to Ig E
- 4 Mast cells and basophils bind Ig E to high-affinity receptors
- 5 Ig E cross-linking initiates granule release

These granules contain histamine, heparin, and proteases that induce edema, increased mucus secretion, and smooth muscle contraction; this is the immediate reaction that occurs

Q.47 Horner's syndrome is characterized by all of the following except:

- 1 Miosis.
- 2 Enophthalmos
- 3 Ptosis.
- 4 Cycloplegia

Answer is 4 H15TH/564

Harrison principle of internal medicine 15th ed/564

Sympathetic nerve paralysis leads to Horner's syndrome (enophthalmos, ptosis, miosis, and ipsilateral loss of sweating and loss of ciliospinal reflex). Triad of Horner's syndrome? miosis with ipsilateral ptosis and anhidrosis constitutes Horner's syndrome, although anhidrosis is an inconstant feature. Two other features are loss of ciliospinal reflex and enophthalmos. But these don, t constitute the part of triad. Cycloplegia is not a feature of it.

Q.48 The superior oblique muscle is supplied by:

1 3rd cranial nerve.

2 4th cranial nerve.

3 5th cranial nerve.

4 6th cranial nerve.

Answer is 2

Harrison principle of internal medicine 15th ed/176

Trochlear Nerve

The fourth cranial nerve originates in the midbrain, just caudal to the oculomotor Nerve complex.

Only nerve that exit the brainstem dorsally and cross to innervate the

Contralateral superior oblique.

The principal actions of this muscle are to depress and to intort the globe. Palsy

Therefore results in hypertropia and excyclotorsion. "Head tilt test" is a

cardinal diagnostic feature.

Note? Trochlear nerve is longest intracranial nerve. While 10th nerve is longest cranial nerve.

Abducent is not the longest intracranial nerve but it is most common nerve involved in raised

I.C.T. and gives pseudolocalising sign (Dutta's anatomy).

Q.49 Which of the following statement is true regarding Acanthamoeba keratitis?

1 For the isolation of the causative agent, corneal scraping should be

cultured on a nutrient agar plate.

2 The causative agent, Acanthamoeba is a helminth whose normal

habitat is soil.

3 Keratitis due to Acanthamoeba is not seen in the

immunocompromised host.

4 Acanthamoeba does not depend upon a human host for the

completion of its life cycle.

Answer is 4

Harrison principle of internal medicine 15th ed/1202

Free-living amebas are Acanthamoeba, Naegleria, and Balamuthia are distributed throughout the world and have been isolated from a wide variety of fresh and brackish water. They don't need of a human host for the completion of its life cycle.

Risk factors for their infection

Lymphoproliferative	Chemotherapy
disorders Glucocorticoid therapy	Lupus erythematosus
AIDS	Use of homemade saline
Wearing of lenses while swimming	Inadequate disinfections.

PEARL POINTS

Culture is done on nonnutrient agar plates seeded with Escherichia coli.

Fluorescein-labeled antiserum is available for the detection of protozoa in biopsy specimens.

Examination of the cerebrospinal fluid for trophozoites may be diagnostically helpful, but lumbar puncture may be contraindicated because of increased intracerebral pressure.

The persistence of Legionella pneumophila in water supplies may be attributable to chronic infection of these amebas, particularly Naegleria.

The characteristic clinical sign is an annular, Para central corneal ring representing a corneal abscess.

Q.50 A 30-year-old man has 6/5 vision each eye, unaided. His cycloplegic retinoscopy is +1.0 D sph. at 1 meter distance. His complaints are blurring of newsprint at 30 cm. that clears up in about two minutes. The most probable diagnosis is:

- 1 Hypermetropia.
- 2 Presbyopia.
- 3 Accommodative inertia.
- 4 Cycloplegia.

Answer is 3

Gunter K. Von Noorden, Binocular vision and ocular mortality 6th ed/86.

- A blurred retinal image is the stimulus to accommodation. Then accommodation starts and completed with in few seconds. In accommodation inertia accommodation is slow to come in action but Person ultimately accommodates, it takes few minutes to fully accommodate.
- Accommodation is of the reciprocal of the Fixation distance. Thus if fixation distance is 1 met
- accommodation is 1 D.

If 1/2 meter - 2D.

If 1/3 meter - 3D.

- Q.51 Contact lens wear is proven to have deleterious effects on the corneal physiology which of the following statements is incorrect in connection with contact lens wear?
- 1 The level of glucose availability in the corneal epithelium is reduced.
- 2 There is a reduction in hemidesmosome density.

- 3 There is increased production of CO2 in the epithelium.
- 4 There is a reduction in glucose utilization by corneal epithelium

Answer is 4

Grayson Disease of Cornea 4th ed./25.

Effect of contact lens wear on epithelial metabolism.

- A. Normal state. Most of the oxygen diffuses through the tears from the atmosphere; glucose is supplied by the aqueous humor; carbon dioxide is released into the atmosphere; lactate diffuses into the aqueous humor.
- B, During polymethylmethacrylate lens wear, oxygen supply and carbon dioxide release are impaired and must occur through passage of tears beneath the lens. As a result of hypoxia, glucose demand and lactate production are increased.
- C, During hydrophilic contact lens wear, oxygen supply is improved because some oxygen can pass through the lens, but glucose demand and lactate production are increased moderately.
- D, With highly oxygen-permeable rigid contact lenses, oxygen supply, glucose demand, and lactate production are near normal.
- 1) During hypoxia.

Glucose utilization by anaerobiosis(so increased utilization because of block in kreb,s cycle.)

lactate accumulate and it increasesosmotic solute load

It leads to stromal edema and reduction in hemidesmosome activity.

Q.52 Lumbar sympathectomy is of value in the management of:

1 Intermittent claudication.

- 2 Distal ischemia affecting the skin of the toes.
- 3 Arteriovenous Fistula.
- 4 Back pain.

Answer is 2

- H. George Burkitt /Clive RG Quick, Essential surgery, problem, diagnosis and management 3rd ed/459
- Blood flow in skin in controlled by sympathetic nervous system but not in muscle (specially during exercise). Claudication is due to muscle ischemia during exercise while rest pain is due to skin ischemia. So rest pain in skin may sometime be relieved by sympathetic blockade but claudication is never relieved. So claudication is contraindication for the Sympathectomy
- Sympathectomy is of no value in intermittent claudication, as it does not influence muscle blood flow. It is successful in early rest pain. It may also be helpful in healing ulcer where moderate ischemia is present in combination with some other factor such as chronic venous insufficiency.

PEARLS POINTS

- Lumbar sympathectomy done with extraperitoneal approach.
- Chemical sympathectomy done with 6% aqueous phenol.
- Medical sympathectomy Methyl Dopa.
- 1 Intermittent claudication is contraindication for sympathectomy,
- 2 Rest pain is an indication
- 3 A.V fistula treated with surgery. no role of sympathectomy is there
- 4 Back pain (radicular nerve block can be done), so pain relieved
- 5 Sympathectomy –dilatation of arteries occur- so effective in distal ischemia affecting the skin & toes Indication of sympathectomy
- 1. Rest pain
- 2. Causalgia
- 3. Hyperhydrosis
- 4. Definite treatment of congenital prolonged QT syndrome
- Q.53 A blood stained discharge from the nipple indicates one of the following:
- 1 Breast abscess.
- 2 Fibroadenoma.
- 3 Duct Papilloma.
- 4 Fat Necrosis of Breast.

Answer is 3 LB 24TH/828 Essential surgery/3rd Ed

Nipple discharge

discharge		
Milky	Pregnancy or hyperprolactinaemia	
Clear	Physiological	
Green	Perimenopausal, duct ectasia, fibroadenotic cyst	
Blood-stained	Possible carcinoma or intraduct papilloma.	

Recent inversionSuggests a fibrosing underlying lesion such as carcinoma or mammary duct ectasis.

'Eczema' (rash involving nipple or areola, or both)if unilateral, this is the classic sign of Paget's disease of the nipple, a presentation of breast cancer.

Duct papillomas benign hyperplastic lesions rather than neoplasms and are not premalignant. Duct papillomas present with nipple bleeding or a blood-stained discharge. The differential diagnosis thus includes intraduct carcinoma and infiltrating carcinoma which must be excluded. Ductography may confirm the presence of a duct Papilloma (Fig. 39.23). Duct papillomas are usually treated by surgical excision of the affected segment of breast (microdochectomy). The affected segment is identified during operation by passing a probe into the duct from where blood can be expressed.

Q.54 The earliest manifestation of increased intracranial pressure following head injury is:

- a. Ipsilateral papillary dilation.
- b. Contralateral papillary dilatation.
- c. Altered mental status.
- d. Hemiparesis.

Answer is 3

Bailey and love's 24th ed/610

Essential surgery 3RD ED /pg 138

These finding are in serial events of manifestation of raised intracranial tension

Observation	Observation
Conscious level (Glasgow come Falling score scale)	Dilatation, loss of light reaction or
Pupil size and light response	developing asymmetry
Respiratory pattern and rate	Irregularity, slowing or reduced depth ofbreathing.
Developing neurological signs	Focal signs point to localized intracranial damage. Falling pulse
Pulse rate	rate (late sign)
Blood pressure	Rising blood pressure (late sign)

Q.55 In which of the following conditions Splenectomy is not useful?

- 1 Hereditary spherocytosis.
- 2 Porphyria.
- 3 Thalassemia.
- 4 Sickle cell disease with large spleen.

Answer is 2

Harrison principle of internal medicine 15th ed/670,672,673

HEREDITARY SPHEROCYTOSIS

The major clinical features of hereditary spherocytosis are anemia, splenomegaly, and

jaundice. Splenectomy reliably corrects the anemia, although the RBC defect and its consequent morphology persist. The operative risk is low. RBC survival after Splenectomy is normal or nearly

It should be noted that Cholecystectomy should not be performed without Splenectomy in any patient of hemolytic anemia, as intrahepatic gallstones may result.

Splenectomy in children should be postponed until age 4, if possible, to minimize the risk of severe infections with gram-positive encapsulated organisms. Polyvalent pneumococcal vaccine should be administered at least 2 weeks before splenectomy.

THALLESSIMIA

In-patient of thallessimia Splenectomy is required if the annual transfusion requirement, volume of RBCs per kilogram body weight per year increases by 50%.

SICKLE CELL ANEMIA

In sickle cell anemia repeated microinfarction in tissues occur due to sickling. Thus, the spleen is frequently infarcted within the first 18 to 36 months of life called autosplenectomy, causing susceptibility to infection, particularly from pneumococci. Acute venous obstruction of the spleen (splenic sequestration crisis leads to congestive splenomegaly), a rare occurrence in early childhood, may require emergency transfusion and/or splenectomy to prevent trapping of the entire arterial output in the obstructed spleen.

Q.56 The following is ideal for the treatment with injection of sclerosing agents.

- 1 External hemorrhoids.
- 2 Internal hemorrhoids.
- 3 Prolapsed hemorrhoids.
- 4 Strangulated hemorrhoids.

Answer is 2

CMDT2004/619,

Bailey and Love's Surgery 24th ed/1257.

There is 3 degree of hemorrhoids according to position.

٠	to position.		
	Ist degree	Bleed only, not prolapsed (internal)	
	2 nd degree	Prolapsed but will reduce spontaneously or can be reduced digitally and will remain reduced	
	3 rd degree	Continuously remain prolapsed.	
	Stage I & II	Injection sclerotherapy or rubber banding	
	Stage III	Hemorrhoidectomy.	

Material commonly used of injection sclerotherapy is – Phenol, Almond oil, Iodoquinone, Acetic acid cannot be used because it is a very weak sclerosing agent.

Stage II - spontaneously reduced

2nd degree
is further
Stage III -IS manually reduced.
divided in

Q.57 In which of the following locations. Carcinoid tumor is most common?

- 1 Esophagus.
- 2 Stomach.
- 3 Small bowel.
- 4 Appendix.

Answer is 4

According to Harrison the ileum is the most common site of carcinoid.But all other books (Robbins 7th ed, Schwartz surgery, Dahnert radiology, Margulis gastrointestinal radiology, Sabiston surgery, Devita, s cancers, CSDT etc.) still say that Appendix is the most common site for carcinoid. So in my opinion answer will be appendix.

Q.58 Pancreatitis, pituitary tumor and phaeochromocytoma may be associated with:

- 1 Medullary carcinoma of thyroid.
- 2 Papillary carcinoma of thyroid.
- 3 Anaplastic carcinoma of thyroid.
- 4 Follicular carcinoma of thyroid.

Answer is 1

Harrison principle of internal medicine 15th ed/2185

MEN 1Warrania	Donathanai da dan ama
MEN 1Wermer's	Parathyroid adenoma
syndrome	Pituitary
	Pancreatic islet cells tumors (Gastrinoma)
MEN 2A	MTC0Parathyroid adenoma
Sipple syndrome	Phaeochromocytoma
MEN 2B0Mucosal Neuroma syndrome	Phaeochromocytoma
	Mucosal Neuroma
	Intestinal ganglioneuromatosis
	Marfanoid features

Only thyroid tumor associated with MEN syndrome is MTC (Medullary carcinoma of thyroid.) MEN1 gene, located on chromosome 11q13,

Mutations of the - RET proto-oncogene have been identified in 93 to 95% of patients with MEN 2, but it is located on 10th chromosome.

Q.59 ardener's syndrome is a rare hereditary disorder involving the colon. It is characterized by:

- 1 Polyposis colon, cancer thyroid, skins tumors.
- 2 Polyposis in jejunum, pituitary adenoma and skin tumors.
- 3 Polyposis colon, osteomas, epidermal inclusion cysts and fibrous tumors in the skin.
- 4 Polyposis of gastrointestinal tract, cholangiocarcinoma and skin tumors.

Answer is 3

Harrison principle of internal medicine 15th ed/583

rumbon principle of internal interior from earlies	
Gardner's syndrome.	Osteomas, Epidermal inclusion cyst,
	Retinal freckle, Mesenteric Desmoid
	Ampullary cancers, Polyposis coli
Turcot's syndrome.	CNS Glioma, Polyposis coli

Q.60 The most common cancer, affecting Indian urban women in Delhi, Mumbai and Chennai, is:

- 1 Cervical Cancer.
- 2 Ovarian Cancer.
- 3 Breast cancer.
- 4 Uterine Cancer.

Answer is 3

- K. Purk P.S.M, 17th ed/PG.287, Table 2.
- Overall M/C Cancer in India is C.A. Cervix.
- M/C Cancer of rural area C.A. cervix.
- M/C cancer in Urban area C.A. Breast.
- M/C Cancer of male in India of C.A. of orodigestive tract.
- In Delhi and Mumbai C.A. Breast is most common cancer

Q.61 All of the following are true for patients of ulcerative colitis associated with primary sclerosing cholangitis (PSC), except:

- 1 They may develop biliary cirrhosis.
- 2 May have raised alkaline phosphatase.
- 3 Increased risk of hilar cholangiocarcinoma.
- 4 PSC reverts after a total colectomy.

Answer is 4

CMDT 2004/604 Robbins 7th Ed /915 Harrison 16th Ed /1784

Primary sclerosing cholangitis (PSC) is characterized by both intrahepatic and extra hepatic bile duct inflammation and fibrosis, frequently leading to secondary biliary cirrhosis and hepatic failure. About 1 to 5% of patients with IBD have PSC, but 50 to 75% of patients with PSC have

IBD. it can be recognized after the diagnosis of IBD and PSC can be detected earlier or even years after proctocolectomy. During acute attack patients have raised level of alkaline phosphatase. Patients with this entity are at higher risk of developing cholangiocarcinoma.

Important point about ulcerative colitis in contrast with crohn's disease –

- 1 Risk of carcinoma is significantly higher in U.C. than C.D.
- 2 Toxic megacolon develops in < 2% of cases of U.C., it can also occur in C.D.
- 3 Steroid is not used as a maintenance therapy in the treatment of U.C.
- 4 P-ANCA -ve and ASCA +ve has a 95% positive predictive value and 92%

Specificity for diagnosis of C.D.

5 P-ANCA +ve and ASCA -ve has a 88% PPV and 98% specificity for

Diagnosis of U.C.

Q.62 Which one of the following is not a feature of liver histology in non-cirrhotic portal fibrosis (NCPF)?

- 1 Fibrosis in and around the portal tracts.
- 2 Thrombosis of the medium and small portal vein branches.
- 3 Non specific inflammatory cell infiltrates in the portal tracts.
- 4 Bridging fibrosis.

Answer is 4

Schiff's Diseases of liver 8th ed/406

Robbins pathology / Anderson's pathology

Dahnert Radiological review manual 5th ed/682

BANTI syndrome = NON CIRRHOTIC PORTAL FIBROSIS = Hepatorenal

Sclerosis = Idiopathic portal HTN.

It is characterized by splenomegaly, hypersplenism; portal HTN, but there is no feature of cirrhosis and of liver failure. So there are absence of Ascites, encephalopathy, other signs of liver failure and Bridging fibrosis, which is the characteristic histological finding of cirrhotic liver. So the Complication of disease well tolerated and is not associated with the dismal prognosis of variceal bleeding in cirrhotic patient. It is characterized by gastro esophageal variceal hemorrhage in a young patient with prominent splenomegaly.

POSTULATED ETIOLOGIES -

Arsenic exposure	Malaria
Ch. bacterial infection	Immunologic derangements
	Genetic predisposition

HISTOPATHOLOGY -

- -Main lesion described as an obliterative portal venopathy of liver' with patchy Segmental sub endothelial thickening of intrahepatic portal veins.
- -Thrombus formation with variable obliteration or recanalization.
- -Scarring and fibrosis of portal tract.
- -Fibrosis prominent in extra hepatic portal vein and its intrahepatic branches.
- -Liver surface may appears nodular but it is never cirrhotic
- -Widening and fibrosis of space of disse
- -Capillarization of sinusoids
- Non-specific inflammatory cell in portal tracts leads to fibrotic reaction.
- NCPF Common in India + Japan.
- Male predominance seen with mean age 25-35 yr
- Difference in Japanese and Indian -
- All patient has increase portal and splenic pressure. Japanese have elevated hepatovenous portal gradient (HVPG), while Indian may have normal or increase HVPG
- Japanese are likely to have 10-20 yr older and shows female predominance.
- Imaging modality of choice splenoportography with help of Doppler (Doppler flowmetry).
- Best investigation is liver biopsy.

Q.63 The most common complication seen in hiatus hernia is:

- 1 Oesophagitis.
- 2 Aspiration pneumonitis.
- 3 Volvulus.
- 4 Esophageal stricture.

Answer is 1

Robbins Pathologic basis of disease7ED/802

Dahnert Radiological review manual 5th ed/p 832.

Reflux Oesophagitis is frequently seen in association with sliding hernias

Association of Hiatus hernia

Reflux Oesophagitis (25%)	Duodenal ulcer (20%)
Diverticulosis (25%)	Gall stones (18%).

Q.64 Patients of Rectovaginal fistula should be initially treated with:

- 1 Colostomy.
- 2 Primary repair.
- 3 Colporrhaphy.
- 4 Anterior resection.

Answer is 2

Maggot's Abdominal Surgery Ed. /p.2147-49

Prior to surgery of Rectovaginal fistula, a complete 3-day mechanical and antibiotic bowel preparation should be performed and colon must be completely emptied, cleansed and sterilized prior to surgery. When all signs of infection have resolved, no evidence of fistulitis is there, and fresh granulation tissue is present, the primary repair can be performed.

Even in recurrent fistulas or fistulas after pelvic irradiation, they recommend a Martius graft technique for repair. So even in recurrent condition they does not perform the colostomy initially.

Whether or not to perform a diverting colostomy? There Preference is not to perform a colostomy in individuals undergoing their first repair with a Martius graft.

- Colporrhaphy done in prolapsed uterus
- Anterior resection done in C.A. rectum.

Q.65 A young woman met with an accident and had mild quadriparesis. Her lateral X-ray cervical spine revealed C5-C6 fracture dislocation. Which of the following is the best line of management?

1 Immediate anterior decompression.

- 2 Cervical traction followed by instrument fixation.
- 3 Hard cervical collar and bed rest.
- 4 Cervical laminectomy.

Answer is 2

Chapman's Orthopedic Surgery 3rd ed/3699

Apley's Orthopedics 8th ed/654

Maheshwari Orthopedics

TREATMENT of Fracture dislocation at lower cervical spine (below C3 spine)

- The displacement must be reduced as a matter of urgency.
- Skull traction is used, it is started with 5 kg and increasing it step wise by similar amount up to 30 kg.
- If closed treatment with traction up to 2/3 of body weight or 65 pounds (Whichever is less) is unable to achieve adequate reduction, operative intervention is required.
- If reduction fails Posterior open reduction and fusion is done.

Q.66 Which of the following catheter materials is most suited for long-term use is?

- 1 Latex.
- 2 Silicone.
- 3 Rubber.
- 4 Polyurethane.

Answer is 2

Essential surgery, problems, diagnosis and management H. George

Burkitt/Clive R.G. Quick 3rd ed/393

With either type of catheterization (urethral or suprapubic), the major problems are catheter blockage and infection. Catheter rapidly becomes blocked by epithelial debris or by gradual accretion of calculus. Modern silicone or silicone - coated 'long term' catheters are better in this respect but must also be changed regularly (every 3 month's 10-12 wks).

0.67 The main site of bicarbonate reabsorption is:

- 1 Proximal convoluted tubule.
- 2 Distal convoluted tubule.
- 3 Cortical collecting duct.
- 4 Medullary collecting duct.

Answer is 1

Harrison principle of internal medicine 16th ed/1641

Also see Q 8

Reclamation of filtered HCO3? takes place largely in the proximal tubule (80-90%) and, under normal circumstances, is virtually complete below a critical plasma HCO3? concentration. The threshold concentration, which is normally about 26 m mol/L, in human, is identical to the concentration of HCO3? in plasma. As a

consequence, HCO3? wastage is totally prevented normally.

Q.68 Which of the following is the most troublesome source of bleeding during a radical retro pubic prostatectomy?

- 1 Dorsal venous complex.
- 2 Inferior vesical pedicle.
- 3 Superior vesical pedicle.
- 4 Seminal vesicular artery.

Answer is 1

Glenn's Urologic surgery 5th ed/277

Michael J. Drdler, Surgical management of urological disease, An anatomic approach Ist ed/PG 654. There are two dorsal venous plexus around the prostate. Superficial dorsal vein is divided and then sutured directly. But the deep dorsal vein complex runs parallel to the urethra at the apex of prostate and then fans out over the anterior of prostate. We feel that it is important to control these vessels preemptively rather than simply to incise them and place sutures afterward.

A Mc--Dougal clamp is useful for this purpose.

Santorini's plexus provides the major source of venous drainage of the prostate. This plexus lies on the anterior surface of the prostate in the puboprostatic space. The deep dorsal vein of the penis and its tributaries are the major contributors to the plexus. During retropubic prostatectomy this vessel should be controlled separately (1) before capsulotomy in cases of simple retropubic procedures and (2) before opening endopelvic fascia and dividing puboprostatic ligaments in cases of radical prostatectomy.

Q.69 The most common cause of renal scarring in a 3 year old child is:

- 1 Trauma.
- 2 Tuberculosis.
- 3 Vesicoureteral reflux induced pyelonephritis.
- 4 Interstitial nephritis.

Answer is 3

Dahnert radiological review manual 5th ed/p 983, 946

VESICOURETERIC REFLUX - (Congenital reflux = Primary reflux)

9-10% of normal Caucasian babies

1.4% of schoolgirls

30% of children with a first episode of UTI

Reflux nephropathy also called chronic atrophic pyelonephritis. It leads to the scarring of kidney. Scar formation occurs only up to age 4 years. Vesicoureteral reflux induced Pyelonephritis is most common cause of renal scarring in children.

Q.70 The most sensitive imaging modality for diagnosing ureteric stones in a patient with acute colic is:

- 1 X-ray KUB region
- 2 Ultra sonogram
- 3 non-contrasts CT scan of the abdomen.
- 4 Contrast enhanced CT scan of the abdomen.

Answer is 3

Dahnert Radiological review manual 5th ed/P 981-982

M/c type of calculus is Calcium stone

M/c type of calculus is Calcium stone Calcium stone - 75% Struvite stone - 15% Calcium phosphate - 5% All are radioopaque Uric acid - 5% Cystine - 1% Radiolucent stone -Uric acid Xanthine Matrix stone

Q.71 Which one of the following is not used as tumor marker in testicular tumors?

1 AFP.

2 LDH.

3 HCG.

4 CEA.

Answer is 4

Bailey and love's surgery 23rd ed/1280

Harrison principle of internal medicine 15th ed/chapter 90

The serum lactate dehydrogenase (LDH) level serves as an additional marker of all GCTs of testis, but it is not as specific as either AFP or HCG. LDH levels are increased in 50 to 60% patients with metastatic nonseminoma and in up to 80% of patients with advanced seminoma.

While plasma carcinoembryonic antigen (CEA) level predicts eventual tumor recurrence in colonic carcinoma.

Q.72 Which one of the following is the common cause of congenital

Hydrocephalus is?

- 1 Craniosynostosis.
- 2 Intra uterine meningitis
- 3 Aqueductal stenosis
- 4 Malformations of great vein of Galen.

Answer is 3

Dahnert radiological review manual 5th edi/291

Congenital Hydrocephalus

- 1- M/c cause is aqueduct stenosis (43%)
- 2- 2nd commonest is communicating hydrocephalus (38%).
- 3- On USG assessment is difficult prior to 20 wks GA, as ventricles ordinarily

Constitutes a large portion of cranial vault.

4- On USG - dangling choroid plexus sign is seen.

5- CAUSES OF INFANTILE HYDROCEPHALUS –

Aqueductal stenosis	Dandy - Walker syndrome
Vein of Galen aneurysm	• Tumor
Post infectious	Hemorrhage
Superior vena cava obstruction	Choroid plexus Papilloma
Chiari II malformation	

Q.73 In a child, non-functioning kidney is best diagnosed by:

1 Ultrasonography.

2 IVU.

3 DTPA Renogram.

4 Creatinine clearance.

Answer is 3

Grainger and Allinson, Diagnostic Radiology 3rd ed/115

Urinary Tract imaging in Pediatrics age group

A two-part evaluation of the kidney is now commonplace; renal morphology is assessed with ultrasound and renal function by radionuclide study. Both congenital and acquired conditions may result in reduced renal function, and radionuclide imaging is superior to excretory urography in providing information. In the neonatal period, this conjoint imaging technique is excellent in evaluating cystic dysplastic conditions, obstructive uropathies, and renovascular disturbances.

Renal scintigraphy and ultrasonography complement each other.

Renal function and the status of the collecting system can be assessed by agents which are filtered by the glomeruli-like radiographic contrast media - 99mTc diethylene-triaminepentaacetic acid (DTPA) - or secreted by the renal tubules - iodine-131 (131I-) labelled ortho-iodohippurate (OIH), 99mTc mercaptoacetyltriglycine (MAG3). An agent which binds in the cortex is used to assess functioning renal parenchyma: 99mTc dimercaptosuccinic acid (DMSA). By combining features

of both the above groups, 9mTc glycoheptonate (GH) is partially cleared by filtration (85%) and partially bound to proximal renal tubules (15%).

Q.74 The most common malignant neoplasm of infancy is:

- 1 Malignant Teratoma.
- 2 Neuroblastoma.
- 3 Wilms' tumor.
- 4 Hepatoblastoma.

Answer is 2

Dahnert radiological review manual 5th ed/932-933

Grainger and Allinson, diagnostic radiology, 5th ed/1757

Neuroblastoma is the most common solid abdominal mass of infancy (12.3% of all perinatal neoplasm). It constitutes 3rd M/C malignant tumor of infancy (after leukemia > CNS tumor). But

Neuroblastoma is 2nd M/C tumor of childhood (Wilms tumor is first)

- Site of metastasis in Neuroblastoma bone (60%) > L.N. (42%) > orbit > liver (15%) < intracranial.
- Syndrome associated with metastasis of neuroblastoma -
- 1) Hutchinson syndrome
- 2) Pepper syndrome
- 3) Blueberry muffin syndrome.

Q.75 The most common presentation of a child with Wilm's tumor is:

1 An asymptomatic abdominal mass.

- 2 Hematuria.
- 3 Hypertension.
- 4 Hemoptysis due to pulmonary secondary.

Answer is 1

Grainger and Allinson, diagnostic radiology, 5th ed/1760

Dahnert radiological review manual 5th ed/984-85

-Wilm's tumor - (Nephroblastoma)

- Clinical presentation	- Rules of 10's
Asymptomatic palpable abdominal mass	10% Unfavorable histology
(90%)	10% Bilateral0 10% Vascular invasion
HTN in 25% due to rennin	10% Calcification
Pain abdomen (25%)	10% Pulmonary metastasis at presentation
Low-grade fever (15%)	

10% tumor is - phaeochromocytoma

10% rule is also seen in Craniopharyngioma of brain.

PEARL POINTS

- D/d from Neuroblastoma is very imp. Note that in Neuroblastoma there is

Encasement/elevation of aorta while Wilms tumor have invasion properly.

- Neuroblastoma shows stippled regular calcification while curvilinear

Calcification is seen in Wilm's tumor.

Q.76 The laryngeal mask airway used for securing the airway of a patient in all of the following conditions except:

1 In a difficult intubation.

2 In cardiopulmonary resuscitation.

3 In a child undergoing an elective routine eye surgery.

4 In a patient with a large tumor in the oral cavity.

Answer is 4

Clinical anesthesiology Lange - Appleton 3rd/P-65

The laryngeal mask airway provides an alternative to ventilation through a

Face mask or ETT.

Contraindication to LMA

- Patient with pharyngeal pathology (e.g. abscess)
- Patient with pharyngeal obstruction. (Large tumor)
- Full stomach (e.g. pregnancy, hiatus hernia)
- Low pulmonary compliance (e.g. obesity) requiring peak inspiratory

Pressure greater than 20 cm H2O.

Q.77 The following are used for treatment of postoperative nausea and vomiting following squint surgery in children except:

- 1 Ketamine.
- 2 Ondansetron.
- 3 Propofol.
- 6 Dexamethasone.

Lange clinical anaesthesiology 3rd Ed, pg-940

Postoperative nausea & vomiting

- 1) Increased incidence of nausea has been reported with -
- . following opiods . N2O anaesthesia
- . after laparoscopy . after strabismus surgery
- 2) Highest incidence appears to be in young women, studies suggest that nausea is more common during menstruation.
- 3) Propofol anaesthesia decreases the incidence of postoperative nausea and vomiting.
- 4) Intravenous droperidol and metoclopramide also decreases postoperative nausea.
- 5) Drugs used in postoperative nausea.
- 5HT3 antagonists (ondansetron, granisetron and dolasetron) are extremely effective. No dystonia and No dysphoria occur with use of these agent.
- Ondansetron may be more effective than other agent in children.
- Dexamethasone when combined with another antiemetic is especially effective for refractory nausea and vomiting.
- Low dose propofol has been reported to be effective for postoperative nausea and vomiting.

Q.78 Which one of the following anaesthetic agents causes a rise in the Intracranial pressure:

- 1 Sevoflurane.
- 2 Thiopentone sodium.
- 3 Lignocaine.

4 Propofol.

Lange clinical anaesthesiology 3rd Ed, pg-145

Answer is (1) Sevoflurane -

- Similar to isoflurane and desflurane, sevoflurane causes slight increase in cerebral blood flow and intracranial pressure at normo carbia.
- High concentration of Sevoflurane (> 1.5 MAC) may impair autoregulation of C.B.LF. and thus allowing a drop in C.B.F. during ihemorrhagic hypotension. This effect on CBF is less pronounced than isoflurane.
- Property of sevoflurane -. non purgent and rapid increase in alveolar anesthetic concentration make seroflurane an excellent choice for smooth and rapid inhalation induction in pediatric or adult patient.
- Contraindication of seroflurane are
- 1) Severe hypovolemia 2) Susceptibility to malignant hyperthermia 3) intracranial hypertension.

Q.79 The following modes of ventilation may be used for weaning off patients from mechanical ventilation except:

```
1 Controlled Mechanical ventilation (CMV).
```

- 2 Synchronized intermittent mandatory ventilation (SIMV).
- 3 Pressure support ventilation (PSV).
- 4 Assist control ventilation (ACV).

Lange clinical anaesthesiology 3rd Ed, pg-962

Points about Ventilatory modes -

CMV - Controlled mode venteilation

AC - Assist control.

IMV - Intermittent mandatory ventilation

SIMV - Synchronized intermittent mandatory ventilation.

PSV - Pressure support ventilation

PCV - Pressure Control Ventilation

MMV - Mandatory minute ventilation

IRV - Inverse I:E ratio ventilation

APRV - Airway pressure release ventilation

HFJV - High frequency jet ventilation.

The modes that don't allow spontaneous ventilation

CMV

PCV

PC-IRV

The weaning modes are

IMV

SIMV

PSV

AC can also be used during weaning but CMV is never used as weaning mode.

Q.80 The most common pathogens responsible for nosocomial pneumonias in the ICU are:

- 1 Gram positive organisms.
- 2 Gram negative organisms.
- 3 Mycoplasma.
- 4 Virus infections.

Lange clinical anaesthesiology 3rd Ed, pg-981

Nosocomial pneumonias are usually caused by gram negative organisms, and are leading cause of death in many

® GI bacterial overgrowth

Translocation into the portal circulation

Retrograde colonization of the upper airways from GI tract

Aspiration

- ®Most nosocomial infection arise from endogenous bacterial flora
- ®Urinary tract accounts for upto 35-40% of nosocomial infection
- ®Urinary inf are usually due gram negative bacteria and associated with indwelling catheter
- ®Wound inf are 2nd most common cause,25-30%
- ®Pneumonia accounts for another ,20-25%
- ®Intravascular catheter inf are responsible for 5-10% of ICU inf

Hence the answer is 2

Q.81 A Lower Segment Caesarean Section (LSCS) can be carried out under all the following techniques of anaesthesia except:

- 1 General anaesthesia.
- 2 Spinal anaesthesia.
- 3 Caudal anaesthesia.
- 4 Combined Spinal Epidural anaesthesia.

Lange clinical anaesthesiology 3rd Ed, p-828.

Anasthesia for cesarean section-

- -80% are performes under regional ansthesia
- 40% spinal
- 40% epidural
- -Epidural anasthesia is preferred over spinal anasthesia because of more gradual decrease in B.P.
- -Continuous epidural anasthesia also allows better control the sensory level.
- -CSE anasthesia it is called combined spinal epidural anasthesia.

It combines benefit of both type of anasthesia.

- 1. rapid and reliable and intense block of spinal anasthesia.
- 2. flexibility of epidural catheter.
- -Advantage of general anasthesia.
- 1. rapid, reliable.
- 2. control of airway & ventilation.
- 3. potentially less hypotension.

Important facts:

- 1. Cesarean section requires a T4 sensory level.
- 2. Measures to prevent hypotension during spinal anastheasia.
- -1500-2000 ml bolus of Ringer lactate injection prior to block (crystalloid are not effective).
- -phenylephrine if hypotension occurs.
- -ephedrine prior to block.
- -trendlenberg position
- 3. Epidural anasthesia is most satisfactory when an epidural catheter is used.
- 4. Epidural morphine, 5mg, at the end of surgery provides good to excellent pain relief post-operatively.
- Q.82 The most appropriate circuit for ventilating a spontaneously breathing infant during anaesthesia is:
- e. Jackson Rees' modification of Ayres' T Piece.
- f. Mapleson A or Magill's circuit.
- g. Mapleson C or Waters' to and fro canister.
- h. Bains circuit.

Lange clinical anaesthesiology 3rd Ed, pg

- Q.83 The abnormal preoperative pulmonary function test in a patient with severe kyphoscoliosis includes:
- i. Increased RV/TLC.
- j. Reduced FEV1/FVC
- k. Reduced FEV25-75
- 1. Increased FRC.

m.

- Q. 84 Which one of the following drugs has been shown to offer protection from gastric aspiration syndrome in a patient with symptoms of reflux?
- 1 Ondansetron.
- 2 Metoclopramide.
- 3 Sodium citrate.
- 4 Atropine.

Lange clinical anaesthesiology 3rd Ed, p830

Prophylaxis against aspiration pneumonia:

- 1. 30 ml of .3M sodium citrate 30-445 min prior to induction given routinely.
- 2. Patient with risk factors like morbid obesity, gastro-esophageal reflux, potentially difficult airway, emergent delivery should also receive Ranitidine and/or

Metoclopramide.

- 3. High risk patient- 40mg omeprazole in night is most effective.
- 4. anticholenergic like Glycopyrrolate (.1mg) reduce the risk of aspiration only theoretically.
- Q.85 Which one of the following is true of adrenal suppression due to steroid therapy?
- 1 It is not associated with atrophy of the adrenal glands.
- 2 It does not occur in patients receiving inhaled steroids.
- 3 It should be expected in anyone receiving > 5 mg. Prednisolone Daily
- 4 Following cessation, the stress response normalizes after 8 weeks.

Answer is 3

Q.86 The carpal tunnel contains all of the following important structures except:

- 1 Median Nerve.
- 2 Flexor pollicis longus.
- 3 Flexor carpi radialis.
- 4 Flexor digitorum superficialis.

Answer is 3

B. D. Chaurasia vol. ii 3rd Ed pg-99

Q.87 The femoral ring is bounded by the following structures except:

- 1 Femoral vein
- 2 Inguinal ligament.
- 3 Femoral artery.
- 4 Lacunars ligament.

Answer is 3

B. D. Chaurasia vol. ii 3rd Ed pg-44-45

Femoral vein makes the lateral wall of femoral ring. Femoral artery lies lateral to the

femoral vein so how can it make boundary of femoral ring.

B. D. Chaurasia vol. ii 3rd Ed pg-44-45

Q.88 All of the following statements regarding vas deference are true except:

- 1 The terminal part is dilated to form ampulla.
- 2 It crosses ureter in the region of Ischial spine.
- 3 It passes lateral to inferior epigastric artery at deep inguinal ring.
- 4 It is separated from the base of bladder by the peritoneum.

Answer is 4

B. D. Chaurasia vol. ii 3rd Ed pg-325 -327

The base of bladder is not covered by the peritoneum so how can it separate the ureter from the base of bladder by the peritoneum.

Q.89 The following statements concerning chorda tympani nerve are true except that it:

- 1 Carries secretomotor fibers to slubmandibular gland.
- 2 Joins lingual nerve in infratemporal fossa.
- 3 Is a branch of facial nerve.
- 4 Contains postganglionic parasympathetic fibers.

Answer is 4

B. D. Chaurasia vol. III 3rd Ed pg-113

It Carries secretomotor fibers to slubmandibular gland, which are preganglionic parasympathetic fibers not postganglionic parasympathetic

It should be noted that any major nerve in body cannot Contains postganglionic parasympathetic fibers.

Because parasympathetic ganglia lie in the effector organ itself, so how is it possible?

Q.90 A woman with infertility receives an ovary transplant from her sister who is an identical Twin. What type of graft it is?

- 1 Xenograft.
- 2 Autograft.
- 3 Allograft.
- 4 Isograft.

Answer is 4

Panikar microbiology PG 164

TYPES OF GRAFTS

11125 01 01111115		
Allograft:	Transplant from one individual to another with a different genetic make- up, within the same species, e.g. kidney transplant from one person to any other (except an identical twin).	
Isograft or	Transplant between genetically identical, monozygotic twins, or between	
Syngeneic graft	members of an inbred strain of animals.	
Autograft	Transplant from one site to another on the same individual, e.g. transplanting a blood vessel from the leg to the heart during cardiac bypass surgery. This type of transplant does not require immunosuppressive therapy.	
Xenograft	Transplant across species barriers, e.g., transplanting a heart from a baboon to a human. Have a very poor prognosis because of the presence of cross-species reactive antibodies that will induce hyperacute rejection.	

Q.91 The type of joint between the sacrum and the coccyx is a:

- 1 Symphysis.
- 2 Synostosis.
- 3 Synchondrosis.
- 4 Syndesmosis.

Answer is 1

Q.92 The Prostatic urethra is characterized by all of the following features, except that it:

- 1 It is the widest and most dilatable part
- 2 Presents a concavity posteriorly
- 3 Lies closer to anterior surface of prostate.
- 4 Receives Prostatic ductules along its posterior wall.

Answer is 2

B.D. Chaurasia Vol. 2/Page 308

Moore & Dalley, Clinically oriented anatomy 4th Ed Pg -363

PROSTATIC URETHRA

- 1 Semi-lunar on transverse section with its convexity directed forwards.
- 2 Widest and most dilatable part of the male urethra.
- 3 Receive Prostatic ductules along its posterior wall.
- 4 Forms a gentle curve, that is concave anteriorly
- 5 Lies closer to anterior surface of prostate.
- 6 Prostatic sinuses lies on side of Prostatic utricle and each sinus Presents the opening of about 20-30 Prostatic glands
- 7 Slit like opening of ejaculatory duct on or just within the orifice to the Prostatic utricle
- The membranous part is star shaped (stellate) and it is least dilatable part of the male urethra.
- The spongy part is in the form of a transverse slit.
- External urethral orifice is in the form of a vertical slit.

Q.93 All of the following areas are commonly involved sites in pelvic fracture except:

- 1 Pubic rami.
- 2 Alae of ileum.
- 3 Acetabula.
- 4 Ischial tuberosities.

Answer is 4

Moore & Dalley Clinically oriented anatomy 4th Ed PG -338

Pelvic fractures can result from - direct trauma to the pelvic bones as in automobile accidents or caused by forces transmitted to these bones from the lower limbs during fall on feet The areas of fractures in ? ing order of frequency are

- 1 Pubic rami
- 2 Acetabula (or the area immediately surrounding them
- 3 Region of sacroiliac joint
- 4 Alae of ileum

These are the weak areas of the pelvis

Q.94 The following group of lymph nodes receives lymphatics from the uterus except:

- 1 External iliac.
- 2 Internal iliac.
- 3 Superficial inguinal.
- 4 Deep inguinal.

Answer is 4

B.D. Chaurasia Vol. II page 319.

Lymphatic drainage of uterus -

Lymphatic dramage or decrus –	
Fundus and upper part of body	Aortic nodes partly to the superficial inguinal nodes
	along the round ligament of the uterus
Cervix	- External iliac, internal iliac and sacral nodes.
Middle lymphatics and lower part	External iliac nodes

Q.95 All of the following physiological processes occur during the growth at the epiphyseal plate except:

- 1 Proliferation and hypertrophy.
- 2 Calcification and ossification.
- 3 Vasculogenesis and erosion.
- 4 Replacement of red bone marrow with yellow marrow.

Answer is 4

Tortora & Grabowski, Principles of Anatomy & Physiology 9th Ed, Pg 168-170

The epiphyseal plate is a layer of hyaline cartilage in the metaphysic of a growing bone that consists of four zones

Lones	
Resting Zone	No function in bone growth, they anchor the epiphyseal plate to the bone of epiphysis
Proliferating Zone	The chondrocytes divide to replace those that die at the diaphyseal side of epiphyseal plate

Hypertrophic Zone	The chondrocytes are even larger. The lengthening of the diaphysis is the result of cell division in the zone of proliferating cartilage and the maturation of the cells in the zone of Hypertrophic cartilage
Calcified Zone	Consists mostly of dead chondrocytes because the matrix around them has calcified. This calcified cartilage is dissolved by osteoclastic erosion and increased vascularisation. This area is invaded by osteoblasts and capillaries from the diaphysis

Q.96 Benign Prostatic hypertrophy results in obstruction of the urinary tract. The specific condition is associated with enlargement of the:

- 1 Entire prostate gland.
- 2 Lateral lobes.
- 3 Median lobe.
- 4 Posterior lobes.

Answer is 3

Moore & Dalley Clinically oriented anatomy 4th Ed Pg-369

Middle lobe (median lobe) often enlarges in the most peoples and obstructs the internal urethral orifice; the more the Person strains, the more the Prostate occlude the urethra enlargement of this lobe give rise to symptom of bladder outflow obstruction even in absence of Prostatic enlargement.

Q.97 In an adult male, on per rectal examination, the following structures can be felt anteriorly except:

- 1 Internal iliac lymph nodes.
- 2 Bulb of the penis.
- 3 Prostate.
- 4 Seminal vesicle when enlarged.

Answer is 1

Moore & Daley's Clinically Oriented Anatomy 4th Ed, Pg-388

Many structures related to the antero-inferior part of the rectum may be palpated through its walls on per rectal examination. These are-

- Prostate & seminal vesicles in males
- Cervix in females
- In both sexes, pelvic surface of sacrum& coccyx, Ischial space & tuberosities may also be palpated
- Bulb of penis specially when urethra is catheterized.
- Enlarged internal iliac LN felt on lateral wall, pathological thickening of the Ureters swelling in ischiorectal fossa, or ischiorectal abscess and abnormal contents in recto-vesical pouch in male & recto-uterine pouch in females
- Tenderness of inflamed appendix can also be detected per rectally in case of pelvic appendix.

Q.98 While doing thoracocentesis, it is advisable to introduce needle along:

- 1 Upper border of the rib.
- 2 lower border of the rib.
- 3 In the center of the inter-costal space.
- 4 In anterior part of inter-costal space.

Answer is 1

Clinically oriented anatomy Keith L. Moore 4th edi/87.

In Thoracocentesis, to avoid damage to the inter-costal nerve and vessels, the needle is inserted superior to the rib, in plane of mid axillary's line, High enough to avoid the collateral branches. It is not inserted along lower border of rib because neuro-vascular bundle lies there.

TRIANGLE OF SAFETY

Anterior border of latissimus dorsi

The posterior border of the Pectoralis major and

The superior border of the fifth rib

Q.99. Virus mediated transfer of host DNA from one cell to another is known as:

- 1. Transduction.
- 2. Transformation.
- 3. Transcription.
- 4. Integration.

Answer is 1

Panikar microbiology 6th Ed PG 51-53

Harrison principle of internal medicine 15th ed/ chapter 69 Table 69-3

Two major classes of vectors are used for transferring nucleic acids into cells for the purposes of gene therapy: viral and non-viral vectors. Viral vectors have been genetically engineered so that the viruses transfer exogenous (therapeutic) nucleic acids into cells through a process called transduction.

Q.100 Barr body is found in the following phase of the cell cycle:

- 1. Interphase.
- 2. Metaphase.
- 3. GI phase
- 4. Telophase.

Answer is 1

Q.101 The type of hemoglobin that has least affinity for 2,3-Diphosphoglycerate (2,3-DPG) or (2,3-BPG) is:

1.Hg A.

2.Hg F.

3.Hg B.

4.Hg A2.

Answer is 2

Lippincott illustrated Biochemistry/pg 33.

Under physiologic conditions, HbF has a higher affinity for oxygen than does HbA, owing to HbF's binding only weakly to 2,3-BPG. (Note: The y-globin chains of HbF lack some of the positively charged amino acids found in the -globin chains that are responsible for binding 2,3-BPG]. Because 2,3-BPG serves to reduce the affinity of hemoglobin for oxygen, the weaker interaction between 2,3-BPG and HbF results in a higher oxygen affinity for HbF relative to HbA

Form	Chain composition	Fraction ofTotal hemoglobin
HbA	a ₂ b ₂	90%
HbF	^a 2 ^y 2	< 2%
HbA ₂	a ₂ b ₂	2-5%
HbA _{1c}	a ₂ b ₂ -glucose	3-9%

(Note: The-chains in these hemoglobin's are identical)

Q.102 Cellular and flagellar movement is carried out by all of the following except:

- 1 Intermediate filaments.
- 2 Actin.
- 3 Tubulin.
- 4 Myosin.

Answer is 1

Ganong Physiology 20 ed/14

- 1 The cytoskeleton is made up primarily of microtubules, intermediate filaments and microfilaments.
- 2 Microtubules are a dynamic portion of the cell skeleton. They provide the tracks for transport of vesicles, organelles such as secretory granules, and mitochondria from one part of the cell to another. Microtubules are made up of 2 lobular protein subunits and -tubulin.
- 3 Intermediate filaments form flexible scaffolding for the cell and help it resist external pressure it dose not help in any movement in or of the cell.

Molecular motors

Microtubule base	Kinesin and dyne
Actin based	Myosin

So microtubule, actin and myosin functions as molecular motor (in movement of cell < flagella < cilia)

Q.103 Heme is converted to bilirubin mainly in:

- 1 Kidney.
- 2 Liver.
- 3 Spleen.
- 4 Bone marrow.

Answer is 3

Harrison 16th ed/239

Sequence of Heme catabolis and bilirubin

Spleen>Liver (Other Reticuloendothelial cells)

Genetic or functional deficiency of the glucuronyl transferase system UNCONJUGATED AND TOTAL BILIRUBIN INCREASES

- . Crigler Najjer syndrome.
- . Gilbert syndrome
- . Physiological jaundice in newborn especially premature infants

Q.104 An example of a tumor suppressor gene is:

1 myc

2 fos

3 ras

4 Rb

Answer is 4

Harrison 15th ed/ chapter 81

Love & Bailey 24th ed/214

Some e.g. of Tumor Suppressor gene involved in human tumorigenesis

Gene	Chromosome	Cancer type
APC	5q 21	Colon
P53	17P13	App. 50% of all cancer
RB1	13q14	Retinoblastoma, lung, breast, prostate
SMAD4	18q21	Pancreatic
WT1	11P13	Wilm's tumor
VHL	3P25	Kidney, phaeochromocytoma

Ras, fos & myc all are oncogene

0.105 HIV can be detected and confirmed by:

- 1 Polymerase Chain Reaction (PCR)
- 2 Reverse Transcriptase PCR
- 3 Real time PCR
- 4 Mimic PCR.

Answer is 1

Long& Prober's Pediatrics infectious diseases 2nd Ed PG 677,

Samters immunological diseases 5th Ed, Vol -1 Pg 438

PCR is most often used to find pro-viral DNA within the chromosomes of infected mononuclear cells. Viral RNA, which represents viral replication, can also be detected by PCR. The polymerase chain reaction for the detection of HIV DNA or RNA is extremely sensitive test that can detect as few as one copy of viral DNA or RNA in 10 cells

- ®HIV DNA PCR is relatively rapid diagnostic assay test can be performed with in 24 hrs using anticoagulated whole blood.
- ®Reverse transcriptase- PCR is used for the quantitative evaluation of HIV RNA within the plasma for the prognosis point of view.
- ®Viral culture and p24antigen detection are also quantitative virologic assay used for disease progression and response to therapy.
- ®The gold standard for the determination of HIV is culture.

Hence answer is 1.

PCR amplification of the HIV proviral DNA provides the ability to detect HIV at earlier stages of infection, because the viral nucleic acid is present immediately upon exposure.

Reverse transcriptase PCR (RT - PCR) - is a modified version of PCR in which C-DNA produced from an RNA sample using reverse transcriptase is amplified. RT-PCR is used to measure the quantity of HIV (an RNA virus), circulating in the blood (viral load) when monitoring the response to drugs or the status of infection inpatient with HIV infection.

In Western blot GP120, p55, gp41 and p24 antigen taken and antibodies against these detected. The Probe antibody used in it is 125I - goat anti human Ig.

Q.106 Which one of the following molecules is used for cell signaling?

1 CO2.

2 O2.

3 NO.

4 N2.

Answer is 3

Ganong Physiology 20th ed /109

NITRIC OXIDE

1 also called EDRF (endothelium derived relaxing factor)

2 It acts by activating guanyl cyclase by direct binding. (Not G protein mediated action, like other transmitters).

For signaling it do not require G protein, It directly diffuses in cell.

3 Synthesized from L-arginin by action of NO synthase requires NADPH.

NO synthase is also called NADPH diaphorase (NDP).

Carbon monoxide (CO) is another gas that is probably a transmitter in brain.

- Signal transduction by using cGMP pathway - ANF and NO.

- Tyrosine kinase activity of receptor seen in

		I
Insulin	EGF	
PDGF	IGF	

107 All of the following hormones have cell surface receptors except:

- 1 Adrenalin.
- 2 Growth Hormone.
- 3 Insulin.
- 4 Thyroxin.

Answer is 4

Allswei is 4

Ganong Physiology 20th ed/313

Harpar Biochemistry 26th ed/138

Lipid soluble hormones (steroids and thyroid hormone)

- 1) Their Receptors are inside the cell.
- 2) Hormone receptor complex binds to hormone response elements (HRE, of enhancer gene) in DNA.
- 3) Control of gene expression requires hour

E.g. - Steroids

Calcitriol

Thyroxines

Retinoic acid

While insulin, adrenalin, growth hormone and other (a lot of protein hormone) are water-soluble and they do not cross cell membrane. Their receptors are in the cell membrane.

Thyroid hormones enter cells and T3 binds to thyroid receptor, which are present in the nuclei.

108 Fluoride, used in the collection of blood samples for glucose estimation, inhibits the enzyme:

- 1 Glucokinase.
- 2 Hexokinase.
- 3 Enolase.
- 4 Glucose-6-phosphatase.

Answer is 3

108. PG 232

Dehydration of 2-Phosphoglycerate to Phosphoenolpyruvate

Enolase is a homodimer that is inhibited by fluoride, with formation of the magnesium fluorophosphates complex at the active site. This property of fluoride is used to inhibit glycolysis in blood specimens obtained for measurement of glucose concentration. In the absence of fluoride (or any other antiglycolytic agent), the blood glucose concentration decreases ast about 10 mg/dL per hour at 25oC. The rate of decrease is more rapid in blood from newborn infants owing to the increased metabolic activity of the erythrocytes and in leukemia patients because of the larger numbers of leukocytes.

Neuron-specific and non-neuron-specific enolase isoenzymes have been used as markers to distinguish neurons from nonneuronal cells (e.g., glial cells that are physically and metabolically supportive cells of neurons) by immunocytochemical techniques. Neuron-specific enolase is extremely stable and resistant to a number of in vitro treatments (e.g., high temperature, urea, chloride) that inactivate other enolases.

Q.109 In the small intestine, cholera toxin acts by:

- 1 ADP-ribosylation of the G regulatory protein.
- 2 Inhibition of adenyl cyclase.
- 3 Activation of GTPase.
- 4 Active absorption of NaCl.

Answer is 1

R Ananthanarayan Panikar Microbiology 5th ed/286

A1 Fragment of cholera toxin causes prolonged activation of cellular adenylate cyclase and accumulation of c-AMP, leading to out pouring of large quantities of water and electrolytes into the small intestinal lumen, and the consequent watery diarrhea.

PEARL POINTS

Certain bacterial exotoxins are enzyme and they attach to ADP - ribose residue of NAD to G subunit. This

activity is K/A ADP – ribosylation. Some oncogenic mutation leads to ADP ribosylation of some protein (gene product)

Cholera toxin	Ribosylation of Gs d	diarrhoea of cholera
E.coli	Gs a	Traveler's diarrhoea
Pertusis toxin	Gi a	Pertusis

p21 Gsa -Colon, lung, breast, bladder tumor

ras (GSP) -Pituitary tumors, adenomas, endocrine ovarian

Q.110 The following is not a feature of malignant transformation by cultured cells:

- 1 Increased cell density.
- 2 Increased requirement for growth factors.
- 3 Alterations of cytoskeletal structures.
- 4 Loss of anchorage.

Answer is 2

Molecular cell biolog Lodish, Berk 4th edi/1058

- The cells, which continue to grow when the normal cells have become quiescent, have undergone transformation and are called to transformed cell. Properties of transformed cell similar to that of malignant cell it is called malignant transformation of cultured cell.
- 1 Change in cell morphology
- 2 Ability to grow unattached to a basal lamina or other extracellular matrix called loss of anchorage)
- 3 Loss of Actin microfilament
- 4 Reduced requirement for growth factor.
- 5 Secretion of plasminogen activator.

Q.111 Osteoclasts are inhibited by:

- 1 Parathyroid hormone.
- 2 Calcitonin.
- 3 1,25-dihydroxycholecalciferol.
- 4 Tumor necrosis factor.

Answer is 2

Ganong Physiology 20th ed/373

Factors inhibit Osteoclasts are -

Calcitonin TGF?

Estrogen IFN?

PGE2

Factor inhibits osteoblast - only Corticosteroids.

Note - Parathyroid excess leads to loss of calcium from bone by activating osteoclast but its receptor is not on osteoclast. It's receptor on osteoblast - it activates the osteoclast.

Q.112 The protective effects of breast milk are known to be associated with:

- 1 Ig M antibodies.
- 2 Lysozyme.
- 3 Mast cells.
- 4 Ig A antibodies.

Answer is 4

Forfar& Arneil"s Textbook of Pediatrics 4th Ed, Pg-364

Macrophages and non-specific immune factors such as lactoperoxidase, unsaturated lactoferrin and Lysozyme are bactericidal. Lipase kills Giardia lamblia and entamoeba and many gangliosides and lipids are viricidal. Nevertheless specific passive immunity conferred by secretory Ig A is possibly of greater importance. It confers passive immunity to the baby and exerts its protective action by preventing bacterial contact to epithelial cell surfaces, thus preventing gastrointestinal infections

Q.113 A simple bacterial test for mutagenic carcinogens is:

- 1 Ames test.
- 2 Redox test.
- 3 Bacteriophage.
- 4 Gene splicing.

Answer is 1

Robbins Pathology 6th ed/307-308

The mutagenic potential is investigated by most commonly using the Ames test. This test uses the ability of a chemical to induce mutation in the bacterium Salmonella typhimurium. 70-90% of know chemical carcinogens scores positive in the Ames test.

?Bacteriophages are viruses that are responsible for transduction.

?Gene splicing is the genetic defect responsible for B Thalassemia. Mutation in splice sites affects the accuracy of intron removal from hetero-nuclear RNA (hn RNA) during posttranscriptional processing.

Mutation in splice site now well documented in –

B Thalassemia

Gaucher's disease and

Tay - Sach's disease.

Q.114 The predominant isozyme of LDH in cardiac muscle is:

1 LD-1.

2 LD-2

3 LD-3

4 LD-5.

Answer is 1 MBB4TH/233

Harsh Mohan Pathology 3rd ed./349

Harpers Biochemistry 26th ed/57

LDLH-1 is myocardial specific isozyme; estimation of ratio of LDH-1/LDH-2 above 1 is reasonably helpful in making a diagnosis of MI.

TABLE 13.3

Serum LDH Isoenzyme Patterns in Various Disorders*

Isoenzyme Pattern	Disorder	
Elevation of LDH-1 and	Myocardial infarction	
LDH-2, frequently	Renal cortical infarction	
LDH-1 > LDH-2	Pernicious anemiaHemolysisMuscular dystrophy (late	
LDn-1 > LDn-2	stages)	
Elevation of LDH-5	Liver disease	
	Skeletal muscle damageSome cancers	
Elevation of LDH-3	Some neoplastic diseasesfrequently	
Elevation of LDH-3	Lymphoproliferative	
LDH-3 > LDH-2	disordersPlatelet-related disorders	
Elevation of LDH-2	Pulmonary infarction	
and LDH-3		
All isoenzymes elevated	Widespread tissue injury	

^{*}Normal distribution LDH-1 <LDH-2>LDH-3>LDH-4 < = > LDH-5

Q.115. Both Vitamin K and C are involved in:

- 1 The synthesis of clotting factors.
- 2 Post translational modifications.
- 3 Antioxidant mechanisms.
- 4 The microsomal hydroxylation reactions.

Answer is 2

Harpar Biochemistry 26th ed/495,487

Vit. C leads to posttranslational modification of Collagen. It leads to hydroxylation of proline residues at the Y position in procollagen chains as they pass through the RER. Vit. K leads to carboxylation of the coagulation factor II, VII, IX and X, as well as the anticoagulant protein C and S. It does carboxylation of Glutamic acid residue. This Vit. K dependent Carboxylation is a cotranslational modification/post translational modification.

Q.116 Enzymes that move a molecular group from one molecule to another are known as:

- 1.Ligases.
- 2. Oxido-reductases.
- 3. Transferases.
- 4. Dipeptidases.

Answer is 3 MBB4TH/86

Harper Biochemistry 26th ed/50

TABLE 8.3 Six major classes of enzymes

TABLE 6.5 SIX major classes of chrymes				
Class	Type of reaction	Example		
1. Oxidoreductases	Oxidation-reduction	Lactate dehydrogenase		
2. Transferases	Group transfer	Nucleosidemonophosphatekinase (NMP kinase)		
3. Hydrolases	Hydrolysis reaction (transfer of Chymotrypsin functional groups to water)			

4. Lyases	Addition or removal of groups to double bonds	Fumarase
5. Isomerases	Isomerization (intramolecular group transfer)	Triose phosphate Isomerases
h i idases	Ligation of two substrates at theexpense of ATP hydrolysis	Aminoacyl-tRNA synthetase

Q.117 The membrane protein, clathrin is involved in:

- 1 Cell motility.
- 2 Receptor-mediated endocytosis.
- 3 Exocytosis.
- 4 Cell shape.

Answer is 2

MBB4TH/186

Harpers Biochemistry 26th ed/420,429117./185-187

- Clathrin is a major component of coated vesicle. Clathrin and it's tightly bound light chains forms flexible lattice leading to scaffolding of the surrounding vesicle.
- Clathrin coated vesicle have an important role in receptor mediated endocytosis in addition to role in intracellular transport.
- LDH receptor internalization is a good example of clathrin coated receptor mediated endocytosis.

Q.118 A highly ionized drug:

- 1 Is excreted mainly by the kidney.
- 2 Can cross the placental barrier easily.
- 3 Is well absorbed from the intestine.
- 4 Accumulates in the cellular lipids.

Answer is 1

K.D.T. medical pharmacology 5th ed/26

Lipid soluble drugs filtered at the glomerulus back diffuses in the tubules because 99% of glomerular filtrate is reabsorbed, but nonlipid soluble and highly ionized drugs are unable to do so. Thus rate of excretion of such drugs are parallels to gfr (or Creatinine clearance). So a highly ionized drug mainly excreted by kidney.

While lipid soluble drugs can cross cell membrane directly. So these drugs can cross the placental barrier easily, and well absorbed from intestine. Lastly lipid soluble drugs accumulate in the lipid tissues.

Q.119 The amino acid residue having an imino side chain is:

- 1 Lysine.
- 2 Histidine.
- 3 Tyrosine.
- 4 Proline.

Answer is 4

MBB4TH/21

Lippincott illustrated biochemistry PG-4

Proline is the A.A. that has an imino side chain. Proline is a secondary amine whose presence in a protein disrupts normal secondary structure.

Proline contains a secondary amine group, called an imine, instead of a primary amine group. For this reason, proline is called an imino acid. This compound has a rotationally constrained rigid-ring structure. As a result, prolyl residues in a polypeptide introduce restrictions on the folding of chains. In collagen, the principal protein of human connective tissue, certain prolyl residues are hydroxylated. The hydroxylation occurs during protein synthesis and requires ascorbic acid (vitamin C) as a cofactor.

Q.120 CO2 is primarily transported in the arterial blood as:

- 1 Dissolved CO2.
- 2 Carbonic acid.
- 3 Carbamino-hemoglobin.
- 4 Bicarbonate.

Answer is 4 Ganong Physiology 20th ed./648

- -There is 49 ml of CO2 in each deciliter of arterial blood.
- -2.6 ml is dissolved.
- -2.6 ml as Carbamino compound
- -43.8 ml is as in HCO-3

So CO2 is primarily transported in the arterial blood as Bicarbonate.

Q.121 'Endemic Disease' means that a disease:

- 1 Occurs clearly in excess of normal expectancy.
- 2 Is constantly present in a given population group.
- 3 Exhibits seasonal pattern.
- 4 Is prevalent among animals.

Answer is 2 K PARK - P.S.M 17th ed/82.

Endemic disease	Constant	presenc	e c	of a	diseas	se or	infection	with	in a	a given
	geographic outside.	c area	or	popu	lation	group,	without	impo	rtatio	n from

Epidemic	Disease occurs clearly in excess of normal expectancy is called
Pandemic	Epidemic affecting a large population or crossing the boundaries of nations

Q.122 Which one of the following is a good index of the severity of an acute disease?

- 1 Cause specific death rate.
- 2 Case fatality rate.
- 3 Standardized mortality ratio.
- 4 Five year survival

Answer is 2

K PARK - PSM 17th ed/49 (repeat)

Case fatality rate represents the killing power of a disease. It is simply the ratio of deaths to cases. So It is a ratio not the true rate. Case fatality rate is closely related to virulence.

Total No. Of death d/t a particular disease

X 100

=C.F.R

Total No. Of cases d/t the same disease

Q123 Which one of the following statements about influence of smoking on risk of coronary heart disease (CHD) is not true?

- 1 Influence of smoking is independent of other risk factors for CHD
- 2 Influence of smoking is only additive to other risk factors for CHD
- 3 Influence of smoking is synergistic to other risk factors for CHD
- 4 Influence of smoking is directly related to number of cigarettes smoked per day.

Answer is 2 K PARK PSM 17th ed/275

- -The degree of risk of developing CHO is directly related to the number of cigarettes smoked per day.
- -Cigarettes Filters are probably not protective.
- -There is evidence that the influence of smoking is not only independent of, but also synergistic with other risk factors such as HTN and elevated serum cholesterol. So choice 2 is wrong.

Q.124 Antibiotic treatment of choice for treating cholera in an adult is a single dose of:

- 1 Tetracycline.
- 2 Co-trimoxazole.
- 3 Doxycycline.
- 4 Furazolidone.

Answer is 3 K. Park P.S.M. 17th ed./173.Table 9.124

Antibiotics used in the treatment of cholera

Antibiotics Children Adults

Doxycycline once - 300 mg

Tetracycline 12.5 mg/kg 500 mg

4 times a day for 3 days

Trimethroprim (TMP) TMP 5 mg/kg and TMP 160 mg sulfamethoxazole (SMX) SMX 25 mg/kg SMX 800 mg

twice a day for 3 days

- 1) Erythromycin and chloramphenicol may also be used when none of the other recommended antibiotics are available, or when Vibrio Cholerae 01 is resistant to the latter.
- 2) Doxycycline is the antibiotic of choice for adults (excepting pregnant women), since a single dose suffices.
- 3) TMP-SMX is the antibiotic of choice for children. Tetracycline is equally effective, but is not available everywhere in paediatric form.
- 4) Furazolidone is the antibiotic of choice for pregnant women.

Q.125 All of the following statements are true about Congenital Rubella except:

- 1 It is diagnosed when the infant has IgM antibodies at birth.
- 2 It is diagnosed when IgG antibodies persist for more than 6 months.
- 3 Most common congenital defects are deafness, cardiac malformations and cataract.
- 4 Infection after 16 weeks of gestation results in major congenital defects.

Answer is 4 K PARK PSM 17th ed/122

- The first trimester of pregnancy is the most disastrous time for the foetus as the organs are developing.
- Classical triad is patent ductus arteriosus, cataract and deafness
- Infection in 2nd trimester may cause deafness, but those infected after 16 weeks suffer no major abnormalities.
- Congenital rubella is diagnosed by the isolation of rubella virus and/or the detection of Ig M antibodies in a single serum sample, and/or the documentation of either the persistence of rubella antibodies in serum beyond 1 year of age/more than 6 month or a rising antibody titer anytime during infancy in an unvaccinated child

Q.126 The recommended daily energy intake of an adult woman with heavy work is:

1 1800.

2 2100.

3 2300.

4 2900.

Answer is 4 K PARK PSM 17th ed/432

Q.127 All of the following methods are antilarval measures except:

1 Intermittent irrigation.

2 Paris green.

3 Gambusia affinis.

4 Malathion.

Answer is 4 K PARK PSM 17th ed/546-547

- Anti-larval measure
- a) Environmental control Source reduction by intermittent irrigation, Filling and drainage.

These methods generally produce permanent results.

- b) Chemical control commonly used larvicides are
- 1) Mineral oils
- 2) Paris green (Copper acetoarsenite)
- 3) Synthetic insecticides

Fenthion, chlorpyrifos and abate are the most effective larvicides.

(malathion is not much effective,c) Biological control - Gambusia affinis

Lebister reticulates(Barbados millions)So probable answer is malathion.

Q.128 All of the following are true about the Herd Immunity for infectious diseases except:

1 It refers to group protection beyond what is afforded by the protection of immunized individuals.

2 It is likely to be more for infections that do not have a sub-clinical phase.

3 It is affected by the presence and distribution of alternative animal hosts.

4 In the case of tetanus it does not protect the individual.

Answer is 2 K PARK PSM 17th ed/90

Elements, which contribute the herd immunity, are

- 1) Occurrence of clinical and subclinical infection in herd
- 2) Immunisation of herd
- 3) Herd structure.

Herd structure is never constant; it is affected by the presence and distribution of alternative animal hosts.

- In the case of Tetanus, however herd immunity does not protect the individual.
- Herd immunity implies group protection beyond that afforded by the protection of immunized in dividuals.

So only choice is left (2) that is the answer because Herd immunity will be less for infections that do not have a sub clinical phase.

Q.129 The best indicator for monitoring the impact of Iodine Deficiency Disorders control programme is:

- 1 Prevalence of goiter among school children.
- 2 Urinary iodine levels among pregnant women.
- 3 Neonatal Hypothyroidism.
- 4 Iodine level in soil.

Answer is 3 K PARK PSM 17th ed/440

Iodine monitoring

Countries implementing control programmes require a network of laboratories for iodine monitoring and surveillance. These laboratories are essential for a) iodine excretion determination b) determination of iodine in water, soil and food as part of epidemiological studies, and c) determination of iodine in salt for quality control. Neonatal hypothyroidism is a sensitive pointer to environmental iodine deficiency and can thus be an effective indicator for monitoring the impact of a programme.

Q.130 What is the color-coding of bag in hospitals to dispose off human anatomical wastes such as body parts?

1 Yellow.

2 Black.

3 Red.

4 Blue.

Answer is 1 K PARK PSM 17th ed/567

Schedule I see table 14.1

Schedule II see table 14.2

Q.131 WHO defines adolescent age between:

1 10-19 years of age

2 10-14 years of age

3 10-25 years of age

4 9-14 years of age

Answer is 1 K. Park P.S.M 17th ed/99

O. P. Ghai essential of pediatric

WHO EPI Schedule -

- The adolescent age group 10-19 year represents an important additional target group for immunization.

Q.132 In a village having population of 1000, we found patients with certain disease. The results of as new diagnostic test on that disease are as follows.

Test result	Disease		
	Present	Absent	
+	180	400	
-	20	400	

What is the percent prevalence of disease?

- 1. 0.20.
- 2. 2.
- 3.18.
- 4, 20,

Answer is 4

- Population is 1000.
- Total no. Have diseased. Person ® 180 + 20 = 200
- So prevalence is 200 per 1000 of population

But % prevalence is $\frac{200}{x}$ x 100

1000

= 20%

Q.133 The following tests are used to check the efficiency of pasteurization of milk except:

- 1 Phosphatase test.
- 2 Standard plate count.
- 3 Coliform count.
- 4 Methylene blue reduction test.

Answer is 4 K PARK PSM 17th ed/450

Tests of pasteurized milk are -

- 1) Phosphatase test
- 2) Standard plate count
- 3) Coliform count

Most of countries in the west enforce a limit of 30000 bacterial count per ml of pasteurized milk. The standard in most countries is that Coliforms be absent in 1 ml of milk. Presence of

Coliform in pasteurized milk is an indication either of improper pasteurization or post pasteurization contamination.

Q.134 What will be the BMI of a male whose weight is 89 kg and height is 172 cm:

1 27.

2 30.

3 33.

4 36.

Answer is 2 K PARK PSM 17th ed/229

(1) Body mass index (Quetelet's index) = Weight (kg)/Height (m) $89/1.72 \times 1.72 = 30$

(2) Broca index = Height (cm) minus 100

For example, if a person's height is 160 cm.

his ideal weight is (160-100) = 60 kg

The body mass index (BMI) and the Broca index are widely used.

Skinfold thickness, it is a rapid and "non-invasive" method for assessing body fat. Several varieties of calipers (e.g. Harpenden skin calipers) are available for the purpose. The measurement may be taken at all the four sites - mid-triceps, biceps, subscapular and suprailiac regions. The sum of the measurements should be less than 40 mm in boys and 50 mm in girls.

Q.135 The most common side effect of IUD insertion is:

- 1 Bleeding.
- 2 Pain.
- 3 Pelvic infection.
- 4 Ectopic pregnancy.

Answer is 1 K PARK PSM 17th ed/342

SIDE-EFFECTS AND COMPLICATIONS

- 1. BleedingThe commonest complaint of women fitted with an IUD (inert or medicated) is increased vaginal bleeding.
- Pain is second major side effect, leading to IUD removal. It is most common side effect which increases the removal rate.

Other complications -

- 1) PID 2) ectopic pregnancy 3) uterine perforation.
- The pain due to IUCD is usually disappear by the third month.
- The risk of PID is highest in first few months after IUD insertion.
- Perforation d/t IUCD occur more frequently when insertions are performed between 48 hr and 6 weeks post partum.
- IUCD is post coital contraceptive of choice.
- Highest risk of ectopic pregnancy seen with progestasert.

Q.136 For the treatment of case of class III dog bite, all of the following are correct except:

- 1 Give Immunoglobulins for passive immunity.
- 2 Give ARV.
- 3 Immediately stitch wound under antibiotic coverage.
- 4 Immediately wash wound with soap and water.

Answer is 3 K PARK PSM 17th ed/210

Combined administration of a single dose of antirabies serum with a course of vaccine, together with local treatment of the wound is the best specific prophylactic treatment after exposure of man to rabies.

Purpose of local treatment is to remove as much virus as possible from the site of inoculation before it can be absorbed on nerve endings. Local treatment of wounds is of maximal value when

applied immediately after exposure (within minutes if possible) but it should not be neglected if several hours or days have elapsed.

Immediate flushing and washing the wound preferably under a running tap, for atleast 5 minutes is of paramount importance in the prevention of human rabies.

Residual virus remains in the wound (s), after cleansing, should be inactivated by irrigation with virucidal agents - either alcohol (400-700 ml/litre), tincture or 0.01% aqueous solution of iodine or povidone iodine. Quaternary ammonium compounds (e.g. savlon, cetavlon) are no longer recommended (3,7). Cauterization with carbolic acid or nitric acid is no longer recommended as it leaves very bad scars.

Bite wounds should not be immediately sutured to prevent additional trauma which may help spread the virus in to deeper tissues. If suturing is necessary, it should be done 24-48 hours later.

Q.137 A 2-year-old female child was brought to a PHC with a history of cough and fever for 4 days with inability to drink for last 12 hours. On examination, the child was having weight of 5 kg and respiratory rate of 45/minute with fever. The child will be classified as suffering from:

- 1 Very severe disease.
- 2 Severe Pneumonia.
- 3 Pneumonia.
- 4 No Pneumonia.

Answer is 3

K PARK PSM 17th ed/137

Management of pneumonia in a child aged 2 months upto 5 years

SIGNS	Chest indrawing (if	No chest indrawing but fast	No chest indrawing
	also recurrent	breathing	Nofastbreathing (Less
	wheezing, go directly	(50 per minute or more if	than 50 per minute if
	to treat wheezing	child 2 months -upto 12	child 2 months upto 5
		months,	years).
		40 per minute or more if	
		child 12 months upto 5	
		years	
CLASSIFY	SEVERE	PNEUMONIA	NO PNEUMONIA
AS	PNEUMONIA		COUGH OR COLD
AS	PNEUMONIA		COUGH OR COLD

The child in the question is 2 year old. So he/she will not be classified as per classification of young infant. He will be classified as per classification of pneumonia for child aged 2 months upto 5 yrs

Q.138 The information technology has revolutionized the world of medical sciences. In which of the following year the information Technology Act was passed by the Government of India?

1 1998

2 2000.

3 2001.

4 2003.

Answer is 2

Information Technology Act, 2000(NO. 21 OF 2000) (9TH OF JUNE, 2000)

Q.139 Transplantation of Human Organs Act was passed by Government of India in; 1 1996. 2 1993. 3 1998. 4 1994. Answer is 4 WWW. Indianlawinfo.com Q.140 Which one of the following is not source of manager's power. 1 Reward. 2 Coercive 3 Legitimate. 4 Efferent. Answer is 4 O.141 The standard normal distribution: 1 Is skewed to the left. 2 Has mean=1.0 3 Has standard deviation=0.0 4 Has variance=1.0. Answer is 3 K PARK PSM 17th ed/613 - Standard normal curve is smooth, bell shaped, perfectly symmetrical curve, based on a infinitely large number - The total area of the curve is 1; its mean is zero; and its standard deviation is 1. - The mean, median and mode all coincide according to High yield statistics. Variance = (S.D.)2So if S.D. is 1 than variance will also be 1 Thus the answer is 4. Q.142 The PEFR of a group of 11 year old girls follow a normal distribution with mean 300 1/min and standard deviation 20 l/min. 1 About 95% of the girls have PEFR between 260 and 340 l/min. 2 The girls have healthy lungs. 3 About 5% of girls have PEFR below 260 l/min. 4 All the PEFR must be less than 340 l/min. Answer is 1 K PARK PSM 17th ed/613 - Area between one S.O on either side of mean (x-? 16) will include approximately 68% of the value in the distribution. -2 S.D. =95% of the value - 3 S.D. - 99.7% of the value In the question -(x-) - Mean 300 L/min S.D. = 20 L/min1. S.D. = 202. SD. = 40So 68% of the group will be in the range of (x-?20). 300?20 - 280 to 320 about 95% of the girls will have PEFR in between (x ? 40) - 300 ? 40= 260 to 340 L/min So 5% of girls will have PEFR below either 260 L/min or above 340 L/min (2.5% below 260 and 2.5% above - Choice 2 & 4 are totally wrong. Q.143 The events A and B are mutually exclusive, so: 1 Prob (A or B) = Prob (A) + Prob (B). 2 Prob (A and B) = Prob (A), Prob (B). $3 \operatorname{Prob}(A) = \operatorname{Prob}(B).$ 4 Prob (A + Prob (B) = 1.Answer is Q.144 Total Cholesterol level = a+b (calorie intake) + c (physical activity) +d (body mass index); is an example of: 1 Simple linear regression. 2 Simple curvilinear regression 3 Multiple linear regression. 4 Multiple logistic regression. Answer is

All india 2005 aipgme aiipg answers, explanations refrences free Q.145The Hb level in healthy women has mean 13.5 g/dl and standard deviation 1.5 g/dl, what is the Z score for a woman with Hb level 15.0 g/dl. 1 9.0. 2 10.0. 3 2.0. 4 1.0. Answer is 2 K PARK PSM 17th ed/613 Z =(X - X)X - Single value of a object = 15 g/dl X - = Mean = 13.5 g/dl s^{\bullet} = Standard deviation = 1.5 g/dL So Z = 15 - 13.5 / 1.5 = 1.5 / 1.5 = 1Answer - is (4). Q.146 The diagnostic power of a test to correctly exclude the disease is reflected by: 1 Sensitivity. 2 Specificity. 3 Positive predictivity. 4 Negative predictivity. Answer is 4 Q.147 Infant mortality does not include: 1 Early neonatal mortality. 2 Perinatal mortality. 3 Post neonatal mortality 4 Late neonatal mortality. Answer is 2 K PARK PSM 17th ed/392 Number of deaths of children Less than 1 year of age in a year IMR = -----x 100 Number of live births in the same year PERINATAL MORTALITY RATE As currently defined, the term "perinatal mortality" includes both late foetal deaths (stillbirths) and early neonatal deaths. The Eighth Revision of the International Classification of Diseases (ICD) defined the "perinatal period" as lasting from the 28th week of gestation to the seventh day after birth. The Ninth Revision (1975) of ICD added that: well established vital records of stillbirths is as follows: Late foetal deaths (28 weeks gestation and more) + early neonatal deaths (first week) in one year PMR =----x 1000 Live births in the same year For international comparisons, "Late foetal and early neonatal deaths weighing over 1000g at birth expressed as a ratio per 1000 live births weighing over 1000g at birth". It is calculated as: Late foetal and early neonatal deaths weighing over 1000g at birth

Perinatal

mortality =-----x 1000

rate Total live births weighing over 1000g

at birth.

O.148 A cardiologist found a highly significant correlation coefficient (r = 0.90, p=0.01)

between the systolic blood pressure values and serum cholesterol values of the patients attending

his clinic. Which of the following statements is a wrong interpretation of the correlation coefficient observed?

- 1 Since there is a high correlation, the magnitudes of both the measurements are likely to be close to each other.
- 2 A patient with a high level of systolic BP is also likely to have a high level of serum cholesterol.
- 3 A patient with a low level of systolic BP is also likely to have a low level of serum cholesterol.

4 About 80% of the variation in systolic blood pressure among his patients can be explained by their serum cholesterol values and vice a versa

Q.149 All of the following drugs are effective in the treatment of pityriasis versicolor except:

- 1 Selenium sulphide.
- 2 Ketoconazole.
- 3 Griseofulvin.
- 4 Clotrimazole.

Answer is 3

Harrison's Internal Medicine 15th Ed

TREAETMENT

Solutions containing sulfur, salicylic acid, or selenium sulfide will clear the infection if

used daily for a week and then intermittently thereafter. Treatment with a single 400-mg dose of ketaconazole (other azoles) is also effective. Ketoconazole is used for systemic treatment and

Selinium miconazole and clotrimazole for local application.

Griseofulvin is the drug of choice for dermatophyte infections requiring systemic therapy. BUT IT IS NOT EFFECTIVE IN TINEA VERSICOLOR TINEA VERSICOLOR

Caused by a non-dermatophyte dimorphic fungus

A normal inhabitant of the skin

Yeast form Pityrosporum orbiculare does not leads the disease

Hyphal form causes characteristic lesions of disease

The typical lesions consist of oval scaly macules, papules, and patches concentrated on the chest, shoulders, and back but only rarely on the face or distal extremities.

On dark skin, they often appear as hypo pigmented areas,

Hypo pigmentation is d/t azelic acid

Disease rare in children.

A KOH preparation from scaling lesions will demonstrate a confluence of short hyphae and round spores (so-called spaghetti and meatballs).

- Pityriasis Alba can be differentiated by more common involvement of face and children.
- Indeterminate leprosy can be differentiated by absence of scaling, presence of anaesthesia (if present) and epidural atrophy and patient belonging to high leprosy prevalence state.

Q.150 A 36-year-old factory worker developed itchy, annular scaly plaques in both groins.

Application of a corticosteroid ointment led to temporary relief but the plaques continued to extend at the periphery. The most likely diagnosis is:

- 1 Erythema annulare centrifugum.
- 2 Granuloma annulare.
- 3 Annular lichen planus.
- 4 Tinea cruris.

Answer is 4

Harrison's Internal Medicine 15th Ed

When Tinea is wrongly treated with steroid, lesions get more profuse and itching is less. It is called Tinea incognito. While corticosteroid is used in treatment of all three condition except tinea.

- Q.151 A 16-year-old boy presented with asymptomatic, multiple, erythematous, annular lesions with a collarettes of scales at the periphery of the lesions present on the trunk. The most likely diagnosis is:
- 1 Pityriasis versicolor.
- 2 Pityriasis alba.
- 3 Pityriasis rosea.
- 4 Pityriasis rubra pilaris.

Answer is 3

Harrison's Internal Medicine 15th Ed

PITYRIASIS ROSEA

Pityriasis rosea (PR) is a papulosquamous eruption of unknown etiology that occurs more commonly in the spring and fall. Its first manifestation is the development of a 2- to 6-cm annular lesion (the herald patch). This is followed in a few days to a few weeks by the appearance of many smaller annular or papular lesions with a predilection to occur on the trunk. The lesions are generally oval, with their long axis parallel to the skin-fold lines. Individual lesions may range in color from red to brown and have a trailing scale.

PR shares many clinical features with the eruption of secondary syphilis, but palm and sole lesions are extremely rare in PR and common in secondary syphilis.

Treatment is generally directed at alleviating pruritus and consists of oral antihistamines, midpotency topical glucocorticoids, and, in some cases, the use of UV-B phototherapy.

P. Versicolour	Predominant trunk involvement with brown, scaly macules		
P. Rosea	Predominant trunk involvement with erythematous annular lesions with peripheral		
	fine bran like scales		
P. Rubra Pilaris	There is predominant face and scalp involvement with late involvement of whole		

body
- Orangey hue erythema
- Thickened Palms with yellowish discoloration
- Follicular eruption.

Q.152 The only definite indication for giving systemic Corticosteroids in pustular psoriasis is:

- 1 Psoriatic erythroderma with pregnancy.
- 2 Psoriasis in a patient with alcoholic cirrhosis.
- 3 Moderate arthritis.
- 4 Extensive lesions.

Answer is 1

Rook/Wilkinson/EBLING, Textbook of dermatology 6th edition /1631,1643

Role of systemic steroid in Psoriasis -

Systemic steroid should not be used in the routine care of Psoriasis. They do have role in the management of persistent, otherwise uncontrollable, erythroderma, which is causing metabolic complication and in fulminating generalized pustular psoriasis of the von Zumbusch type if other drugs are contraindicated.

- Generalized Pustular Psoriasis of pregnancy (Impetigo herpetiformis)

Fulminating disease in pregnancy is best treated with IV Prednisolone, the drug which carries the least hazard for the fetus.

- Methotrexate, retinoids, PUVA or combination therapy may be needed after delivery to allow weaning off the steroid.
- Q.153 A 40-year-old woman presents with a 2-year history of erythematous papulopustular lesions on the convexities of the face. There is a background of erythema and telangiectasia. The most likely diagnosis in the patient is:
- 1 Acne vulgaris.
- 2 Rossacea.
- 3 Systemic lupus erythematosus.
- 4 Polymorphic light eruption.

Answer is 2

Harrison's Internal Medicine 15th Ed

ACNE ROSACEA

Individuals with rosacea initially demonstrate a pronounced flushing reaction. This may be in response to heat, emotional stimuli, alcohol, hot drinks, or spicy foods. As the disease progresses, the flush persists longer and longer and may eventually become permanent. Papules, pustules, and telangiectases can become superimposed on the persistent flush. Rosacea of very long standing may lead to connective tissue overgrowth, particularly of the nose (rhinophyma).

Ocular problems are potentially sight threatening and warrant ophthalmologic evaluation.

It is treated effectively with oral tetracycline in doses ranging from 250 to 1000 mg/d. Topical metronidazole or sodium sulfacetamide has also been shown to be effective. The use of

low-potency, nonfluorinated topical glucocorticoids, particularly after cool soaks, is helpful in alleviating facial erythema.

NOTE-Fluorinated topical glucocorticoids should be avoided since chronic use of these preparations may actually elicit rosacea.

ACNE VULGARIS

The clinical hallmark of acne vulgaris is the comedone, which may be closed (whitehead) or open (blackhead). Closed comedones appear as 1- to 2-mm pebbly white papules, which are accentuated when the skin is stretched. They are the precursors of inflammatory lesions of acne vulgaris.

- Q.154 An 8-year-old boy from Bihar presents with a 6 months history of an illdefined, hypopigmented slightly atrophic macule on the face. The most likely diagnosis is:
- 1 Pityriasis alba.
- 2 Indeterminate leprosy.
- 3 Morphoca.
- 4 Calcium deficiency.

Answer is

- Pityriasis Alba can be differentiated by more common involvement of face and children .
- Indeterminate leprosy can be differentiated by absence of scaling, presence of anaesthesia (if present) and epidural atrophy and patient belonging to high leprosy prevalence state.
- Q.155 A 27-year old sexually active male develops a vesiculobullous lesion on the glans soon after taking tablet paracetamol for fever. The lesion healed with hyperpigmentation. The most likely diagnosis is:
- 1 Behcet's syndrome.
- 2 Herpes genitalis.
- 3 Fixed drug eruption.
- 4 Pemphigus vulgaris.

Answer is 3

Harrison's Internal Medicine 15th Ed/

FIXED DRUG REACTIONS

These reactions are characterized by one or more sharply demarcated, erythematous lesions in

which hyperpigmentation results after resolution of the acute inflammation; with rechallenge, the lesion recurs in the same (i.e., "fixed") location. Lesions often involve the lips, hands, legs, face, genitalia, and oral mucosa and cause burning. Most patients have multiple lesions. Patch

testing is useful to establish the etiology. Fixed drug eruptions have been associated with phenolphthalein, sulfonamides, tetracyclines, phenylbutazone, NSAIDs, and barbiturates. Although cross-sensitivity appears to occur between different tetracycline compounds, cross-sensitivity was not elicited when different sulfonamide compounds were administered to patients as part of provocation testing.

BEHCET'S SYNDROME -is a clinicopathologic entity characterized by recurrent episodes of oral and genital ulcers, iritis, and cutaneous lesions

Q.156 In a firearm injury, there is burning, blackening, toattooing around the wound, along with cherry red colour of the surrounding tissues and is cruciate in shape, the injury is:

- 1 Close shot entry.
- 2 Close contact exit.
- 3 Contact shot entry.
- 4 Distant shot entry.

Answer is 3

Parikh 1996 edi/p-280, Modi 22nd ed. /354, Reddy 2000ed /181, 83, 185

Contact wound make - cruciform entrance wound, may be larger than exist. Flame/burning/scorching are produced by- Revolvers/pistols when they are generally within range of about 2-3inch.

If a firearm is discharged very close or in actual contact, the subcutaneous tissue over an area of 20f 3 inches round the wound of entrance are lacerated and the surrounding skin is usually scorched and blackened by smoke and tattooed with unburnt grains of gun power or smokeless propellant powder.

Hence answer is contact shot entry (3).

Q.157 In methyl alcohol poisoning there is CNS depression, cardiac depression and optic nerve atrophy. These effects are produced due to:

- 1 Formaldehyde and formic acid
- 2 Acetaldehyde.
- 3 Pyridine.
- 4 Acetic acid.

Answer is 1

Modi 22nd ed/320 of Toxicology (Section II)

SYMPTOMS OF METHYL ALCOHOL POISONING

Dilated pupil, visual disturbances, photophobia, concentric deminution of visual fields for colour and form, followed by partial or total blindness due to retrobulbar neuritis resulting from a specific toxic effect of formaldehyde on retinal cells.

Hence answer is (1).

Q.158 In chronic arsenic poisoning the following samples can be sent for laboratory examination, except:

- 1 Nail clippings.
- 2 Hair samples.
- 3 Bone biopsy.
- 4 Blood sample.

Answer is 4

Modi toxicology Section II 22nd ed./126,129.Reddy 2000ed Toxicology

Deposition of arsenic in chronic arsenic poisoning –

- Greatest concentration found in hairs and nails where it is stored permanently.
- Its deposition in hairs begins in 15 days after administration.
- Arsenic also found in human tissues. In which the liver contain largest amount. Bones and teeth come next. The amount found in blood is negligible.
- In chronic poisoning arsenic is also found in brain, spinal cord. In fatal results, occurring from salvarsan poisoning, it is interesting to note that arsenic is not found in the brain or nervous tissue. Hence answer is blood (4).

Q.159 Which of the following statements is not correct regarding diatom?

- 1 Diatoms are aquatic unicellular plant.
- 2 Diatoms has an extracellular cost composed of magnesium.
- 3 Acid digestion technique is used to extract diatoms.
- 4 Presence of diatoms in the femoral bone marrow is an indication of antemortem inhalation of water.

Answer is 2

Modi 22nd edition Section I/289,290.Parikh 1996 ed/217-218

DIATOM TEST

- Finding of diatoms by microscopic examination of tissue like brain, liver or bone marrow from the femur or humerus after acid digestion is ihelpful in confirming death from drowning.
- Diatoms are tiny unicellular algae (aquatic plant).
- They may be fan shaped (Stellate), ribbon like and seen singly or in groups.
- They have hard siliceous (not magnesium), almost indestructible outer covering (frustules).
- A diatom shows chromatophobes before acid digestion.
- Acid digestion done with strong nitric oxide and heating it till a clear fluid is obtained.
- Since diatoms resist putrefaction, the diatom test is particularly valuable where decomposition is advanced.
- Diatom test is negative in dead bodies thrown in water and in dry drowning.

Answer is -(2).

Q.160 In India, magistrate inquest is done in the following cases except:

- 1 Exhumation cases.
- 2 Dowry deaths within 5 years of marriage.
- 3 Murder cases
- 4 Death of a person in police custody.

Answer is 3

Parikh 1996 ed./386, 10). Reddy 2000ed/5

- MAGISTRATE'S INQUEST -

- 1) Admission of a mentally ill person in a Psychiatric hospital or a Psychiatric nursing home under certain provision of the mental health act, 1987.
- 2) Death of a convict in jail.
- 3) Death of a person in police custody or during police interrogation or as a result of police firing.
- 4) Exhumation cases.

Dowry death under section 176 (1) (Cr PC) Provides inquest by executive magistrate and section

174 (3) (Cr PC) provides as follow: when

- 1) Case involves suicide by a woman within seven years of her marriage.
- 2) The case relates to the death of a woman within 7 years of her marriage in any circumstances raising a reasonable suspicion.
- 3) The cases relate to the death of a woman within 7 years of her marriage and any relative of the woman has made a request in this behalf, the police officer will forward the body for autopsy to the nearest M.O. Hence answer is (3).

Q.161 At autopsy, the cyanide poisoning case will sow the following features, except:

- 1 Characteristic bitter lemon smell.
- 2 Congested organs.
- 3 The skin may be pinkish or cherry red in color.
- 4 Erosion and hemorrhages in esophagus and stomach.

Answer is 1

Modi toxicology section II 22nd ed./470, 471, 473.Reddy 2000ed/530

HYDROCYANIC POISONING -

- It occurs in combination with leaves of cherry laurel, in bitter almonds, in the Kernels of common cherry, plum, apricot, peach and other stone fruits, the ordinary bamboo shoots, and in certain oil seeds.
- These plants contain crystalline glucoside, K/A amygdalin, which in the presence of water and natural enzyme emulsion hydrolysed in HCN + glucose and benzolhyde.
- First symptom is bitter almond odour of HCN (Not bitter lemon).
- KCN have strong alkaline effect and ihas a corrosive effect on mucous membrane.
- Post mortem staining of bright cherry red color due to cyanmethaemoglobin.
- Mucous membrane of stomach and duodenum is often red and congested.

Hence answer (1).

Q.162 The most reliable criteria in Gustafson's method of identification is:

- 1 Cementum apposition.
- 2 Transparency of root.
- 3 Attrition.
- 4 Root resorption.

Answer is 2

APURBA NANDY 1996 edition/P-63. Reddy 2000ed/58

ESTIMATION OF AGE FROM TEETH IN ELDERLY SUBJECTS:

- ®Done by Gustafson's formula (based on ageing and decaying changes in teeth).
- ® There are 6 criteria's

Attrition Secondary dentine Cementum apposition
Periodontosis Root resorption Transparency of root

- ® Only attrition and Periodontosis can be used in living subjects because for examination of other changes, teeth have to be extracted out of their sockets.
- ® Of all above the criteria, transparency of root done is the single most important one.
- ® Rating of cementum apposition is most difficult to assess.

Important question have been asked frequently about teeth

Years	Total No. Of teeth
2-5 yr	20
At 6 yr	21-24 due to eruption of first permanent molars
7-12 yr	Remains 24
12-14 yr	25-28 due to eruption of 2 nd permanent molars.
14-17 yr	Remains 28
17-25 yr	29-32 due to eruption of 3 rd permanent molars

Q.163 The minimum age at which an individual is responsible for his criminal act is:

17 years

2 12 years

3 16 years

4 21 years

Answer is 1

Parikh 1996 edi/47.Reddy 2000ed/60

• Under section 82 IPC, a child under the age of seven is incapable of committing an offence.

This is because that a child of that tender age cannot have a guilty mind or criminal intention with which the act is done.

- Under Section 83 IPC, a child > 7 yr and, < 12 yr in India is presumed to be capable of committing an offence if he has obtained sufficient maturity of understanding to judge the nature and consequences of his conduct on that occasion. The law presumes such maturity in a child of that age unless the contrary is proved by the defence.
- Under section 89 IPC A child < 12 yr cannot give valid consent to suffer any harm which can occur from an act done in good faith and for its benefits eg. consent for an operation.
- Under section 87 IPC? A person <18 yr cannot give valid consent, wheather express or implied, to suffer any harm which may result from an act not intended or not known to cause death or grievous hurt, eg. consent for a wrestling contest.

Answer is (1).

Q.164 The most reliable method of identification of an individual is:

1 Dactylography.

2 Scars.

3 Anthropometry.

4 Handwriting.

Answer is 1

Parikh 1996 ed./53.Reddy 2000ed/70

Dactylography depends on ridges and groves, over fingers and thumbs it makes absolute identification possible. Answer is (1).

Q.165 The most common pattern of fingerprint is:

1 Arch.

2 Loop.

3 Whorl.

4 Composite.

Answer is 2

Parikh 1996 ed/53.Reddy 2000ed/70

Loops 67%, Whorls - 25%, Arches - 6-7%, and Composites 1-2%

Answer is (2).

Q.166 A 30 years old male patient presents with complaints of weakness in right upper and both lower limbs for last 4 months. He developed digital infarcts involving 2nd and 3rd fingers on right side and 5th finger on left side. On examination, BP was 160/140 mm Hg, all peripheral pulses were palpable and there was asymmetrical neuropathy. Investigations showed a Hb-12 gm, TLC - 12000 Cu mm, Platelets 4,30,000, ESR - 49mm. Urine examination showed proteinuria and RBC - 10-15/hpf with no casts. Which of the following is the most likely diagnosis.

- 1 Polyarteritis nodosa.
- 2 Systemic lupus erythematosus.
- 3 Wegener's granulomatosis.
- 4 Mixed cryoglobulinemia.

Answer is 1 H15TH/1592,1966

Q.167 Which of the following infestation leads to malabsorption?

- 1 Giardia lamblia.
- 2 Ascaris lumbricoides.
- 3 Necater Americana.
- 4 Ancylostoma duodenale.

Answer is 1 H15TH/1678

Giardia remains a pathogen of the proximal small bowel and does not disseminate

hematogenously. Giardia infections are common in both developed and developing countries. Because cysts are, person-to-person transmission occurs where fecal hygiene is poor. Although trophozoites adhere to the epithelium, they do not cause invasive or locally destructive alterations. The lactose intolerance and significant malabsorption that develop in a minority of infected adults and children. In a few cases usually in chronically infected, symptomatic patients the histopathologic findings (including flattened villi) and the clinical manifestations resemble those of tropical sprue and gluten-sensitive enteropathy. Disease manifestations of Giardiasis range from asymptomatic carriage to fulminant diarrhea and malabsorption. However, disease can be severe, resulting in malabsorption, weight loss, growth retardation, dehydration, and (in rare cases) death

PEARL POINTS

Giardiasis can be life threatening in patients with HYPOGAMMAGLOBULINEMIA Metronidazole is DOC

Q.168 All of the following can cause osteoporosis, except.

- 1 Hyperparathyroidism.
- 2 Steroid use.
- 3 Fluorosis.
- 4 Thyrotoxicosis.

Answer is 3 H15TH/2229

Hyperparathyroidism leads to increased bone resorption so leading to the osteoporosis.

Glucocorticoids are a common cause of medication-induced osteoporosis

Excessive thyroid hormone can accelerate bone remodeling and result in bone loss and leads to osteoporosis.

Fluorosis leads to increased bone density so how it can lead to the osteoporosis.

Q.169 Serum angiotensin converting enzyme may be raised in all of following, except:

- 1 Sarcoidosis.
- 2 Silicosis.
- 3 Berylliosis
- 4 Bronchogenic carcinoma.

Answer is 4

Oxford Medicine 3rd Ed vol. - 2, Pg -2832

Consistently elevated serum ACE (angiotensin converting enzyme) levels are appreciably higher found in

Pulmonary condition	Non pulmonary condition
Sarcoidosis	Alcoholic liver disease
Gaucher's	Hyperthyroidism
Silicosis	Diabetes mellitus
Berylliosis	
Atypical mycobacterium infection	

⁻Serial serum ACE measurements can be helpful in monitoring disease activity as its correlate with chest radiograph and clinical condition.

Q.170 Hypercalcemia associated with malignancy is most often mediated by:

- 1 Parathyroid hormone (PTH)
- 2 Parathyroid hormone related protein (PTHrP).
- 3 Interleukin 6 (IL-6)
- 4 Calcitonin.

Answer is 2 H15TH/646

Parathormone-related protein (PTHrP) produced by tumors has a central role as a mediator of hypercalcemia in cancer. PTHrP acts via the PTH hormone receptors on osteoblasts and renal tubular cells to stimulate bone resorption and renal calcium conservation.

Elevated plasma PTHrP levels are also found in most hypercalcemic patients with bone metastases. Transforming growth factors, cytokines (interleukin 1 and 6), and other unknown factors could play

a contributory role.

In lymphoma, a vitamin D-related product of the tumor may also increase calcium absorption in the gut.

Q.171 All of the following are the causes of relative Polycythemia except:

- 1 Dehydration.
- 2 Dengue hemorrhagic fever.
- 3 Gaisbock syndrome.
- 4 High altitude.

Answer is 4 H15T

H15TH/353

Polycythemia can be of three types

1 Spurious (related to a decrease in plasma	Gaisbock's syndrome
volume)	Dehydration leads to decreased plasma volume
	Dengue- increased vascular permeability to
	Water leads to decreased plasma volume
2 Primary,	Polycythemia Vera
3 Secondary ®(Associated with increases	Lung disease
in EPO levels. physiologically adapted	High altitude
response to tissue hypoxia	CO poisoning
	High-affinity hemoglobinopathy

A rare familial form of Polycythemia is associated with normal EPO levels but mutations producing hyper responsive EPO receptors.

Q.172 All of the following may cause ST segment elevation on EKG, except:

- 1 Early repolarization variant.
- 2 Constrictive pericarditis.
- 3 Ventricular aneurysm.
- 4 Prinzmetal's angina.

Answer is 2

H15TH/1268,1367

Reversible transmural ischemia, for example, due to coronary vasospasm (Prinzmetal's variant angina), may cause transient ST-segment elevations without development of Q wavesST-segment elevations that persist for several weeks or more after a Q-wave infarct usually correlate with a severe underlying wall motion disorder (akinetic or dyskinetic zone), although not necessarily but can be due to a frank ventricular aneurysm Ventricular aneurysm leads to persistent elevation of the ST segment after MI.

ST-segment elevations simulating ischemia may occur with acute pericarditis or myocarditis, or as a normal variant ("early repolarization" pattern)

Q.173 5'-Nucleotidase activity is increased in;

- 1 Bone diseases.
- 2 Prostate cancer.
- 3 Chronic renal failure.
- 4 Cholestatic disorders.

Answer is 4 H15TH/1713

Alkaline phosphatase	More specific	Located in or near the bile canalicular membrane of
		hepatocytes
5-nucleotidase	More specific	Same as Alkaline phosphatase
Gamma glutamyl transpeptidase	Less specific	Located in the endoplasmic reticulum and in bile duct
(GGT		epithelial cells

Enzymes raised in Cholestasis® three enzymes

Due to more diffuse localization in the liver, GGT elevation in serum is less specific for Cholestasis than are elevations of alkaline phosphatase or 5-nucleotidase. Very high level of GGT is specially seen in relation with alcoholic liver disease.

Q.174 Normal CSF glucose level in a normoglycemic adult is:

1 20-40 mg/dl

2 40-70 mg/dl

3 70-90 mg/dl

4 90-110 mg/dl

Answer is 2

H15TH/APPENDIX TABLE A-3

Q.175 Bart's hydrops fetalis is lethal because:

- 1 Hb Bart's cannot bind oxygen.
- 2 The excess ?-globin form insoluble precipitates.
- 3 Hb Bart's cannot release oxygen to fetal tissues.
- 4 Microcytic red cells become trapped in the placenta.

Answer is 3 H15TH/672

The homozygous state for the ?-thalassemia-1 (hydrops fetalis) causes total absence of

?-globin synthesis. No physiologically useful hemoglobin is produced beyond the embryonic stage.

Excess ?-globin forms tetramers called Hb Bart's (?4), which has an extraordinarily high oxygen affinity. It delivers almost no O2 to fetal tissues, causing tissue asphyxia, edema (hydrops fetalis), congestive heart failure, and death in utero.

Q.176 Cluster headache is characterized by all, except:

- 1 Affects predominantly females.
- 2 Unilateral headache.
- 3 Onset typically in 20-50 years of life.
- 4 Associated with conjunctival congestion.

Answer is 21 H15TH/78

CLUSTER HEADACHE RAEDER'S SYNDROME, HISTAMINE CEPHALALGIA, AND SPHENOPALATINE NEURALGIA

0. Episodic type is most common and is characterized by one to three short-lived attacks of periorbital pain per day over a 4- to 8-week period, followed by a pain-free interval that averages 1 year.

- 0.Men are affected seven to eight times more often than women;
- 0. Hereditary factors are usually absent.
- 0. Although the onset is generally between ages 20 and 50, it may occur as early as the first decade of life.

Clinical Features

®Periorbital pain begins without warning
®Excruciating in intensity and is deep
®Reaches a crescendo within 5 min
®Nonfluctuating, and explosive
®Strictly unilateral and usually affects the same side
in subsequent months
® Attacks last from 30 min to 2 h
®Homolateral lacrimation
®Reddening of the eye
®Nasal stuffiness
®Lid ptosis, and
® Nausea.

PEARL POINTS

- ®The cluster syndrome is thus clinically, genetically, and therapeutically different from migraine.
- ®Alcohol provokes attacks in about 70% of patients but ceases to be provocative when the bout remits; this onoff vulnerability to alcohol is pathognomonic of cluster headache.
- ®Only rarely do foods or emotional factors precipitate pain, in contrast to migraine.
- ®Propranolol and amitriptyline are largely ineffective. Lithium is beneficial for cluster headache and ineffective in migraine.

TREATMENT

- ®The most satisfactory treatment is the administration of drugs to prevent cluster attacks until the bout is over.
- ® Effective prophylactic drugs are

prednisone, lithium, methysergide, ergotamine, sodium valproate, and verapamil.

- ®Lithium (600 to 900 mg daily) appears to be particularly useful for the chronic form of the disorder.
- ®ergotamine is most effective when given 1 to 2 h before an expected attack
- ®For the attacks themselves, oxygen inhalation (9 L/min via a loose mask) is the most effective modality.

Q.177 The most sensitive test for the diagnosis of myasthenia gravis is:

- 1 Elevated serum Ach-receptor binding antibodies.
- 2 Repetitive nerve stimulation test.
- 3 Positive edrophonium test.
- 4 Measurement of jitter by single fibre electromyography.

Oxford textbook of medicine /disorder of neuromuscular juncton/pg1169

For practical purposes, the presence of anti-AchR antibodies is confirmatory and no further diagnostic investigations are required. It is the most specific test for M.G. but it is not the most sensitive test. In seronegative patients, electromyography and the intravenous edrophonium (Tensilon) test are helpful edrophonium test. The test is therefore likely to be of most use in patients with purely ocular symptoms and signs. False-negative and false-positive results are not uncommon.

The conventional electromyographic measure for diagnosing myasthenia gravis is the demonstration of a decremental response of the compound muscle action potential in response to repetitive nerve stimulation at 3

Hz. More sensitive, but not specific and only available in specialist centres, is the presence of increased jitter and blocking, as assessed by single-fibre electromyography.

Table 1 Ion channels responsible for the different clinical disorders

Ion channel Clinical disorder
Acetylcholine receptor Myasthenia gravis

Voltage-gated calcium channel Lambert-Eaton myasthenic syndrome

Voltage-gated potassium channel Acquired neuromyotonia

Q.178 Vitamin B12 deficiency can give rise to all of ithe following, except:

- 1 Myelopathy.
- 2 Optic atrophy.
- 3 Peripheral neuropathy.
- 4 Myopathy.

Answer is 4 H15TH/2432

SUBACUTE COMBINED DEGENERATION (VITAMIN B12 DEFICIENCY)

Site of involvement	Symptoms
Myelopathy (involvement of the posterior and	-Parasthesias in the hands and feet
lateral tracts)	-Early loss of vibration and position sensation-
	Progressive ataxic weakness
Peripheral neuropathy	-Loss of deep tendon reflexes
Optic atrophy	-Loss of vision

- ®Optic atrophy and irritability and other mental changes may be prominent in advanced cases and on occasion are the presenting symptoms (megaloblastic adness).
- ® The diagnosis is confirmed by the finding of a low serum B12 concentration, elevated levels of homocysteine (homocysteinemia), methylmalonyluria, and a positive Schilling test

Q.179 EEG is usually abnormal in all of the following, except.

- 1 Sub acute sclerosing panencephalitis.
- 2 Locked-in state.
- 3 Creutzfoldt Jackob disease
- 4 Hepatic encephalopathy.

Answer is 2 H15TH/2491,1765,2333

SSPE is a rare chronic progressive demyelinating disease of the CNS associated with measles virus. Most patients give a history of primary measles infection at an early age (2 years), with a latent interval of 6 to 8 years by the development of a progressive neurologic disorder.

Creutzfeldt-Jakob disease (CJD) is a degenerative disease of the central nervous system (CNS) that is caused prions. CJD typically presents with dementia and myoclonus, and is relentlessly progressive, usually results in death within a year of onset

SSPE	Characteristic periodic pattern with bursts every 3 to 8 s of high-voltage,	
	sharp slow waves, followed by periods of attenuated ("flat") background	
CJD	® Advanced cases shows repetitive, high voltage, triphasic, and polyphasic	
	sharp discharges	
	© \$4	
	®Stereotyped periodic bursts of <200 ms duration, occurring every 1 to 2	
	s, makes the diagnosis of CJD very likely	
Hepatic enceph.	Grade I TO III shows triphasic waves while grade IV shows delta activity.	

PEARL POINTS

EEG changes are produced by abnormality of cerebral cortex. Locked-in state is a pontine lesion (lies deep in posterior cranial fossa), so how it can produce the EEG changes.

Q.180 All of the following are neurologic channelopathies except:

- 1 Hypokalemic periodic paralysis.
- 2 Episodic ataxia type 1.
- 3 Familial hemiplegic migraine.
- 4 Spinocerebellar ataxia I.

Answer is 4 H15TH/74,2345,2409

Нуро К.Р.Р.	Voltage-sensitive, skeletal muscular calcium channel,	
FHM	P/Q type calcium channel subunit expressed only in the central	
	nervous system	
Episodic Ataxia Types 1	Potassium channel	
Type 2	a _{1A} voltage-dependent calcium channel subunit	

The SCA1 gene product, called ataxin-1, is a novel protein of unknown function

Q.181 According to the Glasgow Coma Scale (GCS), a verbal score of 1 indicates:

- 1 No response.
- 2 Inappropriate words.
- 3 Incomprehensible sounds.
- 4 Disoriented response.

Answer is 1 H15TH/2440

Glasgow coma scale

Glasgow Collia scale	
Clinical observation	Score
Eye opening	
Spontaneous	4
To verbal command	3
To pain	2
None	1
Motor response	
Obeys commands	6
Localises pain	5
Flexion withdrawal to pain	4
Abnormal flexion (decorticate)	3 2
Extension to pain (decerebrate)	2
None	1
Verbal response	
Orientated	5
Confused conversation	4
Inappropriate words	3
Incomprehensible words	2
None	1

Q.182 Which of the following is not a neuroparasite?

- 1 Taenia solium.
- 2 Acanthamoeba.
- 3 Naegleria.
- 4 Trichinella spiralis.

Answer is 4 H15TH/1231,1202,1249

Cysticercoids can be found anywhere in the body, most commonly in the brain and the skeletal muscle. It is caused by Taenia solium.

Acanthamoeba species causes Granulomatous Amebic Encephalitis

Primary amebic meningoencephalitis caused by Naegleria fowleri follows the aspiration of water contaminated with trophozoites

Trichinellosis develops after the ingestion of meat containing cysts of Trichinella. While most infections are mild and asymptomatic, heavy infections can cause severe enteritis, periorbital edema, myositis, and (infrequently) death. But CNS involvement is not seen.

Q.183 A 50 year old man, an alcoholic and a smoker presents with a 3 hour history of severe retrosternal chest pain and increasing shortness of breath. He started having this pain while eating, which was constant and radiated to the back and interscapular region. He was a known hypertensive. On examination, he was cold and clammy with a heart rate of 130/min. and a BP of 80/40 mmHg. JVP was normal. All peripheral pulses were present and equal. Breath sounds were decreased at the left lung base and chest X-ray showed left pleural effusion.

Which one of the following is the most likely diagnosis?

- 1 Acute aortic dissection.
- 2 Acute myocardial infarction.
- 3 Rupture of the esophagus.
- 4 Acute pulmonary embolism.

Answer is 4 H 15TH/1432

The factors that predispose to aortic dissection include

systemic hypertension, a coexisting condition in 70% of patients,

peak incidence is in the sixth and seventh decades.

Men are more affected than women by a ratio of 2:1.

The pain may be localized to the front (retrosternal) or back of the chest, often the

interscapular region, and typically migrates with propagation of the dissection to the back. Other symptoms include syncope, dyspnea, and weakness.

Physical findings may include hypertension or hypotension, loss of pulses, or feeble pulses.

chest x-ray often reveals a widened superior mediastinum. A pleural effusion (usually

left-sided) also may be present. This effusion is typically serosanguinous and not indicative of rupture unless accompanied by hypotension and falling hematocrit.

Q.184 Which of the following is a cause of reversible dementia?

- 1 Subacute combined degeneration.
- 2 Picks disease.
- 3 Creutzfeldt Jakob disease.
- 4 Alzheimer's disease.

Answer is 1 H 15TH/

Q.185 Which one of the following drugs is 'Topoisomerase 1 inhibitor'?.

- 1 Doxorubicin.
- 2 Irinotecan.
- 3 Etoposide.
- 4 Vincristine.

Answer is 2 H 15TH/536

Q.186 Study the following carefully:

Read the pedigree. Inheritance pattern of the disease in the family is:

- 1 Autosomal recessive type.
- 2 Autosomal dominant type.
- 3 X Linked dominant type.
- 4 X linked recessive type.
- Q.187 Palpable purpura could occur in the following conditions, except:
- 1 Thrombocytopenia.
- 2 Small-vessel vasculitis.
- 3 Disseminated gonococcal infection.
- 4 Acute meningococcemia.
- Q.188 A 59 year old man with severe myxomatous mitral regurgitation is asymptomatic, with a left ventricular ejection fraction of 45% and an end-systolic diameter index of 2.9 cm/m2. The most appropriate treatment is:
- 1 Mitral valve repair of replacement.
- 2 No treatment.
- 3 ACE inhibitor therapy.
- 4 Digoxin and diuretic therapy.
- Q.189 The gold standard for the diagnosis of osteoporosis is:
- 1 Dual energy X-ray absorptiometry.
- 2 Single energy X-ray absorptiometry.
- 3 Ultrasound.
- 4 Quantitative computed tomography.
- Q.190 Nevirapine is a:
- 1 Protease inhibitor.
- 2 Nucleoside reverse transcriptase inhibitor.
- 3 Non-nucleoside reverse transcriptase inhibitor.
- 4 Fusion inhibitor.
- Q.191 With reference to infections with Escherichia coli the following are true except:
- 1 Enteroaggregative E.coli is associated with Persistent diarrhoea.
- 2 Enterohemorrhagic E.coli can cause haemolytic uraemic syndrome.
- 3 Enteroinvasive E.coli produces a disease similar to salmonellosis.
- 4 Enterotoxigenic E.coli is a common cause of travelers' diarrhoea.
- Q.192 The following statements are true regarding melioidosis except:
- 1 It is caused by Burkholderia mallei.
- 2 The agent is a gram negative aerobic bacteria.
- 3 Bipolar staining of the aetiological agent is seen with methylene blue stain.
- 4 The most common form of melioidosis is pulmonary infection.
- Q.193 The following bacteria are most often associated with acute neonatal meningitis except:
- 1 Escherichia coli.
- 2 Streptococcus agalactiae.
- 3 Neisseria meningitides.
- 4 Listeria monocytogenes.

Q.194 All of the following Vibrio sp. are halophilic, except:

- 1 V. cholerae.
- 2 V. parahaemolyticus.
- 3 V.alginolyticus.
- 4 V.fluvialis.

All members of the genus are highly motile, facultatively anaerobic, curved gram-negative rods with one or more polar flagella. Except for V. cholerae and V. mimicus, all require salt for growth ("halophilic vibrios").

Q.195 All of the following organisms are known to survive intracellularly except:

- 1 Neisseria meningitides.
- 2 Salmonella typhi.
- 3 Streptococcus pyogenes.
- 4 Legionella pneumophila.

Q.196 The capsule of Cryptococcus neoformans in a CSF sample is best seen by

- 1 Grams stain.
- 2 India ink preparation.
- 3 Giemsa stain.
- 4 Methanamine Silver stain.

Q.197 In Von Hippel-Lindau Syndrome, the retinal vascular tumours are often associated with intracranial hemangioblastoma. Which one of the following regions is associated with such vascular abnormalities in this syndrome?

- 1 Optic radiation.
- 2 Optic tract.
- 3 Cerebellum.
- 4 Pulvinar.

Q.198 Viruses can be isolated from clinical samples by cultivation in the following except:

- 1 Tissue culture.
- 2 Embryonated eggs.
- 3 Animals.
- 4 Chemically defined media.

Ananthnarayan,s Textbook of microbiology,

Q.199 It is true regarding the normal microbial flora present on the skin and mucous membranes that:

- 1 It cannot be eradicated by antimicrobial agents
- 2 It is absent in the stomach due to the acidic pH.
- 3 It establishes in the body only after the neonatal period.
- 4 The flora in the small bronchi is similar to that of the trachea.

Q.200 An army jawan posted in a remote forest area had fever and headache. His fever was 104 F and pulse was 70 per min. He had an erythematous lesion of about 1 cm on the leg surrounded by small vesicles, along with generalized lymphadenopathy at the time of presentation to the referral hospital. His blood sample was collected to perform serology for the diagnosis of Rickettsial disease. Which one of the following results in Weil-felix reaction will be diagnostic in this clinical setting:

- 1 High OX-2
- 2 High OX-19.
- 3 High OX-K.
- 4 High OX-19 and OX-2.

Answer is 3 PANICKAR 6TH/

This is a case of scrub typhus with classical clinical presentaqtion. The classic case description includes an eschar at the site of chigger feeding, regional lymphadenopathy, and a maculopapular rash. After an incubation period of 6 to 21 days (usually 8 to 10 days), the onset of disease is characterized by fever, headache, myalgia, cough, and gastrointestinal symptoms. Severe cases typically include prominent encephalitis and interstitial pneumonia as key features of vascular injury. Scrub typhus is found in environments that harbor the infected chiggers, particularly areas of heavy scrub vegetation where the forest is regrowing after being cleared and along riverbanks.

On Weil-felix reaction scrub typhus shows

OX-K	OX-2	OX-19
+++	-	-

Q.201 Adenosine deaminase (enzyme) deficiency is associated with:

- 1 Severe combined immunodeficiency (SCID).
- 2 X-linked agammaglobulinemia.
- 3 Transient hypogammaglobulinemia of infance.

4 Chronic granulomatous disease.

Answer is 1

R7th /201

Severe combined immunodeficiency (SCID) is inherited as both autosomal recessive and X-linked recessive form. Autosomal recessive form of SCID characterized by severe lymphopenia, the failure in T and B cell development. It is due to mutations in the RAG-1 or RAG-2 genes. About half of patients with autosomal recessive SCID are deficient in an enzyme involved in purine metabolism, adenosine deaminase (ADA), due to mutations in the ADA gene.

Q.202 Which of the following viral infections is transmitted by tick.

- 1 Japanese encephalitis.
- 2 Dengue fever.
- 3 Kyasanur forest disease (KFD).
- 4 Yellow fever.

Answer is 3 K Park P.S.M. 17th ed/543.

Hard tick	Soft tick
Tick typhus	Q fever
Viral encephalitis	Relapsing fever
Viral fevers (KFD)	
Tularemia	
Tick aralysis	
Human babesiosis	

Q.203 Atypical pneumonia can be caused by the following microbial agents except?

- 1 Mycoplasma pneumoniae.
- 2 Legionella pemmophila.
- 3 Human Corona virus.
- 4 Klebsiella pneumoniae.

Answer is 4

Robbins Pathology 7 ed/747

Common Causes of Community acquired atypical pneumonia are.

1)	Mycoplasma pneumoniae	4) Viruses (RSV, Parainfluenza, influenza A & B,
2)	Chlamydia spp (Pneumoniae, Psittaci, trachomatis)	adenovirus, SARS). SARS is cause by human corona virus.
3)	Coxiella burnetti (Q fever)	
4) L	egionella pemmophila	

Q.204 The serum concentration of which of the following human Ig G subclass is maximum?

- 1 IgG1.
- 2 IgG2.
- 3 IgG3.
- 4 IgG4.

Answer is 4 H16TH ED /1922.AN6TH ED/81

Ig G comprises approximately 75 to 85% of total serum immunoglobulin. The four Ig G subclasses are numbered in order of their level in serum, IgG1 being found in greatest amounts and IgG4 the least.

IgG1®65%	IgG3®8%
IgG2®23%	IgG4®4%

Q.205 Chlamydia trachomatis is associated with the following except:

- 1 Endemic trachoma.
- 2 Inclusion conjunctivitis.
- 3 Lymphogranuloma venereum.
- 4 Community acquired pneumonia.

Answer is 4 H16TH ED /1531

Disease caused by Chlamydia trachomatis

ν	Disease caused by Chiamydia trachomaus			
	®Pneumonia, primarily in children and young	®Recurrent respiratory infections in older adults		
	adults,			
		® Asthma and Sarcoidosis		
	® Atherosclerotic cardiovascular disease			
		®Sexually transmitted and perinatally acquired		
	®Trachoma® A, B, Ba, and C serovars	infections.® D through K		
	®Lymphogranuloma venereum (LGV) and	® Inclusion conjunctivitis in young adult and		
	hemorrhagic proctocolitis. ® L ₁ , L ₂ , and L ₃	children		

Q.206 The following statements are true regarding Clostridium perfringens except:

- 1 It is the commonest cause of gas gangrene.
- 2 It is normally present in human faeces.
- 3 The principal toxin of C.perfringens is the alpha toxin.
- 4 Gas gangrene producing strains of C. perfringens produce heat resistant spores.

Answer is 4 PANICKAR 6TH/230

Clostridia are present in the normal colonic flora at concentrations of 109 to 1010 per gram. C. ramosum is the most common and is followed in frequency by C. perfringens in colonizing clostridium. While most common colonizing organisms in colon are bacteriods.

C. perfringens is the most common of the clostridial species isolated from tissue infections (gasgangrene) and bacteremias.

C. perfringens is associated with food poisoning (type A) and enteritis necroticans (type C).

C. perfringens possesses at least 17 possible virulence factors. This species has been divided into five types (A through E) on the basis of four major lethal toxins: ?, ?, ?, and ?. The ? toxin is a phospholipase C (lecithinase) that splits lecithin into phosphorylcholine and diglyceride. This is a major toxin and associated with gas gangrene. Gas gangrene producing strains of C. perfringens produce heat labile spores and get destroyed with boiling

207 The most common organism amongst the following that causes acute meningitis in an AIDS patients is:

- 1 Streptococcus pneumoniae.
- 2 Streptococcus agalactiae.
- 3 Cryptococcus neoformans.
- 4 Listeria monocytogenes..

Answer is 3 Harrison 16th /1116

The AIDS dementia complex, or HIV encephalopathy, is considered an AIDS-defining illness. AIDS dementia complex is commonest CNS disorder in AIDS patient.

Among the more frequent opportunistic diseases that involve the CNS are toxoplasmosis, cryptococcosis, progressive multifocal leukoencephalopathy, and primary CNS lymphoma. Toxoplasmosis is the most common opportunistic infection of CNS in AIDS patients. It is the most common cause of chrioretinitis in these patient, while CMV is the most common cause of retinitis in AIDS.

C. neoformans is the leading infectious cause of meningitis in patients with AIDS. It is the initial AIDS-defining illness in approximately 2% of patients and generally occurs in patients with CD4+ T cell counts <100/uL. Cryptococcal meningitis is particularly common in patients with AIDS in Africa.

0.208 A bacterial disease that has been associated with the 3 "Rs" i.e., rats, ricefields, and rainfall is:

- 1 Leptospirosis.
- 2 Plague.
- 3 Melioidosis.
- 4 Rodent-bite fever.

Answer is 1 K Park P.S.M. 17th P (222)

- Leptospirosis is a zoonosis with a worldwide distribution. Water is an important vehicle in their transmission. Epidemics of leptospirosis may result from exposure to flood waters contaminated by urine from infected animals
- Leptrospira are excreted in urine of infected animals for a long time. Rats, mice and voles particularly R. novergicus and Mus musculus are Reservoirs.
- Human infection is usually caused by occupational exposure to the urine of infected animals, eg agricultural and live stock farmers, worker in rice fields.
- Leisure time activities such as swimming and fishing also carry risks.
- Leptospira shed in urine and can survive for weeks in soil and water heavy rainfall can leads to high level of contamination of soil of that area. Potential contamination of water occurs.

Q.209 A child was diagnosed to be suffering from diarrhoea due to Compylobacter jejuni. Which of the following will be the correct environmental conditions of incubation of the culture plates of the stool sample:

- 1 Temperature of 42oC and micro-aerophilic.
- 2 Temperature of 42oC and 10% carbon dioxide.
- 3 Temperature of 37oC and micro-aerophilic.
- 4 Temperature of 37oC and 10% carbon dioxide.

Answer is 1 David Greenwood, Medical, Microbiology 16th edition/288

Campylobacter are Small spiral Gram negative with single flagellum at one or both pole. They are usually sensitive to O2 and super oxide, yet O2 is essential for growth, so micro-aerophilic condition must be provided for their cultivation. Compylobacter jejuni grow best at 42-43oC. Note, other campylobactor like enteritis grows best at 37oC temp.

Q.210 Which one of the following statements is true regarding Chlamydia pneumoniae:

- 1 Fifteen serovars have been identified as human pathogens.
- 2 Mode of transmission is by the airborne bird excreta.
- 3 The cytoplasmic inclusions present in the sputum specimen are rich in glycogen.
- 4 The group specific antigen is responsible for ithe production of complement fixing antibodies.

Answer is 4 Brooks medical microbiology ,23ed/chapter 28.

Chlamydia pneumoniae prduces the glycogen negetive inclusion bodies that are much like of Chlamydia psittaci and are sulfonamide-resistant. Only one serovrar has discovered. Serology using the Microimmunofluroscent test is the bmost sensitve method for the detection of Chlamydia pneumoniae infection. This test is the species specific not the complement fixing antibody detection by complement fixation test. Because the complement fixing antibodies are against the group specific antigen so detection of these antibodies are not species specific.

Mode of transmission is by the airborne bird excreta is seen in Ch. Psittaci.

Q.211 Which of the following ultrasound marker is associated with greatest increased risk for Trisomy 21 in fetus:

- 1 Echogenic foci in heart.
- 2 Hyperechogenic bowel.
- 3 Choroid plexus cysts.
- 4 Nuchal edema.

Answer is Williams /p 988

Risk associated with Down syndrome.

- 1) Nuchal fold ? 6 mm 38%
- 2) Femur length 34%
- 3) BPD/FL 22%
- 4) Hyperechogenic bowel 11%
- 5) Choroid plexus cyst 0%

Q.212 The highest incidence of Gestational Trophoblastic Disease is in:

- 1 Australia.
- 2 Asia.
- 3 North America.
- 4 Western Europe.

Answer is 2 H 16th /588, Dutta 5TH /206

Gestational choriocarcinoma accounts for <1% of female gynecologic malignancies. In the United States, the incidence is about 1 per 1000 pregnancies; in Asia, 2 per 1000 pregnancies. The spectrum of disease ranges from benign hydatidiform mole to trophoblastic malignancy

(placental-site trophoblastic tumor and choriocarcinoma).

A prior history of molar pregnancy is also a risk factor. Prior history of hydatidiform mole is a risk factor for choriocarcinoma.

Q.213 The smallest diameter of the true pelvis is:

- 1 Interspinous diameter.
- 2 Diagonal conjugate.
- 3 True conjugate.
- 4 Intertuberous diameter.

Answer is 2 Dutta 5TH / p 90

Inter spinous diameter is the smallest diameter of the true pelvis. It is approximately

Q.214 The most common pure germ cell tumor of the ovary is:

- 1 Choriocarcinoma.
- 2 Dysgerminoma.
- 3 Embryonal cell tumor.
- 4 Malignant Teratoma.

Answer is 2 Dahnert Radiological review manual 5th edi/1046.

COGDT 9TH /chapter 49

Malignant germ cell tumor of ovary comprises 7% of tumor.

- (a) Mature teratomy (10%) = the only benign variety and it is mixed tumor
- (b) dysgerminoma (1.9%)
- (c) immature Teratoma (Malignant Teratoma) (1.3%)
- (d) Endodermal sinus tumor (1%)
- (e) Malignant mixed germ cell tumor (.7%)
- (f) Choriocarcinoma (.1%)
- (g) Embryonal carcinoma (.1%)

Q.215 Infants of diabetic mother are likely to have the following cardiac anomaly:

- 1 Coarctation of aorta.
- 2 Fallot's tetrology
- 3 Ebstein's anomaly.
- 4 Transposition of great arteries.

Answer is 2 Famarof & Martin 's Neonatal-

Perinatal Medicine 7th Ed vol -1,Pg-282.

The congenital anomaly most specific for pregnant woman with DM is caudal dysplasia (sacral agenesis), which occurs 200-400 times more often in diabetic women.) This lesion (sacral agenesis) is most specific but not more common than Neural tube defect and Congenital heart defects.

Malformations of CNS that are more common in decreasing frequency are

- Neural tube defect (open myelomeningocoele)
- Anencephaly
- Holoprocencephaly

Risk of Cardiac malformation such as TGA and VSD are increased 5 fold. TGA is the most common congenital cardiac anomaly in diabetic infants.

Q.216 Which one of the following is the ideal contraceptive for a patient with heart disease?

- 1 IUCD.
- 2 Depoprovera.
- 3 Diaphragm.
- 4 Oral contraceptive pills.

Answer is 2 Dutta /p 296

Barrier method of contraceptive (condom) is the ideal contraceptive - only barrier method given in choice is diaphragm.

Q.217 The karyotype of a patient with Androgen Insensitivity Syndrome is:

- 1 46xx.
- 2 46xy.
- 3 47xxy.
- 4 45x0.

Answer is 2 Robbins 7th/181, SHAWS 13TH /105

HARRISON 15th/chapter-338

Complete testicular feminization (also called complete androgen insensitivity) is a common form of male pseudohermaphroditism; It is the third most common cause of primary amenorrhea after gonadal dysgenesis(Turner syndrome) and congenital absence of the vagina (Mayer-Rokitansky-Kuster-Hauser syndrome). The karyotype is 46,XY, and the mutation is X-linked. Reifenstein syndrome (also called partial androgen insensitivity) is the term applied to forms of incomplete male pseudohermaphroditism

Q.218 The following drug is not helpful in the treatment of ectopic pregnancy:

- 1 Methotrexate.
- 2 Misoprostol.
- 3 Actinomycin-D.
- 4 RU 486.

Answer is 2 Williams' 21st/898

Novak's Gynecology 13th ed/530

Methotrexate is a antineoplastic drug that acts as afolic acid antagonist and highly effective against rapidly proliferating trophoblast.single dose treatment is easier to administer and monitor than variable dose methotrexate therapy, but it i8s associated with high failure rate. A ai p p g .c o m paperIn case of failure second dose of methotrexate is given.

A five-day course of intravenous actinomycin results in coplete resolution of an ectopic pregnancy even in case of methotrexate failure.

RU 486(Mifepristone) combined with methotrexate is safe and effective treatment without obvious side

effects.Drugs used direct injections are

Methotrexate	Prostagladins F _{2a} E ₂
Hyperosmolar glucose	KCL

Misoprostol is Prostagladins E1 analouge. It is not used in ectopic pregnancy.

219 The best period of gestation to carry out chorion villous biopsy for prenatal diagnosis is?

18-10 weeks

2 10-12 weeks

3 12-14 weeks

4 14-16 weeks

Answer is 2 Dutta 5th /p 113

Williams 21st/ch.37

Chorionic villus sampling is the second most common procedure for genetic prenatal diagnosis. It is routinely performed at about 10 to 12 weeks of gestation, it allows for an earlier detection of abnormalities and a safer pregnancy termination, because there is an increased association of limb defects (Oromandibulo digital dysplasia) when the procedure is performed before the 9th week. So it is not done before the 9th week.

Q.220 Which one of the following biochemical parameters is the most sensitive to detect open spina bifida?

- 1 Maternal serum alpha fetoprotein.
- 2 Amniotic fluid alpha fetoprotein.
- 3 Amniotic fluid acetyl cholinesterase.
- 4 Amniotic fluid glucohexaminase.

Answer is 3 Rodecks& Whittle"s Fetal Medicine,.Pg-377

When amniotic fluid acetyl cholinesterase (AchE) measurement is available for diagnostic purposes, nearly all of the false positive amniotic fluid AFP measurements could be identified. So it is the most sensitive test for detection of open spina bifida. Elevation of Amniotic fluid

alpha fetoprotein level without increased acetyl cholinesterase can be due to other etiology or from blood contamination.

Q.221. Risk of preterm delivery is increased if cervical length is:

1. 2.5 cm.

2. 3.0 cm.

3. 3.5 cm.

4. 4.0 cm.

Answer is 1 Williams 21st/701

Preterm birth, FUCHS 2nd edition/30-31

Mean cervical length at 24 weeks was 35 mm, and those women with progressively shorter cervices experienced increased rates of preterm birth.

When the cervical length measured by vaginal ultrasound was less than 50th percentile (< 37 mm), risk of preterm delivery was increased 3.7 fold.

If manual measured cervix was shorter than the 50th percentile (18 mm), premature birth was increased 2.9 fold.

Q.222. Diagnosis of beta Thalassemia is established by:

- 1. NESTROFT Test.
- 2. Hb A1C estimation.
- 3. Hb electrophoresis.
- 4. Target cells in peripheral smear.

Q.223. All are the risk factors associated with macrosomia except:

- 1. Maternal obesity.
- 2. Prolonged Pregnancy.
- 3. Previous large infant.
- 4. Short Stature.

Answer is 4 Williams 21st/ 759

Factors that favor the likelihood of large fetus

- 1) Obesity 5) Male fetus
- 2) Multiparity 6) Previous infant > 4 kg
- 3) Prolonged gestation 7) Race and ethnicity
- 4) Maternal age.

Q.224. Which of the following statements is incorrect in relation to pregnant women with epilepsy?

- 1. The rate of congenital malformation is increased in the offspring of women with epilepsy.
- 2. Seizure frequency increases in approximately 70% of women.

- 3. Breast feeding is safe with most anticonvulsants.
- 4. Folic acid supplementation may reduce the risk of neural tube defect.

Answer is 2 Williams 21st/1408-1409

During pregnancy increased seizure frequency seen in 35%, while decreased frequency in 15% and no change in 50%. Women taking antiepileptic drugs should receive the Folic acid supplementation as most of these agents deplete this nutrient. Folic acid supplementation reduces the risk of neural tube defect. The rate of congenital malformation is increased in the offspring of women with epilepsy even when patient is not taking the antiepileptics.

Q.225. All are the causes of intrauterine growth retardation except:

- 1. Anemia.
- 2. Pregnancy induced hypertension.
- 3. Maternal heart disease.
- 4. Gestational diabetes.

Answer is 4 Williams 21st / 751-752, Dutta 5th / 499

Maternal conditions commonly associated with I.U.G.R.

- 1) Renal disease
- 2) Vascular disease like eclampsia, pre-eclampsia etc.
- 3) Chronic hypoxia
- 4) Maternal anaemia
- 5) Placental insufficiency
- 6) Multiple pregnancy
- 7) Antiphospholipid antibody syndrome.

Pre-eclampsia, heart disease, malnutrition may be life threatening and important cause of fetal growth retardation.

Note - Diabetic mother ihave risk of macrosomia in place of I.U.G.R

Q.226. Misoprostol has been found to be effective in all of the following except:

- 1. Missed abortion.
- 2. Induction of labour.
- 3. Menorrhagia.
- 4. Prevention of post-partum hemorrhage (PPH).

Q.227. All of the following appear to decrease hot flushes in menopausal women except:

- 1. Androgens.
- 2. Raloxifene.
- 3. Isoflavones.
- 4. Tibotone.

Answer is 2 CMDT2004/1140

- Androgen deficiency contributes to hot flushes; loss of libido and sexual hair, muscle atrophy, and osteoporosis, selected women may be treated with low dose methyl testosterone. Androgen should not be given to women with liver disease; during pregnancy or breast-feeding.
- Raloxifene alternative to estrogen in postmenopausal women to prevent osteoporosis. But it does not reduce hot flushes, vaginal dryness, skin wrinkling, or breast atrophy. While it can lead to hot flushes as a side effect.
- Raloxifene increases risk of venous thromboembolism.
- Tibolone have mixed estrogenic, progestogenic and weak androgenic activity, it reduces the climacteric-related complication.
- Isoflavons are phytoestrogen (soy phytoestrogen occurs nasturally)
- Bind weakly to E.R.? but strongly to E.R.B.
- Daily intake of Soy proteins reduces hot flushes by about 45% with in 12 weeks.

Q.228. In a case of Dysgerminoma of ovary one of the following tumor markers is likely to be raised:

- 1. Serum HCG.
- 2. Serum alphafetoprotein.
- 3. Serum lactic dehydrogenase.
- 4. Serum inhibin.

Malcolm Coppleson,

Gynecologic Answer is 3 Oncology 2nd ed/918-921.

Lipincott - Roven publication, S - Jean Emans, Marc

R - Pediatric and adolescent gynecology 4th ed./575.

Dysgerminoma is most common malignant germ cell tumor of the ovary, representing 2% of all ovarian malignancies.

LDH, PLAP, and CA 125 may be elevated and in some instances can serve as tumor marker. LDH in particular

has been successful in predicting recurrence in testicular seminoma and dysgerminoma.

LDH is elevated in some patient with dysgerminoma, and the levels and the isoenzyme pattern (LDH-1 and LDH-2) may be useful in suggesting the diagnosis preoperatively.

Q.229. Use of one of the following vaccination is absolutely contraindicated in pregnancy:

- 1. Hepatitis-B.
- 2. Cholera.
- 3. Rabies.
- 4. Yellow fever.

Q.230. The most common cause of secondary amenorrhoea in India is:

- 1. Endometrial tuberculosis.
- 2. Premature ovarian failure.
- 3. Potycystic ovarian syndrome.
- 4. Sheehan's syndrome.

Q.231. In Klippel-Feil syndrome, the patient has all of the following clinical features except:

- 1. Low hair line.
- 2. Bilatereal Neck webbing.
- 3. Bilateral shortness of sternomastoid muscles.
- 4. Gross limitations of neck movements.

Q.232. The most common sequelae of tuberculous spondylitis in an adolescent is:

- 1. Fibrous Ankylosis.
- 2. Bony-Ankylosis.
- 3. Pathological dislocation.
- 4. Chronic osteomyelitis.

Q.233. In Radionuclide imaging the most useful radio pharmaceutical for skeletal imaging is:

- 1. Gallium 67 (67Ga).
- 2. Technetium-sulphur-colloid (99mTc-Sc).
- 3. Technetium-99m (99mTc).
- 4. Technetium-99m linked to Methylene disphosphonate (99mTc-MDP).

Q.234. Heberden's arthropathy affects:

- 1. Lumbar spine.
- 2. Symmetrically large joints.
- 3. Sacroiliac joints.
- 4. Distal interphalangeal joints.

Q.235. Subtrochanteric fractures of femur can be treated by all of the following methods except:

- 1. Skeletal traction on Thomas' splint.
- 2. Smith Petersen Nail.
- 3. Condylar blade plate.
- 4. Ender's nail.

Q235. Ref- Chapman"s orthopaedic surgery 3rd Ed, Pg 655-660

- -Locked medullary nails were used for closed nailing of proximal femoral fractures. All closed adult subtrochantic fractures below the level of lesser trochanter can be safely nailed with first generation nail, regardless of the fracture pattern or degree of communition
- -Ender's nail has particular advantage in unusual situations where the soft tissues around the hip preclude the use of any device that enters for hip, and ender's nail can be inserted through the knee
- -Condylar blade plate is used for anatomic reduction and stable fixation of all fragments

Q.235. Apley's Orthopedics 8th ed/694

Chapman's orthopedic surgery 3rd ed/653.

Treatment of subtrochanteric fracture

- Open reduction and internal fixation is treatment of choice.
- Compression (Dynamic) Hip screw and plate is satisfactory.
- Intramedullary nail are equally good for stablization
- Devices used in subtrachenteric fracture are -
- 1)Locked nail (interlocking nail) Altanail technique is reamed locked intramedullary nailing.
- 2)Zickel's nail
- 3)Ender nail
- 4)950 blade plate.
- 5)950 dynamic condylar screw.

• There has been nearly a complete elimination of nonoperative treatment in adult and increase in operative treatment of sub-trochanteric fracture.

Answer is (1).

Q.236. All of the following are true about fracture of the atlas vertebra, except:

- 1. Jefferson fracture is the most common type.
- 2. Quadriplegia is seen in 80% cases.
- 3. Atlantooccipital fusion may sometimes be needed.
- 4. CT scans should be done for diagnosis.
- 236. Apley's Orthopedics 8th ed/650.

Fracture atlas -

- Jefferson fracture.
- Usually no neurological deficit.
- Fracture seen on open mouth view.
- CT scan is particularly helpful.
- Undisplaced fracture Treated with semi-rigid collar or halo vast until fracture unite.
- If sideway spreading of latest mass (> 7 mm on open mouth view) or ruptured transverse ligament or unstable injury treated with holo cast for several weeks.
- If persisting instability on X-ray a Posterior C1-2 (atlanto axial) arthrodesis is considered.
- Fracture of atlas are associated with injury elsewhere in cervical spine in upto 50% of cases. Odontoid fracture and hangman's fracture should be excluded.

CAMPBELL'S operative Orthopedics 9th ed/2722 Chapman's Orthopaedic Surgery 3rd ed/3674-77.

- The initial description of C1 arch was given by Jefferson (so fracture C1 arch in whole can be said Jefferson fracture). But typical Jefferson fracture is type III fracture, which having fracture of both anterior and posterior arch of atlas. It is called the burst fracture (Jefferson fracture), which is characterized by 4 fracture - 2 in posterior arch and 2 in anterior arch.

- However most common injury is type I fracture which is isolated posterior arch fracture.
- It is result from the hyperextension axial loading injury.
- Second M/c fracture is lateral mass fracture.
- Typical Jeferrson fracture is 3rd m/c fracture.

Hence only correct choice is (4).

But best answer of this question is (2), because neurological deficit is seen in atlantoaxial dislocation (even if it is also severe.

Q.237. A 30 year old man had road traffic accident and sustained fracture of femur. Two days later he developed sudden breathlessness. The most probable cause can be:

- 1. Pneumonia.
- 2. Congestive heart failure.
- 3. Bronchial asthma.
- 4. Fat Embolism.

Q.238. A 45 year old was given steroids after renal transplant. After 2 years he had difficulty in walking and pain in both hips. Which one of the following is most likely cause?

- 1. Primary Osteoarthritis.
- 2. Avascular necrosis.
- 3. Tuberculosis.
- 4. Aluminum toxicity.

Q.239. All of the following are branches of the external carotid artery except:

- 1. Superior thyroid artery.
- 2. Anterior Ethmoidal artery.
- 3. Occipital artery.
- 4. Posterior auricular artery.

239. B.D. Chaurusiya Head and Neck ed. /p 103 and 87

Branches of external carotid A

- (A) Anterior Sup. thyroid, lingual and facial
- (B) Posterior occipital, post. auricular

- © Medial ascending pharyngeal
- (d) Terminal Maxillary and superficial temporal A
- Anterior ethmoidal A is branch of ophthalmic A, this is branch of interior carotid A.

Q.240. All are true for Gradenigo's syndrome except:

- 1.It is associated with conductive hearing loss.
- 2.It is caused by an abscess in the petrous apex.
- 3.It leads to involvement of the Cranial nerves V and VI.
- 4.It is characterized by retro-orbital pain.

Q240. Ref-Diseases of Ear, Nose & Throat,3rd Ed,P L Dhingra,Pg-103

Gradenigo Syndrome is the classical presentation of petrositis & consists of triad of

a.External rectus palsy (vi nerve palsy)

b.Deep seated ear or retro-orbital pain(vth nerve involvement)

c.Persistent ear discharge-ie petrositis

Hence the answer is 1

Q240. Ref-Diseases of Ear, Nose & Throat. 3rd edition, P.L.Dhingra Gradenigo's syndrome is the classical presentation of petrositis & consists of triad of:

- 1.External rectus palsy (VIth nerve palsy)
- 2.Deep-seated ear or retro-orbital pain (Vth nerve involvement).
- 3.Persistent ear discharge-which points to petrosistis.

Q.241. The most common and earliest manifestation of carcinoma of the glottis is:

- 1. Hoarseness.
- 2. Haemoptysis.
- 3. Cervical lymph nodes.
- 4. Stridor.
- 241. Dahnert's radiological review manual 5th edition/382.
- Glottic C.A is most common type of C.A. larynx.
- Earliest symptom is hoarseness.
- M/C symptom is hoarseness in C.A. Glottis.
- Supraglottic carcinoma is detected late due to minimal symptomatology.

Answer - (1).

Q.242. Abbey-Estlander flap is used in the reconstruction of:

- 1. Buccal mucosa.
- 2. Lip.
- 3. Tongue.
- 4. Palate.

Q.243. Androphonia can be corrected by doing:

- 1. Type 1 Thyroplasty.
- 2. Type 2 Thyroplasty.
- 3. Type 3 Thyroplasty.
- 4. Type 4 Thyroplasty.

Q243 . Ref –ENT, Head & Neck Sur 22nd Ed- Vol-3, Pgs 2072, 2089-90.

Isshiki categorized laryngeal phonosurgery in to four types based on

Functional alteration of vocal folds

- -medial displacement (type-1 thyroplasty)
- -lateral displacement (type-2)
- -shortening or relaxation (type-3)
- -elongation or tensioning procedures (type-4)
- -lenthening procedure (type-4) have been advocated for vocal fold bowing

resulting from aging or trauma, post-surgical defects, androphonia & gender transformation

-type -3 for adductor spasmodic dysphonia, mutational falcetto & gender transformation.

Ans-D

Q.244. In which one of the following perineural invasion in head and neck cancer is most commonly seen?

- 1. Adenocarcinoma.
- 2. Adenoid cystic carcinoma.
- 3. Basal Cell Adenoma.

4. Squamous cell carcinoma.

244. Robbin/s Pathology

Dahnert radiological review manual 5th eds/369

- Adenoid cystic C.A. (Cylindroma)

40-70 yr age group, M=F

- Most common malignant neoplasms of minor salivary gland

(Hard Palate is commonest site)

- This tumor have propensity for perineural spread along facial nerve.

Q.245. Use of Seigel's speculum during examination of the ear provides all except:

- 1. Magnification.
- 2. Assessment of movement of ithe tympanic membrane.
- 3. Removal of foreign body from the ear.
- 4. As applicator for the powdered antibiotic of ear.

Textbook of ENT by Mohd. Magbool 10th ed/26

- Speculum consists of a 10 diopter lens and a side to be connected with a rubber bulb.
- An air tight system is produced in canal and pressure is increased by bulb.
- Speculum is useful for the following reason -
- 1) It gives a magnified view of the membrane
- 2) It is helpful to assess the mobility of the membrane.
- 3) The speculum is used to elicit the fistula sign.
- 4) By varying the pressure, discharge through the perforation can be sucked out as well as medication can be put into the middle ear.

Hence answer is (3).

Q.246. Blood specimen for neonatal thyroid screening is obtained on:

- 1. Cord blood.
- 2. 24 hours after birth.
- 3. 48 hours after birth.
- 4. 72 hours after birth.

Q.247. A child with recurrent urinary tract infections is most likely to show:

- 1. Posterior urethral valves.
- 2. Vesicoureteric reflux.
- 3. Neurogenic bladder.
- 4. Renal and ureteric calculi.

Q.248. The appropriate approach to a neonate presenting with vaginal bleeding on day 4 of life is:

- 1. Administration of vitamin K.
- 2. Investigation for bleeding disorder.
- 3. No specific therapy.
- 4. Administration of 10ml/kg of fresh frozen plasma over 4 hours.
- O.P. Ghai Pediatrics 5th ed./125

Answer is (3)

Menstrual like bleeding may occur from 3rd to 7th day of life this is attributed to transplacental passage of hormones and estrogen withdrawal after birth, no therapy is required.

Q.249. Which one of the following drugs is used for fetal therapy of congenital adrenal hyperplasia?

- 1. Hydrocortisone.
- 2. Prednisolone.
- 3. Fludrocortisone.
- 4. Dexamethasone.

249.- Fetal medicine, Charles H. Rodeck Ist ed./831.

- To prevent the birth of virilized females, Evans et al. First administered dexamethasone at a dose of .25 mg q.i.d. to a mother known to be a risk of CAH.
- It is currently recommended to start the therapy at 7th weeks of gestation.

Fima Lifschiz - Pediatric endocrinology 3rd ed/315.

- Px with dexamethasone was recently employed in pregnancies at risk for 21-hydroxilase deficiency.

- The current recommendation is to treat the mother with a pregnancy at risk for
- 21-OH deficiency with dexamethasone in a dose of .5 mg TDS as soon as pregnancy is recognized.
- Q.250. The coagulation profile in a 13-year old girl with Menorrhagia having von Willebrands disease is:
- 1. Isolated prolonged PTT with a normal PT.
- 2. Isolated prolonged PT with a normal PTT.
- 3. Prolongation of both PT and PTT.
- 4. Prolongation of thrombin time.
- Q.251. All of the following are true about manifestations of vitamin E deficiency except:
- 1. Hemolytic anemia.
- 2. Posterior column abnormalities.
- 3. Cerebellar ataxia.
- 4. Autonomic dysfunction.
- Q.252. Differential expression of same gene depending on parent of origin is referred to as:
- 1. Genomic imprinting.
- 2. Mosaicism.
- 3. Anticipation.
- 4. Nonpenetrance.
- Q.253. The chances of having an unaffected baby, when both parents have achondroplasia, are:
- 1.0%.
- 2. 25%.
- 3.50%.
- 4.100%.
- Q.254. All of the following therapies may be required in a 1-hour-old infant with severe birth asphyxia except:
- 1. Glucose.
- 2. Dexamethasone.
- 3. Calcium gluconate.
- 4. Normal saline.
- 254. O.P. Ghai, Essential of Pediatrics 5th ed/153.
- 1) Maintain temperature
- 2) Provide O2/ventilation as required.
- 3) Ensure normal B.P: Volume expanders, dopamine, dobutamine.
- 4) Acidosis, hypoglycemia, hypocalcemia needs correction
- 5) Treat seizures.

Dexamethasone has no role in resuscitation of asphyxiated newborn.

When asphyxia occurs prenatally then high level of circulating steroids already leads to lung maturation.

- Q.255. The most common leukocytoclastic vasculitis affecting children is:
- 1. Takayasu disease.
- 2. Mucocutaneous lymph node syndrome (Kawasaki disease)
- 3. Henoch Schonelin purpura.
- 4. Polyarteritis nodosa.
- 255. Anderson Pathology 10th ed./1433
- Small vessel vasculitis K/a leukocytoclastic vasculitis.
- The incidence of Henoch Schonlein Purpura Peaks around 5 yr of age and is most common type of vasculitis of children.
- d/d of leukocytoclastic vasculitis -
- 1) H.S.P.
- 2) Microscopic polyangitis
- 3) Cryoglobulinemic vasculitis
- 4) Wegener's granulomatosis
- 5) Churg strauss syndrome
- 6) Drug induced vasculitis
- 7) Neisseria induced vasculitis.
- according to Harrison 15th ed. ?

- Anaphylactoid Purpura = Henoch - Schonlein purpura.

Q.256. A four year old boy was admitted with a history of abdominal pain and fever for two months, maculopapular rash for ten days, and dry cough, dyspnea and wheezing for three days. On examination, liver and spleen were enlarged 4 cm and 3 cm respectively below the costal margins.

His hemoglobin was 10.0 g/dl, platelet count 37 x 109/L, which included 80% eosinophils. Bone marrow examination revealed a cellular marrow comprising 45% blasts and 34% eosinophils and eosinophilic precursors. The blasts stained negative for myeloperoxidase and non-specific esterase and were positive for CD19, CD10, CD22 and CD20.

Which one of the following statements in not true about this disease?

- 1. Eosinophils are not part of ithe neoplastic clone.
- 2. t(5:14) rearrangement may be detected in blasts.
- 3. Peripheral blood eosinophilia may normalize with chemotherapy.
- 4. Inv (16) is often detected in the blasts and the eosinophils.

256. William's Hematology 6th ed/1056, 1051.

CD19, CD10, CD22 and CD20 are marker of b cell origin . so it is a lymphoid leukemia not myeloid one.

Q.257. Kidney biopsy from a child with hemolytic uremic syndrome characteristically most likely presents features of:

- 1. Thrombotic microangiopathy.
- 2. Proliferative glomerulonephritis.
- 3. Focal segmental glomerulosclerosis.
- 4. Minimal change disease.

Q.258. The classification proposed by the International Lymphoma Study Group for non-Hodgkin's lymphoma is known as:

- 1. Kiel classification.
- 2. REAL classification.
- 3. WHO classification.
- 4. Rappaport classification.
- 258. William's hematology 6th ed/1208
- In 1993 the International Lymphoma Study Group began a year long effort to establish a new classification the REAL classification (Revised European American lymphoma).
- Q.259. One of the intestinal enzymes that is generally deficient in children following an attack of severe infectious enteritis is:
- 1. Lactase.
- 2. Trypsin.
- 3. Lipase.
- 4. Amylase.

Q.260. A newborn presented with bloated abdomen shortly after birth with passing of less meconium. A full-thickness biopsy of the rectum was carried out. Which one of the following rectal biopsy findings is most likely to be present?

- 1. Fibrosis of submucosal.
- 2. Hyalinisation of the muscular coat.
- 3. Thickened muscularis propria.
- 4. Lack of ganglion cells.

Q.261. All of the following features are seen in the viral pneumonia except:

- 1. Presence of interstitial inflammation.
- 2. Predominance of alveolar exudates.
- 3. Bronchiolitis.
- 4. Multinucleate giant cells in the bronchiolar wall.

261. Pathologic basis of diseases Robbins ed. /751.

The term atypical pneumonia denotes the moderate amount of sputum, no physical finding of consolidation, only moderate elevation of W.B.C. lack of alveolar exudate (answer).

Morphology of atypical pneumonia -

- Predominant interstitial nature of inflammatory reaction.
- Super imposed bacterial infection causes ulcerative bronchitis and bronchiolitis.
- -Epithelial giant cells with intranuclear or intra-cytoplasmic inclusion may be present in

cytomegalic inclusion diseases, other viruses produce cytopathic changes.

Hence answer is (2).

Q.262. Aschoff's nodules are seen in:

- 1. Subacute bacterial endocarditis.
- 2. Libman-Sacks endocarditis.
- 3. Rheumatic carditis.
- 4. Non-bacterial thrombotic endocarditis.

262. Path. Robbins /593

Aschoff bodies - These consist of foci of swollen eosinophilic collagen surrounded by lymphocytes (Primarily T cells), occasional plasma cells, and plump macrophages called Antischkow cells (Pathognomonic for RF). These disposed in a central, slender, wavy ribbon (hence the designation "Caterpillar cells". Some of the larger macrophages becomes multinucleated to form aschoff giant cells.

Answer Rheumatic carditis.

Q.263. Pulmonary surfactant is secreted by:

- 1. Type I pneumocytes.
- 2. Type II pneumocytes.
- 3. Clara cells.
- 4. Bronchial epithelial cells.

263. Robbin /713.

Alveolar epithelium - contains a continuous layer of 2 principal cell types:

Flattened, plate like type I pneumocyte covering 95% of surface.

Type II - Globular, only 5% of surface area.

They are the source of pulmonary surfactant. Surfactant contained in osmiophilic lamellar bodies.

Q.264. Which one of the following conditions commonly predisposes to colonic carcinoma?

- 1. Ulcerative colitis.
- 2. Crohn's disease.
- 3. Diverticular disease.
- 4. Ischaemic colitis.

264. Robbins /848.

- incidence of cancer of git in patients with long standing progressive C.D, with a five to six -

fold increased risk over normal population. However the risk of cancer in Crohn's disease is considerably less than in patients with chronic U.C.

Hence answer is (1).

Ulcerative colitis

Important point to be remembered -

- Crypt abscess seen in U.C.
- Lead pipe appearance of Colon U.C

Q.265. Fibrinoid necrosis may be observed in all of the following, except:

- 1. Malignant hypertension.
- 2. Polyarteritis nodosa.
- 3. Diabetic glomerulosclerosis.
- 4. Aschoff's nodule.

265. Robbins 593,594, 1008, 539

- The myocardial involvement Myocarditis takes the form of scattered Aschoff bodies, often perivascular. Concomitant involvement of the endocardium and the left sided valves by inflammatory foci typically result in fibrinoid necrosis within Cusps or along the cord.
- Morphology of malignant hypertension in kidney -
- Flea bitten appearance
- Fibrinoid necrosis of arterioles
- Onion skinning of intima.
- Morphology of Polyarteritis nodosa (PAN)
- transmural inflammation of arterial wall
- fibrinoid necrosis
- fibrous thickening of vessel wall

Hence answer is (3).

Q.266. All of the following statements are true regarding reversible cell injury, except:

- 1. Formation of amorphous densities in the mitochondrial matrix.
- 2. Diminished generation of adenosine triphosphate (ATP).

- 3. Formation of blebs in the plasma membrane.
- 4. Detachment of ribosomes from the granular endoplasmic reticulum.

266. Robbins /19

- Persistent or excessive injury causes irreversible injury.
- 1) Extensive damage of cellular membrane
- 2) Swelling of liposomes
- 3) Vacuolization of mitochondria with reduced capacity to generate ATP.

Note - amorphous density in mitochondrial matrix is a feature of reversible injury. Hence answer is (3).

Q.267. Which of the following statements pertaining to leukemia is correct?

- 1. Blasts of acute myeloid leukemia are typically sudan black negative.
- 2. Blasts of acute lymphoblastic leukemia are typically myeloperoxidase positive.
- 3. Low leucocyte alkaline phosphatase score is characteristically seen in blastic phase of chronic myeloid leukemia.
- 4. Tartarate resistant acid phosphatase positivity is typically seen in hairy cell leukemia.

.267. Wiernik Neoplastic disease of blood 3rd ed/68.

- The most consistent and diagnostic abnormality of granulocytes in CML is low or absent L.A.P.

The L.A.P is elevated in Polycythemia vera and myeloid metoplasia.

Note - The LAP tends to rise during drug induced demission of CML and in blastic phase.

- Low LAP also seen in P.N.H.
- High LAP seen in Polycythemia vera and myeloid metaplasia.
- TRAP (Tartarate resistant acid phosphatase positivity typically seen in hairly cell leukemia.
- Blasts of AML (not ALL) Myeloperoxidase positive
- Blasts of ALL are sudan negative.
- Another frequently asked important question -

Accelerated phase CML 1) Peripheral blast > 100,000/mm3

- 2) Characterized by
- Progressive splenomegaly.
- Basophilia
- Platelet count aberration, including thrombocytosis.
- 3) This phase usually last for 3-9 months.

Q.268. In which of the following conditions bilateral contracted kidneys are characteristically seen?

- 1. Amyloidosis.
- 2. Diabetes mellitus.
- 3. Rapidly progressive (crescentic) glomerulonephritis.
- 4. Benign nephrosclerosis.

Q.269. All of the following CSF findings are present in tuberculous meningitis, except:

- 1. Raised protein levels.
- 2. Low chloride levels
- 3. Cob web formation.
- 4. Raised sugar levels.

269. O.P. Ghai Pediatrics 5th ed/395

- Sugar level is normal or decreased in T.B.M. it is not raised in any bacterial or fungal meningitis.
- Cob web formation in CSF is feature of T.B.M. due to excess protein within it.
- Cl decreased in csf (<600 MG/Dl)

Hence answer is (4).

Q.270. All of the following vascular changes are observed in acute inflammation, except:

- 1. Vasodilation.
- 2. Stasis of blood.
- 3. Increased vascular permeability.
- 4. Decreased hydrostatic pressure.

270. Robbins /50

Vascular changes in acute inflammation -

- 1) Vasodilation is one of earliest manifestation.
- 2) It followed by increased vascular permeability
- 3) Loss of fluid result in concentration of red cells in small vessels and increased viscosity of blood blood flow slower a condition term as stasis.

- 4) Colloid osmotic pressure is decreased.
- 5) While hydrostatic pressure is increased.

Hence answer is (4).

Q.271. The subtype of Hodgkin's disease, which is histogenetically distinct from all the other subtypes, is:

- 1. Lymphocyte predominant.
- 2. Nodular sclerosis.
- 3. Mixed cellularity.
- 4. Lymphocyte depleted.
- 271. Robbins /686

Now WHO Classification recognizes 5 subtype of H.L. In first 4 type (nodular sclerosis, mixed cellularity, lymphocyte rich, and lymphocyte depletion) the Reed Sternberg Cells have a similar immunophenotype; as these 4 are often clumped as classical form of H.L.

In lymphocyte predominance HL, Reed sternberg cells have a characteristic B cell - immunophenotype distinct from that of ithe classical HL subtype.

Hence answer is (1).

Q.272. In apoptosis, Apaf-1 is activated by release of which of the following substances from the mitochondria?

- 1. Bcl-2.
- 2. Bax.
- 3. Bcl-XI.
- 4. Cytochrome C.
- 272. Robbins /30

Cell under stress or deprived of survival signals

. D.

Release of Bcl-2 and/or Bcl - x from mitochondria

Now increased permeability of mitochondria

Cytochrome - C comes out of mitochondria binds to ApaF-I in cytosol.

This activated complex activate the Caspase - 9 and apoptosis starts.

Hence answer is (4).

Q.273. Which type of amyloidosis is caused by mutation of the transthyretin protein?

- 1. Familial Mediterranean fever.
- 2. Familial amyloidotic polyneuropathy.
- 3. Dialysis associated amyloidosis.
- 4. Prion protein associated amyloidosis.

Q.274. In familial Mediterranean fever, the gene encoding the following protein undergoes mutation:

- 1. Pyrin.
- 2. Perforin.
- 3. Atrial natriuretic factor.
- 4. Immunoglobulin light chain.

Q.275. Which of the following statements is not true?

- 1. Patients with IgD myeloma may present with no evident M-spike on serum electrophoresis.
- 2. A diagnosis of plasma cell leukemia can be made if circulating peripheral blood plasmablasts comprise 14% of peripheral blood white cells in a patient with white blood cell count of 11 x 109/L and platelet count of 88 x 109/L.
- 3. In smoldering myeloma plasma cells constitute 10-30% of total bone marrow cellularity.
- 4. In a patient with multiple myeloma, a monoclonal light chain may be detected in both serum and urine. Neoplastic disease of blood 3rd ed/497-498.

Peter H, Wiernip, George P, Canellos

PLASMA CELL LEUKEMIA

Diagnosis is made when atypical plasma cells in peripheral blood at least 20% of the differential count.

SMOLDERING MULTIPLE MYELOMA

Diagnosis depends on presence of serum M protein <30 g/L.

< 10% atypical plasma cells in bone marrow smears.

Absent of symptom, anemia and skeletal lesion.

MONOCLONAL GAMMOPATHY OF UNKNOWN SIGNIFICANCE

Circulating atypical plasma cell also < 10%.

Definition of leukemia (my) ? >20% of blast cell must be there.

Myelodysplastic syndrome - also K/a smouldering leukemia because it is having blast cells < 30% but > 10%. So it is also K/a preleukemic leukemia.

Like smouldering leukemia the smouldering myeloma may have 10-20% plasma cells. But iwhen the ward leukemia is used, it always means that cells are > 20% of circulating W.B.C.

- Williams hematology 6th ed/1284 ? a small proportion of patient ihave non-secretory myeloma in which the neoplastic cells do not produce significant amount of monoclonal immunoglobulins.

Q.276. In-situ DNA nick end labeling can quantitate:

- 1. Fraction of cells in apoptotic pathways.
- 2. Fraction of cells in S phase.
- 3. p53 gene product.
- 4. bcr/abl gene.

Q.277. Which one of the following serum levels would help in distinguishing an acute liver disease from chronic liver disease?

- 1. Aminotransaminase.
- 2. Alkaline phosphatase.
- 3. Bilirubin.
- 4. Albumin.

Serum albumin is synthesized exclusively by hepatocytes. Serum albumin has a long half-life: 15 to 20 days, with approximately 4% degraded per day. Because of this slow turnover, the serum albumin is not a good indicator of acute or mild hepatic dysfunction; only minimal changes in the serum albumin are seen in acute liver conditions such as viral hepatitis, drug-related

hepatoxicity, and obstructive jaundice. In hepatitis, albumin levels below 3 g/dL should raise the possibility of chronic liver disease.

Hypoalbuminemia is more common in chronic liver disorders such as cirrhosis and usually reflects severe liver damage and decreased albumin synthesis.

One exception is the patient with ascites in whom synthesis may be normal or even increased, but levels are low because of the increased volume of distribution

Q.278. Which one of the following stains is specific for Amyloid?

- 1. Periodic Acid schif (PAS).
- 2. Alzerian red.
- 3. Congo red.
- 4. Von-Kossa.

Anderson's Pathology /p.455 Staining characteristics of amyloid

Stain	Appearance of amyloid	Diagnostic utility	
H&E/HPS*	Pink, hyaline, amorphous	Nonspecific	
Methyl violet or crystal violet	Metachromasia	Nonspecific	
Thioflavine T or thioflavine S	Secondary fluorescence under	Nonspecific but is the most sensitive	
	ultraviolet radiation	screening test	
Sulfated Alcian blue	Blue-green	Nonspecific but may be useful as a	
		screening test	
Congo red	Red-green birefringence under	Definitive diagnostic test	
	polarized light		
Immunohistochemistry using	Positive immunoreactivity	Allows classification of type of	
antibody specific for fibril protein		amyloid	

^{*}Hematoxylin and eosin/hematoxylin, phloxine, and saffron

Q.279. Which one of the following diseases characteristically causes fatty change in liver?

- 1. Hepatitis B virus infection.
- 2. Wilson's disease.
- 3. Hepatitis C virus infection.
- 4. Chronic alcoholism.

Q.280. A 48-year-old woman was admitted with a history of weakness for two months. On examination, cervical lymph nodes were found enlarged and spleen was palpable 2 cm below ithe costal margin. Her hemoglobin was 10.5 g/dl, platelet count 237 x 10/L and total leukocyte count 40 x 10/L, which included 80% mature lymphoid cells with coarse clumped chromatin. Bone marrow revealed a nodular lymphoid infiltrate. The peripheral blood lymphoid cells were positive for CD19, CD5, CD20 and CD23 and were negative for CD79B and FMC-7.

The histopathological examination of ithe lymph node in this patient will most likely exhibit effacement of lymph node architecture by:

- 1. A pseudofollicular pattern with proliferation centers.
- 2. A monomorphic lymphoid proliferation with a nodular pattern.
- 3. A predominantly follicular pattern.
- 4. A diffuse proliferation of medium to large lymphoid cells with high mitotic rate.

This is the case of chronic lymphocytic leukemia (CLL) CLL and small lymphocytic lymphoma (SLL) - both are morphologically, phenotypically and genotypically indistinguishable, differing only in the degree of peripheral blood lymphocytosis.

For CLL - peripheral blood lymphocyte should be > 4000/mm3 or > 40x109/L.

Mature lymphoid cells	Age of 50
Pan B cell marker CD 19 and CD20	Proliferation centers seen on histopathology
small lymphocyte on histology	

In addition to Pan B cell marker they have T cell marker (CD23 and CD5) on a small subset of normal B cell. Prolymphocyte gather together focally to form loose aggregates (not typical follicle like follicular lymphoma) (and cell are not diffuse also)

(So a Pseudofollicular pattern is seen)

Q.281. The following drugs have significant drug interaction with digoxin, except.

- 1. Cholestyramine.
- 2. Thiazide diuretics.
- 3. Quinidine.
- 4. Amlodipine.

Q.282. One of the following is not true about nesiritide:

- 1. It is a brain natriuretic peptide analogue.
- 2. It is used in acutely decompensated heart failure.
- 3. It has significant oral absorption.
- 4. It has a short half-life.

Katzung /209,214, Brain natriuretic peptide (BNP

- 1. Endogenous peptide brain natriuretic peptide (BNP) has recently been approved for use in acute cardiac failure as nesiritide.
- 2. It increase cGMP in smooth muscle cells
- 3. Short half-life of T 1/2 18 min.
- 4. It is administered as a bolus i.v. Dose followed by continuous infusion.
- 5. Trade name (Natrecor)
- 6. Only parenteral preparation is available.

Q.283. All of the following conditions are known to cause diabetes insipidus except:

- 1. Multiple sclerosis.
- 2. Head injury.
- 3. Histiocytosis.
- 4. Viral encephalitis.

Q.284. Antipsychotic drug induced Parkinsonism is treated by:

- 1. Anticholinergics.
- 2. Levodopa.
- 3. Selegiline.
- 4. Amantadine.

Katzung /472,473

Drug induced parkinsonism is treated, when necessary, with conventional antiparkinsonism drugs of the antimuscarinic type or, in rare case with amantadine.

Akathesia and dystonia - diphenhydramine more used than antimuscarinic

Tardive dyskinesia

1. Occur in 20-40% of treated patient

- 2. Late adverse effect
- 3. Difficult to reverse, sometime self-limited.
- 4. First step is tried to discontinue or reduce the current antipsychotic or switch to one of the newer atypical agent.
- 5. 2nd step is eliminating all drugs with central anticholinergic action (note it).
- 6. If both measures fail, then addition of diazepam in doses as high as 30-40 mg/day may add to the improvement by enhancing GABAergic activity.

Q.285. Which one of the following is used in therapy of Toxoplasmosis?

- 1. Artensenuate.
- 2. Thiacetazone.
- 3. Ciprofloxacin.
- 4. Pyrimethamine.

Drugs against both T. gondii

s against both 1. goldin				
Pyrimethamine	trimeth	oprim	azithromycin	
clindamycin	Chlortetracycline		Atovaquone	
Pyrimethamine and	Inhibit the enzyme		dihydrofolate reductase	
trimethoprim				
clindamycin,		Inhibitors of protein	n synthesis	
Chlortetracycline, and				
azithromycin				
Atovaguone		Blocks pyrimidine	salvage	

Atovaquone, which blocks pyrimidine salvage, has demonstrated activity against both T. gondii and P. carinii.

Ocular toxoplasmosis	Treated for 1 month with pyrimethamine plus either sulfadiazine or clindamycin	
Congenital toxoplasmosis	Daily oral pyrimethamine and sulfadiazine for 1 year	
Immunocompromised	Pyrimethamine+ sulfadiazine+ Leucovorin	

Therapy with spiramycin (100 mg/kg per day) plus prednisone (1 mg/kg per day) has been shown to be efficacious for congenital infection.

Both pyrimethamine and sulfadiazine cross the blood-brain barrier

Q.286. The following statements regarding finasteride are true except:

- 1. It is used in the medical treatment of benign prostatic hypertrophy (BPH).
- 2. Impotence is well documented after its use.
- 3. It blocks the conversion of dihydrotestosterone to testosterone.
- 4. It is a 5-? reductase inhibitor.

Finasteride is a competitive inhibitor of 5a-reductase type 2. Finasteride blocks the conversion of testosterone to dihydrotestosterone, the principal androgen in the prostate. A dose of 5 mg/d causes an average decrease in prostate size of ~24%, an increase in urine flow rates, and, in some, improvement in symptoms.

The 5a-reductase inhibitor finasteride ameliorate symptoms in a third or more of patients, but its impact is modest and not apparent for many months. Combined treatment with terazosin has proved no better than treatment with an alpha blocker alone in most men.

Q.287. Eternacept acts by one of ithe following mechanisms:

- 1. By blocking tumor necrosis factor.
- 2. By blocking bradykinin synthesis.
- 3. By inhibiting cyclo-oxygenase-2.
- 4. By blocking lipoxygenase.

Katzung /591 TNF a blocking agents

1.	Also inhibit lymphotoxin a		
2.	T ½ 4.5 days.		
3.	50 mg s.c. Once week dose.		
4.	Ineffective in ulcerative colitis.		
5.	But also used in scleroderma, Wegener's granulomatosis, giant cell arteritis, sarcoidosis.		

ANOTHER NEW DRUG

LEFLUNOMIDE - Active metabolite A77-1726 Inhibit dihydroorotate dehydrogenase

So decreases RNA synthesis.

Arrest of stimulated cells in GI phase

- So it inhibits T cell prolif ration and production of antibodies.
- It is as effective as methotrexate and leflunomide resulted in a 46.2% response compared with 19.5% inpatient receiving methotrexate alone.

Q.288. All of the following are the disadvantages of anesthetic either, except.

- 1. Induction is slow.
- 2. Irritant nature of either increases salivary and bronchial secretions.
- 3. Cautery cannot be used.
- 4. Affects blood pressure and is liable to produce arrhythmias.

Q.289. In unconjugated hyperbilirubinemia, the risk of kernicterus increases with the use of:

- 1. Ceftriaxone.
- 2. Phenobaritone.
- 3. Ampicillin.
- 4. Sulphonamide

Number of allergic reactions	hematologic complications
®Maculopapular rashes ®urticaria	® Granulocytosis,
®Life-threatening reactions such as erythema multiforme, Stevens-Johnson syndrome, and toxic	® Hemolytic and megaloblastic anemia
epidermal necrolysis	®Granulocytopenia
Trimethoprim® Hyperkalemia	Renal insufficiency caused by crystaluria
Jaundice and kernicterus in newborns	Drug fever with serum sickness, hepatic toxicity (including necrosis), and systemic lupus erythematosus.

It is recommended that sulfonamides not be administered to the newborn because of concerns that bilirubin may be displaced from protein-binding sites, with subsequent jaundice and kernicterus.

The severe hypersensitivity reactions occurred most commonly after treatment with the long-acting sulfonamides, such as sulfamethoxypyridazine

Photosensitivity reactions are also relatively common with sulfonamides.

In high doses, trimethoprim interferes with the renal secretion of potassium. Hyperkalemia is relatively common among HIV-positive patients and is most often found after 7 days of trimethoprim-sulfamethoxazole therapy for pneumonia caused by Pneumocystis carinii.

Hemolytic anemia is most common in patients with glucose-6-phosphate dehydrogenase deficiency who take long-acting compounds; trimethoprim-sulfamethoxazole rarely causes hemolysis in such subjects.

Renal insufficiency, caused by crystals of the relatively insoluble acetyl metabolite, is observed primarily with the long-acting sulfonamides.

Q.290. Paralysis of 3rd, 4th, 6th nerves with involvement of ophthalmic division of 5th nerve, localizes the lesion to:

- 1. Cavernous sinus.
- 2. Apex of orbit.
- 3. Brainstem.
- 4. Base of skull.

The cavernous sinus syndrome is a distinctive and life-threatening disorder.

Ophthalmic veins ®	Orbital or facial pain; orbital swelling and chemosis	
Fever		
Oculomotor neuropathy	Third, fourth, and sixth cranial nerves involvement	
Trigeminal neuropathy	Ophthalmic (V ₁) and occasionally the maxillary (V ₂) divisions	

Most frequent causes are

Cavernous sinus thrombosis, often secondary to infection from orbital cellulitis (frequently Staphylococcus aureus).

In Sinusitis especially with mucormycosis in diabetic patients

Due to the anatomy of the cavernous sinus the syndrome may extend to become bilateral.

Q.291. All of the following are topically used sulphonamides except:

- 1. Sulphacetamide.
- 2. Sulphadiazine.

- 3. Silver sulphadiazine.
- 4. Mafenide.

Q.292. Oculogyric crisis is known to be produced by all of the following drugs except:

- 1. Trifluoperazine.
- 2. Atropine.
- 3. Perchlorperazine.
- 4. Perphenazine.

Answer is 2

Clinical Pharmacology P.N. Bennett, M.J. Bnrown 9th ed/384-85

Acute extrapyramidal side effects of antipsychotic are

Dystonia - abnormal movements of the tangue and facial muscles with

Fixed postures and spasm,

Include torticolis called Oculogyric crisis

And bizarre eye movement

Hence answer is (2) atropine

Remaining three are the typical antipsychotic that causes the acute dystonia.

Few important points about atypical anti psychotics –

- 1. Extra pyramidal side effects are seen, notably with high dose of **resperidone** and **olanzapine**.
- Clozapine and olanzopine are the most likely of ithe atypical agents to cause anticholinergic (antimuscarinic) side effects.
- 3. More weight gain with clozapine, olanzopine
- 4. impaired glucose tolerance more with **clozapine**, **olanzapine**.
- Risperidone and amisulpride are as likely as classical antipsychotic to raise prolactin level and causing galactorrhea.
- 6. Most important risk with **clozapine agranulocytosis** (2% of patient)

Q.293. Which of the following drugs is useful in prophylaxis of migrain?

- 1. Propranolol.
- 2. Sumatriptan.
- 3. Domperidone.
- 4. Ergotamine.

Prophylactic Treatment of Migraine drugs are now available that have the capacity to stabilize migraine

propranolol	valproate	Amitriptyline
timolol	methysergide	nortriptyline
verapamil	phenelzine	Isocarbazid
cyproheptadine		

Phenelzine is MAOI; therefore, tyramine-containing foods, decongestants, and meperidine are contraindicated. Methysergide may cause retroperitoneal or cardiac valvular fibrosis when it is used for more than 8 months, thus monitoring is required for patients using this drug; the risk of the fibrotic complication is about 1:1500 and is likely to reverse after the drug is stopped.

Stimulation of 5-HT1 receptors can stop an acute migraine attack. Ergotamine and dihydroergotamine are nonselective receptor agonists, while the series of drugs known as triptans are selective 5-HT1 receptor agonists. A variety of triptans (e.g., naratriptan, rizatriptan, sumatriptan, zolmitriptan) are now available for the treatment of migraine.

Rizatriptan appears to be the fastest acting and most efficacious of the triptans currently available. Sumatriptan and zolmitriptan have similar rates of efficacy as well as time to onset, whereas naratriptan is the slowest acting and the least efficacious.

Unfortunately, monotherapy with a selective oral 5-HT1 agonist does not result in rapid, consistent, and complete relief of migraine in all patients. Triptans are not effective in migraine with aura unless given after the aura is completed and the headache initiated. They are useless in prophylaxis of migrain. Recurrence of headache is a major limitation of triptan use.

Q.294. Inverse agonist of benzodiazepine receptor is:

- 1. Phenobarbitone.
- 2. Flumazenil.
- 3. Beta-carboline.
- 4. Gabapentin.

Katzung 357

BZ antagonist	Flumazenil

BZ inverse agonist	B carboline
GABA agonist	BZ itself

Q.295. The group of antibiotics which possess additional antiinflammatory and immunomodulatory activities is:

- 1. Tetracyclines.
- 2. Polypeptide antibiotics.
- 3. Fluoroquinolones.
- 4. Macrolides.

Tacrolimus (originally labeled FK 506) is a macrolide lactone antibiotic isolated from a Japanese soil fungus, Streptomyces tsukubaensis. It has the same mechanism of action as cyclosporine but is 10 to 100 times more potent. The advantage of tacrolimus are minimizing episodes of rejection,

reducing the need for additional glucocorticoid doses, and reducing the likelihood of bacterial and cytomegalovirus infection.

In most transplantation centers, tacrolimus has now supplanted cyclosporine for primary immunosuppression, and many centers rely on oral, rather than intravenous, administration from the outset.

The toxicity of tacrolimus is similar to that of cyclosporine; nephrotoxicity and neurotoxicity are the most commonly encountered adverse effects, and neurotoxicity (tremor, seizures, hallucinations, psychoses, coma) is more likely and more severe in tacrolimus-treated patients.

Both drugs can cause diabetes mellitus, but tacrolimus does not cause hirsutism or gingival hyperplasia. Because of overlapping toxicity between cyclosporine and tacrolimus, especially nephrotoxicity, and because tacrolimus reduces cyclosporine clearance, these two drugs should not be used together.

Q.296. With which of the following theophylline has an antagonistic interaction?

- 1. Histamine receptors.
- 2. Bradykinin receptors.
- 3. Adenosine receptors.
- 4. Imidazoline receptors.

Methylxanthines Theophylline and its various salts are medium-potency bronchodilators that work by increasing cyclic AMP by the inhibition of phosphodiesterase. They also shows Adenosine receptors antagonistic interaction.

Q.297. One of the following is not penicillinase susceptible.

- 1. Amoxicillin.
- 2. Penicillin G.
- 3. Piperacillin.
- 4. Cloxacillin.

Bacteria develop resistance to b-lactam antibiotics by a variety of mechanisms. Most common is the destruction of the drug by b-lactamases.

-lactamases production is plsmid controlled. These enzymes have a higher affinity for the b-lactam antibiotic. Binding results in hydrolysis of the b-lactam ring. Penicillins those are not penicillinase susceptible are methicillin, Cloxacillin, naficillin etc.

A second mechanism of bacterial resistance to b-lactam antibiotics is an alteration in PBP (penicillin binding proteins) targets so that the PBPs have a markedly reduced affinity for the drug. While this alteration may occur by mutation of existing genes, the acquisition of new PBP genes (as in staphylococcal resistance to methicillin

Q.298. Which one of the following is best associated with Lumefantrine?

- 1. Antimycobacterial.
- 2. Antifungal.
- 3. Antimalarial.
- 4. Antiamoebic.

Answer is 3

Artemether-lumefantrine and atovaquone-proguanil are recently introduced, well-tolerated antimalarial drugs used in 3-day regimens. They are both effective against multidrug-resistant falciparum malaria.

Q.299. Which one of the following drugs increases gastrointestinal motility?

- 1. Glycopyrrolate.
- 2. Atropine.
- 3. Neostigmine.
- 4. Fentanyl.

Answer is 3

Synthetic opioids, sharing properties of opium and morphine, include meperidine, propoxyphene,

diphenoxylate, fentanyl, buprenorphine, methadone, and pentazocine. Various opiate effects are analgesia, respiratory depression, constipation, and euphoria. Fentanyl (80 to 100 times more powerful than morphine) is especially dangerous.

Atropine blocks the muscarinic receptors. Atropine decreases gastrointestinal tract motility and secretion and causes constipation. Although various derivatives and congeners of atropine (such as propantheline, isopropamide, and glycopyrrolate) have been advocated in patients with peptic ulcer or with diarrheal syndromes

Neostigmine is Cholinesterase inhibitors that enhance the effects of parasympathetic stimulation and leads to reversal of intoxication by agents with a anticholinergic action

Q.300. Which one of the following is the fastest acting inhalational agent?

- 1. Halothane.
- 2. Isoflurane.
- 3. Ether.
- 4. Sevoflurane.

Answer is 4

Sevoflurane -

- Similar to isoflurane and desflurane, sevoflurane causes slight increase in cerebral blood flow and intracranial pressure at normo carbia.
- High concentration of Sevoflurane (> 1.5 MAC) may impair autoregulation of C.B.F. and thus allowing a drop in C.B.F. during ihemorrhagic hypotension. This effect on CBF is less pronounced than isoflurane.
- Property of sevoflurane -. non purgent and rapid increase in alveolar anesthetic concentration make seroflurane an excellent choice for smooth and rapid inhalation induction in pediatric or adult patient
- Contraindication of seroflurane are

2)Severe hypovolemia 2) Susceptibility to malignant hyperthermia 3) intracranial hypertension. Desflurane is the fastest acting agent. While 2nd is the Sevoflurane.

© 2005 AIPPG.com, Author Dr Varun Singhal, All rights reserved worldwide

Forums : PG ENTRANCE FORUM , UK Forums , IELTS forum , USMLE Step 1 FORUM

PLAB IELTS MRCP

Embedded Secure Document

The file http://www.aippg.com/AIIMS%20answers-nov%20-2004.pdf is a secure document that has been embedded in this document. Double click the pushpin to view.



- 1. When the axial length of the eyeball is changed by 1 mm then the power changes by
 - a. 2 dioptres
 - b. 3 dioptres
 - c. 4 dioptres
 - d. 1 dioptres
- 2. A patient presented with a red eye with complaints of pain, photophobia, and blurring after trauma to his eye with a vegetable matter. On examination the cornea there was a dendritic ulcer. The corneal scrapings were taken and examined, microscopy showed macrophage like cells. The corneal scrapings were cultured over chocolate agar and blood agar but there was no growth. But on culturing over 5% nonnutrient agar with an overlay of E.coli there were plaque formations. The likely etiological agent is
 - a. Acanthameaba
 - b. Herpes simplex
 - c. Adeno virus
 - d. Candida
- 3. Horner's syndrome is best explained as having
 - a. Miosis and Exopthalmos
 - b. Miosis and ptosis
 - c. Mydriasis and enophthalmos
 - d. Miosis and ptosis
- 4. In a lesion in the optic radiation involving the Meyers loop causes which of the following
 - a. Homonymous heminaopia
 - b. Superior quadrantionopia

- c. Central scotoma
- d. Bilateral hemianopia
- 5. In a lesion in which of the following would lead to internuclear ophthalmoplegia
 - a. Lateral lemniscus
 - b. Medial longitudinal fasciculus
 - c. Parapontine reticular fibres
 - d. Occipital lobes
- 6. In a patient with multiple bilateral nasal polyps with x ray showing opacity in the Para nasal sinuses .The treatment consists of all of the following except
 - a. Antihistamines
 - b. Corticosteroids
 - c. Amphoterecin B
 - d. Epinephrine
- 7. An 18-year-old boy presented with repeated epistaxis and there was a mass arising from the lateral wall of his nose extending into the nasopharynx. It was decided to operate him. All of the following are true regarding his management except
 - a. Requires adequate amount of blood to be transfused
 - b. A lateral rhinotomy approach may be used
 - c. Transpalatal approach used
 - d. Trans maxillary approach
- 8. Which is the best rinsing solution that can be used in the extra capsular cataract extraction
 - a. Ringer lactate
 - b. Normal saline

- c. Balanced salt solution
- d. Balanced salt solution with glutathione
- 9. The oldest cells in a lens are present in
 - a. Anterior capsule
 - b. Posterior capsule
 - c. Nucleocortical junction
 - d. Nucleus
- 10. A patient presented with a 15 days history of proptosis in his right eye. His vision was found to be 6/12 in that eye, and he complained of pain on eye movement. There was difficulty in upward and downward gaze movements. Ultrasound and CT scans showed a cystic lesion with hyperdense opacity within it, located in the superior oblique muscle. The diagnosis is
 - a. Cysticercosis cellulosae
 - b. Orbital abscess
 - c. Hemangioma
 - d. Dermoid
- 11. Recurrent chalazion is predisposed to develop
 - a. Basal cell carcinoma
 - b. Adenocarcinoma
 - c. Squamous cell carcinoma
 - d. Epidermoid carcinoma
- 12. In a patient hoarseness of voice was found to be having pachydermis larynges .All of the following are true except
 - a. It is a hyperkeratotic lesion present within the anterior 2/3rd of the vocal cords
 - b. It is not premalignant

- c. Diagnosed is made by biopsy
- d. On microscopy it shows acanthosis and hyperkeratosis
- 13. In a patient presenting with well defined rash with scales over the elbows and the knees. Which of the following simple bedside test would help in coming to a diagnosis
 - a. Tzank smear
 - b. Auspitz sign
 - c. Split skin smear
 - d. Examination under KoH solution.
- 14. Treatment of pustular psoriasis is
 - a. Hydroxyurea
 - b. Retinoids
 - c. Thalidomide
 - d. Steroids
- 15. In a patient presenting with nodulocystic lesions the treatment would include
 - a. Retinoids
 - b. Antibiotics
 - c. Steroids
- 16. A woman presented with an itchy lesion below her right breast. On examination it was found to have well formed ring scales. The diagnosis is
 - a. Candida
 - b. Trichophyton rubrum
 - c. Lichen planus
 - d. Bacterial infection
- 17. Flourescein angiography is used to identify lesions in all of the following except
 - a. Retina
 - b. Iris

- c. Lens
- d. Optic nerve head
- 18. In a patient presenting with hemoptysis the x-ray was found to be normal. The investigation done to aid in diagnosis is.
 - a. Helical CT scan
 - b. High resolutions CT scan
 - c. Bronchoscopy
 - d. MRI
- 19. A patient suffering from HIV came with history of difficulty in breathing. The X ray showed the parahilar region to be widened. But there was no adenopathy or effusion. The likely cause of his problem is
 - a. Pneumocystis carinii pneumonia
 - b. Kaposi's sarcoma
 - c. Tuberculosis
 - d. CMV
- 20. In a patient with mitral stenosis will show all of the following findings on x-ray except
 - a. Raising up of the left bronchus
 - b. Shadow in shadow appearance
 - c. Kink in the esophagus in barium swallow studies
 - d. Obliteration of retrosternal shadow on lateral x ray
- 21. In a patient with air embolism all of the following are true except
 - a. TEE (transesophageal echo) is the most sensitive investigation
 - b. It should be measured over a continous cycle

- c. It can calculate the volume of the air
- d. It interferes with Doppler readings when they are used together
- 22. A 60-year man gives a 10-year history that he suspects his neighbours and he feels that whenever he passes by they sneeze and plan against behind his back. He feels that his wife has been replaced by a double and calls police for help. He is quite well groomed, alert, occasionally consumes alcohol. The likely diagnosis is
 - a. Paranoid personality
 - b. Paranoid schizophrenia
 - c. Alcoholic hallucinations
 - d. Dementia
- 23. A 66-year-old lady is brought in by her 6 children saying that she has gone senile. Six months after her husbands death she has become more religious, spiritual and gives lot money in donation. She is occupied in too many activities and sleeps less. She now believes that she has a goal to change the society. She does not like being brought to the hospital and is argumentative on being questioned on her doings. The diagnosis is
 - a. Manic excitement
 - b. Brief reaction
 - c. Dementia
 - d. Depression
- 24. A teacher complains that a 9year-old child does not pay attention in the class, gets distracted very fast and also

disturbs and distracts the other students. The diagnosis is

- a. Autism
- b. Attention deficit hyperkinetic disease
- c. Conduct disorder
- 25. A patient is brought with a 6 months history of odd behaviour. There is a history of a family member having disappeared some years back. He seems to be talking to himself and sometimes muttering to himself loudly. The diagnosis
 - a. Depression
 - b. Schizophrenia
 - c. Paranoia
 - d. Mania
- 26. Regarding Temporo mandibular joint least vascularity is seen in which of the following
 - a. Anterior portion
 - b. Central part
 - c. Posterior part
 - d. Articular cartilage
- 27. Protonopia implies complete abnormality in which of the following colours
 - a. Red
 - b. Blue
 - c. Green
 - d. Yellow
- 28. When chorionic villous biopsy is done before ten weeks it causes which of the following adverse effects
 - a. Fetomaternal haemorrhage
 - b. Cardiac defects
 - c. Limb defects
 - d. Renal defects

- 29. In a patient with red degeneration all of the following are true except
 - a. It occurs as its outgrows its blood supply
 - b. It presents with pain abdomen and nausea
 - c. Surgery is required in treatment
 - d. It occurs only during pregnancy
- 30. The compliment is fixed best by which of the following immunoglobulins
 - a. IgG
 - b. IgM
 - c. IgA
 - d. IgD
- 31. Regarding the HMG CoA reductase inhibitors all of the following are true except a. The CNS accumulation of drugs Simvastatin and Lovastatin is high and it is less for Provastatin and Fluvastatin
- b. Simvastatin is extensively metabolised and Provastatin is least
 - c. Bioavailability is minimally modified when Provastatin is taken along with food
- d. Fibrinogen levels are increased by Provastatin
- 32. All of the following have proximal myopathy except
 - a. Myotonic dystrophy
 - b. Spinomuscular atrophy
 - c. Polymyositis
 - d. Ducchene muscular dystrophy
- 33. Skeletal maturation depends most upon

- a. Growth hormone
- b. Thyroxin
- c. Testosterone and estrogen ratio
- d. Cortisol
- 34. Toxoplasmosis in the foetus can be best confirmed by
 - a. IgG antibodies against Toxoplasma in the mother
 - b. IgM antibodies against toxoplasma in the Foetus
 - c. IgG antibodies against toxoplasma in the mother
 - d. IgG antibodies against toxoplasma in the foetus
- 35. Which of the following branches of External carotid artery is arising from the medial side
 - a. Superior Thyroid
 - b. Ascending pharyngeal
 - c. Internal maxillary
 - d. Superior Lingual
- 36. In a patient with medial condyle fracture with injury to a nerve passing by leads to all of the following except
 - a. Weakness of adduction of fingers
 - b. Ulnar deviation and wrist flexion affected
 - c. Total paralysis of 4th and 5th fingers
 - d. Sensory loss over
- 37. A patient rameshwar presented with weakness of hand over a past few months with atrophy of the thenar eminence on examination. Which of the following nerves is implicated
 - a. Ulnar
 - b. Median

- c. Radial
- d. Axillary
- 38. Mental foramen is closely related to which of the following
 - a. 2nd premolar
 - b. 1st molar
 - c. 1st molar maxillary
 - d. Canines of mandible
- 39. To give inferior alveolar nerve block the nerve is approached medial to pterygomandibular raphe between the buccinator and
 - a. Temporalis
 - b. Internal pterigoid
 - c. Superior pharyngeal constrictor
 - d. Middle pharyngeal constrictor
- 40. Blood supply to the first two cms of duodenum is from all of the following except
 - a. Supradoudenal
 - b. Gastrodoudenal
 - c. Hepatic
 - d. Superior pancreaticodoudenal
- 41. All of the following are tributaries anatomising with cavernous sinus except
 - a. Superficial middle cerebral vein
 - b. Superior petrosal
 - c. Inferior ophthalmic
 - d. Sphenoparietal veins
- 42. In a mutation if valine is replaced by which of the following would not result in any change in the amino acid
 - a. Proline
 - b. Glycine
 - c. Aspartic acid

AIPPG.com Medical Post graduation MADE EASY Download Medical Papers at www.aippg.com/pg/

- d. Leucine
- 43. A mutation in the codon, which causes a change in the amino acid being coded, is referred to as
 - a. Missense mutation
 - b Recombination
 - c. Somatic mutation
 - d. Mitogenesis
- 44. In a patient with starvation for 72 hours which of the following would be seen
 - a. Increased ketosis due to breakdown of fats
 - b. Increased gluconeogenesis by muscle protein breakdown
 - c. Increased Glycogenolysis
 - d. Increased glycosis
- 45. Which of the following membranes would be having highest protein content
 - a. Inner mitochondrial membrane
 - b. Outer mitochondrial membrane
 - c. Plasma membrane
 - d. Myelin sheath
- 46. The presence of lone pair on the oxygen in water molecule results in
 - a. Makes water apolar solvent
 - b. Slightly positive charge
 - c. Slightly negative charge
 - d. Covalent bond in ice
- 47. Defect in folding proteins would result in a clinical disease in which of the following
 - a. Myopia
 - b. Hypothyroidism

- c. Migraine
- d. Kuru
- 48. When deoxyhemoglobin gets converted into oxyhemoglobin the changes seen would include
 - a. Haemoglobin becomes more acidic by accepting protons
 - b. Increased binding of 2,3 DPG
 - c. Increased binding to glutathione
 - d. Increased formation of formation of Carbamino compounds
- 49. In alkaptonuria there is increased pigmentation in all of the following except
 - a. Eyes
 - b. Nose
 - c. Ear
 - d. Articular cartilage
- 50. The transfer of iron from sertoli cells to adluminal germ cells is by which of the following
 - a. Transferrin
 - b. FSH
 - c. Androgen binding protein
 - d. Sulfated glycoprotien
- 51. All of the following cross cell membrane easily except
 - a. Glucose
 - b. Glucose 6 phosphate
 - c. Nitric oxide
 - d. Carbon monoxide
- 52. Viscosity in synovial fluid depends upon
 - a. Chondoroitin sulphate
 - b. Hvaluronic acid
 - c. Keratin sulphate

- 53. All of the following are extracellular proteins except
 - a. Laminin
 - b. Integrin
 - c. Collagen
 - d. Elastin
- 54. Anomeric c-atom is seen in which of the following
 - a. Glycine
 - b. Alanine
 - c. Valine
 - d Leucine
- 55. Homoestatic mechanisms in a body system depends upon all of the following except
 - a. Value of controlled variable is compared to the reference value
 - b. Value of controlled variable oscillates near a set point
 - c. Positive feedback stabilizes system
 - d. Values revolve around the mean
- 56. Which of the following stimulus (equal strength) is least likely to cause a nerve stimulation
- 57. On ascending to a height of 6500 Mts (347 mm Hg). What is the PO2 of inspired moist air
 - a. 53
 - b. 63
 - c. 73
 - d. 83
- 58. In a study, dye ABC is used to measure cardiac output and blood volume. The dye is replaced with

a new dye XYZ. A rival pharmaceutical company informs that the dye XYZ diffuses more rapidly out of the capillaries. This would affect the study by

- a. Normal cardiac output, altered blood volume estimation
- b. Altered cardiac output and blood volume
- c. Normal cardiac ouput and blood volume
- d. Altered cardiac output and normal blood volume
- 59. A substance is present in concentration of 2mg in the afferent arteries and the veins contain 0 mgs and excreted with a concentration of 2mgs in urine. True about the substance is
 - a. It is freely filtered in GFR
 - b. Secreted in cortical nephron
 - c. Impermeable in loop of henle
 - d. Absorbed in PCT
- 60. In a chronic smoker with mild hemoptysis He also gave a history of hypertension and obesity. Lab data showed raised ACTH levels, which were not suppressed by dexamethazone. The cause for the Cushings syndrome in the patient is
 - a. Pituitary adenoma
 - b. Ectopic ACTH
 - c.
- 61. In a patient with BPH all of the following are used except
 - a. Flutamide
 - b. Finasteride
 - c. Testosterone

AIPPG.com Medical Post graduation MADE EASY Download Medical Papers at www.aippg.com/pg/

- d. DES
- 62. Acute lung injury includes all of the following except
 - a. Aspiration
 - b. Toxic gas inhalation
 - c. Cardiopulmonary bypass with heart lung machine
 - d. Lung contusion
- 63. All of the following are seen in a patient with cystic fibrosis except
 - a. Metabolic acidosis
 - b. Steatorrhoea
 - c. Hypochloremia
 - d. Reccurent pneumonias
- 64. Which of the following is most commonly associated with uvietis
 - a. Still 's disease
 - b. Pauciarticular juvenile rheumatoid arthritis
 - c. Polyarticular juvenile rheumatoid arthritis
 - d. Rheumatoid arthritis
- 65. A lady with 2 children presented with a history of ammenorrhea and galactorrhea over the past 12 months. The likely diagnosis is
 - a. Pregnancy
 - b. Pituitary tumour
 - c. Sheehans syndrome
 - d. Hypothyroidism
- 66. The most common cause of Addison disease is
 - a. Tuberculosis
 - b. Autoimmune adrenelitis
 - c. Meningococcal septicaemia
 - d. Malignancy

- 67. In an accident there was rupture of the pituitary stalk. This would lead to all of the following except
 - a. Hyperprolactenimia
 - b. Diabetes Insipidus
 - c. Hypothyroidism
 - d. Diabetes Mellitus
- 68. In a patient with NIDDM which of the following is seen
 - a. Ketosis commonly occurs on stopping treatment
 - b. There are increased levels of insulin in blood
 - c. Pancreatic beta cells stop producing insulin
 - d. Hypercholestrolemia never occurs
- 69. Necrotizing papilitis is seen in all of the following except
 - a. Salicylate poisoning
 - b. Renal vascular thrombosis
 - c. PNH
 - d. Diabetes Mellitus
- 70. A chronic alcoholic presented to the casualty with altered sensorium. His blood sugar level was normal. Which of the following is the treatment to be given
 - a. IV dextrose 5%
 - b. IV dextrose 50%
 - c. Inj Vitamin B1
 - d. IV Normal saline
- 71. In the treatment of syphilis which of the following is the best mode of follow up to ensure that the patient is responding to treatment
 - a. FTA-Abs
 - b. TPHA
 - c. TPI
 - d. VDRL

- 72. If the mother develops chicken pox, during which part of the pregnancy will it lead to highest chance of neonatal infection
 - a. 12-16 weeks
 - b. Last 5 days of pregnancy
 - c. 24-32 weeks
 - d. 8-12 weeks
- 73. To say twin discordance the difference in the two twins should be
 - a. 25% with the larger twin as index
 - b. 15% with the smaller twin as index
 - c. 25% with the smaller twin as index
 - d. 15% with the larger twin as index
- 74. If the mother is infected with hepatitis B virus and is HbsAG positive at 32 weeks of pregnancy. To prevent neonatal infection which of the following needs to be given to the newborn
 - a. Hepatitis B vaccine
 - b. Human immunoglobulins
 - c. Hepatitis B vaccine + Immunoglobulins
 - d. Immunoglobulins followed by vaccine 1 month later if HbsAG negative
- 75. A full term baby exclusively breast fed, at the end of 1 week was passing golden yellow soft stools, and was found to be having adequate hydration and with no abnormality on systemic examination. The weight of the neonate at the end of 1 week is

just the same as it was at birth, the paediatrician should now advise

- a. Start top feeds
- b. Oral solutions along with breast-feeding
- c. Investigate for late lactic acidosis
- d. Reassure the mother that there is nothing abnormal
- 76. A 2-year child with Vitamin D resistant rickets was found to have the following lab data on investigation. Ca2+ 9mgs/dl, phosphate 2.4 mgs/dl, alkaline phosphate 1041 IU and immunocytochemical studies showed parathormone to be 59 units. The probable diagnosis is
 - a. Hypophosphetemic rickets
 - b. Vitamin D dependant rickets
 - c. Hyperparathyroidim
 - d. Distal renal tubular acidosis
- 77. Skeletal maturation depends most upon
 - a. Thyroxin
 - b. Growth hormone
 - c. Testosterone/Estrogen ratio
 - d. Cortisone
- 78. All of the following are ductus dependent congenital heart diseases except
 - a. Transposition of great vessels with intact septum
 - b. Truncus arteriosis
 - c. Obliterated aortic arch syndrome
 - d. Hypo plastic left ventricle

AIPPG.com Medical Post graduation MADE EASY Download Medical Papers at www.aippg.com/pg/

- 79. Transient tachypnea of new born (TTN) is commonly seen in which of the following situations
 - a. Full term requiring ceasarian section
 - b. Term requiring forceps
 - c. Term requiring venthouse
 - d. Premature with vaginal delivery
- 80. In rentrolental fibroplasias the most important association has been with
 - a. Intrauterine infection
 - b. Low birth weight
 - c. Meconium aspiration
 - d. Prolonged labour
- 81. If the mother has been exposed to Dethyl stibesterol during pregnancy. All of the following features may be seen the child after birth except
 - a. Vaginal adenosis
 - b. Malformation of the vagina and uterus
 - c. Microglandular hyperplasia
 - d. Clear cell carcinoma
- 82. In which of the following sterilization procedures is best reversible
 - a. Pomeroys technique
 - b. Irwinne's technique
 - c. Laproscopic placement of sialatic bands
 - d. Laproscopic placement of Hulka clips
- 83. A neonate with severe anaemia and hepatosplenomegaly died after birth. Which of the following is the cause for his anaemia

- a. Alpha thallessima
- b. Beta thallessemia
- c. Hereditary spherocytosis
- d. Sickle cell anaemia
- 84. Which of the following is responsible for maintaining the structure of the RBC membrane
 - a. Spectrin
 - b. Fibrin
 - c. Integrin
- 85. Pap smear would be useful in all of the following conditions except
 - a. Gonococcal infection
 - b. Human papilloma virus
 - c. Trychomoniasis
 - d. Inflammatory changes
- 86. On examination of cervix after staining with acetic acid would help to identify all the following showing stain except
 - a. Squamous metaplasia
 - b. Carcinoma in situ
 - c. Cervical dysplasia
 - d. Cervical polyp
- 87. On performing per vaginal examination the fingers could feel the anterior fontanelle and the superior orbital ridges. The presentation is
 - a. Vertex
 - b. Brow
 - c. Deflexed
 - d. Extended
- 88. In excitation contraction coupling in smooth muscle true is
 - a. The presence of intracellular calcium is essential to cause contraction

- b. Presence of troponin is essential
- c. Phosphorylation of actin occurs
- d. Increased calcium in sarcoplasmic reticulum causes sustained contraction
- 89. All of the following are present in mucosa of small intestine except
 - a. Paneth cells
 - b. Goblet cells
 - c. Neck mucosa cells
 - d. Stem cells
- 90. In study to measure BP 2 students Sameer and Rahul are conducting a study on a dog. Sameer measure BP using a mercury sphygmanometer on the right femoral artery and Rajesh measures using a pressure transducer and pulse tracing on the left femoral artery. Both get a value of 100 mm Hg. After giving Inj of 30micrograms of epinephrine they measure the BP again. Sameer obtains a value of 130 mm Hg and rahul 120 mm Hg. Discrepancy in values is explained by
 - a. Right femoral artery is more sensitive to epinephrine
 - b. Falsely high values at low pressures in pulse tracings
 - c. Falsely low values at high pressures in pulse tracings
 - d. Diastole period is affected by the ventricular filling

- 91. In a patient CVP and Intra arterial pressure were monitored. During the monitoring the patient suddenly developed an attack of supra ventricular Tachycardia. Changes seen in the pressure readings due to the effect of Tachycardia are
 - a. Increased CVP and decreased BP
 - b. Increased CVP and BP
 - c. Decreased CVP and increased BP
 - d. Decreased CVP and BP
- 92. A cardiologist asks for measurement of electromechanical systole QS2 and left ventricular ejection time LVET, and pre-ejection period. The technician doing the study informs the cardiologist that the carotid transducer measuring pressure is not functioning. Which of the following cannot be measured
 - a. OS2
 - b. LVET and PEP
 - c. QS2 and LVET
 - d. QS2 and PEP
- 93. Which of the following is involved is in metastasis cascade of
 - a. Fibronectin
 - b. E-Cadherin
 - c. Type IV collagenase
 - d. Tyrosine kinase
- 94. Gastrointestinal stromal malignancy arises from which of the following
 - a. Smooth muscle
 - b. Interstial cells
 - c. Nerve cells of cajal
 - d. Vascular Endothelium

- 95. In tumour lysis syndrome all of the following are seen except
 - a. Hyperkalemia
 - b. Hypercalcemia
 - c. Hyperphosphatemia
 - d. Hypernatremia
- 96. Which of the following is true regarding vascularity of lung
 - a. Hypoxia causes vasodilatation
 - b. Distended capillaries in lower lobe
 - c. Increased perfusion of apical lobe
 - d. Pulmonary resistance is half of the systemic vascular resistance
- 97. Foreign body aspiration in supine position causes which of the following parts of the commonly to be affected
 - a. Apical lobe of right lung
 - b. Posterobasal segment of Left lung
 - c. Apical part of right lower lobe
 - d. Apical left lobe
- 98. Regarding hydatid cyst of lung which of the following is true
 - a. Always associated with cyst in the liver
 - b. Calcification is common
 - c. More common in lower lobe
 - d. Never ruptures
- 99. Myopathy is caused by all of the following except
 - a. Oral Prednisolone
 - b. IV hydrocortisone
 - c. Chloroquine

d. Chloramphenicol

- 100. Pancreatitis is caused by all of the following except
 - a. Methyl Dopa
 - b. Corticosteroid
 - c. Furesemide
 - d. Somatostatin
- 101. Gingival hyperplasia, hirsutism, osteomalacia is caused by which of the following drugs
 - a. Carbamazipine
 - b. Sodium Valproate
 - c. Phenytoin
 - d. Furesimide
- 102. Enantiomeric drugs are used in racemic mixtures, which have different pharmacokinetic and pharmacodynamic properties and also vary in the stereoisomeric responses to the receptors. Which of the following drugs is a racemic mixture
 - a. Verapamil
 - b. Dilantin
 - c. Lithuim
 - d. Digoxin
- 103. All are used in acute asthma except
 - a. Ipratropium
 - b. Salbutamol
 - c. Montelukast
 - d. Hydrocortizone
- in elderly patients is more likely to cause toxicity due to all of the following reasons except
 - a. Increased receptor sensitivity
 - b. Decreased plasma clearance

AIPPG.com Medical Post graduation MADE EASY Download Medical Papers at www.aippg.com/pg/

- c. Decreased volume of distribution
- d. Decreased metabolism
- 105. All of the following are true about beta blockers except
 - a. Atenolol has a longer half life then Metoprolol
 - b. Propranolol potentiates hypoglycemia in diabetics
 - c. Labetalol is a non selective Beta blocker
 - d. Carvidelol is selective
 Beta-1 blocker and also
 has vasoconstrictor
 activity due to alpha 1
 adrenergic blocking
 action
- 106. All of the following are true about Metformin except
 - a. Alcohol potenties increased lactic acidosis along with it
 - b. It does not cause release of insulin
 - c. It inhibits Glycogenolysis and increases peripheral utilization of glucose
 - d. Causes severe hypoglycaemia both in diabetics and non diabetics
- 107. All of the following drugs precipitate hypertensive crisis in phaeochromocytoma except
 - a. Propranolol
 - b. Saralasin
 - c. Phenoxybenzamine
- 108. Which of the following actions are associated with action on u(mu) receptors
 - a. Miosis
 - b. Hypothermia

- c. Bradycardia
- d. Diuresis
- 109. Which of the following can be used safely in a carcinoma patient with intractable pain
 - a. Inj Pethidine
 - b. Oral morphine
 - c. Inj ibuprofen
 - d. Inj Ketamine
- 110. Which of the following is specifically avoided in a patient with head trauma
 - a. Diazepam
 - b. Morphine
 - c. Phenobarbitone
 - d. Inj Ketamine
- 111. Antigen presenting cells are all of the following except
 - a. Astrocytes
 - b. Endothelial cells
 - c. Epithelial cells
 - d. Langerhans cells
- 112. Child presented with fever for 2 days, altered sensorium and purpuric rash. BP was 90/60 mm Hg. Which of the following is indicated in the treatment
 - a. I/V artesunate
 - b. I/V Quinine
 - c. I/V Penicillin
 - d. Chloroquine
- 113. A child was suffering through nephritic syndrome and had hypoalbuminemia, All the following drugs half life is altered due to high protein binding except
 - a. Diazepam
 - b. Morphine
 - c. Tolbutamide

- 114. A patient presented with pain abdomen ataxia constipation. Peripheral blood smear examination showed basophilic stippling of RBC's.
 - He is suffering from poisoning due to
 - a. Iron
 - b. Lead
 - c. Cadmium
 - d. Arsenic
- 115. A patient was brought with history of pyrexia contracted pupils, Hyptotension cyanosis progressing to coma is suspected to be suffering from poisoning due to
 - a. Cannabis
 - b. Dhatura
 - c. Phenobarbitone
 - d. Diphenhydramine
- 116. A bullet which fails to leave the gun on firing but is ejected out with the subsequent shot is
 - a. Dum dum bullet
 - b. Tandem bullet
 - c. Rocketed bullet
 - d. Rickochet bullet
- 117. Sexual asphyxia is associated with which of the following perversions
 - a. Voyeurism
 - b. Masochism
 - c. Sadism
 - d. Fetishism
- 118. Hysteroscopy is useful in all of the following except
 - a. Uterine didelphis
 - b. Infertility
 - c. Still births

d. Vaginal bleeding

- 119. All of the following are used in post coital contraception except
 - a. Danazol
 - b. Levonorgestrol
 - c. Ethinyl estradiol
 - d. Misoprostol
- 120. In the management of post partum haemorrhage all of the following can be used except
 - a. Ergometrine
 - b. Carboprost
 - c. Misoprostol
 - d. Mefiprestone
- 121. A child was found to have pauci immune crescentic glomerulonephritis. The treatment to be given in this child is
 - a. Methylprednisolone
 - b. Prednisolone + cylcophosphamide
 - c. Immunoglobulins
 - d. Cylcophosphamide
- 122. Post menopausal estrogen therapy causes increase in which of the following
 - a. Cholesterol
 - b. VLDL
 - c. LDL
 - d. Triglycerides
- 123. FSH acts on which of the following cells primarily
 - a. Stromal cells
 - b. Theca cells
 - c. Granulosa cells
 - d. Fibrin cells
- 124. A child presents with hypotonia and hyporeflexia.

During its intrauterine period it had been seen that there was polyhydramnios and there was decreased foetal movements. The probable diagnosis is

- a. Congenital myasthenia
- b. Spinal muscular atrophy
- c. Muscular dystrophy
- d. Congenital Myotonia
- 125. Most common cause of pseudohermophroditism in a female is
 - a. Ovarian dysgenesis
 - b. Congenital adrenal hyperplasia
 - c. Turners syndrome
 - d. PCOD
- 126. A newborn developed encephalitis and fever but there was no rash. Likely etiological agent is
 - a. Meningococci
 - b. Herpes type 2
 - c. Streptococcal infection
 - d. Herpes type 1 infection
- 127. Bad prognostic indicator in ALL is
 - a. Age greater then 1 year
 - b. Leukocyte count <50,000
 - c. Hypoploidy
 - d. Female sex
- 128. The most common site of admantinoma of the long bones is
 - a. Fibula
 - b. Tibia
 - c. Ulna
 - d. Femur
- 129. Which of the following sites is chondroblastoma of the femur likely to occur

- a. Metaphysis
- b. Epiphysis
- c. Diaphysis
- d. Medullary cavity
- with pain in the arm. X ray of the humerus demonstrated an expansile lesion in the metaphysis with break in the cortex. The likely diagnosis is
 - a. Chondroblastoma
 - b. Unicameral bone cyst
 - c. Aneurysmal bone cyst
 - d. Osteoclastoma
- 131. A torsional injury in the leg would most commonly cause lesion of
 - a. Meniscus
 - b. Collateral ligament
 - c. Enchondral fracture
 - d. Anterior cruciate ligament tear
- 132. Twisting force in the leg would result in injury to all of the following except
 - a. Anterior cruciate ligament
 - b. Capsular tear
 - c. Fibular collateral ligament
 - d. Meniscal tear
- 133. In RNTPC the schedule for sputum examination for category I patients is
 - a. 2.3 and 5 months
 - b. 2.4 and 6 months
 - c. 1,3 and 5 months
 - d. 2,5 and 7 months
- 134. In a plague epidemic all of the following are done except

AIPPG.com Medical Post graduation MADE EASY Download Medical Papers at www.aippg.com/pg/

- a. Tetracycline prophylaxis to be given
- b. Isolation of contacts
- c. Susceptible to be vaccinated
- d. Surveillance
- 135. In a study on comparison of a common drug(NSAID) and a rare drug (Dypirone) causing disease the attributable(AR) and relative risk (RR) were calculated. It will be found that the
 - a. NSAIDS will have greater AR and RR as compared to Dypirone
 - b. NSAIDS will have lesser RR but greater AR
 - c. There will be no difference between the findings
 - d. NSAIDS will have lesser AR and RR
- 136. True morbidity in a population can be calculated by
 - a. Sentinel surveillance
 - b. Active surveillance
 - c. Monitoring
 - d. Passive surveillance
- 137. Which of the following is best in evaluating the leprosy eradication programme
 - a. Detection of new cases
 - b. The ratio of the multibacillary to the paucibacillary cases
 - c. The ratio of disability as compared to the new cases
 - d. Number of cases lepromin positive

- 138. In a negatively skewed
 - a. The mean is less then the median
 - b. The mean is greater then the mode
 - c. The mean is equal to median
 - d. The mean and the mode are equal to 0
- 139. In a Chloroquine resistant zone the presumptive treatment of malaria to be given is
 - a. Chloroquine +primaquine 45mg
 - b. Chloroquine + pyremethamine
 - c. Sulphalene 1000mgs
 - d. Sulphadoxine + pyremethamine
- 140. The drug having most rapid action on leprosy is
 - a. Dapsone
 - b. Rifampicin
 - c. Clofazamine
 - d. Corticosteroids
- 141. In a school of 100 students 1 of them developed measles on jan1st. Subsequently 35 children developed measles. Three on 3rd Jan. And the others 2 weeks later. The secondary attack rate of measles is
 - a. 33.5%
 - b. 36.2
 - c. 35%
 - d. 37.5%
- 142. All of the following are associated with the use of DMPA except
 - a. Cyclic bleeding

- b. Change in quantity and quality of breast milk
- c. Cyclic bleeding altered
- d. Increased reproductive tract infection
- 143. Danazol is used in the treatment of
 - a. Breast cysts
 - b. Cyclic mastalgia
 - c. Acyclyic mastalgia
 - d. Fibrous tumour
- 144. The period between primary and secondary case is known as
 - a. Generation time
 - b. Serial interval
 - c. Incubation period
 - d. Multiplying time
- 145. Regarding poliomyelitis all of the following are true except
 - a. Type I is associated with major epidemic
 - b. Type I is responsible for vaccine associated poliomyelitis
 - c. It is difficult to eradicate
 - d. Type I is given in higher quantity as compared to Type2
- 146. A patient presented with stridor, which he developed after an attack of upper respiratory tract infection. On examination he was found to have a 3mm glottic chink .All of the following are used in the management except
 - a. Tracheostomy
 - b. External arrhetenoidopexy
 - c. Teflon injection

- d. Cordectomy
- 147. Normal anion gap metabolic acidosis is seen in which of the following conditions
 - a. Renal failure
 - b. Diabetic ketoacidosis
 - c. Diarrhoea
 - d. Lactic acidosis
- history fever for which she was treated with paracetamol following which the fever subsided. Later she developed seizures and altered sensorium. The urine examination revealed oxalate crystals on microscopy. Blood anion and osmolality gap were increased .The diagnosis is
 - a. Paracetamol poisoning
 - b. Dithelene glycol
 - c. Renal tubular acidosis
- 149. Chondrocalcinosis is seen in which of the following conditions
 - a. Hypervitaminosis D
 - b. Hypoparathyroidism
 - c. Oochronosis
 - d. Rickets
- 150. Endogenous polypeptide decreasing serum calcium levels is
 - a. Calcitonin
 - b. Calcitriol
 - c. Parathormone
- 151. ST elevation is seen in all of the following conditions except
 - a. Constrictive pericarditis
 - b. Ventricular aneurysm
 - c. Coronary artery spasm
 - d. MI

- 152. Which of the following physical signs is seen in a patient with severe aortic stenosis
 - a. Holosystolic murmur
 - b. Diastolic rumble
 - c. Opening snap
 - d. Delayed upstroke of carotid
- 153. In a patient with myocardial infarction the valvular lesion commonly seen is
 - a. Mitral regurgitation
 - b. Aortic regurgitation
 - c. Aortic stenosis
 - d. Septal defect
- 154. A patient had an antero inferior myocardial infarction and was in shock. The reason for the patient being in shock is
 - a. Infarction causing septal defect
 - b. Right ventricular infarction
 - c. Decreased ejection fraction from left ventricle
 - d. Mitral regurgitation
- with Hepatitis B vaccine the serology would reveal presence of which of the following in his serum
 - a. Anti IgM HBcAg
 - b. Anti HbsAG
 - c. Anti IgG HBcAg
 - d. Anti HbeAg
- 156. In a patient with compensated liver cirrhosis presented with history of variceal

bleed. The treatment of choice in this patient is

- a. Endoscopic sclerotherapy
- b. Liver transplantation
- c. TIPS (Trans jugular intrahepatic portal shunt)
- d. Propranolol
- 157. A patient presented with headache and flushing. He has a family history of his relative having died of a thyroid tumour. The investigation that would be required for this patient would be
 - a. Measurement of 5 HIAA
 - b. Measurement of catecholeamines
 - c. Intravenous pyelography
 - d. Chest x ray
- 158. A patient had undergone a renal transplantation 2 months back and now presented with difficulty breathing. X-ray showed bilateral diffuse Interstial pneumonia. The probable etiologic agent would be
 - a. CMV
 - b. Herpes virus
 - c. Ebstein Barr virus
 - d. Varicella
- 159. In a mycetoma foot infection, there are multiple discharging sinuses. The granules in the discharge are
 - a. Pus cells
 - b. Fungal organisms
 - c. Inflammatory cells
 - d. Sulphur granules
- 160. Lateral aberrant thyroid implies

AIPPG.com Medical Post graduation MADE EASY Download Medical Papers at www.aippg.com/pg/

- a. Congenital thyroid abnormality
- b. Metastatic foci from primary in thyroid
- c. Lingual thyroid
- 161. Parathyroid most commonly involves which of the following sites
 - a. Superior parathyroid lobe
 - b. Inferior parathyroid lobe
 - c. In the mediastinum
 - d. In the thyroid
- 162. Features to differentiate parathyroid adenoma from hyperplasia would include which of the following
 - a. Presence of excess chief cells
 - b. Infiltration of capsule
 - c. Identifying hyperplasia involving all 4 glands at surgey in parathyroid hyperplasia
 - d. High levels of parathormone
- 163. Asbestosis of the lung is associated with a all of the following except
 - a. Progression of lesion even after stopping exposure to asbestos
 - b. Nodular lesions involving upper lobe
 - c. Asbestos bodies in sputum
 - d. Mesothelioma
- 164. Actinic keratosis predisposes to which of the following lesions commonly
 - a. Basal cell carcinoma

- b. Squamous cell carcinoma
- c. Melanoma
- d Freckles
- 165. All of the following are true regarding warthins tumour except
 - a. More common in females
 - b. 10% are bilateral
 - c. Commonly involve the parotid glands
 - d. They arise from the epithelial and the lymphoid cells
- 166. Which of the following mutations in a tumour suppressor agent causes breast carcinoma
 - a. P43
 - b. P53
 - c. P73
 - d. P83
- 167. A female patient presented with a firm mass of 2*2 cms in the upper outer quadrant of the breast. She gives a family history of ovarian carcinoma .The investigation that needs to be done to assess for mutation in
 - a. BRCA2
 - b. Her2/Neu gene
 - c. P53
 - d. C-myc gene
- 168. For comparison grading of pain the scale used is
 - a. Face's scale
 - b. Visual chart
 - c. CHEOPES
 - d. Numerical charts
- 169. Phelps sign is seen in
 - a. Glomus jugulare

- b. Vestibular shwanoma
- c Menniers disease
- 170. Citelli's angle is
 - a. CP angle
 - b. Dural sinus angle
 - c. Solid angle
 - d. Part of Mac Evans triangle
- 171. A child with cervical Ependymoma receives radiotherapy for his treatment. On follow-up he has been found to gain a lot of weight. The cause for his weight gain is
 - a. Steroid induced obesity
 - b. Hypothalamic lesion
 - c. Hypothyroidism
 - d. Pan hypopitiutarism
- 172. In a DNA the coding region reads 5-CGT-3. This would code in the RNA as
 - a. 5-UAG-3
 - b. 5-ACG-3
 - c. 3-GCA-5
 - d. 3-ACG-3
- 173. A 10 year boy presented with polyuria, polydypsia
 Laboratory data showed (in meq)
 Na 154, K 4.5, serum
 osmolality 295 Bicarbonate 22
 meq. Blood urea was 50 and
 specific gravity of urine 1.005.
 Diagnosis is
 - a. Diabetes Insipidus
 - b. Renal tubular acidosis
 - c. Recurrent UTI's
 - d. Barters syndrome
- 174. A lady presented with bilateral nodular lesions on shins.

She was also found to have bilateral hilar lymphadenopathy on chest X-ray. Mantoux test reveals induration of 5 mms. Skin biopsy would reveal

- a. Non caeseating Granuloma
- b. Vasculitis
- c. Caeseating Granuloma
- d. Malignant cells
- 175. In a patient with ascending paralysis there is subsequently respiratory muscle involvement. CSF examination showed albuminocytological dissociation. Treatment to be given is
 - a. Oral Prednisolone
 - b. IV methyl Prednisolone
 - c. IV immunoglobulins
 - d. Cyclosporin
- 176. In a patient presenting with a swelling of the thyroid, the radionuclide scan showed a cold nodule and the ultrasound showed a non cystic solid mass. The management of this patient would be
 - a. Lobectomy
 - b. Hemithyroidectomy
 - c. Eltroxin
 - d. Radio Iodine therapy
- 177. A patient presenting with jaundice the HIDA scan would be most useful for which of the following
 - a. Biliary atresia
 - b. Bile duct carcinoma
 - c. Cholelitihiasis
 - d. Benign biliary disease

AIPPG.com Medical Post graduation MADE EASY Download Medical Papers at www.aippg.com/pg/

- 178. Insulinoma is most commonly located in which part of the pancreas
 - a. Head
 - b. Body
 - c. Tail
 - d. Can be located at head neck or body equally distributed
- 179. In the synthesis of fatty acids the energy is supplied by
 - a NAD
 - b. NADPH
 - c. FAD
 - d. GTP
- 180. In a patient with frontal lobe abscess pigment released on exposure to UV rays showed red fluorescence. The organism implicated is
 - a. Bacteroids
 - b. Peptostreptococci
 - c. Streptococci
 - d. Provetella
- 181. A patient operated for thyroid surgery for a thyroid swelling later in the evening developed difficulty in breathing. There was swelling in the neck. The immediate management would be
 - a. IV calcium gluconate
 - b. Open the wound sutures in the ward
 - c. Epinephrine inj
 - d. Tracheostomy
- 182. Which of the following mechanisms is important in staphylococcal enterotoxin causing vomiting

- a. Increased activation of camp
- b. Stimulation of vagal fibres
- c. Release of IL-4 cytokine
- d. Increased cGMP
- 183. The diagnosis of rota virus is made by
 - a. Demonstration of Antibody in stool
 - b. Demonstration of antigen in stool
 - c. Direct visualization
 - d Stool culture
- 184. Toxoplasmosis infection in the foetus can be best diagnosed by
 - a. IgM antibody against toxoplasma in foetus
 - b. IgG antibodies against toxoplasma in foetus
 - c. IgM antibodies in mother
 - d. IgG antibodies in mother
- 185. True about V Cholera is
 - a. Pathogenecity of 0139
 V.Cholera is due to the presence of the O antigen in it
 - b. One attack of V cholera gives life long immunity
 - c. Affects adults and children with equal propensity in non endemic regions
 - d. V.Cholera survives in the carriers in the inter epidemic period
- 186. Which of the following is associated with hypersensitive pneumonitis
 - a. Asbestosis
 - b. Bysinosis

- c. Berylliosis
- d. Silicosis
- 187. Dr. Trehan, was accidentally exposed by a needle stick injury while taking sample of a patient who was HIV positive .The prophylaxis to be given is
 - a. Zidovudine+Lamuvudine for 4 weeks
 - b. Zidovudine+Stamuvudine for 4 weeks
 - c. Ziduvudine+Lamuvudine +Nevirapine for 4 weeks
 - d. Ziduvudine +Lamuvudine +Indinavir for 4 weeks
- 188. Egg shell calcification is characteristically seen in
 - a. Silicosis
 - b. Sarcoidosis
 - c. Asbestosis
 - d. Beryliosis
- 189. A patient presenting with polyuria, pain abdomen, nausea, altered sensorium was found to have bronchogenic carcinoma. The electrolyte abnormality seen in him would be
 - a. Hypocalcemia
 - b. Hypercalcemia
 - c. Hypokalemia
 - d. Hyperkalemia
- 190. A patient presented with a swelling in his right foot with multiple discharging sinuses. The lesion did not respond to antibiotics. The likely etiological agent would be
 - a. Actino-madura
 - b. Nocardia
 - c. Sporothrix

- d. Madurella mycetoma
- 191. In Video assisted thoracoscopic surgery for better vision the space in the operative field is created by
 - a. Co2 insufflation
 - b. Collapse of ipsilateral lung
 - c. Self retaining retractor
 - d. Rib spacing
- 192. Which of the following malignancies would spread to cervical lymph nodes more commonly
 - a. Nasopharyngeal carcinoma
 - b. Ca Base of tongue
 - c. Glottic Ca
 - d. Transglottic carcinoma
- 193. A patient presented with a 1 by 1.5 cms growth on the lateral border of the tongue. The treatment indicated in management of this patient is
 - a. Laser ablation
 - b. External beam radiotherapy
 - c. Interstitial Brach therapy
 - d. Chemotherapy and Radiotherapy
- 194. A patient presented with a 3.5 cms size lymph node enlargement, which was hard and present in the submandibular region. Examination of the head and neck did not yield any lesion. The next investigation to be done in this patient is
 - a. Triple endoscopy
 - b. Supra vital oral mucosal staining
 - c. Chest X ray

d. Laryngoscopy

- 195. A patient with solitary pulmonary nodule. The best investigation to come to a diagnosis would be
 - a. MRI
 - b. CT scan
 - c. Ultrasound
 - d. Imaging guided FNAC

Friends,
The AIPPG UNIFIED MEDICAL
DOWNLOAD SYSTEM IS
AVAILABLE AT

www.aippg.com/PG/

The only link you will need to remember.

AIPPG.com

Medical Post graduation entrances



AIIMS MD ENTRANCE PAPER nov 18 2001

WITH SUGGESTED ANSWERS.

Read¹ our disclaimer before continuing

DISCUSS CONTROVERSIAL QUESTIONS AT MESSAGE BOARD

Last Updated 4 JAN 2002 (with some explanations & references)

- 1. Young patient developed painless sudden loss if vision which spontaneously improved over a period of 3 months .what is the most probable diagnosis?
- MACULAR HOLE
- CENTRAL SEROUS RETINOPATHY
- ANGLE GLAUCOMA
- RETINAL DETACHMENT

ANS B

ref: page 194 rao opthalmology selflimiting and recurrent cause allergic, stress and vasomotorinstability. [saurabh gupta]

- 2. Leucoria seen in all EXCEPT
- RETINOBLASTOMA
- CONGENITAL GLAUCOMA
- PERSISTANT HYPERPLASTIC VITREOUS
- FUNGAL ENDOPHTHALMITIS

ANS (B)

- 3. Female patient complains of blurring of vision, was prescribed -0.5D spherical lenses, retinoscopy done at 1m with a plane mirror will cause the image to move in which manner?
- IMAGE MOVES IN DIRECTION OF MIRROR
- IMAGE MOVES IN THE OPPOSITE DIRECTION
- NO MOVEMENT OF THE IMAGE
- SCISSORS REFLEX IS SEEN

ANS-(A)

- 4. What is the most common eye manifestation of allergy to tubercular bacilli?
- KOEPPES NODULES
- POSTERIOR SCLERITIS
- PHLYCTENULAR CONJUNCTIVITIS
- OPTIC NEURITIS

ANS - (C)

Harrison-----"Tuberculosis may cause chorioretinitis, uveitis, panophthalmitis, and painful hypersensitivity-related PHLYCTENULAR CONJUNCTIVITIS [aman jindal]

- 5. What is the diagnosis for ropy discharge from the eyes, along with itching, which occurs every summer?
- VERNAL CATARRH
- BACTERIAL CONJUNCTIVITIS
- TRACHOMA
- PHLYCTENULAR CONJUNCTIVITIS

ANS (A)

- 6. Which wall is most often fractured in a blow out fracture of the orbit due to fisticuff injury?
- SUPERIOR
- INFERIOR

¹ www.aippg.com Med PG Entrance Made Easy

Medical Post graduation entrances

- MEDIAL
- LATERAL

ANS (B)

- 7. Which of these is NOT useful in arriving at a diagnosis of moderate papilledema in a patient of head injury?
- IMPAIRED PUPILLARY REFLEX
- HYPEREMIA
- FILLING OF THE PHYSIOLOGICAL CUP
- BLURRING OF THE MARGINS

ANS (A)

- 8. What is represented by ETDRS in a diabetic vision chart?
- ELECTIVE TREATMENT FOR DIABETIC RETINOPATHY SCALES
- EXTENDED RX FOR DIABETES REVIEW STUDY
- EARLY TREATMENT DIABETIC RETINOPATHY STUDY
- EYE TEST DRUM REVIEW STUDY

ANS (C) [kunnal batra,jhansi; Pinaki sensarma,kolkata, Jinesh Thomas,Ernakulam, Saurabh gupta, Dr. Vaibhav Jain,Raipur and others]

The Early Treatment Diabetic Retinopathy Study (ETDRS) evaluated the effectiveness of laser treatment for the leaking phase of diabetic retinopathy. Patients with macular edema (leaking near or within the center part of the retina, that part which is used for reading, driving etc, see photo), were randomly assigned to receive either laser treatment to the leaking microaneurysms or were simply observed without treatment. The results showed that timely laser treatment reduced the risk of moderately severe visual loss by about three-fold at three years after treatment and significantly increased the likelihood of moderate visual gain. More importantly, this study provides the treating retinal specialist with a detailed guide as to

when laser therapy is necessary based upon the location of leaking areas. With this knowledge, we can treat patients at the appropriate time so as to prevent vision loss and conversely, avoid unnecessary treatment for those for whom it is not beneficial. [bhavna, jaipur]

- 9. What drug can be used that will provide only mydriasis and no cycloplegia, for a fundus examination in a young adult patient?
- ATROPINE OINTMENT
- PHENYLEPRINE
- HOMATROPINE
- TROPICAMIDE

ANS (B)

- 10. Which of these is NOT caused by amphotericin B?
- AZOTEMIA
- •GLOMERULONEPHRITIS
- HYPOKALEMIA
- •RENAL TUBULAR ACIDOSIS

ANS (B)

- 11. Ingestion of what product by the mother may cause the infant to have cleft palate, spina bifida and an (ASD doubtful)?
- •ISOTRETINOIN
- VALPROATE
- PHENYTOIN
- •CARBAMAZEPINE

ANS (B)

- 12. What is the most common cardiac defect caused due to lithium?
- •EBSTEINS ANOMALY
- •HOCM
- AORTIC ANEURYSM
- •EISENMENGER SYNDROME

ANS (A)

Medical Post graduation entrances

- 13. A man is arrested for possession of narcotics, the culprit is found to have black tongue. What is likely to have been the substance of abuse?
- •HEROIN
- •COCAINE
- CANNABIS
- ARSENIC

ANS (B)

- 14. A 25 yr old male experienced severe flushing, fall in blood pressure after intake of alcohol. The above described attack can be precipitated by the simultaneous intake of all the following drugs along with alcohol **EXCEPT which?**
- •CEFAMANDOLE
- •METRONIDAZOLE
- DEXAMETHASONE
- •CHLORPROPAMIDE

ANS (C)

- 15. A patient with H/O asthma develops respiratory tract infection .He is on theophylline, which of the following antibiotics may precipitate theophylline toxicity?
- •ERYTHROMYCIN
- SPARFLOXACIN
- AMPICILLIN
- COTRIMOXAZOLE

ANS (A)

- 16. In which condition is granulomatous vasculitis NOT seen?
- MICROSCOPIC POLYANGIITIS
- •WEGENERS GRANULOMATOSIS
- •GIANT CELL ARTERITIS
- •CHURG STRAUSS SYNDROME

ANS (A)

- 17. A 30 year old suffers from nephrotic syndrome, has been on steroids for 14 years. Has bilateral difficulty in abduction and internal rotation of the hip. Attempt to flex results in abduction. What is the cause?
- •AVASCULAR NECROSIS OF FEMUR **HEAD**
- •SEPTIC ARTHRITIS
- RENAL OSTEODYSTROPHY
- HETEROTOPIC CALCIFICATION

ANS (A)

- 18. In which of these conditions in elevated HCG level NOT seen?
- •CHORIOCARCINOMA
- •POLYEMBRYOMA
- •ENDODERMAL SINUS TUMOR
- •EMBRYONAL CARCINOMA

ANS (C)

Harrison-- Endodermal sinus tumor is the malignant counterpart of the fetal yolk sac and is associated with secretion of AFP. Pure embryonal carcinoma may secrete AFP, or hCG, or both; this pattern is biochemical evidence of differentiation.[Dr Jindal]

- 19. What could be the cause of tall QRS with coarse features and hepatosplenomegaly?
- •GLYCOGEN STORAGE DISEASE TYPE II
- MARFANS SYNDROME
- •ROMANO WARD SYNDROME
- POMPES DISEASE

ANS (D)

ref. Harrison 15th pg 2288, Pompe's disease (GSD 2 are of 4 types so pompe's is specific ans.) Har 14 th 2182

Medical Post graduation entrances

- 20. What is the rx for torsades de pointes in a patient who has had a prolonged QT interval since birth?
- Therval since birtin
- •MAGNESIUM SULPHATE •OVERDRIVE PACING
- •ISOPROTERENOL
- •METAPROLOL

ANS (D)

Har14 th 1273

- 21. Which of these is NOT a congenital myopathy?
- •CENTRAL CORE DISEASE
- •NEMALINE DYSTROPHY
- •CENTRAL NUCLEAR DYSTROPHY
- **•**Z BAND MYOPATHY

ANS (D) [sivasubramanian coimbatore , param indore]

(Har14th 2477)

- 22. In which of these conditions may CPK be raised?
- MUSCLE DISEASE
- LIVER CIRRHOSIS
- BILIARY COLIC
- •AMYOTROPHIC LATERAL SCLEROSIS

ANS (A)

- 23. Which of these following does NOT require the drug dose to be reduced in a patient having hypertension, serum urea 55, serum creatinine 5.6
- •INH
- •RIFAMPIN
- •PYRAZINAMIDE
- •ETHAMBUTOL

ANS (B)

- 24. What drug should be avoided in the case of an HIV patient who is receiving zalcitabine, indinavir and lamivudine?
- •INH
- •RIFAMPIN
- •PZA
- •ETHAMBUTOL

ANS (B)

- 25. What is NOT true about multiple myeloma?
- •MORE IN THOSE OVER 50 YEARS
- •CLONES OF PLASMA CELLS
- •BENCE JONES PROTEINS ARE ABNORMAL WHOLE IG IN URINE
- •THERE IS A PREDISPOSITION TO AMYLOIDOSIS

ANS (C)

- 26. What is the likely diagnosis in a patient who has low back ache, L3 tenderness, and the following data: proteins 8.9, a-g ratio 2.9/5.9, serum creat 5.5, TLC 4500, DLC neutrophil55, lymphocyte40, eosinophil2: Urea was 93 and serum creat was 1.2.ESR was 90 mm
- •WALDENSTROMS
 MACROGLOBULINEMIA
 •MULTIPLE MYELOMA
- AMYLOIDOSIS
- **•BONE SECONDARIES**

ANS (B) [Dr Anuj ,Hubli]

27. Patient has target cells, nucleated RBCs, microcytic hypochromic anemia and a positive family history; what is the investigation of choice?

Medical Post graduation entrances

- •COOMBS TEST
- **•OSMOTIC FRAGILITY**
- Hb ELECTROPHORESIS
- SUCROSE LYSIS TEST

ANS (C)

old who develops hematuria after 3 days of **URI?**

ANS (C) AND (A)

- •IgA NEPHROPATHY
- •PSGN
- •HSP
- •HUS

ANS (A)

DISCUSS CONTROVERSIAL QUESTIONS AT MESSAGE BOARD

28. Which of these is NOT a clinical feature

- •MIOSIS
- COLD CLAMMY EXTREMITIES
- •BRADYCARDIA

of hypercarbia?

•HYPERTENSION

ANS (B,C)

discuss problems/tips at AIPPG message board

click here(new window will)

29. A 25 year old male has a mantoux of 14 x 17, weight loss, off and on fever, and hemoptysis for 4 months; sputum is negative for AFB, ESR is raised; what is the likely diagnosis?

- •PTB
- VIRAL PNEUMONIA
- •FUNGAL PNEUMONIA
- BRONCHOGENIC CARCINOMA

ANS (A)

32. An individual who underwent renal transplantation one year ago is found positive for HBsAg and HCV. Rx with which of the following will give this patient maximum benefit?

31. What is the likely diagnosis in a 25 year

- **•LAMIVUDINE AND IFN**
- •LAMIVUDINE ALONE
- RIBAVARINE
- •IFN

ANS (B) [vikas, jipmer; Dr. Binit Shekhar, Jamshedpur, Jitendra Agrawal, Gwalior 1

As lamivudine is beneficial for chr.hep.B(replecative phase)& here in this question there is no serum marker of replecative phase i.e. HBeAg & HBV DNA in serum or intrahepatic HBcAg.Secondly,Lamivudine has got no role in the t/t. of HCV.Whereas Interferon is effective in t/t. of both HBV & HCV.REFF.page-1698(Last para.)1699(1st.para)1700(2nd.para)1701(t/t. of chr.hcv.) Harrison,14th edition-IInd VOL.2

Ref: Harrison 1745 15th edition

33. In which condition should propranolol NOT be used?

- •ASTHMA
- PANIC ATTACK

30. What is NOT true about prion disease?

- •10% HAVE MYOCLONUS
- CAUSED BY AN INFECTIOUS PROTEIN
- DEMENTIA IS UNIVERSAL
- BRAIN BIOPSY IS DIAGNOSTIC

Medical Post graduation entrances

PREMATURE VENTRICULAR CONTRACTIONSHYPERTROPHIC CARDIOMYOPATHY 37. What is NOT true about fibrolamellar cancer of liver?

ANS (A)

•NOT MORE IN MALES •BETTER PROGNOSIS

•AFP IS RAISED OVER 1000

•SEEN IN YOUNGER AGE G ROUP

34. Which of these is NOT a CNS anomaly seen in HIV?

ANS (C)

•PERIVASCULAR INFILTRATION

•MICROGLIAL NODULES

•VASCULAR MYELOPATHY OF THE

POSTERIOR COLUMN

•TEMPORAL LOBE INVOLVEMENT

38. Which of these is adult PCKD associated with?

ANS (D)

35. What is NOT true regarding toxoplasmosis?

•IgG INDICATES CONGENITAL INFECTION

•MOST INFECTIONS ARE ANTHROPONOTIC

•ADULT INFECTIONS ARE MAINLY SYMPTOMATIC

•TOXO ENCEPHALITIS OCCURS IN IMMUNOCOMPETENT PERSONS

ANS (C) (corrected question)

36. What is NOT true regarding an adult hemophiliac who visits a dentist?

•CRYOPRECIPITATE MAY BE NEEDED •DOSE OF LIDOCAINE REQIIRED IS INCREASED •HIV SCREENING IS REQUIRED

•MONITORED GA CARE TO BE GIVEN

ANS (B)

aippg

•FUSIFORM ABDOMINAL ANEURYSM

•BERRY ANEURYSM

•SACCULAR ANEURYSM OF ASCENDING AORTA

•ANEURYSM OF THE ARCH OF AORTA

ANS (B)

39. 18 year old boy presents with massive hematemesis, spleen is evidently enlarged upto the umbilicus. He is then found to have varices on esophagoscopy. What could be the diagnosis?

•BUDD CHIARI

•VENO OCCLUSIVE DISEASE

•NON CIRRHOTIC PORTAL FIBROSIS

•CIRRHOSIS OF THE LIVER

ANS (C)

40. what is NOT true with regard to the adult polycystic kidney?

•HEMATURIA

•HYPERTENSION IS RARE •AUTOSOMAL DOMINANT

TRANSMISSION

•CYSTS ARE SEEN IN THE LIVER,

SPLEEN AND PANCREAS

Medical Post graduation entrances

ANS (B)

•KALLMAN SYNDROME •FRAGILE X SYNDROME

ANS (C)

DISCUSS CONTROVERSIAL QUESTIONS AT MESSAGE BOARD

- 41. 18 yr old presents with massive hematemesis; history of fever for the past 14 days; rx with drugs; moderate spleen present; diagnosis?
- NSAID INDUCED DUODENAL ULCER
- DRUG INDUCED GASTRITIS
- **•ESOPHAGEAL VARICES**
- •PORTAL HYPERTENSION

ANS (C)

- 42. A 25 year old male with no previous cardiac complaints presents with arrhythmias. He gives a recent history of binge drinking. What is the pathology likely in this patient?
- ATRIAL FIBRILLATION
- SUPRAVENTRICULAR TACHYCARDIA
- VENTRICULAR ECTOPICS
- •ATRIAL FLUTTER

ANS (A)

<u>discuss problems/tips at AIPPG message</u> <u>board</u>

click here(new window will)

- 43. which condition may cause hypothalamic hypogonadism?
- •FROLICH SYNDROME
- •FOSTER KENNEDY SYNDROME

44. What is the next line of management for a 25 year old woman who develops acute pulmonary embolism?

- THROMBOLYSIS
- **•LMW** HEPARIN
- ORAL ANTICOAGULANTS
- •IVC FILTER

ANS (A)

45. A 30 yr old male patient presented with H/O dizziness, vertigo, diplopia, dysphagia, weakness on the right side of the body, along with Horners syndrome on the same side. Loss of pain and temperature sensations on the left side was noted. Patient also has loss of memory. The artery most likely to be involved in the condition described above is?

- •ANTERIOR INFERIOR CEREBELLAR
- •POSTERIOR INFERIOR CEREBELLAR
- •MIDDLE CEREBRAL
- **•SUPERIOR CEREBELLAR**

ANS (B) [bhavna, shimla]

Harrison 14th This is Lateral medullary syndrome d/t involvement of any of the 5 vessels Viz: Vertebral,Posterior Inferior cerebellar,Sup/meddle or Inferir medullary arteries So the ans is B(PICA)

46. In which of the following conditions is plasmapheresis IS useful?

- •WEGENERS GRANULOMATOSIS
- •HSP
- •GOOD PASTEURS SYNDROME
- •GUILLAIN BARRE SYNDROME

ANS (C) [nidhi,shimla]

Medical Post graduation entrances

- 47. which of these does NOT feature eye manifestations in association with a sero negative arthropathy?
- PSORIASIS
- •RHEUMATOID ARTHRITIS
- •REITERS SYNDROME
- ANKYLOSING SPONDYLITIS

ANS (B)

aippg.com

- 48. Why is the sickle cell carrier state usually asymptomatic?
- •THE HbS CARRIER STATE HAS HIGHER OXYGEN AFFINITY
- •LESS THAN 50% SATURATION DOES NOT CAUSE SICKLING
- •THERE IS ALLOSTERIC BINDING OF HbA to the HbS CARRIER STATE
- •THERE IS AMPLE HbF TO MAKE UP FOR THE CARRIER STATE

ANS (B)

- 49. An HIV patient is in treatment with Didinosine ,Stavudine , Indinavir . He is dignosed to have pulmonary tuberculosis,which one of the following ATT drugs is to be avoided?
- •INH
- •RIFAMPIN
- •PZA
- •ETHAMBUTOL

ANS (B)

- 50. A lady with congenital heart disease underwent a dental extraction and developed endocarditis. Which is the organism most likely to have been involved in the pathogenesis?
- STAPHYLOCOCCUS AUREUS

Aippg

- •STREPTOCOCCUS PNEUMONIAE
- STREPTOCOCCUS SANGUIS
- STAPHYLOCOCCUS EPIDERMIDIS

ANS (C)

- 51. In Rheumatic heart disease the vegetations are seen along the line of closure of the mitral valve. These vegetations are likely to get lodged in any of the following sites EXCEPT?
- **•BRAIN**
- •LUNG
- SPLEEN
- KIDNEY
- ANS (B)
- 52. which of these is Hepatitis B infection most commonly associated with?
- •PAN
- CRYOGLOBULINEMIA
- •SLE
- POLYMYOSITIS

ANS (A)

- 53. Which of these is NOT caused by enteroviruses?
- •HERPANGINA
- •HEMORRHAGIC FEVER
- PLEURODYNIA
- ASPETIC MENINGITIS

ANS (B)

54. Which of these is a calicivirus?

- •HAV
- •HBV
- •HCV
- •HEV

Medical Post graduation entrances

ANS (D)

55. From which area should a biopsy be taken in the case of a viral esophageal ulcer?

- EDGES
- SURROUNDING MUCOSA
- BASE
- •INDURATED AREA

ANS (A) [Sony, kerala; harsh]

ICMV ulcer biopsy is done fron center but CMV is not the most common ulcer: most common biopsy in viral oesophagitis is edge: HPIM 14th]

"Harrison 14th: VIRAL ESOPHAGITIS Mucosal cells from a biopsy sample taken at the edge of an ulcer or from a cytologic smear show ballooning degeneration. ground-glass changes in the nuclei with eosinophilic intranuclear inclusionsMucosal cells from a biopsy sample taken at the edge of an ulcer or from a cytologic smear show ballooning degeneration, ground-glass changes in the nuclei with eosinophilic intranuclear inclusions "

56. What is the investigation for an 8 yr old boy with a lesion on the back, featuring peripheral scaling and central scarring?

- TZANCK TEST
- KOH MOUNT
- SKIN BIOPSY
- PATCH TEST

ANS (C)

This patient is suffering from lupus vulgaris. hence best diagnosed by skin biopsy.

57. What is the investigation for invasive amebiasis?

- •ELISA
- •BIOPSY
- •IHA
- •PCR

ANS (A)

58.A 30 yr old patient who had laparotomy recently, developed an intraperitoneal abscess (Peritonitis) caused by Gram -ve cocci resistant to vancomycin, bacitracin, it is hydrolyzed by 6.5%NaCl, Optochin +ve. Which is likely to be the causative organism?

- •ENTEROCOCCUS FECALIS
- STREPTOCOCCUS PNEUMONIA
- STAPHYLOCOCCUS AUREUS
- PEPTOSTREPTOCOCCUS

ANS (A)

enterococcus (except for them all are Gm +ve)

59. Patient has a brain abscess, the aspirated material from the same is foul smelling, and reveals red fluorescence on UV light. What organism could be implicated?

- •STAPH AUREUS
- PEPTOSTREPTOCOCCUS
- •BACTEROIDES
- •ACANTHAMEBA

ANS (C)

60. Which of these does NOT feature preformed toxins?

- STAPH AUREUS
- •ETEC
- •B CEREUS
- CLOSTRIDIUM BOTULINUM

ANS (B)

Food poisoning in 1-6 hours is due to PREFORMED TOXINS viz -Staph.aureus -

Medical Post graduation entrances

Bacillus cerus Cl. botulinum grows in anaerobic foods and produces toxin (24-96 hours) BUT.ETEC grows in GIT and produces Toxin so the toxin is NOT preformed But formed in BODY.

61. Which of these is a marker for recent infection? (which is diagnostic of an acute infection?)

- •IgM HBsAg
- •IgM HBcAg
- HBeAg
- •HBsAq

ANS (B)

62. what may be seen in a case of acute hepatitis B infection?

- **•DANE PARTICLE**
- •HBsAa
- •IgM ANTI HBc
- •ANTI HBe

ANS (C)

63. If a PCR is functioning at 100% efficiency, how many particles are produced after 3 cycles?

- **•DOUBLE THE INITIAL**
- •THRICE THE INITIAL
- •FOUR TIMES
- •EIGHT TIMES

ANS (D)

64. For which of these is northern blotting with hybridization useful?

- PROTEIN ANTIGEN
- •RNA
- •DNA
- HISTONE

ANS (B)

65. Which of these may feature auto infection?

- ANCYLOSTOMA
- ENTEROBIUS
- ASCARIS
- PARAGONIMUS

ANS (B)

66. What medium is used for culture in a suspected case of legionnaires disease?

- •THAYER MARTIN
- •BUFFERED CHARCOAL WITH YEAST EXTRACT
- •CHOCOLATE AGAR
- **•BORDET GENGOU**

ANS (B)

67. Following a bee sting, the person develops periorbital edema, laryngospasm .breathing difficulty . These reactions are mediated through which of the following?

- **•**CYTOTOXIC T CELL
- •IGE MEDIATED
- •IGA MEDIATED
- •IMMUNE COMPLEX REACTIONS

ANS (B)

68. CLED is preferred to McConkeys medium because?

- •IT IS A DIFFERENTIAL MEDIUM
- •PREVENTS SWARMING OF PROTEUS
- **•SUPPORTS THE GROWTH OF**

PSEUDOMONAS

•SUPPORTS GROWTH OF CANDIDA AND STAPHYLOCOCCUS

ANS (D) [rajesh,pondicherry]

CLED is preferred over MacConkey because it supports growth of Staph.Strp and Candida

Medical Post graduation entrances

(ref:Mackey Mackartney Texbook of Microbiology)

- 69. Two farmers were brought dead, autopsy done revealed viscera that had the smell of bitter almonds. The most likely poisoning is due to that by?
- •ORGANOPHOPSPHORUS
- HYDROCYANIC ACID
- **•MORPHINE**
- •ATROPINE

ANS (B)

- 70. A case of poisoning was brought to the causalty, a gastric lavage was done, and the lavage turned black when it was heated after being treated with silver nitrate. The poisoning is most likely to have been due to which of the following?
- •TIK-20
- •CELFOS
- MALATHION
- PARATHION

ANS B (dr rajeev& ashish, udaipur and anuj gupta,hubli)

- 71. Hemodialysis is mandatory in which poisoning?
- **•**COPPER SULPHATE POISONING
- ETHANOL POISONING
- •AMPHETAMINE POISONING
- •ORGANOPHOSPHORUS POISONING

ANS (B) ref HPIM 14

- 72. Fine leathery froth that emanates from the nostrils on chest compression is diagnostic of death due to?
- DROWNING

- HANGING
- MORPHINE POISONING
- STRANGULATION

ANS (A)

- 73. Which of these ectopic pregnancies is likely to progress for the maximum period?
- ISTHMIC
- AMPULLARY
- •INTERSTITIAL
- •FIMBRIAL

ANS (C)

- 74. What is the most likely cause for a 26 year old pregnant woman from bihar referred to a tertiary centre with hepatic encephalopathy?
- •HAV
- •HBV
- •HCV
- •HEV

ANS (D)

- 75. At what time during gestation does phosphatidyl glycerol appear?
- •20 WEEKS
- **•28 WEEKS**
- •32 WEEKS
- **•35 WEEKS**

ANS (D)

- .Surfactant is formed in amniotic fluid at 28 weeks but phosphatidylglycerol takes longer.
- 76. 22 year old nullipara presents with 1 and half months amenorrhea, abdominal pain. USG reveals empty uterine cavity and free fluid in the pouch of douglas. What is the likely diagnosis?

Medical Post graduation entrances

- TWISTED OVARIAN CYST
- •THREATENED ABORTION
- **•ECTOPIC PREGNANCY**
- MISSED ABORTION

ANS (C)

- 77. 36 year old G3P3 patient had LCB 6 years ago, no medical evaluation since then. She now complains of has excessive vaginal itching, skin pigmentation, lethargy, lack of axillary and body hair, cold intolerance, hoarseness of voice. On examination, her vagina is found to be atrophic. Which of these agents is NOT likely to improve her condition?
- •INSULIN
- •THYROID EXTRACT
- PREDNISOLONE
- •ESTROGEN

ANS (A)

- 78. what is the stage of an ovarian cancer with bilateral involvement, capsular rupture, positive ascitic fluid for malignant cells?
- •
- •||
- •|||
- •IV

ANS (A)

This is a stage Ic ovarian cancer.

- 79. following an FTND, a woman develops post partum hemorrhage after 2 days. APTT is raised, factor VIII is 10% of normal value, PT and TT values are normal. What is the likely diagnosis?
- •ACQUIRED FACTOR 8 DEFICIENCY
 •HEREDITARY FACTOR 8 DEFICIENCY

- •DIC
- ANTIPHOSPHOLIPID SYNDROME

ANS (A)

discuss problems/tips at AIPPG message board

click here(new window will)

- 80. which of these is NOT a clinical sign of scar rupture?
- MATERNAL BRADYCARDIA
- •FETAL BRADYCARDIA
- •HEMATURIA
- BLEEDING PER VAGINUM

ANS (A)

- 81. what is true about a diabetic pregnancy?
- CVS ANOMALIES IS MOST COMMONLY SEEN
- •DEXAMETHASONE CONTRAINDICATED SINCE IT CAUSES HYPERGLYCEMIA
- •SCREENING FOR DOWNS SYNDROME NOT EFFECTIVE
- •BETA AGONISTS ARE

CONTRAINDICATED IN PRE TERM LABOR

ANS (A)

- 82. what is the approximate pH of amniotic fluid?
- •6.7-6.9
- -6.9-7.0
- •7.1-7.2
- •7.4-7.5

ANS (C)

Ref-COGDT, williams PH of amniotic fluid is : 7.2 So the closest choice C that is 7.1-7.2

Medical Post graduation entrances

- 83. Which of the following is a normal finding in the third trimester of pregnancy?
- •APEX BEAT SHIFTED TO THE 4TH IC SPACE
- CARDIOMEGALY
- **•DIAPHRAGM IS PUSHED UP**
- **•SHORT MID DIASTOLIC MURMUR**

ANS (A)

- 84. What could be the cause for difficulty in abduction and internal rotation in a 11 yr old 70 kg boy, having tenderness in scarpas triangle, painful hip movements, and tendency of the limb to go into abduction upon flexion of the hip?
- •PERTHES DISEASE
- •SLIPPED CAPITAL FEMORAL EPIPHYSIS
- •TUBERCULOSIS OF HIP
- **•OBTURATOR HIP**

ANS (A)

- 85. What is the likely cause of a circumscribed osteosclerotic lesion in the tibial diaphysis in an 10 year old?
- **•OSTEOID OSTEOMA**
- •EWINGS SARCOMA
- BONE SECONDARIES
- •TUBERCULOSIS

ANS (A)

- Ref- Maheshwari -ewing,s(10 20 yrs) and osteoid osteoma(5- 25 yrs) both occur in Diaphysis, -differentiating feature here is RADIOLOGICAL app osteoid osteoma Zone of sclerosis Ewing,s onion peel appearnce [DR Harsh]
- 86. Which of the following features the best bone apposition?
- •CHONDROBLASTIC ACTIVITY IN ENDOCHONDRIUM •OSTEOBLASTIC ACTIVITY IN

MEMBRANE

- PERIOSTEAL CHANGES
- ENCHONDRAL OSSIFICATION

ANS (B?)

- 87. Which condition is NOT likely to feature the painful arc syndrome?
- **•SUPRASPINATUS TENDINITIS**
- **•SUBACROMIAL BURSITIS**
- •COMPLETE SUPRASPINATUS TEAR
- •FRACTURE OF GREATER TUBEROSITY HUMERUS

ANS (C)

- 88. What is used to correct ilio tibial tract contracture in a neonate?
- •CHARNLEY'S Test
- **•**OSBON' Test
- •OBER'S Test
- JONES Test

ANS (C) confirmed [Dr Viraj, Jodhpur]

Obers test: Ask the subject to lie laterally on his/her normal side.Raise and flex the side to be tested with the support of (doctors) our arm at the knee and ankle. On removing the support if illiotibial tract contracture is to be found the raised foot stays in raised position due to contracture

aippg.com

- 89. what is the most common type of malignant melanoma?
- SUPERFICIAL SPREADING
- ACRAL LENTIGINOUS
- •NODULAR
- LENTIGO MALIGNA

ANS (A)

90. what is the most common site for a lentiginous melanoma?

<u>www.AIPPG.com</u> Medical Post graduation entrances

•SOLE OF FOOT •FACE	•MYCOBACTERIUM LEPRAE •YERSINIA ENTEROCOLITICA
•LEG •TRUNK	ANS (A)
ANS (A)	95. What is NOT TRUE about apoptosis?
91. A melanoma at which site is most likely to undergo malignant transformation?	•SURROUNDING INFLAMMATION •MACROPHAGES TAKE UP DEAD TISSUE •ACTIVATION OF CAPSASE OCCURS (??) •ENDONUCLEASES MEDIATE CHROMATOLYSIS
•BLUE NEVUS •JUNCTIONAL	ANS (A)
•EPIDERMAL •DEEP DERMAL	96. Which of these is a feature of aging cells?
ANS (B)	•LIPOFUSCIN ACCUMULATION •INCREASED OXIDATIVE PHOSPHORYLATION •INCREASED GLYCOGEN STORES
92. Which condition may feature fat laden histiocytes in the gastric mucosa?	•INCREASED NUCLEAR MATERIAL AND MITOCHONDRIA
•SIGNET RING CA	ANC (A)
	ANS (A)
•EROSIVE GASTRITIS •POST GASTRECTOMY STATUS •LYMPHOMA	97. From where do dividing cancer cells derive energy?
•EROSIVE GASTRITIS •POST GASTRECTOMY STATUS	97. From where do dividing cancer cells
•EROSIVE GASTRITIS •POST GASTRECTOMY STATUS •LYMPHOMA	97. From where do dividing cancer cells derive energy? •GLYCOLYSIS •MITOCHONDRIA •OXIDATIVE PHOSPHORYLATION
•EROSIVE GASTRITIS •POST GASTRECTOMY STATUS •LYMPHOMA ANS (C) 93. Where do call exner bodies occur? •GRANULOSA CELL TUMOR •THECA CELL TUMOR	97. From where do dividing cancer cells derive energy? •GLYCOLYSIS •MITOCHONDRIA •OXIDATIVE PHOSPHORYLATION •ANEROBIC METABOLISM
•EROSIVE GASTRITIS •POST GASTRECTOMY STATUS •LYMPHOMA ANS (C) 93. Where do call exner bodies occur? •GRANULOSA CELL TUMOR	97. From where do dividing cancer cells derive energy? •GLYCOLYSIS •MITOCHONDRIA •OXIDATIVE PHOSPHORYLATION •ANEROBIC METABOLISM ANS (A) 98. Which of these is clathrin involved in ? •RECEPTOR MEDIATED ENDOCYTOSIS
•EROSIVE GASTRITIS •POST GASTRECTOMY STATUS •LYMPHOMA ANS (C) 93. Where do call exner bodies occur? •GRANULOSA CELL TUMOR •THECA CELL TUMOR •DYSGERMINOMA	97. From where do dividing cancer cells derive energy? •GLYCOLYSIS •MITOCHONDRIA •OXIDATIVE PHOSPHORYLATION •ANEROBIC METABOLISM ANS (A) 98. Which of these is clathrin involved in ?
•EROSIVE GASTRITIS •POST GASTRECTOMY STATUS •LYMPHOMA ANS (C) 93. Where do call exner bodies occur? •GRANULOSA CELL TUMOR •THECA CELL TUMOR •DYSGERMINOMA •BRENNERS TUMOR	97. From where do dividing cancer cells derive energy? •GLYCOLYSIS •MITOCHONDRIA •OXIDATIVE PHOSPHORYLATION •ANEROBIC METABOLISM ANS (A) 98. Which of these is clathrin involved in ? •RECEPTOR MEDIATED ENDOCYTOSIS •RECEPTOR INDEPENDENT ENDOCYTOSIS
•EROSIVE GASTRITIS •POST GASTRECTOMY STATUS •LYMPHOMA ANS (C) 93. Where do call exner bodies occur? •GRANULOSA CELL TUMOR •THECA CELL TUMOR •DYSGERMINOMA •BRENNERS TUMOR ANS (A) 94. Which condition does NOT feature	97. From where do dividing cancer cells derive energy? •GLYCOLYSIS •MITOCHONDRIA •OXIDATIVE PHOSPHORYLATION •ANEROBIC METABOLISM ANS (A) 98. Which of these is clathrin involved in ? •RECEPTOR MEDIATED ENDOCYTOSIS •RECEPTOR INDEPENDENT ENDOCYTOSIS •RECEPTOR MEDIATED EXOCYTOSIS •RECEPTOR INDEPENDENT

Aippg

Medical Post graduation entrances

- 99. What parameter of the casts are used to assess the severity in crescentic glomerulonephritis?
- •SIZE
- •SHAPE
- •NUMBER
- PATTERN OF DISTRIBUTION

ANS (C) If cresents are > 50% then it is RPGN

100. What is NOT true with regard to FAP?

- •C-MYC GENE EXPRESSION DECREASED
- •ANTIBODIES TO NORMAL MUCIN
- **•**DUE TO DEFECT IN THE FAP GENE
- •PROLIFERATION OF COLONIC EPITHELIUM

ANS (A) [Dr Vishal, Jabalpur; DR RAJEEV , ASHISH , CHARAN JEET, Udaipur]

c-myc being a protooncogene will increase expression.ref robbins

101. Which of the following is the true statement regarding minimal change disease?

- LOSS OF FOOT PROCESSES
- ANTIGEN-ANTIBODY COMPLEXES
- •LOSS OF FOOT PROCESSES ALONG WITH LOSS OF CHARGE ACROSS MEMBRANE, HENCE LEADING TO PROTEINURIA
- •DESTRUCTION OF THE GLOMERULUS, WITH MINIMAL TISSUE ONLY REMAINING INTACT

ANS (C)

102. what is the enzyme by which cancer cells become immortalised?

•DNA POLYMERASE •mRNA POLYMERASE

- •TELOMERASE
- •TOPOISOMERASE

ANS (C) [Itnal]

ref; robbins 5th ed-page 32

103. Which of these features a reversible change in cell polarity?

- •DYSPLASIA
- •METAPLASIA
- •ANAPLASIA
- •HYPERPLASIA

ANS (A)

104. What does diapedesis refer to?

- •ATTACHMENT OF NEUTROPHILS TO BLOOD VESSEL
- •ESCAPE OF NEUTROPHILS FROM CAPILLARIES FROM CAPILLARY ENDOTHELIUM

CYTOKINE SECRETION

•STIMULATION OF CYTOKINE SECRETION BY INFLAMMATORY CELLS •RESPONSE OF MEDIATOR CELLS TO

ANS (B)

105. what term is used to denote the replacement of alveolar epithelium by stratified squamous epithelium, seen on biopsy of a smokers lung?

- ANAPLASIA
- •METAPLASIA
- DYSPLASIA
- •HYPERPLASIA

ANS (B)

106. Child under 6 years, with nephrotic syndrome, responsive to steroids, biopsy done, what will be seen under the light microscope?

NOTHING

Medical Post graduation entrances

- LOSS OF FOOT PROCESSES
- TUBULE ATROPHY
- •CRESCENTS

ANS (A)

107. Which of these does not regress?

- SALMON PATCH
- STRAWBERRY ANGIOMA
- **•PORTWINE STAIN**
- LYMPHANGIOMATOSIS CIRCUMSCRIPTA

ANS (C)

108. What could be the cause of improvement in the condition of a child having a perimembranous VSD and heart failure?

- •REDUCTION IN SIZE OF THE VSD
- PULMONARY VASCULAR CHANGES
- •INFECTIVE ENDOCARDITIS
- AORTIC REGURGITATION

ANS (B)

109. Neonate has cyanosis, pulmonary oligemia, normal cardiac shadow. What could be the diagnosis?

- TOF
- •PULMONARY ATRESIA
- TRANSPOSITION OF GT VESSELS
- •EBSTEINS ANOMALY

ANS (C)

110. 5 yr old child with anaemia,increased reticulocyte count, peripheral smear shows target cells ,normoblasts. The patient's younger brother also suffers from the same condition. What investigation should be performed?

- Hb ELECTROPHORESIS
- **•BONE MARROW BIOPSY**

•OSMOTIC FRAGILITY TEST

CHROMOSOMAL ANALYSIS

ANS (A)

111. what is the likely diagnosis in a 10 month old child with weakness, coarse features and a normal ECG?

- •HURLERS
- •HUNTERS
- •GLYCOGEN STORAGE DISORDER
- PHENYLKETONURIA

ANS (B)

robbins 5th ed---the s/s are common to all mucopolysaccharadoses----

Coarse facial features, clouding of cornea, joint stiffness, mental retardation

he also states the diff b/n hurlers & hunters: as--hunters has a milder clinical course where as hurlers child dies of cvs complications at 6-10 yrs of age since the question asks of a normal ecg the ans should be hunters syndrome

112. A young boy has retarded physical and mental development. Xrays reveal fragmentation of epiphyses and presence of wormian bones. What is the diagnosis?

- •HYPOPITUITARISM
- •HYPOTHYROIDISM
- •HYPOGONADISM
- •SCURVY

ANS (B)

113. Injection of hypotonic saline into the carotid artery causes activation of the hypothalamus via which of the following?

•MEDIAL NUCLEUS OF THE **HYPOTHALAMUS**

Medical Post graduation entrances

•SUPRAOPTIC NUCLEUS OF HYPOTHALAMUS	A. a d f
•PREOPTIC NUCLEUS OF THE HYPOTHALAMUS	B.b e f
•PARAVENTRICULAR NUCLEUS OF THE HYPOTHALAMUS	C.a c f
ANS (B)	D.a c f
114. Respiratory physiology of a newborn is different from that of an adult by all EXCEPT which of the following?	ANS (C.) [madhu shankar,coimbatore] Tripathi 477. 117. What is NOT true with regard to semen
•INCREASED OXYGEN DEMAND OF THE NEWBORN •DECREASED FRC IN THE NEWBORN •ADULT HB HAS DECREASED AFFINITY FOR OXYGEN •TOTAL LUNG VOLUME IS SMALL/DECREASED IN THE NEWBORN ANS ()	analysis? •ABSTINENCE FOR 6 WEEKS PROVIDES THE BEST SAMPLE •SPERM MOTILITY IS A GOOD INDICATOR OF SPERM QUALITY •COLLECTION SHOULD BE AT THE SITE OF ANALYSIS •ABSENCE OF FRUCTOSE MAY INDICATE A BLOCKED EJACULATORY DUCT OR LACK OF SEMINAL VESICLES
115. what is the mechanism by which hyperventilation may cause muscle spasm?	ANS (A)
•DECREASED CALCIUM •DECREASED CARBON DIOXIDE •DECREASED POTASSIUM •DECREASED SODIUM ANS (A) Harrison 1520>	118. What is the median of these set of values 2, 5, 7, 10. 10, 15, 20. •2 •10 •15
116.true statement regarding presynaptic inhibition	•20. ANS (B)
a.axoaxonal synapse mediated	119. What can be true regarding the
b.prolongs ipsp	coefficient of correlation between IMR and ecnonomic status? •r=+1
c.prolonged by anaesthesia	•r= -1 •r= +0.22
d.not affected by pharmacolgical agents	•r = - 0.8
e.it affects motor endplate potential	ANS (D)
f.decreased by stychnine	
g.decreased by picrotoxin	

Medical Post graduation entrances

120. Which is best in order to make a comparison between 2 populations? •STANDARDISED MORTALITY RATE •DISEASE SPECIFIC DEATH RATE •PROPORTIONAL MORTALITY RATE •AGE SPECIFIC DEATH RATE	125. How much of the sample is included in 1.95 SD? •99% •95% •68% •65%
ANS (A)	ANS (B)
121. Which is the best index for burden of disease? •CASE FATALITY RATE •DISABILITY ADJUSTED LIFE YEARS •DEPENDENCE RATE •MORBIDITY DATA ANS (B)	126. If the correlation of height with age is given by the equation y=a + biopsy, what would be the nature of the graph? •STRAIGHT LINE •PARABOLA •HYPERBOLA •SIGMOID CURVE
122 How much athinyl astradiol does the	ANS (A)
122. How much ethinyl estradiol does the new low dose oral contraceptive pill contain? (IN MICROGRAMS) •20 •25 •30 •35	127. What is NOT true about a case control study? •GIVES ATTRIBUTABLE RISK •IS LESS EXPENSIVE •INVOLVES LESS SUBJECT •PROVIDES QUICK RESULTS
ANS (A) [brand name = femilon in india, CMDT 2000 pg 747]	ANS (A)
123. Among a 100 women with average Hb of 10 gm%, the standard deviation was 1, what is the standard error? •0.01 •0.1 •1	128. In a town of 36,000 people, there are 1200 live births, and 60 infant deaths. What is the IMR? •50 •25 •10 •5
•10	ANS (A)
ANS (B)	129. At what point in time is the population
124. In a particular trial, the association of lung cancer with smoking is found to be 40% in one sample and 60% in another. What is the best test to compare the results? •CHI SQUARE TEST •FISCHER TEST •PAIRED T TEST •ANOVA TEST	assessed for calculation of the crude death rate? •1ST JAN •1ST MAY •1ST JULY •31ST DEC ANS (C)
ANS (A)	

Medical Post graduation entrances

- 130. Which of these is NOT useful in the prevention of KFD?
- VACCINATION
- DEFORESTATION
- •PREVENTION OF ROAMING CATTLE
- •PERSONAL PROTECTION

ANS (B)

- 131. A study was undertaken to assess the effect of a drug in lowering serum cholesterol levels. 15 obese women and 10 non-obese women formed the 2 limbs of the study. Which test would be useful to correlate the results obtained?
- **•UNPAIRED T TEST**
- PAIRED T TEST
- •CHI SQUARE TEST
- •FISCHER TEST

ANS (B)

- 132. The incidence of carcinoma cervix in women with multiple sexual partners is 5 times the incidence seen in those with a single partner. Based on this, what is the attributable risk?
- •20%
- •40%
- •50%
- •80%

ANS (D)

- 133. What is the best determinant of the health status of a country?
- **•**COUPLE PROTECTION RATE
- •IMR
- •MMR
- **•CRUDE BIRTH RATE**

ANS (B)

- 134. Which of these is NOT a component of the human development index?
- •LIFE EXPECTANCY AT AGE ONE
- •EDUCATIONAL LEVEL
- •PER CAPITA INCOME
- •IMR

ANS (D)

- 135. Which of these is NOT a component of the PQLI?
- •IMR
- •LIFE EXPECTANCY AT ONE YEAR
- •MMR
- LITERACY RATE

ANS (C)

- 136. A study of BP is done on 100 healthy individuals aged 25-27 years. The result is a normal distribution with median BP of 120 mm Hg. What percentage of the subjects will have BP reading higher than 120?
- •25
- •50
- •75
- •100

ANS (B)

- 137. In which of these conditions is post exposure prophylaxis NOT useful?
- MEASLES
- RABIES
- •PERTUSSIS
- •HEPATITIS B

ANS (C)

- 138. Hb of less than what value is the cut off used by WHO guidelines to label an infant under 6 months of age as being anemic?
- •100 g/L
- •105 g/L
- •110 g/L
- •115 g/L
- ANS (D) Cut off for 6 months to 6 yrs is 110 gms/L. considering that answer could be 115 gms/L.
- 139. What are the amounts of calories and proteins received by a pregnant woman from the anganwadi worker?
- •300 CALS, 15 GM PROTEIN
- •500 CALS, 15 GM PROTEIN

Medical Post graduation entrances

- •300 CALS, 25 GM PROTEIN •500 CALS, 25 GM PROTEIN
- ANS (D) pg 400 park
- 140. The incidence of malaria in an area is 20,20, 50, 56,60,5000,678,898,345,456. Which of these methods is the best to calculate the average incidence?
- ARITHMETIC MEAN
- **•**GEOMETRIC MEAN
- •MEDIAN
- MODE
- ANS (C)
- 141. 6 yr old child, has history of birth asphyxia, does not communicate well, has slow mental and physical growth, does not mix with people, has limited interests, gets wildly agitated if disturbed: diagnosis?
- AUTISTIC DISORDER
- HISTRIONIC PERSONALITY
- •ADHD ATTENTION DEFICIT DISORDER
- SCHIZOPHRENIA
- ANS (A)
- 142. man feels that his nose is too long; friends feel otherwise. He has consulted 3 plastic surgeons but all have refused to treat him. He suffers from what condition?
- •HYPOCHONDRIASIS
- SOMATISATION
- MUNCHAUSEN SYNDROME
- **•DELUSIONAL DISORDER**
- ANS (D)
- 143. In a patient with no significant previous history, no history of any drug intake and a normal ECG, what is the likely cause of palpitations, sweating and feeling of impending doom, each episode lasting about 10 minutes?
- •HYSTERIA

- PANIC ATTACK
- •AGORAPHOBIA
- •GENERALISED ANXIETY DISORDER

ANS (B)

- 144. A person on treatment with lithium for mood disorder presents with seizures, increased reflexes, epileptic fits. The patient also has a H/O severe gastroenteritis. On investigating the serum lithium was found to be 1.95mEq/L . This patient is most likely to be suffering from ?
- SEVERE DEHYDRATION
- •LITHIUM TOXICITY
- •EPILEPSY
- •MANIC EPISODE

ANS (B)

- 145. A 25 yr old female was brought to the casualty after she allegedly attempted suicide, her wrists are slashed. She has a past H/O difficulty in maintaining interpersonal relationships and also recurrent mood fluctuation episodes. What is the most likely diagnosis?
- •DEPRESSION
- **•BORDERLINE PERSONALITY DISORDER**
- HISTRIONIC PERSONALITY
- SCHIZOPHRENIA

ANS (B)

- 146. A 70 yr old man presents with a H/O prosopagnosia, loss of memory, 3rd person hallucinations since 1 month. On examination deep tendon reflexes are increased, mini mental state examination score is 20/30. what is the most likely diagnosis?
- DISSOCIATED DEMENTIA
- •SCHIZOPHRENIA
- •MULTI INFARCT DEMENTIA
- •ALZHEIMERS DISEASE

Medical Post graduation entrances

ANS (C)

click here(new window will)

147. What is the investigation of choice for a parameningeal rhabdomyosarcoma?

- •CECT
- CSF CYTOLOGY
- •MRI
- •SPECT

ANS (C) [corrected]

148. What is the investigation of choice for neuroendocrine tumors?

- •ENDOSCOPIC USG
- •SPECT
- •RADIONUCLIDE STUDY
- •MRI

ANS (C)

149. What is the investigation of choice for screening for renovascular hypertension with bilateral renal artery stenosis?

- •DUPLEX DOPPLER STUDY
- •CAPTOPRIL ENHANCED RADIONUCLIDE SCAN
- •USG
- MR ANGIOGRAPHY

ANS (A)

150. What is the next investigation to be done in a case with recurrent hemoptysis, normal CXR, production of purulent sputum?

- SPIRAL CT
- •HRCT
- •MRI
- BRONCHOSCOPY

ANS (B)

<u>discuss problems/tips at AIPPG message</u> <u>board</u> 151. What is the diagnosis in a woman who has scarring alopecia, thinning of nails, hyper-pigmented patches over the leg?

- •LICHEN PLANUS
- PSORIAISIS
- **•**SECONDARY SYPHILIS
- DERMATOPHYTOSIS

ANS (A)

152. Acne vulgaris involves which one of the following?

- PILOSEBACEOUS GLANDS
- •ECCRINE GLANDS
- APOCRINE GLANDS
- •SEBACEOUS GLANDS

ANS (A)

153. A patient diagnosed with psoriasis was put on treatment with high dose dexamethasone for 2 weeks. The patient stopped treatment after which he develops high-grade fever and generalized pustular lesions all over his body. The most likely diagnosis is that of?

- SEPTICAEMIA
- DRUG REACTION
- •PUSTULAR PSORIASIS
- **•SECONDARY BACTERIAL INFECTION**

ANS (C)

154. What is the rx of choice for hyperparathyroidism?

•REMOVAL OF THE HYPERPLASTIC GLAND

- •REMOVAL OF ALL 4 GLANDS
- •RADICAL PARATHROIDECTOMY
- •3 AND ½ PARATHYROIDECTOMY

ANS (B) Bailey 738

Medical Post graduation entrances

- 155. which gastric surgery will result in the least degree of bilious vomiting, dumping and diarrhea?
- •TRUNCAL VAGOTOMY AND PYLOROPLASTY
- **•TV AND ANTRECTOMY**
- •HSV
- GASTROJEJUNOSTOMY

ANS (C)

- 156. 20 year old male presents with massive hematemesis. Gives history of taking some drugs for fever for the past 2 weeks. What is the likely diagnosis?
- •ACUTE PEPTIC ULCERATION DUE TO NSAIDS
- •EROSIVE GASTRITIS
- **•ESOPHAGEAL EROSION**
- **•ESOPHAGEAL VARICES**

ANS (d)

- 157. what is NOT true in a case of urethral injury?
- •RARE IN WOMEN
- •IMMEDIATE CATHETERISATION INDICATED
- •POSTERIOR URETHRAL INJURY OCCURS IN FRACTURE PELVIS •BLOOD AT URINARY MEATUS IS
- **DIAGNOSTIC**

ANS (B)

- 158. what is the likely source of hematuria that is persisting for the past 3 days, with red cell casts evident upon urinalysis?
- •BLADDER
- •URETHRA
- KIDNEY
- •URETER

ANS (C)

- 159. Treatment of choice for pleomorphic adenoma?
- SUPERFICIAL PAROTIDECTOMY
- •ENUCLEATION
- **•**DEEP PAROTIDECTOMY
- RADICAL PAROTIDECTOMY

ANS (A)

- 160. What is the most effective rx for a warthins tumor?
- SUPERFICIAL PAROTIDECTOMY
- DEEP PAROTIDECTOMY
- ENUCLEATION
- RADIOTHERAPY

ANS (A)

- 161. What is the Rx for a stage I testicular tumor?
- HIGH ORCHIDECTOMY
- •HIGH ORCHIDECTOMY PLUS RT
- SCROTAL ORCHIDECTOMY
- BILATERAL ORCHIDECTOMY

ANS (B)

- 162. Ameloblastoma of the mandible is most likely to involve which of the following locations?
- •AT SYMPHYSIS MENTI
- •MOLAR REGION OF MANDIBLE
- •IN RELATION TO UPPER 2ND MOLAR
- **•IN RELATION TO INCISORS**
- ANS (B) May involve third molar region extending into coronoid process, body and angle of mandible. Less frequently ant part of mandible is involved. Presents mostly in 4th or 5th decade, slow growing, painless unless infected, locally invasive within bone and soft tissue and should be excised with a 1 cm margin. Does not metastasize to LN but does so to lung esp. after incomplete removal. They are not radiosensitive.

Medical Post graduation entrances

163. What is the most common tumor involving the mandible?

- •OSTEOSARCOMA
- AMELOBLASTOMA
- •LYMPHOMA
- SQUAMOUS CELL CARCINOMA

ANS (B) Bailey p.598

164. What is the rx for a cancer lateral border of tongue with lower neck lymph node secondaries?

- RADICAL NECK DISSECTION
- SUPRAOMOHYOID DISSECTION
- SUPRAHYOID NECK DISSECTION
- •TELETHERAPY

ANS (A)

165. What is the rx of choice for an old man who has reflux of foul smelling food?

- CRICOPHARYNGEAL MYOTOMY
- SAC REMOVAL
- •LASER EVAPORATION
- •MYOTOMY WITH SAC EXCISION

ANS (D)

166. What is the rx for a 4 x 6 mm dysgerminoma in a 12 year old girl?

- RIGHT CYSTECTOMY
- •RIGHT OOPHORECTOMY
- •TAH WITH BSO
- BILATERAL OOPHORECTOMY

ANS (A)

167. What is NOT true about a varicocele?

- •MORE COMMON ON THE RT SIDE
- ASSOCIATED WITH INFERTILITY
- •LEFT VARICOCELE CAN BE A LATE SIGN OF A TUMOR IN AN ELDERLY MAN
- •10% CASES ARE BILATERAL

ANS (A)

168. What is NOT true about torsion of the testes?

- •ABSENCE OF FLOW ON DOPPLER CLINCHES DIAGNOSIS
- •PRESENCE OF PYURIA ASSISTS THE DIAGNOSIS
- •THE OPPOSITE SIDE TESTES SHOULD BE FIXED
- •RAISING THE TESTES WORSENS THE PAIN

ANS (B)

169. What is NOT true about congenital PUJ obstruction?

•DUE TO COMPRESSION BY AN ABERRANT VESSEL THAN DUE TO INTRINSIC CAUSES

•RETROGRADE PYELOGRAPHY IS USEFUL TO FIND SITE OF OBSTRUCTION •WHITAKERS FORMULA IS USEFUL FOR CLASSIFICATION AND RX ASSESSMENT •ANTE NATAL DIAGNOSIS IS POSSIBLE

ANS (A)

In child hood congenital malformations including marked narrowing of the ureteropelvic junction, anomalous retrocaval location of the Ureter and posterior urethral valves predominate. So intrinsic cause is more common than vascular aberrations. Harrison 14 th 1574

170. What is best for the diagnosis of a firm hard mobile nodule in the right breast of a post menopausal woman?

- •FNAC
- **•**EXCISION BIOPSY
- •MAMMOGRAPHY
- NEEDLE BIOPSY

ANS (B)

Medical Post graduation entrances

FNAC alone can give false negetives, FNAC + mammography can inprove sensitivity.FNAC is use to diagnose cystic mass not hard mobile mass.

171. Which should NOT be done in a testicular tumor?

- HIGH INGUINAL ORCHIDECTOMY
- •HIGH INGUINAL ORCHIDECTOMY WITH CHEMOTHERAPY
- •HIGH INGUINAL ORCHIDECTOMY AND RT
- •TRANSCROTAL BIOPSY FOR TISSUE DIAGNOSIS

ANS (D)

172. what is NOT likely to be the cause of stridor occuring 2 hours after a thyroidectomy?

- •HYPOCALCEMIA
- •WOUND HEMATOMA
- •TRACHEOMALACIA
- •RLN INJURY BILATERALLY

ANS (A)

aippg.com

173. What is the likely cause of central cyanosis and oligemic lung fields in a neonate with a normal sized heart?

- •PULMONARY ATRESIA
- TOF
- •TGA
- •VSD

ANS (B)

174. A child has fever, jaundice, clay colored stools, biopsy suggests giant cell hepatitis; what is the clinical diagnosis?

- •VIRAL HEPATITIS
- •NEONATAL JAUNDICE AND EHBA

•NEONATAL JAUNDICE AND IHBA
•NON CIRRHOTIC PORTAL FIBROSIS

ANS (B)

175. What is the diagnosis in a case of 30 year old male with jaundice, unconjugated bilirubinemia, increased urine urobilinogen, urine bilirubin is negative, normal direct bilirubin, normal alk phos?

- •HEMOLYTIC JAUNDICE
- VIRAL HEPATITIS
- **•**OBSTRUCTIVE JAUNDICE

ANS (A)

176. What is the diagnosis in a 65 yr old with fever, flank pain, calculi with fat densities?

- •XANTHOMATOUS PYELONEPHRITIS
- •RENAL ABSCESS
- •CHRONIC PYELONEPHRITIS
- •TUBERCULOUS KIDNEY

ANS (A)

177. What is the likely diagnosis in a case with renal calcification, irregular bladder wall outline, and hematuria?

- •TUBERCULOSIS
- SCHISTOSOMIASIS
- AMYLOIDOSIS
- •HUNNERS CYSTITIS

ANS (B)

178 .In INDIA sentinel surveillance is done for following diseases./conditions ,EXCEPT

- (a)Hepatitis B
- (b)Diarrhea
- (c)Acute Flaccid Paralysis
- (d)HIV.

Medical Post graduation entrances

ANS [B]

179. What is NOT true with regard to 'triple' stones?

- **•STRUVITE STONES ARE COMPOSED OF** TRIPLE PHOSPHATE
- •THEY ARE CALLED STAGHORN CALCULI WHEN THEY ARE FORMED IN THE **RENAL PELVIS**
- FORM IN ACIDIC URINE
- ASSOCIATED WITH UTI

ANS (C)

180. Tumor/mass lesion of the kidney with extension into the IVC, Gerotas' fascia is intact.all the following are true EXCEPT

- •IVC INVASION IS A CONTRAINDICATION FOR SURGERY
- CHEST X-RAY TO RULE OUT PULMOARY METS
- •PRE-OP RADIOTHERAPY ISNOT **INDICATED**
- •PRE-OP BIOPSY IS NOT INDICATED

ANS (A)

181. Which of these is a criterion for conservative rx in a ureteric calculus?

- •INFECTION AND HYDRONEPHROSIS **PRESENT**
- SIZE UNDER 6 MM
- •NO MOVEMENT FOR 2 WEEKS
- HIGHLY SYMPTOMATIC

ANS (B)

182. What is NOT true about a urinary bladder calculus?

- •PRIMARY STONES RARE IN INDIAN CHILDREN
- •TRANSURETHRAL REMOVAL IS POSSIBLE
- •MOST ARE RADIO OPAQUE
- •KUB CLINCHES THE DIAGNOSIS

ANS (A) [debashish, banglore; harsh, pune, imdad, sunil delhi]

183. What investigation should be done for a prostatic nodule in a 60 year old man?

- EXPRESSED PROSTATIC SECRETION **ANALYSIS**
- •CT SCAN PELVIS
- •TRANSRECTAL USG
- •MRI

ANS (C)

184. What is NOT true about carcinoma

- CIRCUMCISION ANY TIME BEFORE PUBERTY IS 100% PROTECTIVE •ERYTHROPLASIA OF QUEYRAT IS **PREMALIGNANT**
- **•OCCURS IN UNHYGIENIC CONDITIONS** •PRESENTS WITH INGUINAL NODE **ENLARGEMENT IN 50% OF THE CASES**

ANS (A) Circumcision done at birth offers 100% protection but not afterwards.

185. Which type of malignancy occurs in longstanding multinodular goitre?

- PAPILLARY
- •FOLLICULAR
- ANAPLASTIC
- MEDULLARY

ANS (B)

186. Which condition may feature pulsatile varicose veins?

- TRICUSPID REGURGITATION
- DEEP VEIN THROMBOSIS
- •KLIPPEL TRENAUNAY SYNDROME
- •RIGHT VENTRICULAR FAILURE

ANS (C)

187. What may cause local gigantism with varicosities?

Medical Post graduation entrances

- AV FISTULAE
- DEEP VEIN THROMBOSIS
- ACROMEGALY
- •OSTEOSARCOMA

ANS (A)

188. All the following are used as sclerosing agents EXCEPT

- ALCOHOL
- ACETIC ACID
- CRYSOLATE
- POLYDIOCONOL

ANS (B)

189. Pelviureteric obtruction on the left side in a 33 year old male who presents with fever and infection. All the following are correct EXCEPT

- •DISMEMBERING PYLOPLASTY IS THE TREATMENT OF CHOICE
- •ENDOSCOPIC PYLOPLASTY IS
- CONTRAINDICATED
- •MOST COMMMON CAUSE IS AN ABBERANT VESSEL
- •TUBERCULOSIS CAN BE A CAUSE

ANS (??)

190. A 60 yr old hypertensive comes with abdominal pain, fusiform dilatation of the abdominal aorta. What could be the most probable etiology

- •MARFANS SYNDROME
- •SYPHILIS
- ATHEROSCLEROSIS
- **•CYSTIC MEDIAL NECROSIS**

ANS (C)

191. which of these is most often secreted by a pheochromocytoma?

•EPINEPHRINE

- NOREPINEPHRINE
- •DOPAMINE
- •SEROTONIN

ANS (B)

192. In a surgery ward WHAT the best method of prevention of post op wound infection in the patients and hence preventing their spread to other patients?

•HAND WASHING PRIOR TO AND IN BETWEEN PATIENT EXAMINATION AND DRESSINGS

- •FUMIGATION OF THE WARD
- •CLEANING OF THE FLOOR WITH CERAMIDE
- VANCOMYCIN PROPHYLAXIS

ANS (A)

193. What is the preferred rx for a solitary thyroid nodule?

- •HEMITHYROIDECTOMY
- TOTAL THYROIDECTOMY
- SUBTOTAL THYROIDECTOMY
- •ENUCLEATION

ANS (A)

194. All of the following pass behind ischial spine except?

- **•OBTURATOR NERVE**
- •PUDENDAL NERVE
- •INTERNAL PUDENDAL VESSELS
- •NERVE TO OBTURATOR INTERNUS

ANS (A)

195. Injury to which nerve during a herniorrhaphy may cause paresthesia at the root of scrotum and base of penis?

- •ILIOINGUINAL
- •PUDENDAL
- •GENITOFEMORAL
- •ILIOHYPOGASTRIC

Medical Post graduation entrances

ANS (A)

196. Which of these statements regarding the kidney is NOT correct?

•RT. KIDNEY IS PREFERRED TO THE LEFT FOR TRANSPLANTATION
•RT. KIDNEY IS AT A LOWER LEVEL THAN THE LEFT
•RT KIDNEY IS RELATED TO THE DUODENUM IN THE ANTEROMEDIAL ASPECT
•RT RENAL VEIN IS SHORTER THAN THE

ANS (A)

197. All of the following enzyme deficiencies EXCEPT ONE may cause lens opacities and mental retardation in a child?

- GALACTOKINASE
- •GALACTOSE UDP 1 TRANSFERASE
- •GALACTOSE 4 EPIMERASE
- •LACTASE

ANS (D)

198. Dietary fibers are degraded by colonic bacteria to form which of the following?

- BUTYRATES
- •GLYCEROL
- **•SUCROSE**
- •FREE RADICALS

ANS (A)

199. what is the possible cause for gout in a patient who has a glucose-6-phosphatase deficiency?

- •INCREASED SYNTHESIS OF PENTOSES
- •INCREASED ACCUMULATION OF SORBITOL
- •INCREASED SYNTHESIS OF GLYCEROL
- •DECREASED FUNCTION OF KREBS CYCLE

ANS

200. Consider a chain reaction where the sequence of events is: S1
=====>S2=====>S3=====>S4,
converts to P1, converts to P2. the sequential enzymes at these 3 reactions are EA, EB and EC respectively; also consider the following information: enzyme EA has a positive feedback; enzyme EB has a negative feedback. If enzyme EC is absent.,then which of the following is true ??

- **•S1 ACCUMULATES**
- •S2 ACCUMULATES
- •P1 ACCUMULATES
- •P2 ACCUMULATES

ANS (B)

VISIT MESSAGE BOARD TO DISCUSS QUESTIONS

most authentic papers AIIMS only at www.aippg.com

Send papers or questions at contribute@aippg.com

Your name will be fully acknowledged.

med PG entrance made easy

with best wishes from

©AIPPG.COM Inc 2002

AIIMS MAY 2001 PG EXAMINATION QUESTIONS

- 1) A 65 year old female Kamala gives the history of severe unilateral headache on the right side and complains of blindness since 2 days .On examination there is a thick cord like structure on the lateral side of the head. The ESR is 80 mm/Hr in the first hour. The most likely diagnosis is
- a) Temporal arteritis b) Migraine c) cluster headache d) sinusitis

Ans (a)

- 2) A 60 year old man complaining of chest pain since 6 hrs is diagnosed as acute MI. Angiography showed the involvement of anterior descending branch of left coronary artery The most probable site of involvement is
- (a) Anterolateral b) Posterior c) Inferior d) Septal

Ans (a)

- 3) Pulmonary Kerley B lines are seen in all the following except
- (a) Pulmonary edema b) Mitral valve disease c) Interstitial fibrosis d) Broncho nb alveolar Ca

Ans (d)

- 4) Infective endocarditis is least likely to occur in
- (a) ASD b) Small VSD c) MVP d) TOF

Ans (a)

- 5)In a patient with chronic AF with a regular beat of 60/min, the most probable cause is
- a) sleep b) digitalis toxicity c) Sino nodal blockd) Hypothyroidism

Ans (b)

6)An HIV positive female has an indurated ulcer over the tongue. Laboratory findings show growth in cornmeal agar at 20 Degrees, microscopy showing hyphae and growth in human serum at 37 degrees show budding yeasts. The probable cause is

a)Candida albicansb)Histoplasmosisc)Blastomycosisd) Coccidiodomycosis

Ans (a)

- 7) Kallu, a 30 year old man, presented with subcutaneous itchy nodules over the left iliac crest. On examination, they are firm, non tender and mobile .Skin snips contain microfilaria and adult worms of
- a) Loa Loa b) Onchocerca volvulus c) Brugia malayi d) Mansonella perstans

Ans (b)

- 8)In an ICU patient on invasive monitoring, all are causes of bacterial sepsis except
- a)Orotracheal intubation b)Intra arterial line c)Humidified air d)Central venous catheter

Ans (c)

- 9) In Polycythemia vera, all the following are seen except
- a) thrombocytopenia b) increased GI bleed c) thrombosis d) Transient visual loss

Ans (a)

- 10) A stem cell disorder affecting all the 3 cell lines platelets, RBC's and leucocytes is
- a) Hemolytic anemia b) Paroxysmal cold haemoglobinuria c) PNH d) Blackfan Diamond syndrome

Ans (c)

- 11) In beta thalassemia, there is
- a) increase in Beta chain, decrease in Alpha chain
- b) decrease in Beta chain, increase Alpha chain
- c) decrease in Beta chain, decrease Alpha chain
- d) Increase in Beta chain, increase Alpha chain

Ans (d)

- 12) Non caseating granulomas are seen in all the following except
- a) Tuberculosis b) Byssinosis c) Hodgkin's Lymphoma d) Metastatic carcinoma of lung

Ans (a)

13) All are paraneoplastic syndromes except

a) cerebellar degeneration b) Progressive Multifocal leukoencephalopathy c) Amyotropic lateral sclerosis d) Opsoclonus myoclonus

Ans (c)

14) In Burkitts lymphoma, translocation seen is

a) 12-14 translocation b) 8-14 translocation c)

Ans (b)

15) Ingestion of arsenic causes

a) Hepatic Cab) Hepatic adenomac) Noncirrhotic portal fibrosisd) Hepatic cirrhosis

Ans (c)

16) In malignant hypertension, hyperplastic angiitis is seen in all except

a) Peripancreatic fat b) Kidney c) Heart d)
Periadrenal fat

Ans (c)

17) In a chronic smoker, a highly malignant, aggressive and metastatic lung carcinoma is

a) Squamous cell Carcinoma b) Small cell Carcinoma c) Adenocarcinoma d) Large cell Carcinoma

Ans (b)

18) All are true about Neisseria gonorrhea except

a) Gram positive cocci b) causes stricture urethra

c) Involves seminal vesicles and spreads to epididymis d) drug of choice is Ceftriaxone

Ans (a)

19) A 30 year old male, Kallu, with a history of sexual exposure comes with a painless indurated ulcer over the penis with everted margins. The diagnosis is

a) Syphilis b) Chancroid) LGV d) Granuloma inguinale

Ans (a)

20) All are features of peripheral neuritis in a patient with Hansens Disease except

a) Predominant sensory involvementb)Decreased tendon reflexesc) Mutilationsd)

Ans (b)

21) A 32 year old male, Kallu, who recently visited a sea coast presented with an ulcer over the left leg. The probable cause is

(a) Pasturella multocida b) Micrococcus halophilus c) Vibrio vulnificus d)

Ans (a)

22) An 8 year old boy, Kallu, is brought to the casualty with a history of consuming something while playing outside in a play ground. On examination, there was altered sensorium, hyperpyrexia, dilated pupils. Most probable cause is

a) Dhatura poisoning b) Organophosphorus poisoning c) Parthenium poisoning d) Barbiturate poisoning

Ans (a)

23) All the following viruses cause stomach and colon cancer except

a) H pylori b) EB virus c) HBV d) HIV

Ans (c)

24) Which of the following is pathognomonic of renal disease

a) Hyaline casts b) coarse granular casts c) cystine oxalate crystals d) epithelial cells

Ans (c)

25) Hypoglycemia is seen in

a) Acromegaly b) Cushings syndromec) Hypothyroidismd) Hypopitutarism

Ans (d)

26) A 76 year old male comes with a history of frequent falls and difficulty in looking downwards and laterally. The diagnosis is

a) Alzheimer's disease b) Supranuclear palsy c) Amyotropic lateral sclerosis d) Oculomotor nerve palsy

Ans (b)

- 27) The commonest side effect of cisplatin in a patient using it for esophageal carcinoma is
- a) ATN b) Thrombocytopenia c) Hepatic failure d) Cardiomyopathy

Ans (a)

- 28) The most common late CNS complication of HIV is
- a) Dementia b) Ataxia c) Seizures d) Delirium

Ans (a)

- 29) In a patient with acute liver failure, the best prognostic indicator is
- a) Serum albumin b) Serum AFP c) Serum bilirubin d) Factor V estimation

Ans (d)

- 30) The commonest hepatotropic virus causing increased chronic carrier state is
- a) HEV b) HAV c) HBV d) HCV

Ans (d)

- 31) Regarding Addisonian pigmentation, all are true except
- a) involves moles and scars
 b) involves palmar creases
 c) does not involve oral mucosa
 d) involves sole pads

Ans (c)

- 32) In an HIV positive patient with tuberculosis, all are true except
- a) decreased cavitation b) increased sputum positivity c) highly variable tuberculin test d) decreased fibrosis

Ans (b)

33) In essential hypertension, changes seen in the heart are

a) cardiac cell hyperplasia b) cardiac cell hypertrophy c) increase in the mitochondrial number d)

Ans (b)

- 34) In a 32 year old male presenting with the following blood chemistry: Na⁺ 135, K⁺ 5.0, HCO₃⁻ 14.0, Cl⁻ 116, PO₄ 5.0, SO₄ 5.0, Mg 2.0, Ca 8.0, the anion gap is
- a) 10 b) 15 c) 13 d) 20

Ans (a)

- 35) Pyramidal tract involvement with absent ankle jerk is seen in
- a) Frederick's ataxia b) Subacute combined degeneration of the spinal cord c) Lathyrism d) Tabes dorsalis

Ans (b)

- 36) A patient with BHP underwent TURP and developed altered sensorium. The cause is
- a) Hyponatremia b) Hypernatremia c) Hypomagnesemia d) Hypokalemia

Ans (a)

- 37) A patient of BHP underwent TURP under bupivacaine spinal anesthesia. One hour later, he developed nausea, vomiting and altered sensorium. The cause possibly is
- a) Hypernatremia b) Water intoxication c) Bupivacaine overdose d) Rupture Bladder

Ans (b)

- 38) Neuroblastoma differs from Wilm's tumor radiologically by all except
- a) same location b) intraspinal extension c) calcification d) aorta and IVC are not eroded but pushed aside

Ans (d)

39) A 60 year old male, Kallu, on CT scan was found to have a solid tumor involving the inferior vena cava and renal vein. The tumor was within the Gerota's fascia. All the following can be done except

a) chest X-ray to rule out pulmonary metastasis b) pre-operative radiotherapy is not favorable c) IVC invasion is inoperable d) pre-operative biopsy is not indicated

Ans (c)

- 40) A male patient, Kamal, aged 50 years presents with gradually progressive hard scrotal swelling on the right side. All the following can be done except
- a) inguinal exploration b) chest Xray to rule out pulmonary metastasis c) CT abdomen d) biopsy through the scrotal skin

Ans (d)

- 41) Orhcidectomy is done in all the following except
- a) male breast cancer b) filarial epididymoorchitis c) seminoma testes d) prostate cancer

Ans (b)

- 42) The treatment of choice in congenital hydrocele is
- a) Eversion of the sac b) Excision of the sac c)Herniotomy d) Lord's procedure

Ans (c)

- 43) In a patient with pheochromocytoma, all the following are seen except
- a) diarrhea b) orthostatic hypotension c) episodic hypertension d) weight gain

Ans (d)

- 44) Splenectomy is done in all the following except
- a) splenic abscess b) hereditary spherocytosis c) sickle cell anemia d) myelofibrosis

Ans (c)

45) A patient with recurrent attacks of cholelithiasis had, on ultrasound examination, a dilated CBD of 1 cm. The next best line in management is

a) ERCP b) PTC c) intravenous cholangiogram

d) cholecystostomy

Ans (a)

- 46) A 40 year old male, Kallu, a chronic alcoholic, diagnosed as cirrhosis presents with a lump in the right lobe of the liver. Serum AFP levels are not elevated. The diagnosis is
- a) fibrohyperplasia
 b) hepatocellular carcinoma
 c) hepatocellular adenoma
 d)secondary from carcinoma colon

Ans (a)

- 47) A 60 year old male diagnosed to have carcinoma stomach had, on CT scan of the abdomen, a mass measuring 4x4 cm in the antrum with involvement of celiac nodes and right gastric nodes. The management of choice is
- a) palliative b) subtotal gastrectomy c) total gastrectomy d) chemotherapy and radiotherapy

Ans (b)

- 48) A 70 year old male, Kamal, presents with lower GI bleed for the last 6 months. On sigmoidoscopic examination, there is a hard non-obstructing mass of 4 cms about 3 cms above the anal verge. The treatment of choice is
- a) anterior resection b) abdominoperineal resection c) defunctioning anastomosisd) colostomy

Ans (b)

- 49) A 14 year old girl, Salu, a regular swimmer presents with sudden onset of pain abdomen, abdominal distension and fever of 39⁰, but without obliteration of the liver dullness. The diagnosis is
- a) ruptured typhoid ulcerb) ruptured ectopicpregnancyc) primary bacterial peritonitisd)UTI with PID

Ans (c)

- 50) Left sided pulmonary hypertension is best treated by
- a) splenectomy b) central spleno-renal shunt c) portocaval shunt d) distal lienorenal shunt

Ans (b)

- 51) A 28 year old male, Mallu, a chronic alcoholic, presents with sudden onset of epigastric pain that is radiating to the back. All the following can be seen except
- a) hypocalcemia b) increased serum amylase c) low serum lipase d) increased LDH

Ans (c)

- 52) A 28 year old male patient is brought to the casualty with severe hypotension following a car accident. On examination no external bleed or injuries are seen. The cause of hypotension is possibly
- a) intrathoracic and abdominal bleed b) fracture rib c) intracranial bleed d) neurogenic shock

Ans (a)

- 53) On prenatal ultrasound examination, the diagnostic feature of congenital diaphragmatic hernia is
- a) absence of gas bubble under the diaphragm b) mediastinal shift with normal heart axisc) peristalsis in the thoracic cavity d) a cyst behind the left atrium

Ans (c)

- 54) A 40 year old male, Kallu, a chronic smoker, presents with claudication and a medial leg ulcer. For the past one month, he gives a history of rest pain. All the following can be used to relieve the rest pain except
- a) Omentoplexy b) conservative amputation c) lumbar sympathectomy d) femoropopliteal bypass

Ans (c)

- 55) A male patient aged 30 years following a road traffic accident presents with fracture of 4^{th} to 10^{th} ribs and respiratory distress. He is diagnosed to have flail chest and PaO_2 is < 60%. The treatment of choice is
- a) fixation of ribs b) strapping of the chest c) IPPV with oral intubation d) tracheostomy

Ans (c)

- 56) A post-operative patient presents with duodenal leak and peritonitis with massive contamination. The appropriate management of choice is
- a) duodenostomy + feeding jejunostomy + peritoneal lavage b) total parenteral nutritionc) duodenojejunostomy d) four quadrant peritoneal lavage

Ans (a)

- 57) A 52 year old male executive is seen in the casualty with hypotension, vomiting bright red blood at home and in the hospital. There is no previous suggestive history. The estimated blood loss is around 2 liters. The diagnosis is
- a) esophageal varices b) gastritis c) duodenal ulcer d) Mallory-Weiss tear

Ans (c)

- 58) All are true about the right kidney except
- a) it is related to the duodenum b) it is lower than the left kidney c) the right renal vein is shorter than the left d) right kidney is preferred over the left for transplantation

Ans (d)

- 59) Grade IV esophageal varices, on barium swallow appears as
 - a) a thick band b) mucosal folds above the carina c) mucosal folds below the carina

d)

Ans (?)

- 60) A female patient presents with pigmentation of the lips and oral mucosa and colonic polyps. Her sister also has the same history. The diagnosis is
- a) Peutz-Jeghers' syndrome b) Carcinoid c) melanoma d) villous adenoma

Ans (a)

- 61) The commonest site of carcinoma prostate is
- a) Transitional zone b) Central zone c) Peripheral zone d) Anterior zone

Ans (c)

- 62) Dissociative sensory loss is seen with
- a) Tabes dorsalis b) Syringomyelia c)

Ans (b)

- 63) In a patient with raised IgA levels, the commonest finding is
- a) proteinuria b) GI bleed c) hematuria d) hypertension

Ans (c)

- 64) In a patient with choledochal cyst, bile diversion into the small intestine is contraindicated because of risk of
- a) malignancy b) recurrent cholangitis c) pancreatitis d) increased gall stones

Ans (a)

- 65) Thyrotoxicosis differs from malignant hyperthermia by
- a) muscle rigidity b) CPK c) hypothermia d)

Ans (b)

- 66) In a female with sudden onset of severe headache, on CT, a diagnosis of subarachnoid hemorrhage was made. The most common site of subarachnoid hemorrhage is
- a) subdural venous sinuses b) middle meningeal artery c) Berry aneurysm rupture d) basilar artery

Ans (c)

- 67) Chamavati, a 30 year old female from rural Assam with a history of chronic tobacco chewing since 15 years of age, presents with difficulty in opening the mouth. On oral examination, no ulcer is seen. The diagnosis is
- a) non-ulcerative carcinoma of buccal mucosa b) submucous oral fibrosis c)Temporomandibular joint arthritis

Ans (b)

68) A 40 year old female patient, Chamavati, presents with a lump that is gradually increasing in the parotid region. On oral examination, the tonsil was pushed medially. On biopsy,

pleomorphic adenoma was diagnosed. The appropriate treatment is

a) Superficial parotidectomy b) Lumpectomy c) Enucleation d) Conservative total dissection

Ans (a)

- 69) A female patient, 45 years of age, with a family history of breast carcinoma showed diffuse microcalcification on mammography. On biopsy, intraductal carcinoma in situ was found. The appropriate management is
- a) simple mastectomy b) quadrantectomy c) radical mastectomy with axillary sampling d) chemotherapy with CMF regime

Ans (c)

- 70) Tram track appearance on CT scan of the head is seen in
- a) Sturge Weber syndrome b) von Hippel Lindau disease c) Tuberous sclerosis d) neurofibroma

Ans (a)

- 71) A patient presents with minimal pleural effusion on the right side. The best method to detect this would be
- a) right side chest Xray b) Left sided chest Xrayc) Left lateral decubitus chest Xrayd) Right lateral decubitus chest Xray

Ans (d)

- 72) A 40 year old farmer with a history of recurrent attacks of porphyria complains of itching when exposed to the sun and maculopapular rash on sun-exposed areas. His symptoms are exaggerated in the summer. The diagnosis is
- a) Seborrheic dermatitis b) Contact dermatitis c) Psoriasis d) Porphyria cutanea tarda

Ans (d)

73) An 8 year old boy presents with a well defined annular lesion over the buttock with central scarring that is gradually progressing over the last 8 months. The diagnosis is

a) annular psoriasis b) lupus vulgaris c) tinea corporis d)

Ans (b)

- 74) In adult polycystic kidney, all are true except
- a) Cysts are seen in the liver, spleen and the pancreas b) Hematuria occurs
- c) Hypertension is rare d) Autosomal dominant transmission is seen Ans (c)
- 75) In thymoma, all are seen except
- a) red cell aplasia b) hyperalbuminemia c) hypogammaglobulinemia d) myasthenia gravis

Ans (b)

- 76) An adult presents with oval scaly hypopigmented macules over the chest and the back. The diagnosis is
- a) Leprosy b) Lupus vulgaris c) Pityriasis versicolor d) Lichen planus

Ans (c)

- 77) The characteristic nail finding in lichen planus is
- a) pitting b) pterygium c) Beau's lines d) Hyperpigmentation of the nails

Ans (b)

- 78) In an 8 day old child with no history of consanguinity in the parents, the mother reports blisters and peeling off of the skin at the site of handling and pressure. There was a similar history in the previous child which proved to be fatal. The diagnosis is
- a)Bullous pemphigoid b) Congenital syphilis c) Congenital epidermolysis bullosa d)etterer-Siwe disease

Ans (b/d)

- 79) The most common complication of hypermature sclerotic cataract is
- a) dislocation of the lens b) phakomorphic glaucoma c) uveitis d)

Ans (a)

- 80) A 14 year old boy complains of pain during reading. On examination, his both eyes are normal and vision with non Snellen's reading is 6/5. He still complains of pain on occluding one eye. The diagnosis is
- a) myopia b) pseudomyopia c) hyperopia d) emmetropia

Ans (b)

- 81) A 16 year old boy complains of pain in the right eye. After refractometry, he was prescribed a + 3.5 D sphere lens. The cover test is normal. There is no heterophoria. The diagnosis is
- a) organic amblyopia b) anisometric amblyopia
- c) emmetropic amblyopia d) toxic amblyopia

Ans (?)

- 82) A patient complains of pain in both eyes with congestion, blurring of vision, photophobia and mucopurulent discharge since one day. Many cases have been reported from the same community. The causative agent is probably
- a) adenovirus b) enterovirus 70 c) herpes simplex d)

Ans (b)

- 83) A male patient with a history of hypermature cataract presents with a 2 day history of ciliary congestion, photophobia, blurring of vision and on examination has a deep anterior chamber in the right eye. The left eye is normal. The diagnosis is
- a) phakomorphic glaucoma b) phakolytic glaucoma c) phakotoxic glaucoma d)phakoanaphylactic uveitis

Ans (d)

- 84) A 60 year old male patient operated for cataract 6 months back now complains of floaters and sudden loss of vision. The diagnosis is
- a) vitreous hemorrhage b) retinal detachment c) central retinal artery occlusion d) cystoid macular edema

Ans (a)

85) A 12 year old boy presents with recurrent attacks of conjunctivitis for the last 2 years with

intense itching and ropy discharge. The diagnosis is

a) vernal conjunctivitis b) phlyctenular conjunctivitis c) trachoma d) viral conjunctivitis

Ans (a)

- 86) A 25 year old lady presents with severe sudden onset of pain, corneal congestion, photophobia and deep anterior chamber in the right eye. The left eye is normal. Xray pelvis shows sacroiliitis. The diagnosis is
- a) anterior uveitis b) posterior uveitis c) intermediate uveitis d) scleritis

Ans (a)

- 87) A 30 day old neonate was presented with a history of photophobia and excessive lacrimation. On examination, both the lacrimal duct systems are normal, but there was a large cornea and corneal haziness. The diagnosis is
- a) megalocornea b) keratoconus c) congenital glaucoma d) Hunter's syndrome

Ans (c)

- 88) In high spinal anesthesia, seen are
- a) hypotension and bradycardia b) hypotension and Tachycardia c) hypertension and bradycardia d) hypertension and tachycardia

Ans (a)

- 89) A patient selected for surgery who was induced with thiopentone i.v through one of the antecubital veins complains of severe pain of the whole hand. The next line of management is
- a) give i.v propofol through the same needle b) give i.v ketamine through the same needle c) give i.v lignocaine through the same needle d) leave it alone

Ans (c)

- 90) A patient who was on aspirin for a long period was selected for an elective surgery. What should be done?
- a) stop aspirin for 7 days b) infusion of fresh frozen plasma c) infusion of platelet concentrate

d) go ahead with the surgery maintaining adequate hemostasis

Ans (a)

- 91) A patient in the ICU was on invasive monitoring with intraarterial cannulation through the right radial artery for the last 3 days. Later, he developed swelling and discoloration of the right hand. The next line of management is
- a) stellate ganglion block b) brachial block c) radial nerve block on the same side d) application of lignocaine jelly over the site

Ans (a)

- 92) A 3 year old child with severe sensorineural deafness was prescribed hearing aids, but shows no improvement. The next line of management is
- a) cochlear implantb) fenestration surgeryc) stapes mobilizationd)

Ans (a)

- 93) A 4 year old girl diagnosed as having multiple juvenile papillamotosis of the larynx presents to the casualty with mild respiratory distress. The next line of management is
- a) tracheostomy b) microlaryngoscopy c) broad spectrum antibiotics d) systemic steroids

Ans (b)

- 94) A 28 year old female presents to the casualty with gradually increasing respiratory distress since 4 days. She gives history of hospitalization and mechanical ventilation with orotracheal intubation for 2 weeks. Now, she was diagnosed as having severe tracheal stenosis. The next line of management is
- a) tracheal resection and end to end anastomosis
- b) tracheal dilatation c) systemic steroids
- d)laser excision and stent insertion

Ans (d)

95) A 30 year old male, following excision of the 3rd molar for dental caries presents with trismus, fever of 39.5⁰ and swelling pushing the tonsil medially and spreading laterally posterior to the middle sternocleidomastoid. The diagnosis is

a) parapharyngeal abscess b) retropharyngeal abscess c) Ludwig's angina d) submental abscess

Ans (a)

- 96) A 20 year old male, following a road traffic accident was brought to the casualty. His right leg is shortened, internally rotated and adducted. The diagnosis is
- a) fracture neck of femur b) anterior dislocation of the hip c) posterior dislocation of the hipd) trochanteric fracture of the femur

Ans (c)

- 97) An 8 year old boy presents with a gradually progressing swelling and pain since 6 months over the upper tibia. On Xray, there is a lytic lesion with sclerotic margins in the upper tibial metaphysis. The diagnosis is
- a) Osteogenic sarcoma b) Osteoclastoma c) Brodie's abscess d) Ewing's sarcoma

Ans (c)

- 98) An 8 year old boy with a history of fall from 10 feet height complains of pain in the right ankle. Xrays taken at that time are normal without any fracture line. But after 2 years, he developed a calcaneovalgus deformity. The diagnosis is
- a) undiagnosed malunited fracture b) avascular necrosis talus c) tibial epiphyseal injury

Ans (c)

- 99) A 6 year old boy has a history of recurrent dislocation of the right shoulder . On examination, the orthopedician puts the patient in the supine position and abducts his arm to 90 degrees with the bed as the fulcrum and then externally rotates it but the boy does not allow the test to be performed. The test done by the orthopedician is
- a) apprehension test b) sulcus test c)

Ans (a)

- 100) Regarding bone remodelling, all are true except
- a) osteoclastic activity at the compression site b) osteoclastic activity at the tension site c) osteoclastic activity and osteoblastic activity are

both needed for bone remodelling in cortical and cancellous bones d) osteoblasts transforms into osteocytes

Ans (?)

- 101) A child is spinned around by his father by holding both hands. While doing this the child started crying and does not allow his father to touch his elbow. The diagnosis is
- a) pulled elbow b) radial head dislocation c) Annular ligament tear d) Fracture olecranon process

Ans (a)

- 102)The structures piercing the clavipectoral fascia are all except:
- a) Cephalic veinb) Thoraco acromial arteryc) Lateral pectoral nerved) Lateral pectoral artery

Ans (d)

- 103) Crossed oculomotor palsy is seen in occlusion of
- a) Anterior cerebral arteryb) Middle cerebral arteryc) Posterior cerebral arteryd) Superior cerebral artery

Ans (c)

- 104) Erection of penis is mediated by all the following except
- a) Nervi erigentes b) Pudendal nerve c) Sacral plexus d) Hypogastric plexus

Ans (d)

- 105) Active transport of chemicals across the cell membrane is mediated by:
- a) Channel proteinb) Carrier proteinc) G proteind) Na+- K+ ATPase.

Ans (b)

- 106) In a patient with respiratory rate of 14/min, tidal volume of 500 ml with a vital capacity 7000ml, the alveolar ventilation/minute is
- a) 2000 ml b) 4900ml c) 7000ml d) 7700ml.

Ans (b)

107) During sigmoidoscopy, if the rectum is inflated with gas, increased peristalsis is seen in

a) Whole intestine b) Distal colon c) Proximal colon d) Whole colon

Ans (?)

108) In an unacclimatised person suddenly exposed to cold, the physiological effect seen is

a) Hypertension b) Tachycardia c) Shift of blood from shell to core d) Non shivering thermogenesis

Ans (?)

109) Spuriously high BP is noted in all the following except

a) Obesity b) Thick calcified vessels c) Small cuff d) Auscultatory gap

Ans (a)

110) Cerebellar herniation presents with all the following except

a) Loss of consciousness b) Autonomic disturbances c) Neck stiffness d) Pupil dilatation

Ans (c)

111) Positive feedback is seen in all the following except

a) LH Surge b) Stimulation of the gastric secretion by histamine and gastrin c) thrombolytic activity in the coagulation cascade d) Entry of Ca into the sarcoplasmic reticulum

Ans (d)

112)Vitamin K is needed for the post translational modification of

a) Carboxylationb) Methylationc) Hydroxylationd) Transketolation

Ans (a)

113) Amber codon refers to

a) Initiating codon b) Mutant codon c) Stop codon d) Codon coding for multiple amino acids

Ans (?)

114) At physiological pH, the most stable amino acid is

a) Histidine b) Lysine c) Arginine d) Leucine

Ans (a)

115) In cystinuria, amino acids excreted are all the following except:

a) Ornithine b) Arginine c Lysine d) Histidine

Ans (d)

116) Dietary triglycerides are transported by

a) Chylomicrons b) LDL c) VLDL d) HDL

Ans (a)

117) In which of the following reaction, thiamine is not used

a) Alpha ketoglutarate to succinyl CoA b) Glucose to pentose c) Oxidative decarboxylation of Alpha keto amino acids d) Lactate to pyruvate

Ans (d)

118) In chromatography, mass movement of the substances is seen in

a) Electrophoresis b) Diffusion c) Osmosis d) Paper chromatography

Ans (a)

119) The type of chromatography in which proteins are bound to another substance is

a) Hydrophobic chromatography b) Absorption (Affinity) chromatography

Ans (b)

120) The end-product of citric acid cycle used in detoxification of ammonia in brain is

a) Oxaloacetate b) Alpha keto glutarate c) Succinate d) Citrate

Ans (b)

121) Right parietal lobe lesions cause all the following except

a) ideomotor apraxia b) Self neglect

Ans (?)

- 122) Investigation of choice for blood grouping in old blood stain on the cloth is
- a) Precipitin test b) Benzidine test c) Acid dilution test d) Hemin crystals

Ans (d)

- 123) Interleukin secreted by the macrophages stimulating lymphocytes is
- a) IL 1 b) INF Alpha c) TNF Alpha d) IL 6

Ans (a)

- 124) Following injection of lymphokines, the same class of immunoglobulins are produced. This is referred to as
- a) Clonal selection b) Class switching c) d)

Ans (a)

- 125) A patient receiving allopurinol requires dose reduction of
- a) 6 mercapto purineb) cyclophosphamidec)Azathioprined) Cimetidine

Ans (a)

- 126) An elderly hypertensive has diabetes mellitus and bilateral renal artery stenosis. The best management is
- a) Enalapril b) Verapamil c) Beta blockers d) Thiazides

Ans (a)

- 127) A female suffering from psychosis, taking phenothiazines now complains of sudden onset of high grade fever, muscle rigidity and altered sensorium. The diagnosis is
- a) Malignant hyperthermia b) Neuroleptic malignant syndrome c) Tardive dyskinesia d)akathesia

Ans (b)

128) A patient on cisapride for Barrets ulcer suffers from pneumonia. The physician prescribes

erythromycin. Which of the following is the correct statement

a) Increase the dose of cisapride needed b)
Increase the dose of erythromycin needed c)
Increased risk of Ventricular arrythmias present
d) Decreased bioavailability of cisapride

Ans (c)

- 129) A 60 year old male comes to the casualty with acute retention of urine since 12 hours. On examination there was distended bladder. His son gives a history of taking some drugs by the patient since 2 days as he is suffering from depression. The most likely drug is
- a) Amitryptilineb) Chlorpromazinec) Haloperidold)

Ans (a)

- 130) Kallu, a 22 year old male suffers from decreased sleep, increased sexual activity, excitement and spending excessive money excessively for the past 8 days. The diagnosis is
- a) Acute maniab) Acute psychosisc)Schizophreniad) Psychosexual disorder

Ans (a)

- 131) Rathi, a 26 year old female diagnosed to be suffering from depression now for the past 2 days had suicidal tendencies, thoughts and ideas. The best treatment is
- a) Amitryptiline b) Selegiline c) Haloperidol + Chlorpromazine d) ECT

Ans (d)

- 132) Kallu, a 22 year old single unmarried man is suffering from sudden onset of 3rd person hallucinations for the past 2 weeks. He is suspicious of his family members and had decreased sleep and appetite. The diagnosis is
- a) Schizophrenia b) Acute psychosis c) Acute mania d) Delirium

Ans (b)

133) A 60 year old male suffering from auditory hallucinations is says that people staying upstairs are talking about him and conspiring against him.

He dropped a police complaint against them but the allegations were proved to be wrong. The diagnosis is

a) Schizophrenia b) Depression c) Dementia d) Delusional disorder

Ans (a)

134) In India the commonest cause of juvenile onset of DM is

a) MODY b) Fibrocalcific pancreatopathy c) Gall stones d) IDDM

Ans (b)

135) A neonate has central cyanosis and short systolic murmur on the 2nd day of birth. The diagnosis is

a) TGV b) TOF c) VSD d) ASD

Ans (a)

136) An 8 year old female child following URTI developed maculopapular rash on the face spreading onto the trunk which cleared on the 3rd day without desquamation and tender post auricular and suboccipital lymphadenopathy. The diagnosis is

a) Measlesb) Rubellac) Erythema infectiosumd) Kawasaki disease(Mucocutaneous LNSyndrome)

Ans (b)

137) A 4 month old HIV positive child following URTI, developed sudden onset of breathlessness. The chest Xray shows hyperinflation. The O2 saturation was greater than 90%. The treatment of choice is

a) Nebulized acyclovir b) i.v Ganciclovir c) Ribavirin d) Cotrimoxazole

Ans (c)

138) All of the following are features of systemic juvenile Rheumatoid arthritis except

a) Rash b) fever c) Hepato Splenomegaly d) Uveitis

Ans (d)

139)A child climbs with alternate steps, builds a tower of 8-9 cubes, tells "I" but not his name and cannot say his age and sex. The probable age is

a) 24 Months b) 36 Months c) 30 Months d) 48 Months

Ans (c)

140) A child suffering from acute diarrhea is brought to the casualty and is diagnosed as having severe dehydration with pH of 7.23 , Serum Na - 125 , Serum K- 3 , Hco3 16. The best IV fluid of choice is

a) 3% saline b) Normal saline c) N/3 saline + 10 % dextrose d) N/3 saline + 5% dextrose

Ans (?)

141) A child with recent onset of URTI after 2 days presents with acute onset of breathlessness, cough and fever. All of the following can be given except

a) Antibiotics b) Antipyretics c) O2 inhalation

d) Morphine

Ans (d)

142)A 6 month old child having severe dehydration comes to the casualty with weak pulse and unrecordable BP. Repeated attempts in gaining IV access has failed. The next best step is

a) Venesection b) Jugular vein catheterization c) Intraosseous IV Fluids d) Try again

Ans (c)

143) A 6 year old child with acute onset of fever of 104 F developed febrile seizures and was treated. To avoid future recurrence of seizure attacks what should be given

a) IV diazepam infusion over 12 Hrs b)
Paracetamol 400 mg + Phenobarbitone daily
c)pararacetamol 400 mg 6th Hrly d) Oral
diazepam 6th Hrly

Ans (c)

144) An 8 year old child suffering from recurrent attacks of polyuria since childhood presents to the paediatrics OPD. On examination, the child is short statured, vitals and BP are normal. Serum Cr

- $6\ Mg\ \%,\,HCO3\ 16\ mEq$, Na 134, K 4.2 On USG bilateral small kidneys The most likely diagnosis is
- a) Polycystic Kidney disease b) Medullary cystic Kidney disease c) Nephronophthisis d) Reflux nephropathy

Ans (c)

- 145) A 40 year old male presents with recurrent bouts of vomiting since 9 months because of pyloric obstruction. The compensatory biochemical change is
- a) Respiratory acidosis b) Respiratory alkalosis c) Metabolic acidosis d) Paradoxical aciduria with hypo natremia and hypo chloremia

Ans (d)

- 146)A diabetic female at 40 weeks of pregnancy delivered a baby by elective CS. Soon after birth the baby developed respiratory distress. The diagnosis is
- a) Hyaline membrane disease b) Transient tachypnea of the newborn c) Congenital diaphragmatic hernia d) Tracheo esophageal fistula

Ans (a)

- 147)All are prognostic indicators of PIH except
- a) Serum Uric acidb) Low plateletsc) SerumNad) Elevated liver enzymes

Ans (c)

- 148) In a woman on subdermal progesterone implant, the menstrual abnormality seen is
- a) Amenorrheab) Menorrhagiac) Metrorrhagiad) Polymenorrhoea

Ans (c)

- 149) Kalavathi ,a 29 year old nulliparous woman complains of severe menorrhagia and lower abdominal pain since 3 months. On examination, there is a 14 weeks size uterus with fundal fibroid . The treatment of choice is
- a) Wait and watch b) Myomectomy c) GnRH analogues d) Hysterectomy

Ans (c)

- 150) A pregnant lady in the first trimester presented with random blood glucose of 177 mg/dl. The treatment is
- a) Insulin b) glipizide c) Phenformin d) Sulfonylurea

Ans (a)

- 151) In a non-diabetic high risk pregnancy, the ideal time for NST monitoring is
- a) 24 Hrs b) 48 Hrs c) 72 Hrs d) 96 Hrs

Ans (?)

- 152) A woman comes with postdated pregnancy at 42 weeks. The initial evaluation should be
- a) USG b) Induction of labor c) Review previous menstrual history d)

Ans (c)

- 153) In pregnancy, the most common cause of transient Diabetes Insipidus is
- a) Severe pre-eclampsiab) Multiple pregnancyc) d)

Ans (a)

- 154) A 26 year old nulliparous woman is on oral contraceptive pills. She is currently diagnosed as having pulmonary tuberculosis. Which antituberculous drug decreases the effect of OCP's?
- a) Rifampicin b) INH c) Pyrazinamide d) Ethambutol

Ans (a)

- 155) The drug that inhibits uterine contractility causing pulmonary edema is
- a) Ritodrin b)Nifedipine c) indomethacin d) Atabusin

Ans (a)

156) Post-coital test detects all of the following except

a) Sperm count b) Sperm abnormality c) Fallopian tube block d) Cervical factor abnormality

Ans (c)

- 157) A 48 year old female suffering from severe menhorragia (DUB) underwent hysterectomy. She wishes to take hormone replacement therapy. Physical examination and breast are normal, but x ray shows osteoporosis. The treatment of choice is
- a) Estrogen b) Progesterone c) Estrogen-Progesterone d) None

Ans (a/c)

- 158) A pregnant female, 38 years old, had a child with Downs syndrome. How do you assess the risk of Down's asyndrome in the present pregnancy?
- a) Chorionic villus biopsy b) Maternal alpha feto protein levels c) Maternal hCG d) USG

Ans (a)

- 159) A 28 year old female with a history of 8 weeks amenorrhea complains of vaginal bleeding and lower abdominal pain. On USG examination, there is gestational sac with absent fetal parts. The diagnosis is
- (a) corpus luteum cyst b) ectopic pregnancy c) Incarcerated abortion d)Threatened abortion

Ans (c)

- 160)Kamla, a 48 year old lady underwent hysterectomy. On the seventh day, she developed fever, burning micturiton and urinary dribbling . She can also pass urine voluntarily. The diagnosis is
- a) uretero-vaginal fistula b) vesico-vaginal fistula c) Urge incontinence d) Stress incontinence

Ans (a)

161)A patient treated for infertility with clomiphene citrate presents with sudden onset of abdominal pain and distension with ascites. The probable cause is

- a) Hyperstimulation syndrome b) Uterine rupture
- c) Ectopic pregnancy rupture d) Multi fetal pregnancy

Ans (a)

- 162) A woman at 8 months of pregnancy complains of abdominal pain and slight vaginal bleed. On examination, the uterine size is above the expected date with absent fetal heart sounds. The diagnosis is
- a) Hydramnios b)Uterine rupture c) concealed hemorrhage d) active labor

Ans (c)

- 163) In a woman having a previous history of Caesarian section, all of the following are indications for trial labor except
- a) Occipito posterior position b) fetal distress c) breech presentation d) Mid pelvic contraction

Ans (b)

- 164) All are indicators for the assessment of the nutritional program except
- a) Weight and height of the preschool child b) Prevalence of low Birth weight less than 2.5 kg in community c) Nutritional assessment of the preschool child d) Prevalence of pregnant mothers having Hb < 11.5 g% in the 3rd trimester

Ans (d)

- 165) A concept directed against prevention of risk factors of CAD is
- a) Primordial prevention b) Secondary prevention c) Health education d) Primary prevention

Ans (a)

166) In a community, the specificity of ELISA is 99% and sensitivity is 99%. The prevalance of the disease is 5/1000. Then, the positive predictive value of the test is

a) 33% b) 67% c) 75% d) 99%

Ans (a)

- 167) In a village of 1 lakh population, among 20000 exposed to smoking, 200 developed cancer, and among 40000 people unexposed, 40 developed cancer. The relative risk of smoking in the development of cancer is
- a) 20 b) 10 c) 5 d)15

Ans (b)

- 168) A person wants to visit a malaria endemic area of low level chloroquine resistant falciparum malaria. The best chemoprophylaxis is
- a) Chloroquine b) Proguanil + Chloroquine c) Sulfadoxine + pyrimethamine d) Mefloquine

Ans (d)

- 169) A 35 year old male suffering from sudden onset of high grade fever. On malarial slide examination, all stages of the parasite are seen with schizonts of 20 microns size with 14-20 merozoites per cell and yellow brown pigment. The diagnosis is
- a) Plasmodium falciparumb) Plasmodium vivaxc) Plasmodium malariaed) Plasmodium ovale

Ans (b)

- 170) A child after consuming food in a party complaints of vomiting and diarrhea within 1-5 hours. The diagnosis is
- a) Staphylococcus aureus
 b) Streptococcus
 c) Clostridium Perfringens
 d) Clostridium
 Botulinum

Ans (a)

- 171) Culex tritaenorrhyncus transmits
- a) Dengue fever b) Yellow fever c) KFD d) Japanese encephalitis

Ans (b)

- 172) For the disposal of the hospital refuse, the bag made by cadmium is not used because incineration of the bag causes poisonous toxic fumes evolution. The color of the bag is
- a) Black b) Red c) Blue d) Yellow

Ans (?)

- 173) Berkesonian bias refers to
- a) Different rates of admission to the hospital b) Interviewers bias

Ans (?)

- 174) A 10 year old boy following a road traffic accident presents to the casualty with contaminated wound over the left leg. He has received his complete primary immunization before preschool age and received a booster of DT at school entry age. All of the following can be done except
- a) Injection of TTb) Injection of humanantiserumc) Broad spectrum antibioticsd)Wound debridment and cleaning

Ans (a)

- 175) A malarial survey is conducted in 50 villages having a population of one lakh. Out of 20,000 slides examined, 500 turned out to be malaria positive. The annual parasite index is
- a) 20% b) 5/1000 Population c) 0.5% d).4%

Ans (b)

- 176) For a typhoid endemic country like India, the immunization of choice is
- a) TAB Vaccine b) typhoral 21A oral vaccine c) monovalent vaccine d)

Ans (b)

- 177) Kallu, a 22 yr old male had an outing with his friends and developed fever of 38.5 degree C, diarrhea and vomiting following eating chicken salad. 24 hours back, two of his friends developed the same symptoms. The diagnosis is
- a) Salmonella enteritis poisoning b) Bacillus cereus c) Staphylococcus aureus d) Vibrio cholera

Ans (?)

- 178) Simple randomization is done for
- a) Every person has an equal and known chance of selection

Ans (c)

179) In a normal distribution curve, the true statement is

a) Mean = SD b) Median = SD c) Mean = 2 Median d)Mean = Mode

Ans (a)

180)On prescription of oral pills to the user, the health worker will ask about the following except

a) Number of live childrenb) calf tendernessc)Headached) Swelling of the feet

Ans (a)

181) A patient of paucibacillary tuberculoid leprosy completed 6 months of multidrug therapy. The response to therapy is good, but the lesion has not healed completely. According to the WHO criteria, which of the following should be done?

a) Stop treatment and watch b) Continue the treatment for 6 more months c) Continue Dapsone for 2 more months d) Test for drug resistance

Ans (a)

182) General fertility rate is a better measure of fertility than the crude birth rate because the denominator includes

a) 15-45 years of age female. b) Midyear population c) Total woman population d) Married woman population

Ans (a)

183) A patient with sputum positive pulmonary tuberculosis is on ATT for the last 5 months but the patient is still positive for AFB in the sputum. This case refers to

a) New case b) Failure case c) Relapse case d) Drug defaulter

Ans (a)

184) Under the baby friendly hospital initiative program, all of the following can be done except

a)Breast feeding started 1-4 hours after birth b) Mother and the child are kept together for 24 hours of the day c) Feeding on demand d) Exclusive breast feeding without any other food is preferred upto 4 months

Ans (a)

185) In India. all are direct causes of maternal mortality except

a) Cardiac disease b) Eclampsia c) Hemorrhage d) Abortion

Ans (5)

186) In a group of 100 children, the weight of a child is 15 Kg. The standard error is 1.5 Kg.Which one of the following is true

a) 95% of all children weigh between 12 and 18 Kg b) 95% of all children weigh between 13.5 and 16.5 Kg c) 99% of all children weigh between 12 and 18 Kg d) 99% of all children weigh between 13.5 and 16.5 Kg.

Ans (a)

187) Malaria incidence in a village in the year 2000 is 430, 500, 410, 160, 270, 210, 300, 350, 4000, 430, 480, 540. Which of the following is the best indicator for assessment of malaria incidence in that village by the epidemiologist?

a) Arithmetic mean b) Geometric mean c) Median d) Mode

Ans (a)

188) In which of the following are granulomas not seen

a) Wegeners Granulomatosis b) Giant cell arteritis c) Microscopic polyangiiitis d) Chrug-Strauss vasculitis

Ans (a)

The file http://www.aippg.com/UPSC%202004%20PART%201.pdf is a secure document that has been embedded in this document. Double click the pushpin to view.



The file http://www.aippg.com/UPSC_2004_part2.pdf is a secure document that has been embedded in this document. Double click the pushpin to view.



The file http://www.aippg.com/pg_pdf/tests.pdf is a secure document that has been embedded in this document. Double click the pushpin to view.



AIPPG

PREVIOUS PLAB EMQS/ STATIONS PAPERS

PLAB Home Part 1 Part 2 Books Order Now

Ads by Google

PLAB MCQS

IELTS General Exam

IELTS Answer Sheet

Below are various plab EMQs asked in past plab exams. Save these PDF files to your computer. (**NEW PLAB JULY 2004 EMQs see below**)

PART 1 DOWNLOADS (old versions)

- 1) PLAB September 2002 Exam paper: 2002 september plab emgs.pdf 39 Kb
- 2) July 2002 Exam paper: 2002 july plab emq.pdf 301 Kb
- 3) May 2002 Exam paper: 2002 may plab emq.pdf 45 Kb
- 4) May 2003 Emq Questions (beta version) 2003 MAY EMQ (pdf file) 94.6 Kb
- 5) JULY 2003 EMQs JULY 2003 Questions Part 1 131 Kb
- 6) NOV 2003 EMQs: November 2003 Emq (pdf 108 Kb)
- 7) JAN EMQS (January 2004) Exam 90 KB Version 1.0 (pdf)

Solved EMQS (with answers) NEW! All Answered, new format

May 2004 with answers - May 2004 part 1 NEW!

PLAB JULY 2004 with answers Emq: PLAB 13th July 2004 Part 1 EMQS

- 1) April EMQS (April 2001) Exam 110 KB
- 2) January EMQS (January 2002) Exam 64 KB
- 3) January EMQS (January 2003) Exam 58 KB
- 4) January EMQS (January 2004) Exam 51 KB
- 5) July EMQS (July 2001) Exam 138 KB
- 6) July EMQS (July 2002) Exam 55 KB
- 7) July EMQS (July 2003) Exam 99 KB
- 8) March EMOS (March 2002) Exam 75 KB
- 9) March EMOS (March 2003) Exam 58 KB
- 10) March EMOS (March 2004) Exam 94 KB
- 11) May EMQS (May 2001) Exam 61 KB

AdChoices Success in MRCP PACES

Get the right preparation method. Succeed with the correct approach.

www.e-paces.com

High-Yield USMLE Q Banks

For Step 1 and Step 2 CK only from the FIRST AID Authors! www.UsmleRx.com

Ask a UK Lawyer Online

A UK Lawyer Will Answer You Now! UK Law Answers Today: 87.

UK-Law.JustAnswer.c...

- 12) May EMQS (May 2002) Exam 63 KB
- 13) May EMQS (May 2003) Exam 24 KB
- 14) November EMQS (Nov. 2001) Exam 147 KB
- 15) November EMQS (Nov. 2002) Exam 53 KB
- 16) November EMQS (Nov. 2003) Exam 75 KB
- 17) September EMQS (Sep. 2001) Exam 45 KB
- 18) September EMQS (Sep. 2003) Exam 52 KB

Mock emqs exam for plab 1 (send in contributions at -contribute@aippg.com) pdf format

- 1) Mock exam part 1
- 2) Mock exam part 2
- 3) Practise themes

PLAB 2 DOWNLOADS (.pdf format) [PART TWO 2] Visit our PLAB section for more details and plab books

TIX A DATA DI CONT

PLAB PART TWO	EXAMINATION SKILLS
PLAB PART TWO	HISTORY TAKING
PLAB 2	COUNSELLING
PLAB 2	MISC MATERIAL
PLAB OSCE STATIONS Complete upto Feb 2003. Beta version , unformatted	PLAB OSCE STATIONS 17 pages.(More new osce stations at www.aippg.net forums.)
Detailed candidate feedback (from forums at www.aippg.net) of PLAB OSCE till july 24th 2003 unformatted - language unchanged.	PLAB 2 Stations list (OSCE) till July 24th (pdf - 52 pages)
PLAB part 2 Stations list	Alphabetical list of PLAB 2 Stations (past osce)

Go to AIPPG PLAB EXAM HOME PAGE IELTS NEW!



BUY PLAB BOOKS

PLAB section ©Aippg.com 2001-5 All Rights reserved world wide Read our disclaimer/terms of use MRCP SECTION COMING SOON

The file http://www.aippg.com/plab-uk/EMQs/2002_september_plab_emqs.pdf is a secure document that has been embedded in this document. Double click the pushpin to view.



The file http://www.aippg.com/plab-uk/EMQs/2002_july_plab_emq.pdf is a secure document that has been embedded in this document. Double click the pushpin to view.



AIPPG PLAB RECOLLECTED EMQS

May 2002 PLAB Part 1 Exam

1 Deafness

- A. b/l conductive deafness
- B. b/l sensorineural deafness
- C. uni/lat conductive deafness
- D. uni/lat sensorineural deafness
- E. total deafness
- 1.acoustic neuroma
- 2.presbyosis
- 3.otosclerosis
- 4 noise induced deafness
- 5.otitis media with effusion

2 GIT diagnosis

- A. Chron's disease
- B. ulcerative colitis
- C. angiodysplasia
- D. intussusception
- 1.pt with h/o alternate bowel habits, most of time bloody diarrhoea, histology shows rose thorn ulcers
- 2.pt with bloody diarrhoea, histology shows crypt abscess
- 3.baby, crying too much, plain x-ray shows transverse line just below umbilicus 4.old man with iron deficiency anaemia, colonoscopy up till hepatic flexure was

3 Vaccination in children

- A. continue as per schedule
- B. delay vaccine for two wks
- C. give inactivated vaccine
- D. try lower dose

normal

- E. don't vaccinate
- 1.baby who cried for two hours last time is due for MMR, pertusis
- 2.baby with acute otitis media, and family $h\!/o$ egg allergy is due for MMR
- 3baby with h/o cerebral palsy is due for MMR
- 4.baby with AIDS is due for MMR

4 Prenatal pathology

- A. Spina bifida
- B. Down's
- C. Duchene muscular dystrophy
- D. Thalassemia
- E. Cerebral palsy

1.mother who has a son with this disease, now pregnant with a male baby, want to know if he has this disease too

2.mother has positive triple test (high HCG, low Alpha-fetoprotein)

3.mother was advised to take folic acid in her pregnancy

4.mother with a high alpha-fetoprotein level

5 Managment plan for urinary obstruction

- A. temprory catheterisation
- B. intermittent self catheterisations
- C. transurethral prostatectomy
- D. permanent catheterisation
- E. suprapubic catheterisation

1.pt with diabetic neuropathy can not empty his bladder properly and always complain of residual urine

2.pt comes with acute on chronic retention, and on rectal examination has large prostate

3.pt comes after RTA and has blood in urinary meatus, urinary retention

6 Treatment of dehydration

- A. ors(60mmol)
- B. ors(90mmol)
- C. water per os
- D. 0.9% saline
- E. 9%saline
- F. nil by mouth
- G. gastrostomy

1.a 6 yr old boy has been left in the car directly under sun for 6 hrs
2.a mother brings 2yr old child who has diarrhoea and vomiting for past 24 hrs
3.a pt is admitted in the hospital with stroke ,now it's been 1 wk he is on i/v fluids as his swallowing is not still safe

4.a 24 yr man presents with deep burns on the anterior chest wall and upper limbs

7 Poisoning

- A. caffeine
- B. cocaine
- C. amphetamine
- D. marijuana
- E. morphine
- F. ecstasy

1.student having exam few days ahead comes with anxiety, tremors, and palpitations 2.a man come to accident and emergency and saying he hears voices and sees faces around .

3.a man with pinpoint pupil

4.young girl found near to night club, unconscious, and hyperkalemia

8 Causes of jaundice in children

- A. galactosemia
- B. biliary atresia

- C. hepatitus A
- D. Rh incompatibility
- E. hypothyroidism
- F. breast milk jaundice
- G. UTI
- H. viral infections (cong)
- 1.6 wks old, formula fed infant who has failed to gain weight is noted to have pale stools and dark urine
- 2.8 wks old infant who grows normally presents with yellow stools and straw colour urine
- 3.a baby is born with Coomb's test positive
- 4.a baby born at 38 wk with birth weight of 1.8 kg is found to have jaundice and generalized purpuric rash

9 Managment of eye condition

- A. fluorescent stain
- B. x-ray orbit
- C. wash the eye
- 1.gardener comes with an acute blepharospam and photophbia, while trimming in his garden
- 2.a factory worker comes with something in his eye,he says it must be some metal piece.

10 Diagnosis

- A. Pancost's tumour
- B. Gastric carcinoma
- C. Parotid adenoma
- D. mesothelioma
- E. Gastric ulcer
- F. Duodenal ulcer
- a. a chinese man p/w wt loss and vomiting after eating food ,he has this symptoms for many months

b.a shipyard worker presents with mass in supraclavicular region, and with some chest symptoms.CXR shows pleural thickening on both sides and pleura effusion on the same side of mass.

c.old woman p/w mass between angle of jaw and ear for many months and her mumps serology is negative

11 Treatment of shock

- A. i/v fluids
- B. O(-) blood
- C. i/v dopamine

1.pt comes in shock, her BP is 90/60 and her pulse is 55,and her CVP is 3 water cm 2.a pt after some chronic illness is in shock her BP is 90/65 and pulse is 60, her CVP is 18mm

3.a pt after aortic aneurysm surgery is in shock

12 Management of conditions in A/e:(Repeat)

- 1.A boy has 10% scalds.
- 2.In a baby iv line can't be put .(Intraosseous infusion)
- 3.In adult no peripheral line can be put.(Central line)
- 4. A boy with BP 70/50, in shock. (Bolus 20ml/kg.).

13 Management of anxiety disorders:(Repeat)

- a. lawyer getting nervous on giving speeches. Wants a permanent solutions.
- b.a female is scared of flying. Wants to go to New Zealand for daughter's marriage.
- c. An old man had a bout of haematemesis 3 days back& is admitted to hospital. Now agitated

14 Injuries

- A. Nonaccidental injury.
- B. Pulled elbow.
- C. supracondylar fracture.
- D. fracture clavicle.
- E. Fracture scaphoid.
- F. Greenstick fracture.
- 1.A 3 month old baby was brought by mother to A/E.She says that it rolled down the bed & has multiple injuries.
- 2.A 5 year old girl slipped while holding her mothers hand. She is unable to use her forearm
- 3.A boy fell down the tree on his arm .His radial pulse is absent.
- 4.A child is crying due to pain in his arm. The mother had a prolonged difficult home delivery.
- 5. A boy presented to A/E & has his arm in plaster, it became wet. He was treated in another hospital before, X-ray showed no abnormality then. Now the X-ray shows a fracture.
- 6.A boy fell down on his forearm. He has mild tenderness over his wrist but there is no deformity or swelling.

15. treatment of shingles

- A. Acyclovir for two days
- B. Acvclovir for seven days
- C. i/v acvclovir
- D. steroids oral
- E. steroids drops
- F. Reassurance and advice
- G. Varicella immunoglobilin
- H. Treat and refer for sp opinion

1.an old woman having shingles in thoracic dermatome and it's been now many years she complain of pain.

- 2.a woman pregnant comes to u with shingles in thoracic dermatome
- 3.A boy with lymphoma admitted in the ward, h/o contact with a pt with herpes(.varicella Ig)
- 4.pt with HIV having shingles

16 Investigation of needle injuries

- A. hep B antibody
- B. hep C antibody
- C. hep C RNA(polymerase reaction)
- D. HIV antibody
- E. hep E antigen
- F. hep Eantibody

1.a nurse previously immunized with hep B get pricked by pt who is known HIV positive. She has been given prophylactic azt ,what else should be done to know her status.

2.a surgeon is pricked by hep C positive pt.

3.a man with hep B carrier state.he wants to know his status

17 Causes of pneumonia

- A. leoginella
- B. h-influenza
- C. mycobacterium TB
- D. streptococcus
- E. staphyococcus
- F. micoplasma

1.alcoholic pt with productive cough for many months now c/o occasional blood in sputum and wt loss.X ray =b/l upper zone shadowing

2.a pt with h/o COPD comes with chest pain and green sputum production 3.man comes from holidays c/o cough and chest pain ,x-rays shows patchy consolidation

4.a man with s/s of pneumonias came with cold agglutinins positive

5.a man with rigors and fever .X-ray shows rt middle zone consolidation, no previous illness

18 Diagnosis of breast diseases

- A. fibroadenoma
- B. ductal ectasia
- C. breast ca
- D. cyclical mastalgia
- E. paget's disease of nipple
- F. eczema

 $1.a\ pt$ comes with h/o breast pain and nodularities , she is having these symptoms every month.

2.pt with mass in the upper outer quadrant ,no pain and tenderness, but some axillary lymphnodes are enlarged

3.young pt comes with 2cm mass in lower quadrant of breast no pain and no other positive findings

4.middle age pt comes with breast nipple discharge, which is sometimes bloody, skin around nipple is fine ,she has both nipple retracted, with no other positive finding. 5.old pt with nipple discharge and skin excoriation, redness and inflammation in right breast

19 Investigation of gynaecological diseases

- A. cytology
- B. histology
- C. cancer affinity genes(both breast and cervical)

- D. s/estradiol level
- E. s/testosterone level
- F. prolactin level
- G. pelvic u/s

1.a woman , whose mother died of cervical cancer , also has two cousins that have cervical cancer ,she is worried about herself and her daughter.

2.a woman with cervical discharge, o/e a cyst in the cervix

3.a 55 yr old woman with occasional bleeding, histology shows endometrial proliferation, rest of examination is normal.

4.a woman having some psychiatry problem taking haloperidol, and c/o discharging from breast.

20. Diagnosis of psychiatry disorder

- A. anxiety depressive disorder
- B. major depression
- C. depression with somatic symptoms
- D. depression with psychotic symptoms
- E. schizophrenia
- F. post natal depression
- G. puerperal psychosis

1.a man presents with his wife saying she is depressed and wants to be alone, she has h/o hospital admission two yrs back with s/s of agitation , aggressiveness, and delusions

2.a man who was previously well presents with low mood and depressed, he recently has some financial loss and his home is repossessed.

3.a woman after the delivery of baby presents with feeling alone and not talking to her husband, she is not really interested in feeding her baby.

4.30 yr old man comes with complains that he thinks his thought have been taken away.

21. Causative hormone.

- A. ACTH
- B. Cortisol
- C. Adrenaline
- D. Aldosterone, insulin

1.a woman with round face,raised BP, ultrasound shows enlargement of right adrenal gland.

2.a patient with raised BP,low potassium, High/normal? sodium.

PLAB RECOLLECTED EMQS AIPPG.com

Topic: Vulvar conditions in children

The different presentations

fungal infection, as a nappy rash, sexual abuse, personal hygiene.

Topic: Management of Head injuries

Post operative care

The investigation of of gynecological diseases

- a. cytology
- b. histology
- c. cancer affinity genes (both breast and cervical)
- d. estradiol level
- e testosterone level
- f. prolactin level
- g .pelvic u/s
- 1 A woman tells you that her mother died of cervical cancer. She also has two cousins that have had cervical cancer. She is worried about herelf and her daughter.

Answer: a cytology(smear)

2 A woman comes to you with a cervical discharge. On examination you find a cyst in the cervix.

Answer: Nabothian cysts may be seen in the cervix, but they are typically asymptomatic, without any discharge. So, maybe this is a kind of carcinoma, then answer should be histology

3. A 55 yr old woman comes to you with occasional bleeding. Histology of the endometrium shows endometrial proliferation. The rest of the examination is normal. not pelvic ultrasound

Answer: again histology - (OHCM-in any postmenopausal bleeding suspect endometrial ca)

4. A woman has a history of psychiatric problems and is on treatment on haloperidol. She now complains of a breast discharge.

Answer: Prolactin level (side effect of all antipsychotics)

Topic: vaccination in children

options

a continue as per schedule b delay vaccine for two wks c give inactivated vaccine d try lower dose e don' t vaccinate

1 baby with cry for two hours in last dose is due for mmr,pertusis continue as per schedule crying for quite a period could be a problem,but for 2hours it doesn't count INCONSOLABLE CRYING is a C/I to pertussis vaccine,is two hrs still consolable

A c/i for vaccination is..

persistent, inconsolable crying lasting for 3 or more hours, occurring within 48 hours of dose

2 baby with acute otitus media, and family hx of egg allergy is due for mmr continue as per schedule any acute febrile disease is a matter of delay

3 baby with hx of cerebral palsy is due for mmr continue as per schedule h/o cerebral palsy is not a c/i

4 baby with aids is due for mmr

delay vaccine

acquired immunodeficiency sufferers are subject to vaccination

the BNF says give inactivated vaccines to hiv positive children , pl discuss , dont you think since everybody follows the BNF as the standard of practising we should stick to inactivated vaccines for HIV positive subjects

5. about family h/o egg allergy.

OHCS f/o of egg allergy for MMRI vaccination(but not for flu) is not a c/i. Only if there was an anaphylactic reaction.

http://www.cdc.gov/nip/recs/contraindications.pdf

Topic: Antenatal diagnosis

- a SPINA BI FIDA
- b DOWN,S SYNDROM
- c DUCHENEMUSCULAR DYSTROPHY
- d THALASEMIA
- e CEREBRAL PALSY

1.MOTHER WHO HAVE ONE SON WITH DISEASE AND NOW AGAIN PREGNANT HAVING SON THIS TIME ALSO WANT TO KNOW WEATHER HE HAVE THE DISEASE OR NOT \footnote{N}

duchene (X-linked)

2.MOTHER WHO HAVE TRIPPLE TEST POSITIVE.

down's

a mom with high HCG and low alpha feto protein

The AFP marker (Alphafetoprotein) is found to be at higher levels in mothers carrying a foetus with an open neural tube defect. The reason for this is that the neural tube is open within the amniotic sac and the AFP protein that is produced by the foetus can leak into the amniotic fluid and then onwards into the mother's bloodstream.

The same AFP protein is found in relatively low levels(!!!!!!!!!!!that's what q is asking for) in a foetus that has the Trisomy 21 defect. The AFP marker in conjunction with information on the age and ethnicity of the parents can help determine a 'high risk' Trisomy 21 pregnancy.

The HCG marker (Human Chorionic Gonadotropin). B-HCG Levels in Pregnancy the levels of β-hCG should drop away 8-9 weeks (from conception) into the pregnancy as the placenta takes over production of progesterone. A foetus with Trisomy 21 produces high levels of b-hCG, so if higher than expected levels of β-hCG are found between 15 and 22 weeks, then this combined with information about the mother may indicate a Down Syndrome foetus.

The UE3 marker (Unconjugated Estriol) is another hormone produced by the foetus and placenta but is not used to specifically indicate an anomaly, rather it is used as a reference against the other two markers to increase the accuracy of the information provided thus reducing the number of false results (details on results follow).

SO ,THE ANSWER to q2 IS DOWN'S=Trisomy 21

3.MOTHER WAS ADVISED TO HAVE FOLIC ACID IN HER PREGNANCY spina bifida

4.MAOTHER WHO HAS ALPHA FETO PROTEIN LEVEL HIGH spina bifida

Topic: Diagnosis of psychiatry disorder

options

a .anxiety depressive disorder b.major depression c.depression with somatic symptoms d.depression with psychotic symptoms e.schizophrenia f. post natal depression g .puerpaeral psychosis

- 1 .a man presents to u with his wife saying she is depressed and wants to be alone, she has hx of hospiatl admission two yrs back with s/s of agitation ,aggresivness, and delusions depression with psychotic symptoms
- 2 .a man who was previously well presents with low mood and depressed,he receently has some financil loss and his home is repossessed. major depression anxiety depressive #2 as I remember in major depression there must be somatic symptoms(weight loss,insomnia, etc),can't see any here. What d'u say
- 3 .a woman after the delivery of baby presents with feeling alone and not talking to her husband,she is not really intrested in feeding her baby.

post natal depression

4 .30 yr old man comes with complains that he thinks his thought have been taken away schizo good old schizophrenia

Topic: treatment of shingles

a.acyclovir for two days
b acyclovir for seven days
c i/v acyclovir
d steroids oral
e steroids drops
f reassurance and advice
g varicella immunoglobilin
h treat and refer for specialist opinion

1.an old woman has signs suggestive of shingles in the thoracic dermatome. She has had this for many years and she is now complaining of pain. carbamazepin and refer to neurologist

post-herpetic neuralgia is resistant to simple analgesia,but anticonvulsants can be useful. When they are also failing, a surgical removal of ganglia is the only savour, so refer to specialist

2. A pregnant woman comes to you with shingles in the thoracic dermatome varicella

pregnant women with shingles must take varicella Ig for their babies(so whom shall we treat, mum or baby?) What's your answer, then, darsh

3. a boy with lymphoma has shingles, A boy with lymphoma admitted in the ward.he gives h/o contact with a pt with herpes.

probable ans.varicella ig

acyclovir 7 days

both with immunodeficiency, here the drug of choice is acyclovir, which is given 5-7days, not less than that.

in that case,ok,lg for prophylaxis.

4. a patient with HIV has shingles 4i/v acyclovir

both with immunodeficiency, here the drug of choice is acyclovir, which is given 5-7days, not less than that.

4-i dont know wether it is iv acyclovir or oral acyclovir for 7 days

Topic: investigation of needle injuries

a hep B antibody b HEP C ANTIBODY c hep c RNA(polymerase reaction) d hiv antibody e hep e antigen f hep e antibody

1. A nurse who has been previously immunized with hepatitis B gets a needle prick from a needle used on a patient who is known HIV positive. She has been given prohylactic AZT. What else should be done to know her status?

HIV a/bodies and follow-ups every 3 months for CD4 cells count (which reminds me -what is the normal range of CD4s?)

2 A surgeon suffers a needle prick from a needle used on a patient who is known Hep C positive.

Hep C RNA(earlier test than serology)

3. A man know to be a Hepatitis B carrier wants to know his status

HBsAg

HBe ab as he is already a carrier and wants to know if he is infective or not ok, darsh, you're right!

The Hepatitis 'e' antigen (HBeAg) is a peptide and normally detectable in the bloodstream when the hepatitis B virus is actively reproducing, this in turn leads to the person being much more infectious and at a greater risk of progression to liver disease. The exact function of this non structural protein is unknown, however it is thought that HBe may be influential in suppressing the immune systems response to HBV infection(?). HBeAg is generally detectable at the same time as HBsAg and disappears before HBsAg disappears. The

presence of HBeAg in chronic infection is generally taken to indicate that HBV is actively reproducing and there is a higher probability of liver damage. In acute infection HBeAg is generally only transiently present.

Diagnosis of breast diseases

a fibroadenoma
b ductal ectasia
c breast ca
d cyclical mastalgia
e paget's disaes of nipple
f eczema

- 1 a pt comes wity hx of breast pain and nodularities. She has been complaining of this problem over several months.
- 2. A patient complains of a mass in the upper outer quadrant of the breast. She has no pain or tenderness, but some axillary lymphnodes are enlarged.
- 3. a young pt complains of a 2cm mass in the lower quadrant of the breast. She has no pain and no other positive findings
- 4. a middle age patient has a nipple discharge, which is sometime bloody. The skin around the nipple is fine. Both her nipples are retracted. There are no other positive findings.
- 5. An old patient has a nipple discharge and skin excoriation, redness and inflammation in her right breast

1 cycl.mastalgia

1.ca

2 ca?

beningn mamary dysplasia ya the Q'S WEREN'T THIS WAY &THE ANS WHAT RORO POSTED R CORRECT EXCEPT FOR THE 2ND ONE.I THINK IT'S FIBROADENOMA

3 fibroadenoma paget disease 3- cannot be pagets

4 ecsema

why not ductal ectasia in 4?? I take blame, there was no skin disorder, so it is ectasia. duct papilloma

5 paget's

breast absess

breast abscess, is it becoz redness and inflammation, but old pt?

Topic: Abdominal Conditions

a.pancoast tumor b.gastric carcinoma c.parotid adenoma d.mesothelioma e.gastric ulcer f . dudenal ulcer 1 .a chinese man presents with u ,with wt loss and vomiting after eating food ,he has this sympotoms for many months gastric ulcer

why gastric ulcer

2.a shipyard worker presents with mass in supraclavicular reigon, and with some chest symptoms. An x-ray shows pleural thickning on both sides and a pleural effusion on the same side of the mass.

pancoast tumor mesothelioma shipyard- then mesothelioma

3. An old woman presents with a mass between the angle of her jaw and ear for many months. His mumps serology is negative

pancoast tumor

would think before choosing parotid adenoma,coz of location(behind the angle of jaw)?, was there smth about mastoid parotid adenoma

Investigations for Cardiac pt.

ecg angiography chest x-ray

1. pt with hx of angina has occasional palpitaions.

causes of pneumonias

legionella hemophilus-influenza mycobacterium TB streptococcus staphylococcus mycoplasm

1.alchlic pt with produvctive cough for many months now c/o occasional blood in sputum and wt loss.x ray =b/l upper zone shadowing

mycobacterium

kochs

Reference = Microbiology made Ridiculously Simple.

2.a patient with a hiistory of COPD complains of chest pain and green sputum production can't see pseudomonas here-green sputum, respiratory diseases all for it why cant it be staphaureus???

staphaureus

But for gues 2 = Streptococcus

.....In COPD pt...Strep & Staph are most prone...But Green Phelgem is produced by Strep Good Luck

-well,don't know,maybe strep then.But ...

don't worry guys this them was from fichtest,i was in the exam..

Haemophilius influenzae

agree with S.T.A GREEN PHLEGM is more commonly associated with strept it's rather confusing a question. Coz most of bacterias causing pneumonia are purulent, therefore most of them will produce GREEN phlegm(green due to neutrophils). Let's drop the colour of sputum, so where do we start? COPD-most common organisms are

Hemophilus, Pseudomonas, Mycoplasma, and the whole lot of Coccs. I wish someone could give me the ultimate right answer!

in copd the commenest of organisms are moraxella catarrhalis and pseudomonas just went through PARVEEN KUMAR, AND IN PNEUMONIA TOPICS THEY CLEARLY MENTIONED THAT H-INF IS THE COMMONST IN PT WITH COPD....AND ALSO WITH GREEN SPUTUM....

- 3. a man returning from his holidays complains of a cough and chest pain. x-rays shows patch consolidation legionella
- 4. A man with signs and symptoms of pneumonias is cold agglutinins positive mycoplasma
- 5. a man has rigors and fever . An x-ray shows right middle zone consolidation, there has been no previous illness strept streptococus

Topic: The management of eye conditions

a flourscein stain b x-ray orbit

c wash the eye

1.gardner come with acute blepherospam and photophbia, while trimming in his garden fuorescin angiography as it is corneal abrasion

2.a factory worker come with something in his eye according to him it must be some metal piece.

x-ray orbit

3.

a.submandibular gland enlargement

b.parotid adenoma

c.branchial cyst

d.cystic hygroma

e.sternomastoid tr

f lipoma

1 A man with a smooth uniform swelling behind the angle of jaw parotid adenoma

Topic: treatment of shock

a.i/v fluids b.O negative blood c.i/v dopamine

1.pt comes to u in shock,her bp is 90/60 and her pulse is 55,and her cvp is 3mm or cm CVP normal is 5-10cm water, it's low if hypovolaemia,then answer is a)i/vfluids

2.a pt in after some chronic illness is in shock her b.p is 90/65 and pulse is 60, her cvp 18mm septic shosk-dopamine

3.a pt after aortic aneurysm surgery is in shock. b(assume blood lost?)

Topic: Diagnosis of urinary incontinence in women

detrusar instability stress in continence vesicovaginal fistula uti

Topic: causes of jaundice in neonates

galactosemia biliary atresia hepatitus congeital viral infections rh incompabiltiy

Topic: treatment of burns in children

Diagnosis of arthritis in old hypertensive man with recurrent episodes

Diagnosis of cervical pathology

poisoning (amphatamine,cocaine,alcohol,caffeine).

lot of confusing questions on head injury (managment)

treatment of shock(cardiogenic,hypovolumeic,etc)

causes of pneumonias

psychiatric disorders (bipolar, depression with psychotic symotoms, anxiety depressive disopder ,schizophrenia, postnatal psychosis, postnatal depression)

These themes are indeed familiar, esp.head injury(no exam without it!), causes of pneumonia, psych, burns.

Theme: poisning

a caffine

b cocaine

c amphatamin

d marijuna

e morhine

f ecstasy

- 1.student complains of anxiety, tremors,and palpitations. He has an exam a few days ahead caffeine
- 2. a man comes to accident and emergency and says he is listening voices and seeing faces around him.
 ecstasy
- 3. a man with pin point pupil morphine

4. a young girl found out side of a night club, unconscious, and hyperkalemic amphetamines ans of 4 is ecstasy b'coz hyperkalemia

Theme: causes of jaundice in children

a galactosemia
b biliary atresia
c hepatitus A
d rh incompatibility
e hypothyroidism
f breast milk jaundice
g UTI

h congenital viral infections

1 A 6 week old formula fed infant who has failed to gain weight is noted to have pale stools and dark urine biliary atresia

amary amoona

2 An 8 wk old infant who has been growing normally presents with yellow stools and a straw colored urine i wrote uti for the baby with straw colored urine?

Q 2 ANS.breast milk jaundice 3 a baby is born Coomb's test positive incompatibility

4 a baby born at 38 weeks with a birth weight of 1.8 kg is found to have jaundice and a generalized purparic rash

cong viral inf

Theme: treatment of dehydration

a ors(60mmole) b ors(90mmole) c water by mouth d 0.9%saline e 9%saline f nil per oral g gastrostomy

1.a 6 yr old boy has been left in the car directly under sun for 6 hrs water by mouth

2.a mother brings two yr old child who has dirrhoea and vomiting for past 24 hr ors but i dont know 60 or 90 ??

3.a pt is admitted in the hospital with stroke ,now it,s been i wk he is on i/v fluid as his swollw is not stll safe nil per oral

4.a 24 yr man presents with deep burns on the ant chest wall and upper limbs 0.9%saline

a cop is bitten by a man, what is the answer. swab was one option. for what?

Theme: Diagnosis of injury in children:

- 1.A 3 month old baby was brought by mother to A/e.She says that it rolled down the bed & has multiple injuries. Nonaccidental injury.
- 2. A 5 year old girl slipped while holding her mothers hand. She is unable to use her forearm. Pulled elbow
- 3.A boy fell down the tree on his arm .His radial pulse is abent. supracondylar fracture.
- 4.A child is crying due to pain in his arm. The mother had a prolonged difficult home delivery. fracture clavicle.
- 5. A boy presented to A/E &has his arm in plaster *& it became wet.He was treated in another hospital then , The X-ray showed no abnormality then.Now the X-ray shows an abnormality. Fracture scaphoid.
- 6.A boy fell down on his forearm.He has mild tenderness over his wrist but there is no deformity or swelling.

 Greenstick fracture.

Theme: Diagnosis of breast conditions.

Theme: New Theme about different investigations about Prostate cancer.

Theme: Preoperative investigations.

Theme: Management of anxiety disorders:(Repeated)

- 1. Same about lawyer getting nervous on giving speeches. Wants a permanent solutions. 2.a female is scared of flying. Wants to go to newzealand for daughters marriage.
- 3. An old man had a bout of haematemesis 3 days back& is admitted in hospital. Now agitated.

Management of conditions in A/E:(Repeat)

- 1. A boy has 10% scalds.
- 2. In a baby an iv line cannot be put Intraosseous infusion
- 3. In ab adult no peripheral line can be put. Central line
- 4. A boy withBp 70/50,in shock. Bolus 20ml/kg

management plan for urinary obstruction

- a .temporarary catheterization
- b intermittent self catheterization
- c transurethral prostectomy
- d permenant cathterization
- e suprapubic cathetarization
- 1.pt with diabetic nneurpathy can not empty his bladder properly and always complain of residual urine intermit.
- 2.pt comes with acute on chronic retention, and on rectal exa have large prostate prostatectomy
- 3.pt comes after a road traffic accident and has blood on his urinary meatus, he is in urinary retention

suprapubic

Theme: GIT diagnosis

- a. Crohn's disease
- b. ulcerative colitis
- c. angiodysplasia
- d. intusuception
- e sigmoid ca
- f rectum ca g ceacum ca
- 1 nt with hy of alter
- 1.pt with hx of alternate bowel habits, most of time with bloody diarrhea, over 65 years , histology shows rose thorn ulcers crohn age 65 and crohn non -sense
- 2. a pt has bloody diarrhea, histology shows crypt abscesses uc
- 3. a baby is crying too much, plain x-ray shows transverse line just below ubilicus intus
- 4 an old man with iron deficiency anemia has colonoscopy up till the hepatic flexure, this was normal

Secondly ans for 4 is Cancer because right side never produces bleeding only hint of Cr is Ferrum dropping

referring to cancer of right gut it is very often there is not blood visiable at all. The patient has anaemia, why?

because he is losing blood but not significant amount (unvisiable). First sign of right gut cancer is not bleeding as a bleeding - Fe problem or anaemia.

5. 3cm ulcerated lesion on 12 cm above the anus on colonoscopy.

Theme: deafness

- a b/l conductive deafness acoustic neuroma
- b b/l sensory deafness presbyosis noise induced deafness

Exposure to intense noise results in loss of hair cells in the organ of Corti. Although persons vary greatly in susceptibility to noise-induced hearing loss, nearly everyone loses some hearing if exposed to sufficiently intense noise for an adequate time. Any noise > 85 dB is damaging. High-frequency tinnitus usually accompanies the hearing loss. Loss occurs first at 4 kHz and gradually occurs in the lower and higher frequencies as exposure continues. In contrast to most sensorineural hearing losses, loss is less at 8 kHz than at 4 kHz. Blast injury (acoustic trauma) produces the same kind of sensory hearing loss.

So, it Is b/I sensorineural as sun says

- c uni/lat conductive deafness otosclerosis
- d uni/lat sensory deafness noise induced deafness
- e total deafness otitis media with effusion

The file http://www.aippg.com/plab-uk/EMQs/July%202003%20plab%20exam.pdf is a secure document that has been embedded in this document. Double click the pushpin to view.



The file http://www.aippg.com/plab-uk/EMQs/plab_mock_tests.PDF is a secure document that has been embedded in this document. Double click the pushpin to view.



The file http://www.aippg.com/plab-uk/EMQs/plab_themes_emqs.pdf is a secure document that has been embedded in this document. Double click the pushpin to view.



The file http://www.aippg.com/plab-uk/EMQs/PLAB%202%20Examination.pdf is a secure document that has been embedded in this document. Double click the pushpin to view.



The file http://www.aippg.com/plab-uk/EMQs/PLAB%202%20History.pdf is a secure document that has been embedded in this document. Double click the pushpin to view.



The file http://www.aippg.com/plab-uk/EMQs/PLAB_2Counselling.pdf is a secure document that has been embedded in this document. Double click the pushpin to view.



The file http://www.aippg.com/plab-uk/EMQs/plab%202%20material.pdf is a secure document that has been embedded in this document. Double click the pushpin to view.



The file http://www.aippg.com/plab-uk/EMQs/plab_osce_download_beta_version.pdf is a secure document that has been embedded in this document. Double click the pushpin to view.



The file http://www.aippg.com/plab-uk/EMQs/plab%202%20stations_beta_version.pdf is a secure document that has been embedded in this document. Double click the pushpin to view.



Ads by Google **MCQ MRCP IELTS MCQ Exam** Water

Index

Water, Electrolytes and Acid Base disturbance Medical Mock MCQ test

29:53

Show all questions

1 / 19 =>

Regarding body waterall are true except

- Α. in a healthy 65 Kg male ...it is about 40 Liters in amount
- 70 % of total body water is intracellular В.
- 70 % of extra cellular water is in the interstitium C.
- D. ? water moves between different body compartments by an active process
- Ε. whole body extra cellular water is about 12 liters

Index

ID over 2500 speciesFast I.D. of over 2500 species of aerobic and anaerobic bacteria. www.biolog.com

AdChoices D

Ads by Google MCQ MRCP

<u>IELTS</u>

Sample Test

Academic Test

MRCP MCQ Tests

Respiratory system

Mock MCQ

Show all questions

1 / 49 =>

The lungsAll are true except

- A. ? the right lung has 10 segments
- B. ? the left lung had 9 segments
- C. ? the visceral pleura is exteremly sensitive to pain
- D. ? the parietal pleura is extremely sensitive to pain
- E. ? the left upper lobe has 4 segments

MRCP MCQ Tests

Ads by Google Mo

MCQ MRCP

IELTS

Sample Test

Academic Test

MRCP MCQ Tests

Hepatology

Hepatology Mock MCQs

29:53

Show all questions

1 / 30 =>

Regarding the liver, all are true except

- A. ? 15% of the liver is composed of cells other than hepatocytes
- B. ? clearance of bacteria, viruses and erythrocytes is done by Kupffer cells
- C. ? Ito cells have a role in the uptake and storage of vitamin A
- D. ? Vitamin K and folic acids are stored in a huge amount
- E. ? hapatic synthesis of urea, endogenous proteins and amino acid release by the liver all are suppressed during fasting

MRCP MCQ Tests

Cyber Learners

Language and Tutoring School English, Japanese, Chinese Language www.cyberlearnersschool.com

AdChoices ▷

Ads by Google

MCQ MRCP

IELTS

MRCP Questions Academic Test

MRCP MCQ Tests

Nephrology

Nephrology Mock MCQ

74:53

Show all questions

1 / 50 =>

A normal kidneyall are true except

- A. ? erythropoieten is secreted by peritubular cells in response to hypoxia
- B. ? hydroxylates 1- hydroxycholecalciferol to its active form
- C. ? renin is secreted from the juxta glomerular apparatus
- D. ? locally produced prostaglandins have a very important role in maintaining renal perfusion
- E. ? 90% of the erythropoietin comes from the kidneys and 10 % from the liver.

MRCP MCQ Tests

Used MRI and CAT Scan

All Manufacturers Wholesale Pricing Call 718-317-0124 MonarchMedical.com

AdChoices 🕞

Ads by Google

MCQ MRCP

IELTS Test

IELTS Mock

IELTS Practice

MRCP MCQ Tests

Endocrinology

Mock MCQ

59:53

Show all questions

1 / 49 =>

When we are trying to investigate the endocrine system for a disease, the followings are true except

- A. ? the release of many hormones is pulsatile, so a random blood sample is usually useless
- B. ? many endocrine glands have what is called incidentalomas
- C. ? many endocrine tumors are difficult to classify as malignant or benign during histopathological examination
- D. ? if you suspect a hormonal excess then choose a suppression test
- E. ? endocrinal abnormalities are rarely characterized by loss of normal regulation of hormonal secretion

MRCP MCQ Tests

Endocrine System Cancer

Are you a Journalist or a HCP? Info on Endocrine System Cancer at www.thewhiteroom.info

AdChoices D

Ads by Google Diabetes MCQ MRCP English Test IELTS Test

MRCP MCQ Tests

Diabetes and metabolic diseases

Mock MCQ

24:53

Show all questions

1 / 20 =>

Diabetes mellitus may be associated with many genetic syndromes, all of the following associations are true except:

- A. ? Myotonia dystrophica
- B. ? Down syndrome
- C. ? lipodystrophy
- D. ? Friedriech's ataxia
- E. ? nesidiolastosis

MRCP MCQ Tests

Cyber Learners

Language and Tutoring School English, Japanese, Chinese Language www.cyberlearnersschool.com

AdChoices 🕞

Ads by Google

MCQ MRCP

IELTS

Academic Test

English Test

MRCP MCQ Tests

Cardiology

Mock MCQ

44:53

Show all questions

1/36 =>

The followings are causes of prominent R wave in Lead V1 EXCEPT:

- Α. Posterior wall myocardial infarction.
- ? В. RBBB.
- C. ? Mirror image dextrocardia.
- D. ? Wolf-Parkinson-White Syndron type A.
- Ε. ? Wolf-Parkinson-White Syndrom type B.

MRCP MCQ Tests

MRCOG & DRCOG Courses
MCQ, EMQ, SAQ and OSCE courses Exam oriented - in Birmingham
www.acecourses.co.uk

AdChoices D

Ads by Google MCQ MRCP

IELTS Test

IELTS Mock

IELTS Practice

MRCP MCQ Tests

Cardiology and Chest

Mock MCQ

23:53

Show all questions

1 / 15 =>

Primary pulmonary hypertensionall are true...Except

- A. ? an associated with HIV infection has been seen.
- B. ? medial hypertrophy and fibrinoid necrosis are seen in ALL branches of the pulmonary arterial tree and result in pulmonary vascular obstruction
- C. ? physicial signs are usually unimpressive until right sided heart failure sets in
- D. ? 5 out of every ten cases are familial.
- E. ? most patients die within 2-3 years of diagnosis.

MRCP MCQ Tests



AIIMS NOVEMBER 2002 QUESTIONS WITH SUGGESTED ANSWERS AND EXPLANATIONS EXCLUSIVE AIPPG FEATURE FREE!

If you are not at AIPPG you are missing something!

This is the final version of AIIMS Answers. Few (< 5) questions have missing or doubtful answers. In case of any corrections pleaseCONTRIBUTE BY <u>USING THIS FORM (CLICK HERE)</u>(new window).

UPDATED: 1 AM IST 5TH Jan 2003

Word Document Printable version of this aiims paper available at www.aippg.com/PG/.

- 1) Which activity will be difficult to perform for a patient with an anterior cruciate deficient joint?
- 1. Walk downhill
- 2. Walk uphill
- 3. Sit Cross Leg
- 4. Getting up from sitting

Ans (1)

- 2) The treatment of choice for atticoantral variety of CSOM is
- 1. Mastoidectomy
- 2. Medical Management
- 3. Underlay myringoplasty
- 4. Insertion of ventilation tube

Ans 1

- 3) The most appropriate menagement of antrochoanal polyp in children is
- 1. Caldwell Luc Operation
- 2. Intranasal Polypectomy
- 3. Corticosteroids
- 4. Wait and Watch

Ans 2

- 4) The cough response caused while cleaning the ear canal is mediated by stimulation of
- 1. The V Cranial Nerve
- 2. Innervation of external ear canal by C1 C2.
- 3. The X Cranial Nerve
- 4. Branches of VII Cranial nerve

Ans 3

Contribute to aippg.com by using this form (a new window will open-click here)

- 5) A 38 year old gentleman reports of decraesed hearing in right ear for the past 2 years. On testing with a 512 Hz tuning fork the Rinne's test (without masking) is negative on the right ear and positive on left ear. With the weber'a test being percieved as louder in the left ear. The patient most likely has
- 1. Right conductive hearing loss
- 2. Right sensorineural hearing loss
- 3. Left sensorineural hearing loss

4. Left conductive hearing loss

Ans 2

- 6) Which of the following is not correct fot Ethmoidal Polyp
- 1. Allergy is an etiological factor
- 2. Occur in first decade of life
- 3. Are Bilateral
- 4. Are often associated with bronchial asthma

Ans 2 [Ref CMDT Allergic polyps can be associated with ASTHMA, they occur in 2nd decade-Dhingra]

- 7) Foetal hydronephrosis is diagnosed in mother at 34 weeks of gestation. The amniotic fluid is nornal \. Which of the following is the most appropriate management.
- 1. Fetal intervention to decompress hydronephrotic kidney
- 2. Premature termination of pregnancy followed by pyeloplasty
- 3. Delivery at term followed by radiological examination
- 4. Delivery at term followed by pyeloplasty

Ans 3

- 8) A 2 year old boy has Vitamin D refractory Rickets. Investigations show serum calcium to 9 mg/ dl, phosphate 2.4 mg/ dl, alkaline phosphatase 1040 IU. Parathyroid hormone level and bicarbonate levels are normal. The most probable diagnosis is
- 1. Distal Renal Tubular Acidosis
- 2. Hypophosphatemic Rickets
- 3. Vitamin D dependent rickets
- 4. Proximal Renal Tubulat acidosis

Ans 2

- Neurological complications of meningitis include all of the following except:
- 1. Seizures
- 2. Increases intracranial pressure
- 3. Cerebral hematoma
- 4. Subdural effusions

Ans 3

- 10) The gold standard for definative diagnosis of extrahepatic biliary atresia is
- 1. Per operative Cholangiography
- 2. hepatobiliary scintigraphy
- 3. Alkaline Phosphatase Level
- 4. Liver Biopsy

Ans 2

- 11) The length of feeding tume to be inserted for transpyloric feeding is measured from the tip of
- 1. Nose to umblicus
- 2. Ear lobe to umblicus
- 3. Nose to knee joint

4. Ear lobe to knee joint

Ans 1

- 12) Which layer of epidermis is underdevloped in VLBW infants in initial 7 days
- 1. Stratum germinavatum
- 2. Stratum granulosum
- 3. Stratum lucidum
- 4. Stratum corneum

Ans 4

- 13) In pediatric advanced life support intraosseous access for drug fluid administration is recommended for pediatric age of
- 1. <1 yrs age
- 2. <5 yrs age
- 3. <6 yrs age
- 4. Any age

Ans 3 [Prashant , Banglore] [Nelson - "Intraosseous infusion is an easily achieved alternative to an IV line when vascular access is essential and a peripheral IV live cannot be rapidlt placed in children 6yrs or younger]

- 14) A 3 yr old boy is brought to casualty by his mother with progressive shortness of breath for 1 day. The child has a history of bronchial asthma. On examination, the child is blue gasping and unresponsive. What will you do first
- 1. Intubate
- 2. Administer 100% oxygen by mask
- 3. Ventilate with bag and mask
- 4. Administer nebulized salbutamol

Ans 2 (100%??)

- 15) A 5-yr old child presents with confusion, increased salivation, lacrymation, fasiculations, miosis, tachycardia and hypertension. Which of the following poisons can cause these manifestations.
- 1. Opium
- 2. Organophosphate insectiside
- 3. Dhatura
- 4. Organochlorine pesticide

Ans 2

- 16) The Drug of choice for thoracic actinomycosis is
- 1. Amphotericin B
- 2. Penicillin
- 3. Co trimaxozole
- 4. Itraconazole

Ans 2

17) All of the following statements regarding malignant potential of colorectal polyps are true except

- 1. Polyps of familial polopyosis coli could undergo malignamt change
- 2. Pseudepolyps of ulcerative colitis has high risk of malignancy
- 3. Villous adenoma is associated with high risk of malignancy
- 4. Juvennile polyps has little or no risk

Ans 2

- 18) A patient presents with respiratory symptoms ie: cough, hemoptysis and glomerulonephritis. His c-ANCA levels in serum d to have been raised. The mosty likely diagnosis is
- 1. Goodpastures Syndrome
- 2. Classic Polyarteritis Nodosa
- 3. Wegners Granulomatosis
- 4. Kawasaki syndrome

Ans 3

- 19) The gene that regulates normal morphogenesis during devlopment is
- 1. FMR-1 GENE
- 2. Homeobox Gene
- 3. P-16
- 4. PTEN

Ans (2) P-16 Is tumour supression gene involved in devlopment(robbins), PTEN is phosphatase tensin gene involved in Breast, prosrate, tomours, FMR - 1 is familial mental retardation gene involved IN FRAGILE X SYNDROME. Also ref LANGMAN EMBRYOLOGY **8th ED** which implicates HOMEOBAX = HOX GENES IN syndactly / polydactly and other things.[Maniks, Chennai;]

- 20) All of the following familial syndromes are associated with the devlopment of pheocromocytomas EXCEPT
- 1. Sturge Weber Syndrome
- 2. Von Recklinghausen Disease
- 3 MEN Type II b
- 4. Prader Villi Syndrome

Ans 4

- 21) The pathogenesis of hpyocromic anaemia in lead poisoning is due to
- 1. Inhibition of enzymes involved in heme biosynthesis
- 2. Binding of lead to transferrin, inhibiting transport of iron
- 3. Binding of lead to cell membrane of erythroid precursors
- 4. Binding of lead to ferretin inhibiting their breakdown into hemosiderin

Ans 1

- 22) Which finding on electron microscopy indicates irreversible cell injury
- 1. Dilatation of endoplasmic reticulum
- 2. Dissociation of ribosomes from rough endoplasmic reticulum
- 3. Flocculent densities in mitochondria
- 4. Mylein figures

Ans 3

23) The FENTON reaction leads to free radical generation when

- 1. Radiant energy is absorbed by water
- 2. Hydrogen peroxidase is formed by Myeloperoxidase
- 3. Ferrous ions are converted into ferric ions
- 4. Nitric oxide is converted into peroxynitrite anion

Ans 3

- 24) Familial amyloidotic polyneuropathy is due to amyloidosis of nerves caused by deposition of
- 1. Amyloid associated protein
- 2. Mutant calcitonin
- 3. Mutant transthyretin
- 4. Normal transthyretin

Ans 3

- 25) Lardaceous spleen is seen due to deposition of amyloid in
- 1. Sinusoids of red pulp
- 2. White pulp
- 3. Pencilliary artery
- 4. Splenic trabeculae

Ans 1

26) A 42 year old man was referred with a 2 week history of fever, weakness, bleeding gums. Peripheral smear showed pancytopenia. The bone marrow examination revealed 26 % blasts, frequently exhibiting Auers rods, and mature myeloid cells. An occasional neutrophil with pelger huet anamoly was also noted

Which of the following cytochemical stains is most likely to be positive:

- 1. Acid phosphatase
- 2. Nonspecific esterase
- 3. Myeloperoxidase
- 4. Toulidine Blue

Ans

This is typical Myleodysplasttic syndrome: RAEB -T

Features 20-29% blasts in bone marrow, 5-29% blasts in peripheral blood, Auer rods in myeloblasts or other cells of the neutrophil cell line, Auer rods present in 70% of cases, Ringed sideroblasts may be numerous, Hypercellular marrow in 80-90% of cases.

Contribute to aippg.com by using this form (a new window will open-click here)

- 27) Dystrophic calcification is seen in:
- 1. Rickets
- 2. Hyperparathyroidism
- 3. Atheromatous plaque
- 4. Vitamin A intoxication

Ans 3

28) Accumalation of sphingomylein in phagocytic cells is a feature of

- 1. Gauchers Disease
- 2. Niemann Pick Disease
- 3. Tay Sachs Disease
- 4. Downs syndrome

- 29) Aschoff Bodies in Rheumatic heart disease show all the following features except
- 1. Anitschkow cells
- 2. Epitheloid cells
- 3. Giant cells
- 4. Fibrinoid necrosis

Ans 3

- 30) All of the following features are seen in asbestosis except:
- 1. Diffuse pulmonary interstitial fibrosis
- 2. Fibrous pleural thickening
- 3. Emphysema
- 4. Calcific pleural plaques

Ans 3

Contribute to aippg.com by using this form (a new window will open-click here)

- 31) Which of the following statements is true regarding drugs used in parkinsonism
- 1. Amantidine causes ankle oedema
- 2. Levodopa is particularly effective in reducing tremor
- 3. Amantidine is more effective then levodapa
- 4. Antimuscarinics are effective in drug induced parkinsonism

Ans 1 [Manicks, Stanley Med College] [Choice 4 seems to be true but only "CENTRAL ANTIMUSCARINCS" are effective in drug induced parkinsonism. Amantidine also causes livedo reticularis, levodopa reduces hypokinesia and rigidity first and lastly tremor. Amantidine action is faster than levodopa but less effective]

- 32) Prostaglandlins (PGs) have effects on a variety of tissues. The different prostaglandlins may have different effects. Which of the following is not a correct statement.
- 1. The human arteriolar smooth muscle is relaxed by PGE 2 and PGI 2, where as TXA 2 and PGF 2 alpha cause vasoconstriction.
- 2. PGE 1 and PGI 2 inhibit platelet aggregation, where as TXA2 facilitate aggregation.
- 3. PGE 2 has marked oxytosic action while PGF 2 alpha has tocolytic action
- 4. PGE 2 is a bronchodilator where as PGF 2 alpha is a bronchoconstrictor

Ans 3

- 33) Which of the following diuretics decrease the renal lithium clearance
- 1. Acetazolamide
- 2. Hydrochlorthiazide
- 3. Furosemide
- 4. Spirolonolactone

Ans 3

34) The following is true for Mycoplasmas except

- 1. Multiply by binary fission
- 2. Are sensitive to Beta lactam group of antibiotics
- 3. can grow in cell free culture media
- 4. require sterols for growth

Ans 2

35) Inhibition of 5 lipoxygenase is useful in

- 1. Cardiac Faliure
- 2. Bronchial Asthma
- 3. Hepatic Faliure
- 4. Arthritis

Ans 2

36) Rapid induction of anaesthesia occurs with which of the following inhalational anaesthetics

- 1. Isoflurane
- 2. Halothane
- 3. Desflurane
- 4. Sevoflurane

Ans (4) ref Lee [less solublity in blood means more rapid induction, however quicker emergence after discontinuing depends upon solublity and redistribution in lipids of body as well.]

Contribute to aippg.com by using this form (a new window will open- click here)

37) Which muscle relaxant increases intracranial pressure

- 1. Mivacurium
- 2. Atracurium
- 3. Suxamethonium
- 4. Vecuronium

Ans 3

Contribute to aippg.com by using this form (a new window will open-click here)

38) The $\mu(Mu)$ opoid receptor is responsible for the following effects except

- 1. Miosis
- 2. Bradycardia
- 3. Hypothermia
- 4. Bronchodilation

Ans 4

39) Pulmonary fibrosis is a common complication with

- 1. 6 mercapto purine
- 2. Vincristine
- 3. Bleomycin
- 4. Adriamycin

Ans 3

40) Whuich of the following gas is used to decrease pulmonary artery pressure in adults

- 1. Nitrous Oxide
- 2. Nitrogen Dioxide
- 3. Nitric Oxide
- 4. Nitrogen

Ans 3

41) The topical use of which of the following antibiotics is not recomended

- 1. Lignocaine
- 2. Bupivacaine
- 3. Cocaine
- 4. Dibucaine

Ans 2

42) The use of succinylcoline is NOT contraindicated in

- 1. Tetanus
- 2. Closed head injury
- 3. cerebral stroke
- 4. hepatic faliure

Ans 4

43) Which of the following is the treatment of choice of for cryptococcal meningitis

- 1. Fluconazole
- 2. Itraconazole
- 3. Flucytosine
- 4. Amphoterecin B

Ans 4

- 44) The lymphocytopenia seen a few hours after administration of a large dose of prednisolone to a patient with lymphocytic leukemia is due to :
- 1. Massive lymphocyte apoptosis
- 2. Bone marrow depression
- 3. Activation of cytotoxic cells
- 4. Stimulation of Natural killer cell activity

Ans 1

Contribute to aippg.com by using this form (a new window will open-click here)

- 45) Prolactin secretion will be inhibited by
- 1. haloperidol
- 2. GABA
- 3. Neurophysin
- 4. Dopamine

Ans 4

46) The production of cervical mucous is stimulated by

- 1. Progesterone
- 2. Estradiol
- 3. Estriol
- 4. Pregnenolone

- 47) A travelling nerve impulse does not depolarize the area behind it, because
- 1. It is hyperpolarized
- 2. It is refractory
- 3. It is not self propogating
- 4. The condition is always orthodromic

Ans 2 [Ref Ganong]

- 48) A 10 Deg Centigrade decrease in temperature causes decrease in cerebral metabolic rate by
- 1. 10%
- 2.30%
- 3.50%
- 470%

Ans (4)

Ref Lee With each one degree fall in temperature cerebral metaboism is reduced by 6-7%. Also fall in temp leads to rise in serum potassium & acidosis

- 49) The laboratort report shows values of gonadotropin and ovarian values of the blood sample taken on day 20 of the menstrual cycle of a young woman . Whether her cycle was ovulatory or not may be validly assessed by the reported serum levels of
- 1. FSH
- 2. LH
- 3. Oestradiol
- 4. Progesterone

Ans 4

- 50) Which of the following is NOT a usual feature of right middle cerebral artery territory infarct
- 1. Aphasia
- 2. Hemiparesis
- 3. Facial weakness
- 4. Dysarthria

Ans (1)[Usually left hemisphere is dominant--its infart leads to aphasia]?

- 51. A 5 year old child id scheduled for strabismus(squint) correction.induction of anesthesia is uneventful. after conjuctival incision as the surgeon grasps the medial rectus, the anesthesiologist looks at the cardiac monitor. why do think he did that?
 - 1. he wanted to check the depth of anaesthesia.
 - 2. he wanted to be sure that the blood pressure did not fall
 - 3. he wanted to see if htere was an oculocardiac reflex.
 - 4. he wanted to make sure there were no ventricular dysrhythmias which normally accompany incision.

Ans 3

52. A 55 year old male accident victim in casualty urgently needs blood . the blood bank is unable to determine his ABO group

- , as his red cell group and plasma group , do not match . emergency transfusion of patient should be with
 - 1. RBC corresponding to his red cell group and colloids /crystalloid.
 - 2. whole blood corresponding to his plasma group.
 - 3. O positive RBC and colloids /crystalloid.
 - 4. AB negative whole blood .

- 53. Although more than 400 blood groups have been identified, hte ABO group system the ABO group system remains the most important in clinical medicine because
 - 1. it was the first blood group system to be discovered
 - 2. it has four different blood groups A, B, AB, O(h).
 - 3. ABO(h) antigens are present in most body tissues and fluids .
 - 4. ABO(h) antibodies are invariably present in plasma when persons RBC lacks the corresponding antigen.

Ans 4

- 54. The neurons may get irreversibly damaged if exposed to significant hypoxia for
- 1. 8 min.
- 2. 2 min.
- 3. 30 sec.
- 4. 15 sec.

Ans 1? [correct = 3 to 5 minutes]

- 55. A 41 year old woman presented with a history of aches and pains all over the body and cannot sleep because of the illness and has lost her appetite as well .she has lack of interest in work and doesn't like to meet friends and relatives .she denies feelings of sadness . her most likely diagnosis is :
 - 1. somataform pain disorder .
 - 2. major depression .
 - 3. somatization disorder.
 - 4. dissociative disorder.

Ans 1

- 56. Lack of insight is not a feature of
 - 1. panic disorder.
 - 2. schizophrenia.
 - 3. mania
 - 4. reactive psychosis

Ans 1

- 57. A 25 year ald man with a psychotic illness, was treated with haloperidol 30 mg/day. on the third day he developed pacing, and inability to sit still at one place, the medication likely to be helpful is:
 - 1. phenyoin
 - 2. propanolol
 - 3 .methyl phenidate
 - 4. trihexyphenedyl

Ans 4 TC

Contribute to aippg.com by using this form (a new window will open- click here)

58. A 65 yr . old male is brought to the outpatient clinic with one yr. illness characterized by marked forgetfulness , visual hallucinations , suspiciousness , persojnilty decline , poor self care and prgressive deterioration in his condition . his mini mental status examination (MMSE) score is 10 . his most likely diagnosis:

- 1. dementia
- 2. schizophrenia
- 3. mania
- 4. depression

59. A 16 yr . old girl was brought to the psychiatric emergency after she slashed her wrists to commit suicide . on the enquiry her father revealed that she had made several such attempts of wrist slashing in the past , mostly in response to trivial fights in her house. further she had marked fluctuations in her mood with a pervasive pattern of unstable interpersonal relationship. the most probable diagnosis is :

- 1. border line personlity disorder
- 2. major depression
- 3. histronic personality disorder
- 4. adjustment disorder

Ans 1

60. High resolution CT of the lung is a specialized CT techinque for greater detail of lung parenchyma and it utilizes:

- 1. special lung filters
- 2. thick collimation
- 3 bone algorithm for image reconstruction
- 4. large field of view

Ans 3 [Wide algorithm is the correct term]

61. The folloiwng is not in the diffrential diagnosis of an anterior mediastinal mass:

- 1. teratoma
- 2. neurogenic tumour
- 3. thymoma
- 4. lymphoma

Ans 2

62. A dense persistent nephrogram may be seen in all of following except :

- 1. acute ureteral obstruction .
- 2. systemic hypertension .
- 3. severe hydronephrosis.
- 4. dehydration.

Ans?

63. Which of the following imaging modality is most sensitive to detect early renal tuberculosis:

- 1. IV urography
- 2. ultrasound.
- 3. computed tomography
- 4. MRI

Ans 1 [USG and CT demonstrate advanced TB]

64. A young man with TB presents with massive recurrent hemoptysis . for angiographic treatment which vascular structure should be evaluated first :

- 1. pulmonary artery .
- 2. bronchial art.
- 3. pulmonary v.
- 4. sup. vena cava

- 65. Which of the following imaging modalities is most sensitive for evaluation of extra adrenal pheochromocytoma?
 - 1. USG
 - 2. CT
 - 3. MRI
 - 4. MIGB scan

Ans 4

66. A 15 yr. old 10-12 partial complex seizures per day in adequate 4 drug anti epileptic regime. he had h/o repeated high grade fever in childhood. MRI for epilepsy protocol normal brain scan, what should be the best non invasive strategy to make a definite dx, so that he can be prepared to undergo epilepsy surgery?

- 1. interictal scalp EEG
- 2. video EEG
- 3. interictal 18 F- FDG PET
- 4. video EEG with ictal 99 m Tc- HMPAO brain SPECT

Ans 4

- 67. Which of following is the most radiosensitive phase of cell cycle?
 - 1. G1
 - 2. S
 - 3. G2
 - 4. M

Ans 4 [G2-m - mentioned in many books, M phase is the most radiosensitive]

- 68. X rays are poduced when
 - 1.elecron beam strikes the nucleus of the atom
 - 2. elecron beam strikes the anode
 - 3. elecron beam reacts with the electromagnetic field
 - 4. elecron beam strikes the cathode.

Ans 2

69. Eight yr. old boy presents with swelling in left eye of 3 months duration. examination revealed proptosis of left eye with preserved vision . right eye is normal . CT scan revealed intraorbital extra conal mass lesion .biopsy revealed embryonal rhabdomyosarcoma . metastatic work up was normal. the standard line of treatment is:

- 1. chemotherapy only
- 2. wide local incision.
- 3. enucleation
- 4. chemotherapy & radiotherapy

Ans 4

70. Which morphological type of cataract is most visually handicapping

- 1. cortical
- 2. nuclear
- 3. posterior subcapsular
- 4. zonular

Ans (4) Even less area catract in post subcapsular region involves large area of vision as rays of light have converged as they pass through lens. Nuclear causes loss of vision in later later stages, cortical is usually cuneiform type which does not interfere in vision. [POST.SUBCAPSULAR CATARACT IS DISABLING B'CAUSE ITS IN THE OPTICAL AXIS NEAR THE POST. POLE.HENCE DAYLIGHT VISION IS DISABLED.] DR Prashant V N.

- 71. The standard sutureless catarct surgery done with phaco emulsification and foldable IOL has an incision of:
 - 1. 1mm 1.5mm
 - 2. 2mm -2.5mm
 - 3. 3mm 3.5mm
 - 4. 3.5mm 4mm

Ans 3 [3.2 mm is correct answer also - The size of the phacoprobe within the silicone sleeve is 2.8mm and so the incision cannot be less than 2.8mm. Hence answer is 3-3.5 mm. Refer Peyman, Sanders, Goldberg: Principles and practice of Opthalmology Vol 1 Chapter 7 Pg-622 DR Ruchika Sahay.]

72. A one yr. old child having leucocoria was detected to be haiving a unilateral, large retinoblastoma filling half the globe current therapy would involve:

- 1. enucleation
- 2. chemotherapy followed by local dyes
- 3. direct lase ablation using photo dyanamic cryotherapy
- 4. scleral radiotherapy followed dy chemotherapy

Ans 1

73. A 2 yr. old presented with leucucoria in the right eye since 2 months . on examination , a total retinal detachment was present in the same eye. ultrasound B scan revealed a heterogenous subretinal mass with calcification , associated with a retinal detachment . the most likely clinical diagnosis is :

- 1. coats disease
- 2. retinoblastoma
- 3. toxocariasis
- 4. retinal tuberculoma

Ans 2

74. A 60 yr. old man presented with watering from his left eye since one year . syringing revealed a patent drainage system. rest of the ocular eaxmination was normal . a provisional dx. of lacrimal pump failure was made. confirmation of this dx. would be :

- 1. dacryoscintigraphy
- 2. dacryocystography
- 3. pressure syringing
- 4. canaliculus irrigation test

Ans 1

75. While working in the neonatal ICU your team delivers a premature infant at 27 wks. of gestatoin and weighing 1500 gms. how soon will you request fundus examination by an opthalmologist

- 1. immediately
- 2. 3-4 weeks after delivery
- 3. at 34 weeks gestational age
- 4. at 40 weeks gestation period

Ans 3 [In prematures less than 28 weeks and those weighing less than 1500 gm {or those weighing more than 1500 gm and unstable} we check fundus at 6 weeks. Normal neonatal examination is done at 4-6 weeks. Here since child is less than 28 weeks to diagnose retinopathy of prematurity we examine child at 6 weeks = 33 weeks of gestational age ~~ 34 weeks]

76. A friend of yours has a spectacle correction of -6.0 and -8.0. he telephones you one morning and tells that he has started seeing some opacities floating in front of his eyes and that his vision has decreased slightly over the last few days. as an intern in the ophthamology section, what would you do?

- 1.reassure
- 2. refraction and prescribe a new spectacle
- 3. direct ophthamoscopy
- 4. indirect ophthalmoscopy

- 77. A 30 year old male presents with a history of injury to the eye with a leaf 5 days ago and pain, photophobia and redness of the eye for 2 days, what would be the most likely pathology?
 - 1.anterior uveitis
 - 2. conjuctivitis
 - 3. fungal corneal ulcer
 - 4. corneal laceration
- Ans 3 [Key word is Injury with vegetable matter, Pain points towards ulcer, Fungal corneal ulcer does have **some** signs though less. In other words fungal corneal ulcer does **not** have a totally asymptomatic presentation. The answer could have been corneal laceration but then the presentation would have been acute not after 5 days]
- 78. The most likely diagnoss in a new born who has radio- opaque shadow with an air -fluid level in the chest along in the chest along with hemivertebra of the 6th thorasic vertebra on plain x-ray is
 - 1.congenital diaphragmatic hernia
 - 2. esophageal duplication cyst
 - 3. bronchogenic cyst
 - 4. staphylococcal pneumonia

Ans 3

- 79. Failure to pass meconium within 48 hrs of birth in a new born with no obvious external abnormality should lead to suspicion of
 - 1. anal arterisia
 - 2. congential pouch colon
 - 3. congential aganglionosis
 - 4. meconium ileus

Ans 3

- 80. The metabolic derangement in congenital pyloric stenosis is
 - 1. hypochloremic alkalosis
 - 2. hyperchloramic alkalosis
 - 3. hyperchloramic acidosis
 - 4. hypochloramic acidosis

Ans 1

- 81. In neonatal cholestasis, if serum gama- alutamyl trnaspeptidase is more than 600 IU/L the most likely diagnosis is:
 - 1. neonatal hepatitis
 - 2. choledochal cyst
 - 3. hypothyrodism
 - 4. biliary atresia

Ans 4 [In liver obstruction alkaline phosphate is increased îîî, concurrent increase in GGTP indicates that alkaline phosphate source is in liver; in other words Gamma-GTP helps in differentiating liver / bone source of ALP]

- 82. These ventral spinal rootlets are more prone to injury during decompressive operations because they are shorter and exit in more horizontal direction:
 - 1. C5
 - 2. C6
 - 3. C7
 - 4. T1

Ans (1). The ventral spinal rootlets are more horizontal and shorter at upper levels.

- 83. The arachnoid villi responsible for CSF absorption protude mainly in the :
 - 1. sup. saggital sinus
 - 2. inf. saggital sinus
 - 3. straight sinus
 - 4. transverse sinus

Ans 1 Arachnoid villi are more numerous in superior saggital sinus; CSF is absorbed from villi.

- 84. The term post traumatic epilepsy refers to seizures occuring ::::
 - 1. within moments of head injury
 - 2. within 7 days of head injury
 - 3. several wks. to months after head injury
 - 4. many yrs. after head injury

Ans 4

- 85. Treatment of squaous cell carcinoma of anal canal is:
 - 1. cisplastin based chemotherapy followed by radical radiotherapy
 - 2. abdominoperineal resection
 - 3. radical radiotherapy
 - 4. radical radiotherapy followed by mitomycin C based chemotherapy

Ans 1

- 86. All of the following are indications for surgery in gastric lymphomas except:
 - 1. bleeding
 - 2. perforation
 - 3. residual disease following chemotherapy
 - 4. intractable pain

Ans 4

87. A 22 yr old man presents with a solitary 2 cm space occupying lesion of mixed echogenicity in the right lobe of the liver on USG .the rest of the liver is normal . which of the following tests s/b done:

- 1. ultrasound guided biopsy of the lesion
- 2. hepatic scintigraphy
- 3. hepatic angiography
- 4. contrast enhanced CT scan of the liver

Ans 4

- 88. Which one of the foll. preservatives is used while packing catgut cultures
 - 1. isopropyl alcohol
 - 2. colloidal iodine
 - 3. glutaraldehyde
 - 4. hydrogen peroxide

Ans 1

89. Ramkumar a 70 yr. old hypertensives male was admitted in the intensive care unit with transmural anterolateral myocardial infarction . his condition was stable till 5th day of admission , when he developed a pericardial friction rub and pleuritic chest pain which persisted despite narcotic and steroid therapy . on the 7th morning he suddenly developed marked hypotension . on exam. there was distension of jug. veins , accompanied with electromechanical dissociation . most likely , the patient had developed :

- 1. severe acute mitral regurgitaion
- 2. vent. septal rupture
- 3. rt. vent . rupture

4. ext. cardiac rupture

Ans 4

- 90. A young motorist suffered injuries in a major road traffic accident . he was diagnosed to have fracture of left humerus. he was also having fractures of multiple ribs anteriorly on both sides . on examination , the blood pressure was 80/60 mm hg , and heart rate was 140/minute. the patient was agitated , restless, and tachypnic jugular viens were distended. air entry was adequate in both the lung fields. heart sounds were barely audible. Femoral pulses were weakly palpable but distilly no pulsation could be felt . on priority basis , the immediate intervention would be
 - 1. rapid blood transfusion
 - 2. urgent paricardial tap
 - 3.Intercostal Drainage on both sides
 - 4. Fixation of left femur and repair of femoral artery

Ans 2 [Cardiac tamponade - if blood loss was heavy no distention of juglar veins- hypovolemia]

- 91. 35 year old farmer consulted a local medical pratitioner for recurrent attacks of chest pain . his elder brother had similar complaints and had died suddenly at the age of 40 yrs. the farmer was advised to take nitroglycerine sublingually at the time of pain . however, the patient finds that the intensity of pain is increased by nitroglycerine.mostprobably he is suffering from
 - 1. subacute bacterial endocarditis involving the aortic valve.
 - 2. hypertrophic obtructive cardiomyopathy
 - 3. degenerative mitral regurgitation
 - 4. chronic type a dissection of aorta

Ans 2

- 92. 30 year old man presents with pain on the right flank and hematuria. a cect abdomen reveals a large 8*8 cm sized solid mass in the right kidney and a 3*3 cm solid mass occupying the upper pole of the left kidney. the most appropriate surgical treatment for this patient is
 - 1. bilateral radial nephrectomy
 - 2. right radial nephrectomy and biopsy of the mass from opposite kidney
 - 3. right radial nephrectomy and left partial nephrectromy
 - 4. right radial nephrectomy only

Ans 3

- 93. 40 year old male patient is brought to the emergency room with a stab injury to the chest. on exam. pt. is found to be hemodynamically stable. the neck veins are engorged and the heart sounds are muffled .the foll. statements are true about this patient except:
 - 1. cardiac tamponade is likely to be present.
 - 2. immediate emrgency room thoracotomy s/b done
 - 3. echo should done to confirm pericardial blood .
 - 4.the entry wound should sealed with an occlusive dressing

Ans 2

- 94. The following statements are true about germ cell tumours of testes except:
 - 1. they constitute 90 95 % of all primary testicular tumours
 - 2. seminoma is the MC tumour developing in patients with cryptochid testes
 - 3. alpha fetoprotien is markedly raised in all germ cell tumours .
 - 4. high inguinal orchidectomy is the initial surgical procedure

Ans 3 [Alpha- Fetoprotein is raised only in non seminomatous tumours]

- 95. A 25 yr. old male presents to the emergency department following a road traffic accident .on examination there is pelvic fracture and blood at the urethral meatus .the foll. is true about this pt. except:
 - 1. the ant. urethera is most likely the site of injury

- 2. retrograde urethrography s/b done after the patient is stabilized
- 3. foley catheter m/b carefully passed if RGU is normal
- 4. rectal exam. may reveal a large pelvic hematoma with the prostate displaced superiorly

- 96. The following statements are true about peyronies disease except:
 - 1. pts.present with complaints of painful erection.
 - 2. the condition affects adolescent males
 - 3 the condition associated with dupuytrens contracture of the tendons of the hand
 - 4. spontaneous regression occurs in 50% of the cases

Ans 2

- 97. The active immunity offered by tetanus toxoid is effectively in nearly:
 - 1. 25 % of the patients.
 - 2. 50 % of the patients.
 - 3. 75 % of the patients.
 - 4. 100 % of the patients.
- Ans 4 [80 100 % so nearly 100 -- 75 % also equally correct]
- 98. The commonest org. causing cellulitis is:
 - 1. strep. pyogenes
 - 2. strep. faecalis
 - 3. strep. viridans
 - 4. microaerophillic streptococci

Ans 1

- 99. Which of the following is not a component of crush syndrome:
 - 1. myohemoglobinuria.
 - 2. massive crushing of muscles
 - 3. acute tubular necrosis
 - 4. bleeding diasthesis

Ans 4

- 100. A 25 yr \cdot old young woman has recurrent episodes of headache and sweating .her mother had renal calculi and died after having a neck mass \cdot the P/E reveals thyroid nodule but not clinical sign of thyrotoxicosis \cdot before performing thyroid surgery \cdot the surgeon should order:
 - 1. measurment of thyroid hormones .
 - 2. serial determinations of serum calcium, phosphorus, protein and alkaline phosphatase
 - 3. 24- hrs. urine test for 5- hydroxy indoleacetic acid excretion
 - 4. serial 24 hr. test for catecholamines, metanepharines and vanillylmandelic acid excretion

Ans 4

- 101)During surgery for aortic arch aneurysm under deep hypothermic circulatory arrest which of the following anaesthetic agent administered prior to circulatory arrest that also provides cerebral protection.
- 1. Etomide
- 2. Thiopental sodium
- 3 Propofol
- 4. Ketamine

Ans 1?

102) A 6 year old boy is scheduled for examination of eye under anaesthesia. The Father informed that for the past 6 months the child is developing progressive weaknes of both legs. His elder sibling had dies at age 14 years. Which drug would you definately avoid during anaesthetic management.

- 1 Succinylcoline
- 2. Thiopentone
- 3. Nitrous Oxide
- 4. Vecuronium

Ans 1

Contribute to aippg.com by using this form (a new window will open-click here)

103) In volume cycled respiration the inspiratory flow rate is set at

- 1. 140-160 L/min
- 2. 110-130 L/min
- 3. 60-100 L/min
- 4. 30-50 L/min

Ans (3) [Dr Anandita Das ,Assam] [pediatric rate is upto 30 L/ Minute]

104). Which of the following statements is not correct for vecuronium

- 1. It has high incidence of Cardiovascular side effects
- 2. It has short duration of neuromuscular block
- 3. In usual doses dose adjustment is not required in kidney disease
- 4. It has high lipophillic property

Ans 1..

105) A 10 yr old child presented with headache, vomiting, gait instablity and diplopia. On examination he had papilloedema and gait ataxia. The most probable diagnosis is

- 1. Hydrocephalus
- 2. Brain stem Tumour
- 3. Supraseller tumour
- 4. Midline posterior fossa tumour

Ans 4 [In posterior fossa tumour-

- i) Raised Intra cranial pressure causing -headache, vomiting, diplopia
- ii)Ataxia

Hydrocephalus may be the answer but that is also caused by such a tumour] Dr Rohit Mathur

106) The most recent advance in non invasive cardiac output monitoring is use of

- 1. PA catheter
- 2. Thermodilution technique
- 3. Echocardiography
- 4. Electrical impedence cardiograph technology

Ans 4 (this is a non invasive newer technique; catheter is invasive)

107) While carrying a heavy suitcase. the downward dialocation of glenohumeral joint is resisted by the following muscles **except:**

- 1 Deltoid
- 2. Coracobrachialis
- 3. Short head of biceps
- 4. Lattismus dorsi

108) A 19 yr old boy fell from the motor bike on his shoulder. The doctor diagnosed him as a case of Erb's paralysis. The following signs and symptoms will be observed except

- 1. Loss of abduction at shoulder joint
- 2. Loss of lateral rotation
- 3. Loss of pronation at radioulnar joint
- 4. Loss of flexion at elbow joint

Ans 3

109) A 4 1/2 year girl child always had to wear warm socks even in summer season. On physical examination, it was noticed that she had high blood pressure and her femoral pulse was weak as compared to radial and carotid pulse. A chest radiograph showed remarkable notching of ribs along their lower borders. This was due to:

- 1. Femoral artery thrombosis
- 2. Co archtation of aorta
- 3. Raynauds Disease
- 4. Takayasu's arteritis

Ans 2

110) A 40-year old man was repairing his wooden shed on sunday afternoon. By afternoon, he felt that the hammer was getting heavier and heavier. He felt pain in lateral side of elbow and also found that squeezing water out of sponge hurt his elbow. Which of the following muscles are most likely involved.

- 1. Biceps Brchii and supinator
- 2. Flexor digitorum superficialis
- 3. Extensor carpi radilis longus and brevis
- 4. Triceps brachii and anconeus

Ans 3

111) A 16 year old girl failed in her final examination. Disgusted with life, she cut across the front of her wrist at the flexor retinaculum. She was rushed to hospital, the surgeon noticed that the cut was superficial. All of the following structures would have been damaged except

- 1. Ulnar nerve
- 2. Median nerve
- 3. Palmar cutaneous branch of median nerve
- 4. Superficial branch of radial artery

Ans 2

112) In dislocation of the jaw, displacement of the articular disc beyond the TM joint results from spasm of excessive contraction of the following muscle

- 1. Buccinator
- 2. Lateral pterygoid
- 3. Masseter

4. Temporalis

Ans (2) Latreal Pterygoid is inserted on Mandible

- 113) Following surgical removal of a firm nodular cancer swelling in the right breast and exploration of the right axilla, on examination thepatient was found to have a winged scapula. This occurred due to injury to the
- 1. Subscapular Muscle
- 2. Coracoid process of scapula
- 3. Long thoracic nerve
- 4. Circumflex scapular artery

Ans 3

- 114) A 49-year-old man suffering from carcinoma of prostate was X rayed. He showed areas of sclerosis and collapse of T 10 and T 11 vertebra in X ray. the spread of this cancer to the above vertebrae was through
- 1 Sacral canal
- 2. Lymphatic vessels
- 3. internal vertebral plexus of veins
- 4. Superior rectal veins

Ans 3

- 115) The approximate number of genes contained in the human genome is
- 1.40,000
- 2.30,000
- 3.80,000
- 4. 1,00,000

Ans 3 See references [Human Genome project, earlier thought to be 100 000--- now only 30 000 genes What Does the Draft Human Genome Sequence Tell Us?

By the Numbers: The human genome contains 3164.7 million chemical nucleotide bases (A, C, T, and G).

The average gene consists of 3000 bases, but sizes vary greatly, with the **largest known human gene being dystrophin MCQ**at 2.4 million bases.

The total number of genes is estimated at 30,000 to 35,000 much lower than previous estimates of 80,000 to 140,000 that had been based on extrapolations from gene-rich areas as opposed to a composite of gene-rich and gene-poor areas. Almost all (99.9%) nucleotide bases are exactly the same in all people.

The functions are unknown for over 50% of discovered genes.] This was also reported in science journal, BBC news.

{HARRISON AND HARPER give the answer as 100 000 but CMDT 2002 in genetics chapter 1st page says 30-35000 genes}

- 116) Which of the following would distinguish hydrocephalus due to aqueductal stenosis when compared to that due to dandy walker phenomenon
- 1. Third ventricle size
- 2. Posterior fossa volume
- 3. Lateral ventricular size

4. Head circumference

Ans 2

117) In henoglobin, the innate affinity of Heme for carbon mono oxide is diminished by the presence of

- 1. His F-8
- 2. His E-7
- 3. Gly B-6
- 4. Thr C-4

Ans 2

118) Substrate concentration used for determining the activity of an enzyme having $Km = x \mu m$ will be

- 1. 2 x µm
- 2. 4 x µm
- 3. $8 \times \mu m$
- 4. $10 \times \mu m$

Ans 1 [Michaelis constant Km is numerically equal to the substrate concentration when reaction velocity is half of Vmax maximum velocity, therefore conc is 2 x µm]

119) The Antibiotic that inhibits protein synthesis by premature chain termination and which structurally resembles amino acyl T RNA is

- 1. Tetracycline
- 2. Chloramphenicol
- 3. Puromycin
- 4. Erythromycin

Ans 3

120) In post-hepatic jaundice, the concentration of conjugated bilirubin in the blood is higher than that of unconjugated bilirubin because.

- 1. There is in increased rate of destrucyion of red blood cells.
- 2. The unconjugated bilirubin is trapped by the bile stone produced in the bile duct.
- 3. The conjugation process of bilirubin in liver remains operative without any interference.
- 4. The UDP- glucuronosyl-transferase activity is increased manifold in obstructive jaundice.

Ans 3

121) If a biochemical test gives the same reading for a sample on repeated testing, it is inferred that the measurement is:

- 1. Precise.
- 2. Accurate.
- 3. Specific.
- 4. Sensitive.

Ans (1) [Dr Pyari, Thrissur; Azhlagu, Chennai: HARPER says that repeatablity of test is precision and getting results within reference range is accuracy]

122) An alpha helix of a protein is most likely to be disrupted if a missense mutation introduces the following armino acid within the alpha helical structure:

- 1. Alanine.
- 2. Aspartic acid.
- 3. Tyrosine.
- 4. Glycine.

Ans 4 [Glycine and proline introduce a bend in structure of protein, hence alpha helix disrupted, DR Santosh K]

123) During gluconeogenesis reducing equivalents from mitochondria to the cytosol are transported by:

- 1. Malate.
- 2. Asparate.
- 3. Glutamate.
- 4. Oxaloacetate.

Ans 1

124) On the molecular size of the protein:

- 1. Chromatography on a carboxymethyl (CM) cellulose column.
- 2. Iso-electric focusinhq.
- 3. Get filtration chromatography.
- 4. Chromatography on a drethylaminoethyl (DEAE) cellulose coloumn.

Ans 3

125) At the phystological ph, the DNA molecules are:

- 1. Posmyely charged.
- 2. Negatively charged.
- 3. Neutral.
- 4. Amphipathic.

Ans 4

126) One of the following enzymes is not a protein:

- 1. DNAase.
- 2. Abzyme
- 3. Eco RI
- 4. Ribozyme.

Ans 4

127) The following hormone does not have any intracellular receptor:

- 1. Vitamin D3.
- 2. Cortisone.
- 3. Adrenaline.
- 4. Thyroxine.

Ans 3

128) When a diagnostic test is used in "series" mode, then:

- 1. Sensitivity increases but specificity decreases.
- 2. Specificity increases but sensitivity decreases.

- 3. Both sensitivity and specificity increase
- 4. Both sensitivity and specificity decrease

Ans (2) [Nirmal, Med College Thrissur] Aiims answer Contribute to aippg.com by using this form (a new window will open-click here

129) The preferred public health approach to control non-communicable diseases is:

- 1. Shift the population curve of risk factors by a population based approach.
- 2. Focus on high risk individuals for reducation of risk.
- 3. Early diagnosis and treatment of indentified cases.
- 4. Individualdisease based vertical Programmes.

Ans 1? [choice 2 is more practible and less expensive]

130) All of the following statements about rheumatic fever/heart disease epidemiology in India are true except:

- 1. Its prevalence varies between 2 to 11 per 1000 children aged 5-16 years.
- 2. Mitral regurgiration is the commonest cardiac lesion seen.
- 3. It occurs equally in females and males.
- 4. Rheumatic fever occurs in about 2% of streptococal sore throats.

Ans 2

- 131) All of the following statements are true about DPT vaccine expect:
- 1. It should be stored in deep freezer.
- 2. Exposureto direct sunlightr when in use should be avoided
- 3. Store stocks are needed for three months at PHC level.
- 4. Half used vials should not he put back into the cold chain after the session.

Ans 1

132) In Community Needs Assessment approach as a part of the Reproductive & Child Health activities are set at the level of:

- 1. Community.
- 2. Sub-centre.
- 3. Primary health centre.
- 4. District.

Ans (4)Acc to Park, Fixation of targets and allocation of resources for RCH is done at DISTRICT LEVEL.[Pramod, KIMS]

133) A randomized trial comparing the efficacy of two drugs showed a difference between the two with a p value of <0.005. In reality, however the two drugs do not differ. This therefore is an example of:

- 1. Type I error (alpha error).
- 2. Type II error (beta error).
- 3. 1 œ (alpha)
- 4. 1 ß

Ans 1

134) The National Population Policy 2001 aims to achieve net reproduction rate of 1 by the year:

1	2	U	U	5	ı
-				-	

- 2. 2010.
- 3. 2015.
- 4. 2050.

Ans 2 Park 17th [all goals to be acieved by 2010]

135) As per the World Health Organisation guidelines, iodine deficiency disorders are endemic in a community if the precalence of goiter in school age children is more than:

- 1.1%.
- 2.5%
- 3. 10%.
- 4. 15%.

Ans (3?)[10% in general population]

136) The commonest cause of maternal mortality in India is:

- 1. Anemia.
- 2. Hemorrhage.
- 3. Abortion.
- 4. Sepsis.

Ans 2

137) The drug of choice for chemoprophylaxis in contacts of a patient of pneumonic plague is:

- 1. Penicillin.
- 2. Rifampicin.
- 3. Erythromycin.
- 4. Tetracycline.

Ans 4

138) In the grading of Trachoma, Trachomatou. Inflammation-follicular is defined as the presence of:

- 1. Five or more follicles in the lower tarsal conjunctiva.
- 2. Three or more follicles in the lower tarsal conjunctiva.
- 3. Five or more follicles in the upper tarsal conjunctiva.
- 4. Three or more follicles in the upper tarsal conjunctiva.

Ans 3

139) Which is the commonest cause of ocular morbidity in the community?

- 1. Cataract.
- 2. Refracticve error.
- 3. Ocular injury.
- 4. Vitamin A deficiency.

Ans 2 ['Debsanjay']

{WEB REFRENCES - Open in new window

- i) http://www.apjph.org.my/vol11_1/Ocularabs.html
- ii) http://216.239.53.100/search?q=cache:ae8ISWBz1kkC:www.cih.uib.no/journals/EJHD/ejhdv16n2/ejhdv16no2-page165.PDF+ocular+morbidity&hl=en&ie=UTF-8}

Exp : Ocular MORBIDITY CAUSES Trachoma > Refractive error > Vit A deficiency > Ocular Injury

The question says "ocular morbidity". "Morbidity" is "any departure, subjective or objective from a state of physiological well-being". Its not "Blindness", the commonest cause of which is "Cataract". Certainly there are more people with specs that there are with cataract.

If the question had stated children Then TRACHOMA(NOT IN CHOICE) > VIT A DEFICIENCY > Refractive Error. MCQ

- 140) According to the National Programme for Control of Blindness (NPCB) survey (1986-89), the highest prevalence of blindness in India IS IN:
- 1. Jammu and Kashmir.
- 2. Orissa.
- 3. Bihar.
- 4. Uttar Pradesh.

Ans 4 [UP > J & K > maharastra] [Dr Sapna Das, MP]

- 141) In a case-control study of a suspected association between breast cancer and the contraceptive pill, all of the following are true statements except:
- 1. The control should come from a population that has the same potential for breast cancer as the cases.
- 2. The control should exclude women known to be taking the pill at the time of the survey.
- 3. All the controls need to be healthy.
- 4. The attributable risk of breast cancer resulting from the pill may be directly measured.

Ans 4

- 142) Prevlence of a disease:
- 1. Is the best measure of disease frequency in etiological studies.
- 2. Can only be determined by a cohort study.
- 3. Is the number of new cases in a defined population.
- 4. Describes the balance between incidence, mortality and recovery.

Ans 4

- 143) The number of patients required in a clinical trial to treat a specify disease increases as:
- 1. the incidence of the disease decreases.
- 2. the significance level increases.
- 3. the size of the expected treatment effect increased.
- 4. the drop-out rate increases.

Ans 4

- 144) In a controlled trial to compare two treatments, the main purpose of randomization is to ensure that:
- 1. The two groupswill be similar in prognostic factors.
- 2. The clinican does not know which treatment the subjects will receive.
- 3. The sample may be refrred to a known population.
- 4. The clinican can predict in advance which treatment the subjects will receive.

Ans 1

145) A 46- Years old female presented at the eye OPD in a hospital Her vision in the right eye was 6/60

and in left eye 3/60. Under the National Programme for Control of Blindness. She will be classified as:

- 1. Socially blind.
- 2. Low vision.
- 3. Economically blind.
- 4. Normal vision.

Ans 2

146) The visual acuity used as cut off for differentiating "normal" from "abnormal" children in the School Vision Screening Programme in India is:

- 1. 6/6.
- 2. 6/9.
- 3. 6/12.
- 4. 6/60.

Ans 4?

147) All of the following are true for occupational lead posioning except:

- 1. Inhalation is the most common mode of absorption.
- 2. Lead in blood and urine provide quantitative indicators of exposure.
- 3. Average blood level is more important levels above threshold.
- 4. Basophilic stippling is a sensitive parameter of hematological response.

Ans 3

148) Scabies, an infection of the skin caused by Sarcoptes scabiei, is an example of:

- 1. Water borne diseases.
- 2. Water washed disease.
- 3. Water based disease.
- 4. Water related disease.

Ans (2) Dr Nandita, Delhi [water washed-skin & eye infections(Due to poor quality/less quantity of water);

Water borne-all Diseases which have feco-oral transmisson Polio;

Water based-those due to aquatic host:fish tapeworm,guineaworm;

Water related-malaria, filaria & river blindness.]

149) A child has multiple itchy papular lesions on the genitalia and fingers. Similar lesions are also seen in the younger brother. Which of the following is most possible diagnosis?

- 1. Papular urticaria.
- 2. Scabies.
- 3. Atopic dermatitis.
- 4. Allergic contact dermatitis.

Ans 2

150) A 28 year old patient has multiple grouped papulovcesicular lesons on both elbows, knees, buttocks and upper back associated with severe itching. The most likely diagnosis is:

- 1. Pemphigus vulgaris.
- 2. Bullous pemphigoid.
- 3. Dermatitis Herpetiformis.
- 4. Herpes zoster.

- 151) A 45 yerar old male has multiple grouped vesicular lesions present on the T10 segment dematome assocrated with pain. The most likely diagnomis is:
- 1. Hepes zoster.
- 2. Dermatitis herpetiformis.
- 3. Herpes simplex.
- 4. Scabies.

Ans 1

152) A baby"s blood group was determined as O Rh negative. Select the blood group the baby"s mother or father will not have:

- 1. A, Rh Positive.
- 2. B, Rh Positive.
- 3. AB, Rh Negative.
- 4. O, Rh positive,

Ans 3

153) Which of the following statements about Consent is "not true"?

- 1. Consent can only be valid if it is given by person who is sane and has attained maturity i.e. 18 year of age.
- 2. For sterilization of a married person, consent of both spouse i.e. husband and wife is required.
- 3. For artificial insemination, consent of patient alone is required.
- 4. In emergency situation, if no near relative is available, doctors can perform procedure/surgery necessary to save life even without consent, provided that the procedure intendfed is certified to be essential to save life of the patient, by two doctors.

Ans 3

154) Certain obligation the part of doxtor who undertakes post mortem examination are following except:

- 1. The examination should be meticulous and complete.
- 2. Routinely record all positive findings and important negative ones.
- 3. He must keep the police informed about the findings.
- 4. He must preserve viscrea and send for toxicology examination in case of poisoning.

Ans 3

155) Thanatolohgy is the science that deals with:

- 1. Death in all its aspects.
- 2. Solving patermity of child.
- 3. Identification of living.
- 4. Detection of lie.

Ans 1

156) A dead body with suspected poisoning is having hypostasis of red brown or deep blue in colour. It is suggestive of poisoning due to:

1. Nitrates.

- 2. Carbon monoxide.
- 3. Cyanides.
- 4. Barbiturates.

157) Following cranial neve is most commonly involved in patients with sarcoidosis:

- 1. Il Cranial nerve.
- 2. III Cranial nerve.
- 3. VII Cranial nerve.
- 4. IX Cranial nerve.

Ans 3

158) In type II respiratory failure, there is:

- 1. Low PO2 and low PCO2.
- 2. Low PO2 and high PCO2.
- 3. Normal PO2 and high PCo2.
- 4. Low PO2 and normal PCO2.

Ans 2

159) The most common cause of acute corpulmonale is:

- 1. Pneumonia.
- 2. Pulmonary thrombo-embolism.
- 3. Chronic obstructive pulmonary disease.
- 4. Primary spontaneous pneumothorax.

Ans 2

160) All of the following murmurs may be heard in patients with aortic regurgitation except:

- 1. High-pitched decrescendo diastolic murmur.
- 2. Soft, low pitched mid-diastolic rumbling murmur.
- 3. Mid-systolic ejection flow murmur.
- 4. Pansystolic murmur.

Ans 4

161) Following is true regarding opening snap:

- 1. It is a high-pitched diastolic sound.
- 2. It is due to opening of stenosed aortic valve.
- 3. It indicated pulmonary arterial hypertension.
- 4. It precedes the aortic component of second heart sound.

Ans 1 [Dr DS Nag, Jamshedpur]

{Explanation: i)Harrison:The **opening snap** (OS) is a brief, high-pitched, early diastolic sound, which is usually due to stenosis of an AV valve, most often the mitral valve. It is generally heard best at the lower left sternal border and radiates well to the base of the heart. The A2-OS interval is inversely related to the height of the mean left atrial pressure and ranges from 0.04 to 0.12 s.

ii) CMDT: The **opening snap** sound is sharp, widely distributed over the chest, and occurs early after A2 in severe and later in milder varieties of mitral stenosis.

iii)Web: The **opening snap** is a short, high frequency sound which occurs after the second heart sound in early diastole. It usually follows the second sound by about .06-.1 seconds. It is most frequently the result of the audible opening of the mitral valve due to stiffening (i.e. mitral stenosis) or increased flow (i.e. VSD, or PDA).

The **opening snap** is best heard between the apex and the llsb with the diaphragm of the chestpiece firmly pressed. During inspiration the opening snap of mitral origin is softer due to the decreased blood return to the left ventricle. With increased flow accross the tricuspid valve, as in ASD, a **tricuspid opening snap** may be heard, which is loudest at the llsb, and becomes louder with inspiration. Link opens in new window: http://www.music.mcgill.ca/auscultation/heart_text/sound28_text.html

162) All the following diseases are associated with peripheral blood eosinophilia except:

- 1. Allergic bronchopulmonary aspergillosis (ABPA).
- 2. Loffer's syndrome.
- 3. Pulmonary eosinophilic granuloma.
- 4. Chug-Strauss syndrome.

Ans 3

163) A thirty-year man presented with nausea, fevcer and jaundice of 5-days duration. The biochemical tests revea;ed a bilirubin of 6.7 mg/dl (conjugated 5.0 mg/dl) With SGOT/SGPT (AST/ALT) of 123/900 IU/ml. The serological trests showed presence of HB,Ag. IgM anti-HBc and HBeAg. The most likely dragnosis is:

- 1. Chronic hepatitis B infection with high infeetvity.
- 2. Acute hepatitis B infection with high infectivity.
- 3. Chronic hepatitis B infextion with low infectivity
- 4. Acute hepatitis B injectyion with low infecivity.

Ans 2

164. A 29-year-old woman was found to have a hemoglobin of 7.8 g/dl. With a reticulocyte count of 0.8%. The peripheral blood smear showed microcytic, hypochromic anemia. Hemoglobin A2 and hemoglobin F leves were 2.4% and 1.3% respectively. The serum iron ug/dL and 420 ug/dL respectively. The most likely cause of anemia is:

- 1. Iron deficiency anemia.
- 2. B-thallessemia minor.
- 3. Sideroblastic anemia.
- 4. anemia due to chronic infection.

Ans 1

165. A 70-years-old man was administered penicillin intravenously. Within 5 minutes, he developed generalized urticaria, swelling of lips, hypotension and bronchospasm. The first choice of treatment is to administer:

- 1. Chlorpheniramine inj.
- 2. Epinephrine Inj.
- 3. High-does hydrocortisone tablet.
- 4. Nebulized salbutamol.

Ans 2

166) A patient ingested some unknown substance and presented with myoclonic jerks, seizures,

tachycardia and hypotension. The ECG showed a heart rate of 120/minute with QRS interval of 0.16 seconds. The arterial blood revealed a pH of 7.25 PCO2 of 30 mmHg and HCO3 of 15mmol/L. The most likely cause of poisoning is ingestion of:

- 1. Amanita phallodies.
- 2. Ethylene glycol.
- 3. Imipramine.
- 4. Phencyclidine.

Ans 3

167) Significant loss of vision in a patient with a hypertension can occur due to all of the following except:

- 1. Occipital infarct.
- 2. Anterior ischemic optic necuropathy.
- 3. Papilloedema.
- 4. Retinal hemorrhage

Ans 3

168) A 33 years old lady presents with polydypsia and polyuria. Her symptoms started soon after a road traffic accident 6 months ago. The blood pressure is 120/80 mm Hg with no postural drop. The daily urinary output is 6-8 liters. Investigation showed, Na - 130 Meq/l, 65 mg/dL. The plasma osmolality is - 268-mosmol/l and urine osmolality 45 mosmol/l. The most likely diagnosis is

- 1. Central diabetes Insipidus.
- 2. Nephrogenic diabetes Insipidus.
- 3. Resolving acute tubular necrosis.
- 4. Psychogenic polydypsia.

Ans 1

169) A41 year old patient presented with chrome diarrhea for 3 months. A d-xylose absorption test was ordered to look for:

- 1. Carbohydrate mal absorption due to mucosal disease.
- 2. Carbohydrate mal absorption due to chronic Pancreatitis.
- 3. Fat mal absorption due to mucosal disease.
- 4. Fat mal absorption due to chronic Pancreatitis

Answer: - (1)

170) Narcolepsy is characterized by all of the following except:

- 1. Sleep paralysis.
- 2. Cataplexy.
- 3.hallucination.
- 4. Snoring

Answer: - (4)

171) A 25 - Year female presented with mild pallor and moderate hepatosplenomegaly. Her hemoglobin was 92 g/l and fetal hemoglobin level was 65 % She has not received any blood transfusion till date. She is most likely to be suffering from:

- 1. Thalassemia major.
- 2. Thalassemia intermedia.

- 3. Hereditary persistent fetal hemoglobin homozygous state.
- 4. Hemoglobin D, homozygous state.

Answer: - (2) [Dr Vipul, Banglore] [In Thasassemia Intermedia Blood transfusion is not generally required and mild hepatosplenomegaly is seen; in heriditary persistant fetal Hb homozygous state microcytosis is seen]

172) All of the following cause high anion gap metabolic acidosis except:

- 1. Lactic acidosis.
- 2. Salicylate poisoning
- 3. Ethylene glycol poisoning.
- 4. Ureterosigmoidostomy.

Answer: - (4)

173) Chylous ascites is caused by all of the following except:

- 1.Colloid carcinoma of stomach.
- 2. Tuberculosis.
- 3.Trauma
- 4. Nephrotic syndrome.

Answer: - (1) AIIMS

- 174) Adverse effects of Phenytoin include the following except:
- 1.Lymmphadenopathy.
- 2.Ataxia.
- 3. Hypercaleemia.
- 4. Hirsutism.

Answer: - (3)

- 175) Drug induced myopathy can be caused by all of the following except:
- 1. Atorvastatin.
- 2. D-penicillamine.
- 3. Ciprofloxacin.
- 4. Chloroquine.

Answer: - (3)

- 176) The commonest site for hypertensive intra cerebral bleed is:
- 1. Putamen.
- 2- Cerebellum.
- 3. Pons.
- 4. Midbrain.

Ans (1)

- 177) A 12 years-old child presents with fever and cervical lymphadenopathy. Oral examination shows a gray membrane on the right tonsil extending to the anterior pillar. Which of the following medium will be ideal for the culture of the throat swab for a rapid identification of the pathogen:
- 1. Nutrient agar.

- 2. Blood agar.
- 3. Loffler's serum slope.
- 4.Lowenstein Jensen medium.

Answer: - (3)

178) A 56 year old man has painful rashes over his right upper eyelid and forehead for the last 48 hours. He underwent chemotherapy for Non Hodgkin's lymphoma one year ago. His temperature is 98 Degree F, blood pressure 138/76 mm Hg and pulse is 80/ minute. Examination shows no other abnormalities. Which of the following is the most likely diagnosis:

- 1. Impetigo.
- 2. Herpes zoster.
- 3. Pyoderma gangrenosum.
- 4. Erysipelas.

Answer: - (2)

179) A 24-years-old cook in a hostel mess suffered from enteric fever 2 year back. The chronic carrier state in this patient can be diagnosed by:

- 1. Vi agglutination test.
- 2. Blood Culture in Brain Heart infusion broth.
- 3. Widal test.
- 4. C Reactive protein.

Answer: - (1)

180) Chlamydia trachomatis serovars D-K cause:

- 1. Arteriosclerosis.
- 2. Trachoma.
- 3. Lympho-Granuloma Venereum.
- 4. Urethritis

Answer: - (4)

181) Mixed lymphocyte culture is used to identify:

- 1. MHC class I antigen.
- 2. MHC class II antigen.
- 3. B lymphocytes.
- 4. T helper cells.

Answer: - (2)

182) In a patient with AIDS, chorioretinitis is typically caused by:

- 1. Cytomegalovirus.
- 2. Toxoplasma gondii.
- 3. Cryptococcus neoformans.
- 4. Histoplasma capsulatum.

Answer: - (1)

183) A 17 yrs old girl with keratitis and severe pain in the eye came to the hospital and Acanthameaba keratitis was suspected. The patient gave the history of following four points. Out of these which is not a

risk factor for Acanthameaba keratitis:

- 1. Extended wear contact leans.
- 2. Exposure to dirty water.
- 3. Corneal trauma.
- 4. Squamous blepheritis.

Answer: (4)

184) A 2 years old child is brought to the emergency with history of fever and vomiting. On examination he has neck rigidity. The CSF examination shows polymorphs more than 2000/ul, protein 100 mg/dl and glucose 10 mg/dl. The Gram stain shows the presence of Gram-negative coccobacilli. The culture shows growth of bacteria only on chocolate agar and not on blood agar. The causative agent is:

- 1. Neisseria meningitides.
- 2. Haemophilus influenzae.
- 3. Branhamella catarrhalis.
- 4. Legionella pneumophila.

Answer: - (2)

- 185) A cook prepares sandwiches for 10 people going for picnic. Eight out of them develop severe gastroenteritis within 4-6 hrs of consumption of the sandwiches. It is likely that on investigations the cook is found to be the carrier of:
- 1. Salmonella typhi.
- 2. Vibrio cholerae.
- 3. Entamoeba histolytica.
- 4. Staphylococcus aureus.

Answer: - (4)

- 186) A man presents to a STD clinic with Urethritis and urethral discharge. Gram stain shows numerous pus cells but no microorganism. The culture is negative on the routine laboratory media. The most likely agent is:
- 1. Chlamydia Trachomatis
- 2. Haemophilus ducreyi
- 3. Treponema pallidum.
- 4. Neisseria gonorrhoeae.

Answer: - (1)

187) All of the following groups of newborns are at an increased risk of hypoglycemia except:

- 1. Birth asphyxia.
- 2. Respiratory distress syndrome.
- 3. Maternal diabetes.
- 4. Post term infant.

Answer: - (4)

- 188) A twenty years old woman has been brought to casualty with BP 70/40 mm Hg, pulse rate 120/minute and a positive urine pregnancy test. She should be managed by:
- 1. Immediate laparotomy.
- 2. Laparosocopy.
- 3. Culdocentesis.
- 4. Resuscitation and Medical management.

Answer: - (1)

189) In a case of recurrent spontaneous abortion following investigation is unwanted:

- 1. Hysterosopy.
- 2. Testing for antiphospholipid antibodies.
- 3. Testing for TORCH infections.
- 4. Thyroid function tests.

Answer: - (4)

190) In a case of Vesicular mole all of following are high risk factors for the development of choriocarcinoma except:

- 1. Serum HCG levels>1,00,000 u/ml.
- 2. Uterus size larger than 16 week.
- 3. Features of thyrotoxicosis.
- 4. Presence of bilateral theca lutein cysts of ovary.

Answer: - (?) Visit

AIIMS Q & A @aippg.com page for more All India Institue of medical sciences questions

191) Use of oral contraceptive pills are known to protect against following malignancies expect:

- 1. Ovarian carcinoma.
- 2. Endometrial carcinoma.
- 3. Uterine sarcoma.
- 4. Carcinoma cervix.

Answer: - (4)

192) Use of Levo-Norgestrel Releasing intrauterine contraceptive device is helpful in all of the following condition expect:

- 1. Menorrhagia.
- 2. Dysmenorrhea.
- 3. Premenstrual symptoms.
- 4. Pelvic inflammatory disease.

Answer: - (4)

193) Most common cause of vesico-vaginal fistula in India is:

- 1. Gynae Surgery.
- 2. Irradiation.
- 3. Obstructed Labour.
- 4. Trauma.

Ans 3

194) Differential diagnosis of pre-menstrual tension included all of the following except:

- 1. Psychiatric depressive disorder.
- 2. Panic disorder.
- 3. General anxiety disorder.
- 4. Chronic fatigue syndrome.

Ans (?) Contribute to aippg.com by using this form (a new window will open-click here)

195) All of the following are risk factors for postoperative infection after hysterectomy except:

- 1. Surgery for malignancy.
- 2. Age > 50 yrs.
- 3. Urinary catheterization > 7 days.
- 4. Use of blood transfusion.

Answer:-(2)

196) Best parameter for estimation of fetal age by ultrasound in third trimester is:

- 1. Femur length.
- 2. Biparietal diameter.
- 3. Abdominal circumference.
- 4. Inter-ocular distance.

Answer: - (2)

197) A 11-year old boy presented with the complaints of pain in the right arm near the shoulder. X-ray examination revealed an expansile lytic lesion in the upper third of humerus. The most likely diagnosis is:

- 1. Giant cell tumor.
- 2. Unicameral bone cyst.
- 3. Osteochondroma.
- 4. Parosteal Osteosarcoma.

Answer: - (2)

198) The classical flexion and rotation deformities at hip and knee joints as a sequelae of poliomyelitis are due to the contracture of:

- 1. Tensor facia lata.
- 2. Gastrocnemius.
- 3. Tendo Achilles.
- 4. Hamstrings.

Answer: - (1)

199) What would be the most reliable test for an acutely injured knee of a 27 year old athlete?

- 1. Anterior drawer test.
- 2. Posterior drawer test.
- 3. Lachman test.
- 4. Steinmann test.

Answer: - (1?) [DR PRASHANT VN , First test is ANT Drawers test then Lachman Test done , to confirm]

200) Media meniscus of knee joint is injured more often than the lateral meniscus because the medial meniscus is relatively:

- 1. More mobile.
- 2. Less mobile.
- 3. Thinner.
- 4. Attached lightly to femur.

Answer 2

We acknowledge contributions recieved by us Dr Rohit Mathur [Rank 86 in AIIMS], 'Sisdoc' Dr Navita, Dr Nandita, 'nimo' Dr Jigyasa, DR Pyari, Dr Ashish, Dr Manu Varshney, Dr Amit Aggarwal, Debsanjay, DR Prashant, Dr Anandita, 'maniks' Dr Pramod, Dr vipul, Dr Sapna, 'azhlagu' and others...Many answers are under revision and will be posted / corrected soon. This paper will be updated SOON to include more explanations / any possible corrections. Report any corrections to contribute@aippg.com.

Contribute to aippg.com by using this form (a new window will open-click here)

Visit OUR PG message Board

Visit our PLAB forum

AIIMS section

Unified PG Q & A Download

ANSWERS AND EXPLANATIONS © 2002-3 AIPPG.com ALL RIGHTS RESERVED WORLDWIDE

DISCLAIMER: THESE QUESTIONS WERE RELEASED BY AIIMS AUTHORITIES, WE BELIEVE THAT REPRODUCING THEM DOES NOT AMOUNT TO ANY COPYRIGHT / LEGAL VIOLATION. IN CASE THIS IS NOT TRUE MAIL AT copyright@aippg.com AND WE WILL IMMEDIATELY REMOVE THE PAPER FROM THIS SITE. THIS PAPER IS POSTED HERE AND SOLVED FOR THE BENEFIT OF PRE PG ASPIRANTS ONLY.

PLEASE ALSO READ OUR DISCLAIMER / TERMS OF USE BEFORE CONTINUING.

aippg.com

HOME

EXAMINATIONS

AIIMS EXAMS

ALL INDIA PRE PG

PLAB SECTION

OTHER ENTRANCE EXAMS MRCP SECTION

ENTRANCE HELP

FREE MOCK PG EXAMS

MEDICAL STUDENTS' / USMLE **DOWNLOADS**

DOWNLOADS

UNIFIED PG DOWNLOAD

MESSAGE BOARDS

PG MESSAGE BOARD

MRCP/USMLE/IELTS FORUM

AIPPG Residency Site

MISCELLANEOUS

CONTRIBUTE TO AIPPG OFFICIAL LINKS

Your IMG Friendly List

We tell you where to apply. Custom IMG Lists. Free IMG friendly lists. www.MatchAResident.com

High-Yield USMLE Q Banks

For Step 1 and Step 2 CK only from the FIRST AID Authors!

www.UsmleRx.com

AdChoices D



Welcome to AIPPG.com the premier PostGraduate Entrance / PLAB / USMLE / MRCP /IELTS / AMC resource online.

The first ever website for Indian Doctors (Since 2000)

FMGE Forum MOCK PG EXAM Section , MRCP Questions

AIIMS November 2009 (Pdf download) MCQs with answers

AIIMS May 2010 (Pdf Download) MCQs with answers

AIPGMEE 2010 2010 paper MCQs with Answers (PDF download)

Australian Medical Council Exam

Exam Medical Jobs Forum

PG / PLAB EMQ s PAPERS DOWNLOAD

MRCP Information , Links, Mock tests & Books NEW! **IELTS Section & Downloads**

IELTS Forum

Dental PG / ADC Exam / IQE forum PLAB SECTION (MORE EMQS added, answered!)

MRCP / USMLE / IELTS forums PLAB forums

Our forums:

PG ENTRANCE (PG forms/news released here), AIIMS May 2011 Forum,

Question Forum (for difficult questions),

Ads by Google

IELTS General Exam

MCQ MRCP

IELTS Answer Sheet

Dental PG

PLAB: Post PLAB, OSCE , EMQ / SBA.

MRCOG, MRCS MRCP USMLE STEP 1 , STEP 2 CK , STEP 2 CS , STEP 3, RESIDENCY Matching(US).

IELTS (English) Forum

PGI June 2003 Printable version /

AIIMS 17 NOVEMBER 2002

PGI 2003 ANSWERS

(AIPGE)

ALL INDIA JANUARY 2003 SOLVED.

KARNATAKA 2004 Answers NEW! **CMC Vellore**

©2001-10 All rights reserved AIPPG™



AIPPG

<u>High-Yield USMLE Q Banks</u> For Step 1 and Step 2 CK only from the FIRST AID Authors! www.UsmleRx.com
<u>Success in MRCP PACES</u> Get the right preparation method. Succeed with the correct approach. www.e-paces.com
<u>A320,B737, ERJ145,EMB170</u> JAA / DGCA Type Ratings in Dubai fr14.900Euro incl. Free MCC www.riflightacademy.com

K >

AdChoices D

PLAB Home Part 1 Part 2 Books Order Now

PLAB Books List

Page 1 Page 2 [Plab 2 Books] [Reference books(plab)]

EMO BOOKS for plab one Exam:

AIPPG recommends: Solve past EMQs (www.aippg.com/plab-uk/emqs/) then go for EMQ books). Simple rule: the more PLAB EMQs you solve the more you score. If not all do solve one book from each series [Pastest/Una coles/ Medic Byte]. Refer to OHCM / OHCS or reference books for any doubtful answers.

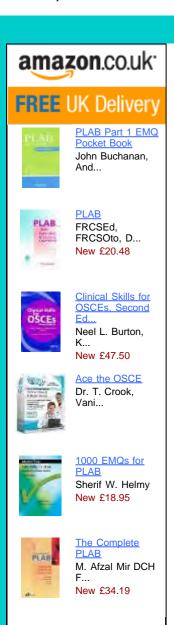
- 1) Extended Match Questions for the PLAB Book 1(MEDIC BYTE): This book contains 252 questions with detailed commentary of the important topics in a style that aids learning of material and also retention of important facts. Included is a CDROM
- 2) Extended Match Questions for the PLAB Book 2: (MEDIC BYTE)(book two same series)
- 3) Extended Match Questions for the PLAB Book 3 (MEDIC BYTE) (book three same series)

These books provide good practise but these are on the **expensive** side....

- 4) <u>PLAB Part 1 EMQ Pocket Book 1</u>: [PASTEST SERIES] Good book, questions asked in this book are highly similiar to those asked in actual exam. Minus point is wrong answers fiven for many emqs. However the 200 emqs simulate plab exam very well. Priced well.
- 5)<u>PLAB Part 1 EMQ Pocket Book 2</u>: Same PASTEST series, It is similar in format, featuring one examination containing 200 EMQ items and answers.Priced well.
- 6) PLAB Part 1 EMO Pocket Book 3: [same PASTEST SERIES]

Click here to return to PLAB BOOKS LIST Page 1

All rights Reserved © 2002AIPPG.COM



Privacy Information

Disclaimer and terms of use

AIPPG

PLAB Home Part 1 Part 2 Books Order Now

Visit our PLAB forum

Past PLAB EMQS

PLAB 2 Books List (two)(clinical Exam/OSCE questions)

Page 1 Page 2 [Plab 2 Books] [Reference books(plab)]

OSCE books for plab two exam.(clinical books / Courses).

- 1) Clinical Methods and Techniques: Clinical Examination OSCE PLAB Part Two Vol 1 [Medic Byte OSCE book]: 228 pages New Ed (3 May, 2001)
- 2) Una Coles OSCE book: Has 100 OSCE questions.
- 3) Core Clinical Skills for OSCEs in Medicine: Paperback 352 pages (7 August, 2000): A book of over 80 OSCE "stations" grouped under the type of skill being tested, but also indexed by body system. The stations all have detailed answers, underlining the nature of the question, the aims of the examiners, and a commentary in how best to answer the question. The questions will cover how to take a history from a patient and how to present it to the examiner, communication skills, patient examination, interpretation of data, carrying out some basic practical procedures.

Ads by Google

PLAB MCQS

IELTS General Exam

<u>IELTS</u>

New Book, **Student Feedback limited.** If you Find this book useful for your PLAB 2 exam.Please <u>Tell us using this form</u>. or mail PLAB@aippg.com.

4) MacLeod's Clinical Examination: The practice of medicine is constantly changing. Some diseases are controlled, or even eradicated, while others increase in frequency and significance. New diagnostic techniques are developed and therapeutic regimens introduced. There is an increasing awareness of the importance of preventative medicine within the community, and also of the special needs of patients, relatives and carers. The tenth edition of this book is designed to keep abreast with changes in medical practice. 324 pages 10th Ed (4 May, 2000)

This book is **essential for all medical students**, whether or not appearing for PLAB. This is one of the best clinical medicine books around.

All rights Reserved © 2001-3AIPPG.COM

Disclaimer and terms of use





Clinical Skills for OSCEs Neel Burton, A.Has... Best £3.99

Clinical Skills for OSCEs
Neel Burton
Best £15.00

PLAB Part 1
Dr Sunil K Munshi....
New £28 43

Best £25.50

Get Though PLAB

Una Coales New £20.79 Best £3.14

Clinical Skills for OSCEs, Second Ed... Neel L. Burton, K... New £47.50 Best £8.00

PLAB Part 1 EMQ Pocket Book John Buchanan, And... Best £6.87

Privacy Information

AIPPG

PLAB Home Part 1 Part 2 Books Order Now

Visit our PLAB forum

Past PLAB EMQS

MEDICAL Reference Books for PLAB EXAM

Page 1 Page 2 [Plab 2 Books] [Reference books(plab)]

PLAB reference books list:

- 1) Clinical Medicine [Parveen Kumar, Michael Clark]: This updated edition provides an essential introduction to clinical medicine for medical students and other health care professionals. It is easy to read, with colour differentiated chapters. The text also summaries physiology, pathophysiology and clinical examination skills relevant to the subject. The summary boxes are invaluable revision aids. The only down side is that the text is too heavy to carry around with you! If you were to purchase just one book on clinical medicine for your course, this has to be the one!
- 2) <u>Lecture Notes on General Surgery: [Harold Ellis]</u> This excellent book serves as a fast, efficient review of the main surgical topics. Especially helpful for exams when you don't have much time. Also gives differential diagnosis. If you want to become a surgeon, you will certainly have to go for the bigger textbooks. It will be enough, though, for your PLAB / USMLE STEP 2. 398 pages 10th Ed
- 3) Obstetrics by TEN teachers. Written and edited by leading specialists from major teaching hospitals, the 17th edition of this text has been revised in line with curriculum changes. It integrates basic sciences and clinical material to aid understanding of the underlying disease processes, enabling the student to take a logical approach to diagnosis and treatment. Separate chapters cover subjects such as obstetric emergencies, imaging in obstetrics, neonatology, and emotional and psychiatric changes in pregnancy and the puerperium. There are key points and summary boxes highlighting essential facts and clinical relevance, with illustrative clinical cases included in each chapter.
- 4) Gynaecology by Ten Teachers: 200 pages Reissued 17th Ed (25 August, 2000) This is the Gynaecology book. Written by specialists from teaching hospitals, this work has been revised in line with curriculum changes. It integrates basic sciences, physiology and pathophysiology, with clinical material to aid an understanding of the underlying disease processes, enabling the student to take a logical approach to diagnosis and treatment. Separate chapters are included on imaging in gynaecology, infections in gynaecology and psychological aspects of pregnancy.

Editors comment: This is a short and simple book, Easily understandable with lots of diagrams.

For PLAB exam the above reference books are usually recommended. These books are by british authors and are written keeping in mind the UK health scenario. Having read these books is a definate advantage but you can probably pass plab using other books.

All rights Reserved © 2001-3 AIPPG.COM

Disclaimer and terms of use

The file http://www.aippg.com/plab-uk/EMQs/May%20PLAB%20part%20one.pdf is a secure document that has been embedded in this document. Double click the pushpin to view.



The file http://www.aippg.com/plab-uk/EMQs/nov%202003%20emqs%20plab.pdf is a secure document that has been embedded in this document. Double click the pushpin to view.



The file http://www.aippg.com/plab-uk/EMQs/jan%20emqs.pdf is a secure document that has been embedded in this document. Double click the pushpin to view.



The file http://www.aippg.com/plab-uk/EMQs/2004%20May%20_latest.pdf is a secure document that has been embedded in this document. Double click the pushpin to view.



The file http://www.aippg.com/plabuk/EMQs/JULY%202004%20SBAs%20PLAB%20EMQS%20SBA.pdf is a secure document that has been embedded in this document. Double click the pushpin to view.



The file http://www.aippg.com/plab-uk/EMQs/April2001.pdf is a secure document that has been embedded in this document. Double click the pushpin to view.



The file http://www.aippg.com/plab-uk/EMQs/Jan2002.pdf is a secure document that has been embedded in this document. Double click the pushpin to view.



The file http://www.aippg.com/plab-uk/EMQs/jan2003.pdf is a secure document that has been embedded in this document. Double click the pushpin to view.



The file http://www.aippg.com/plab-uk/EMQs/Jan2004.pdf is a secure document that has been embedded in this document. Double click the pushpin to view.



The file http://www.aippg.com/plab-uk/EMQs/July2001.pdf is a secure document that has been embedded in this document. Double click the pushpin to view.



The file http://www.aippg.com/plab-uk/EMQs/July2002.pdf is a secure document that has been embedded in this document. Double click the pushpin to view.



The file http://www.aippg.com/plab-uk/EMQs/july2003.pdf is a secure document that has been embedded in this document. Double click the pushpin to view.



The file http://www.aippg.com/plab-uk/EMQs/March2002.pdf is a secure document that has been embedded in this document. Double click the pushpin to view.



The file http://www.aippg.com/plab-uk/EMQs/march2003.pdf is a secure document that has been embedded in this document. Double click the pushpin to view.



The file http://www.aippg.com/plab-uk/EMQs/March2004.pdf is a secure document that has been embedded in this document. Double click the pushpin to view.



The file http://www.aippg.com/plab-uk/EMQs/May2001.pdf is a secure document that has been embedded in this document. Double click the pushpin to view.



The file http://www.aippg.com/plab-uk/EMQs/May2002.pdf is a secure document that has been embedded in this document. Double click the pushpin to view.



The file http://www.aippg.com/plab-uk/EMQs/May2003.pdf is a secure document that has been embedded in this document. Double click the pushpin to view.



The file http://www.aippg.com/plab-uk/EMQs/Nov2001.pdf is a secure document that has been embedded in this document. Double click the pushpin to view.



The file http://www.aippg.com/plab-uk/EMQs/Nov2002.pdf is a secure document that has been embedded in this document. Double click the pushpin to view.



The file http://www.aippg.com/plab-uk/EMQs/Nov2003.pdf is a secure document that has been embedded in this document. Double click the pushpin to view.



The file http://www.aippg.com/plab-uk/EMQs/Sept2001.pdf is a secure document that has been embedded in this document. Double click the pushpin to view.



The file http://www.aippg.com/plab-uk/EMQs/Sep2003.pdf is a secure document that has been embedded in this document. Double click the pushpin to view.



The file http://www.aippg.com/plab-uk/EMQs/plab_mock_test_2.PDF is a secure document that has been embedded in this document. Double click the pushpin to view.



AIPPG

PLAB 2 Stations list

List of PLAB 2 Stations: See Forums for Further discussion, Also available forum discussion pdf in downloads section. PLAB Section IELTS section MRCOG Forum MRCS forum MRCP Forum PLAB Forum

ABDOMEN EXAMINATION ABDOMINAL PAIN - HISTORY ABG - BLOOD SAMPLING ALGOMENORRHOEA - DISCUSS MANAGEMENT (PAIN RELIEF) AMENORRHOEA (SECONDARY) - COUNSELLING AMITRIPTILINE - COUNSELLING (SIDE EFFECTS) ANKLE STRAIN MANAGEMENT ANOREXIA NERVOSA - HISTORY & MANAGEMENT ANTEPARTUM HAEMORRHAGE - HISTORY & MANAGEMENT ANTIDEPRESSANT THERAPY - COUNSELLING APPENDICITIS IN CHILD - COUNSEL A PARENT

ASTHMATIC PT - COUNSEL RE MANAGEMENT (SALBUTAMOL, STEROID INHALER, PREDNISOLONE TAB.)

BASIC LIFE SUPPORT **BLOOD SAMPLING IV** BLOOD SAMPLING FOR ABG **B.P. MEASUREMENT BREAST EXAMINATION** BREATHLESSNESS - HISTORY (LVF)

CARBAMAZEPINE - COUNSELLING **CATHETERISATION** CERVICAL SMEAR CHEST PAIN - HISTORY AND DIFFERENTIAL DIAGNOSIS CHILD ABUSE - HISTORY CHRONIC BACK PAIN UNCONTROLLED WITH PARACETAMOL - DISCUSS FURTHER MANAGEMENT CHRONIC FATIGUE SYNDROME - HISTORY & COUNSELLING COLPOSCOPY COMATOSE PATIENT - NEUROLOGICAL ASSESSMENT CONVULSIONS IN CHILD - HISTORY & COUNSELLING CONSTIPATION - HISTORY FROM A NURSE (PATIENT ON DIHYDROCODEIN) COUGH IN A SMOKER - HISTORY

CPR - ADULT CPR - CHILD

CRANIAL NERVES II - VII EXAMINATION (HOMONYMOUS HEMIANOPIA)

CVS EXAMINATION

D

DEPRESSION AFTER WHIPLASH INJURY - COUNSELLING **DEPRESSION - HISTORY** DEPRESSION - MENTAL STATE ASSESSMENT DIABETIC FOOT EXAMINATION DIABETIC KETOACIDOSIS - MANAGEMENT DIABETIC PATIENT - ANNUAL CHECK-UP DIARRHOEA IN CHILD - COUNSEL MOTHER DIZZINESS - EXAMINE VIII CRANIAL NERVE DIZZINESS - HISTORY AND DIFFERENTIAL DIAGNOSIS

DOSE CALCULATION

DRUG ABUSE COUNSELLING (HEROIN, WANTS TO QUIT)

DYSMENORRHOEA - TAKE HISTORY & DISCUSS MANAGEMENT WITH THE EXAMINER

DYSPHAGIA - HISTORY

DYSURIA (BURNING & POOR STREAM) - HISTORY AND COUNSELLING (DISCUSS MANAGEMENT)

ear EXAMINATION (INCL. TUNING FORK) ECLAMPSIA - COUNSELLING ECTOPIC PREGNANCY - COUNSELLING (PT WANTS TO GO HOME) EPILEPSY NEWLY DIAGNOSED - COUNSELLING EPILEPSY UNCONTROLLED BY CARBAMAZEPIN - HISTORY & COUNSELLING EXCESSIVE CRY IN A NEWBORN - COUNSEL MOTHER

FALLING ON OUTSTRETCHED ARM - DISCUSS MANAGEMENT WITH THE EXAMINER (SCAPHOID FR.) FEBRILE CONVULSIONS IN CHILD - HISTORY & COUNSELLING FEMUR FRACTURE - SECONDARY SURVEY FEVER - HISTORY (PNEUMONIA)

```
PLAB 2 Stations OSCE, past plab 2 stations osce two
  FEVER IN 2 Y.O. CHILD - COUNSEL MOTHER
  FOREIGN BODY INGESTION IN A CHILD - COUNSEL MOTHER
  FUNDOSCOPY
  GONORRHOEA - HISTORY & COUNSELLING, CONTACT TRACING
  GCS ASSESSMENT & NEUROLOGICAL EXAMINATION
  Н
  HAEMOPTYSIS IN ELDERLY WOMAN - HISTORY
  HAEMORRHAGE ON FUNDOSCOPY IN CHILD
  HEADACHE - COUNSELLING (CLUSTER HEADACHES)
  HEADACHE - HISTORY
  heart FAILURE - EXAMINATION
  HAEMATURIA - HISTORY AND MANAGEMENT (BLADDER CARCINOMA)
  HEMICOLECTOMY, P/O BLEEDING - PHONE CONSULTANT
  HEMICOLECTOMY - PRE-OPERATIVE COUNSELLING
  HERNIORRHAPHY - POST-OPERATIVE COUNSELLING (INFECTION & BLEEDING AT THE OPERATION SITE )
  HERNIORRHAPHY - PRE-OPERATIVE COUNSELLING
  HIP EXAMINATION (PAIN) (OSTEOARTHRITIS, MENISCAL RUPTURE)
  HOARSENESS - HISTORY AND DD
  HODGKIN'S LYMPHOMA, ANNUAL CHECK-UP - EXAMINE LYMPHORETICULAR SYSTEM
  HYPEREMESIS GRAVIDARUM - TAKE HISTORY AND DISCUSS SIMPLE MANAGEMENT
  IDIOPATHIC EPILEPSY IN CHILD - COUNSEL MOTHER
  INGROWING TOE NAIL IN ALCOHOLIC PT WITH RAISED MCV - HISTORY AND COUNSELLING
  INTESTINAL OBSTRUCTION IN 72 Y.O. - PHONE CONSULTANT
  INTUSSEPTION IN A CHILD - TAKE HISTORY FROM MOTHER
  IRRITABLE HIP SYNDROME IN A CHILD - COUNSEL MOTHER
  I.V. CANNULATION
  KNEE EXAMINATION (PAIN)
  LEFT ILIAC FOSSA PAIN (POST IUCD) (ECTOPIC PREGNANCY)
  LEFT VENTRICULAR FAILURE - COUNSELLING
  LYMPHORETICULAR SYSTEM EXAMINATION
  LOC HISTORY???
  LOWER SPINE EXAMINATION (PAIN)
  MELAENA SINCE 4 DAYS - HISTORY
  MENINGITIS - COUNSELLING
  MENINGITIS - EMERGENCY MANAGEMENT
  MENINGITIS IN CHILD - PHONE CONVERSATION WITH A PARENT
  MENINGOCOCCAL SEPTICAEMIA - COUNSEL MOTHER
  MENORRHAGIA - HISTORY AND COUNSELLING
  MESOTELIOMA - BREAKING BAD NEWS
  MIGRAINE
  MINI MENTAL STATE EXAMINATION
  MYOCARDIAL INFARCTION - PRE-DISCHARGE COUNSELLING
  MYOCARDIAL INFARCTION - DISCUSS ECG, X-RAY & MANAGEMENT WITH THE EXAMINER
  MYOCARDIAL INFARCTION WITH LVF - MANAGEMENT
  MMR VACCINE COUNSELLING
  MULTI-DRUG ABUSE - HISTORY AND RISK ASSESSMENT
  MULTIPLE TRAUMA IN CHILD AFTER RTA (FEMUR FR., spleen RUPT.) - COUNSEL MOTHER
  NEONATAL JAUNDICE
  NEUROLOGICAL EXAMINATION OF A COMATOSE PATIENT
  NON-ACCIDENTAL INJURY IN 7 M.O. CHILD (FEMUR FRACTURE) - HISTORY FROM MOTHER
  NON-ACCIDENTAL INJURY IN 85 Y.O. WOMAN - HISTORY
  OBESITY - COUNSELLING (PT REFUSED surgery BY ANAESTHETIST)
  OSTEOPOROSIS - MANAGEMENT
  OTOSCOPY
  OVARIAN CYSTECTOMY BY PFANNENSTEIL INCISION - PRE-OPERATIVE COUNSELLING
```

```
PALPITATIONS - HISTORY
PARACETAMOL POISONING - ASSESS MENTAL STATUS AND FUTURE SUICIDAL RISK
PARACETAMOL POISONING - DISCUSS MANAGEMENT WITH THE PATIENT
PERIPHERAL ARTERIAL EXAMINATION
PER RECTUM BLEEDING - HISTORY
PER RECTUM EXAMINATION
PER VAGINA BLEEDING IN 47 Y.O. - HISTORY
PER VAGINA BIMANUAL EXAMINATION
PID WITH FREE FLUID ON US - COUNSEL ABOUT LIFESTYLE CHANGES AND PRECAUTIONS
POLYDYPSIA, POLYURIA AND LETHARGY IN A CHILD
POST MASTECTOMY PATIENT - ASSESS PSYCHOLOGICAL STATUS AND COUNSEL
POSTNATAL DEPRESSION - HISTORY AND MANAGEMENT
PREMATURE MENOPAUSE - HISTORY
PRE-OPERATIVE ASSESSMENT
PRIMARY SURVEY
PROSTATIC CANCER - COUNSELLING (PAIN WELL CONTROLLED, WANTS TO GO HOME)
RESPIRATORY FUNCTION TESTS AND PEFR
RESPIRATORY SYSTEM EXAMINATION
RHEUMATOID ARTHRITIS - COUNSELLING
RHEUMATOID ARTHRITIS - MANAGEMENT
RIGHT ILIAC FOSSA PAIN - HISTORY, DD
SCHIZOPHRENIA - HISTORY
SCROTAL LUMP - COUNSEL PT
SECONDARY AMENORRHOEA - COUNSELLING
SECONDARY SURVEY (FEMUR FRACTURE)
SENSORY EXAMINATION OF THE LOWER LIMBS
SENSORY SYSTEM EXAMINATION WITH REFLEXES IN ALCOHOLIC PT
SPACER DEVICE - COUNSELLING
STD CHECK-UP - COUNSELLING
STD COUNSELLING
STERILISATION IN FEMALE PT - COUNSELLING
SUTURING
TERMINAL ILLNESS - COUNSEL DAUGHTER RE PAIN RELIEF AND PALLIATIVE CARE TEAM INVOLVEMENT
THYROID EXAMINATION (+RELEVANT SYSTEMIC FEATURES)
TIA - HISTORY AND COUNSELLING
TRAVEL FEVER (MALARIA)
UPPER ABDOMINAL PAIN - HISTORY
UPPER ABDOMEN EXAMINATION (MURPHY+)
URINARY INCONTINENCE - HISTORY & COUNSELLING
VENEPUNCTURE
VENESECTION IN ANAEMIC PATIENT (?)
VOMITING - HISTORY
VOMITING IN CHILD - TAKE HISTORY FROM MOTHER
WEIGHT GAIN - HISTORY
WEIGHT LOSS - HISTORY (THYROTOXOCOSIS)
WEIGHT LOSS IN CHILD - HISTORY
WHIPLASH INJURY WITH DEPRESSION - COUNSELLING
WHIPLASH INJURY WITH NECK STIFFNESS - COUNSELLING
WHEEZE - HISTORY
WRIST PAIN - HISTORY AND MANAGEMENT (SCAPHOID FRACTURE)
```

AIPPG.com

All rights reserved worldwide © 2001-2005

AIPPG

MRCP Test (free questions / quiz format) (Member of Royal Colleges of Physicians)

HOME

Part 1

Below are MRCP mock tests developed by AIPPG and Dr O Amin. Dr Amin would like to dedicate this collection of MRCP questions to Iraqi Doctors.

Part 2 (written)

Instructions (common for all tests)

PACES Info & (recommended books)

1) The time available for the tests is shown, after the time is over you can still click on correct answer for a feedback.

Free question bank (BOF/ SBA)

- 2) You get only one opportunity to mark the question correctly, failing which the question will not be marked.
- 3) All marks are displayed in percentages

MRCP Forum

4) The feedback / explanation is displayed on clicking the correct choice, if

Free MOCK **Tests**

you dont know the answer try again.

Mail any corrections / additions / suggestions to testcenter [@] aippg .info

Recommended **Books** (part 1)

Test 1) Electrolyte, Acid, Base Balance (19 Questions / 30 Minutes)

MRCP Links / **Contact** Information

- 2) Respiratory system (49 Questions, Untimed)
- 3) Hepatology (30 Questions, 30 Minutes)
- 4) Nephrology Test 50 MCQs (75 Minutes)
- 5) Endocrinology 49 Ons (60 Minutes)
- 6) Diabetes & Metabolic disorders 20 Questions (25 Minutes)
- 7) Cardiology Test 36 Questions (45 Minutes)
- 8) Heart / Chest Diseases 15 MCO (24 Minutes)

MRCP Home PLAB Home IELTS info

<u>AIPPG™</u> All rights reserved 2001 onwards

Candidates are requested to visit the official site of Royal College of Physicians for the latest news

AdChoices D



Your IMG Friendly <u>List</u>

We tell you where to apply. Custom IMG Lists. Free IMG friendly lists. www.MatchAResident.com

Success in MRCP

PACES Get the right preparation method. Succeed with the correct approach. www.e-paces.com

Become a Teacher

Earn a Master's in Teaching from USC Online. No Relocation

Required. mat.usc.edu/TESOL

A320,B737, ERJ145,EMB170

JAA / DGCA Type Ratings in Dubai fr14.900Euro incl. Free MCC www.rjflightacademy.com

Free TOEFL
Practice Tests

Reading, listening, speaking, and writing. Learn your score now. www.testden.com